## Entangling strings of neutral atoms in 1D atomic pipeline structures

U. Dorner<sup>1</sup>, P. Fedichev<sup>1</sup>, D. Jaksch<sup>1</sup>, M. Lewenstein<sup>2</sup>, and P. Zoller<sup>1,2</sup>

<sup>1</sup> Institute for Theoretical Physics, University of Innsbruck, A-6020 Innsbruck, Austria. and

<sup>2</sup> Institut für Theoretische Physik, Universität Hannover, D-30167 Hannover, Germany

We study a string of neutral atoms with nearest neighbor interaction in a 1D beam splitter configuration, where the longitudinal motion is controlled by a moving optical lattice potential. The dynamics of the atoms crossing the beam splitter maps to a 1D spin model with controllable time dependent parameters, which allows the creation of maximally entangled states of atoms by crossing a quantum phase transition. Furthermore, we show that this system realizes protected quantum memory, and we discuss the implementation of one- and two-qubit gates in this setup.

PACS numbers: 03.67.Mn, 03.67.Lx, 42.50.-p

The recent development of optical and magnetic microtraps allows the confinement of cold atoms in effective 1D "pipeline" geometries, where the transverse quantum motion is frozen out [1]. Variants of these trap designs promise the realization of beam splitters (see Fig. 1), and thus atomic interferometry "on a chip". Usually one envisions that atoms are injected one by one into these pipelines, where the source of cold atoms is provided by a Bose Einstein condensate (BEC). Instead we will study below a collective beam splitter setup which allows the generation of entangled strings of atoms in 1D trapping configurations with interesting applications in interferometry and quantum computing.

To this end, we assume first of all that longitudinal motion of the atoms is controlled by storing atoms in an optical lattice potential generated by standing light laser fields, which is superimposed to the transverse trapping potential. By moving the lattice we can drag the atoms "by hand" across the beam splitter, as illustrated in Figs. 1a,c. Furthermore, we assume that the 1D optical lattice stores exactly one atom per lattice site. The preparation of such a Mott insulating state has been reported in a recent experiment, by loading of atoms from a BEC via a superfluid - Mott insulator quantum phase transition [2]. This setup by itself is an interesting extension of the standard "interferometry on a chip", as it eliminates collisional shifts since atoms stored on different lattice sites never collide. Second, optical lattices allow the engineering of coherent interactions between atoms. This can be obtained either by cold collisions and moving optical lattices, the remarkably strong dipole-dipole couplings of laser excited Rydberg atoms (see Fig. 1d), or by dipole-dipole coupling of cold heteronuclear molecules [3]. These controllable interactions provide us with the tools to generate entanglement of the 1D chain of atoms.

Below we will study the dynamics of a beam splitter setup indicated in Fig. 1, where we assume that the atoms interact with their nearest neighbors with strength W. In particular, we will investigate (i) how to generate a maximally entangled state of atoms. (ii) We will establish the formal equivalence of our model with well-studied

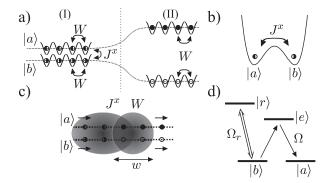


FIG. 1: External beam splitter: a) Atoms before (I) and after (II) the separation. The next neighbor interaction is denoted by W and  $J^x$  is the hopping matrix elements between the two modes  $|a\rangle$  and  $|b\rangle$ . In b) the transverse potential barrier between  $|a\rangle$  and  $|b\rangle$  is shown. Internal beam splitter: c) atoms in two different internal states  $|a\rangle$  and  $|b\rangle$  enter the beam splitter. The internal states  $|a\rangle$  and  $|b\rangle$  are coupled by a Raman transition [see d)] with a Rabi frequency  $J^x = \Omega$ . A laser excited Rydberg state  $|r\rangle$  realizes the offsite interaction W with w denoting the width of the interaction zone [3].

models of spin chains. In particular, we will show that the system dynamics is a physical realization of a textbook model of a quantum phase transition with completely controllable (time dependent) parameters [4]. Thus our setup provides an example of engineering a maximally entangled state from a product state via a quantum phase transition. (iii) Finally, the present setup implements the spin analogue of Kitaev's protected quantum memory [5], where qubits are represented by Majorana fermions, which provide a stable way to store quantum information due to an excitation gap. Our setup allows to perform single and (collectively enhanced) two qubit operations.

We consider a 1D chain of N atoms with two modes  $|a\rangle$  and  $|b\rangle$  stored in an optical lattice with a lattice constant  $\lambda/2$  determined by the wave length  $\lambda$  of the laser light. The two modes correspond to either two spatial modes in a double well structure, where the tunnelling provides a coupling (external beam splitter setup in Fig. 1a,b), or to two internal atomic states connected via a Raman

transition (cf. Fig. 1c,d). We suppress hopping of the atoms between lattice sites  $l \to l \pm 1$  by a sufficiently large potential barrier. This leads to an onsite interaction  $U \to \infty$  and we assume to have commensurate filling of  $n_l = 1$  particles per lattice site. Following [3] we derive a Hubbard Hamiltonian

$$H_{t} = -\sum_{l=1}^{N} \left( J_{l}^{x}(t) \left( a_{l}^{\dagger} b_{l} + a_{l} b_{l}^{\dagger} \right) + J_{l}^{z}(t) \left( a_{l}^{\dagger} a_{l} - b_{l}^{\dagger} b_{l} \right) \right)$$

$$+2 \sum_{l=1}^{N-1} W_{l}(t) \left( a_{l+1}^{\dagger} a_{l+1} a_{l}^{\dagger} a_{l} + b_{l+1}^{\dagger} b_{l+1} b_{l}^{\dagger} b_{l} \right). (1)$$

Here  $J_l^x$  describes coupling of the two modes  $|a\rangle$  and  $|b\rangle$ . The operators  $a_l^{\dagger}$ ,  $a_l$   $(b_l^{\dagger}, b_l)$  are bosonic creation and annihilation operators for particles in mode  $|a\rangle$   $(|b\rangle)$  at site l, obeying standard bosonic commutation relations and  $[a_l,b_j]=[a_l,b_j^{\dagger}]=0$ . A term  $J_l^z$  emerges from an additional state dependent superimposed trapping potential. For convenience we introduce the spin notation  $\sigma_l^x=a_l^{\dagger}b_l+a_lb_l^{\dagger}$ ,  $\sigma_l^z=a_l^{\dagger}a_l-b_l^{\dagger}b_l$  and  $\sigma_l^y=i(a_lb_l^{\dagger}-a_l^{\dagger}b_l)$  which for  $n_l=a_l^{\dagger}a_l+b_l^{\dagger}b_l\equiv 1$  are Pauli operators and rewrite the Hamiltonian H(t) as

$$H(t) = \sum_{l=1}^{N-1} W_l(t) \sigma_l^z \sigma_{l+1}^z - \sum_{l=1}^{N} \mathbf{J}_l(t) \cdot \sigma_l.$$
 (2)

Thus our setup is formally equivalent to an Ising chain of N spins with  $\mathbf{J}_l = (J_l^x, J_l^y, J_l^z)$  an effective local magnetic field

Entanglement via quantum phase transition: Moving a string of atoms from the left to the right in the setup of Fig. 1a, or switching the lasers in Fig. 1c amounts to a time dependent change of the parameters from the large tunneling limit  $J_l^x(t=0)\gg |W|$  to the small tunnelling  $J_l^x(t=T)\to 0$  ( $J_l^{y,z}=0$ ). In the homogeneous case  $J_l^x=J^x$  and  $W_l=W$  this variation amounts to crossing the critical point at  $J^x=W$  of a quantum phase transition [4]. Let us assume that atoms are initially prepared in the product state  $|\uparrow\uparrow\cdots\uparrow\rangle^x$  with  $|\uparrow\rangle_l^x\sim |a\rangle_l+|b\rangle_l$  a superposition state of the two modes, and which for time  $t\leq 0$  and W=0 is the (paramagnetic) ground state of the Hamiltonian (2). Under adiabatic variation of parameters the system will remain in the ground state and evolve according to (W<0)

$$|+\rangle \equiv |\uparrow\uparrow\cdots\uparrow\rangle^x \longrightarrow (|\uparrow\uparrow\cdots\uparrow\rangle^z + |\downarrow\downarrow\cdots\downarrow\rangle^z)/\sqrt{2}$$

$$\equiv (|0\rangle + |1\rangle)/\sqrt{2}, \qquad (3)$$

where the states  $|\uparrow\rangle_l^z = |a\rangle_l$  and  $|\downarrow\rangle_l^z = |b\rangle_l$  correspond to the atoms being in the upper or lower branch of the beam splitter of Fig. 1a,c. The states  $|0\rangle$  and  $|1\rangle$  are the two degenerate (ferromagnetic) ground states of the Hamiltonian (2) for  $J_l^x = 0$  (i.e.  $t \geq T$ ) with all atoms in either one or the other arm of the beam splitter Fig. 1.

Thus the initial *product state* is transformed to a *maximally entangled state* via a quantum phase transition.

The intuitive physical picture behind (3) is as follows. Consider atoms leaving the interaction zone of Figs. 1a,c one by one. The first atom of the string will end up in the state  $|\uparrow\rangle^z + |\downarrow\rangle^z$ , and attract the second atom. This leads to a state of the form  $|\uparrow\uparrow\rangle^z + |\downarrow\downarrow\rangle^z$ . After the last atom has left the interaction zone the maximally entangled state  $|0\rangle + |1\rangle$  has been created.

In the following we discuss the validity of the adiabatic approximation (Eq. (3)) and thus the usefulness of this scheme by studying the scaling of the fidelity  $F = |\langle \psi_{\rm id} | \psi(T)|^2$  as a function of the length of the string N and the time variation of  $J_l^x(t)$  and W(t). Here F compares the state  $|\psi(T)\rangle$  obtained from a time dependent integration of the Schrödinger equation with the ideal state  $|\psi_{\rm id}\rangle \sim |0\rangle + |1\rangle$ , This will be first done numerically, followed by analytical calculations and estimates.

Before entering the time dependent case, we note that for the time independent case the Hamiltonian H has been studied extensively [4, 6]. For  $J_l^z=0$  it can be fermionized and one obtains  $H=\sum_{\nu}\varepsilon_{\nu}(f_{\nu}^{\dagger}f_{\nu}-1/2)$  with the elementary excitation energies  $\varepsilon_{\nu}$  and fermionic annihilation (creation) operators  $f_{\nu}$  ( $f_{\nu}^{\dagger}$ ). The spectrum relevant to our case is shown in Fig. 2a. For large N the spectrum of the elementary excitations is characterized by a gap  $\Delta=2|W-J^x|$  for the energetically low lying quasi particles with the exception (arising from the free end boundary conditions) that the first excited state becomes degenerate with the ground state for  $|W|\gg J^x$  (cf. Fig. 2a). For  $J^x=0$  the two cat type ground states  $|0\rangle+|1\rangle$  and  $|0\rangle-|1\rangle$  correspond to the vacuum and the first excited state of the fermionized system, respectively.

In Fig. 2b we plot the numerically calculated operation time T required to perform (3) with a fidelity of F=95% for linearly changing the (homogeneous) couplings  $J_l^x(t)\equiv J^x(t)$  against N. For N>20 we find a (polynomial) scaling of T for a given infidelity  $1-F\sim N^2$  (cf. Fig. 2b) in agreement with the analytical results below. By optimizing the time dependence of  $J^x(t)$  we can speed up by the entanglement process significantly.

A discussion of the spatially inhomogeneous situation where  $J_l^x$  and  $W_l$  vary as a function of l corresponding closer to the setup of Fig. 1 is given in Figs. 2c,d. For increasing time the string is moved across a zone of non vanishing  $W_l$  with a maximum  $W^0$  and a width w. Simultaneously,  $J_l^x(t)$ , is decreased from the initial value to  $J_l^x(T) \approx 0$  over a comparable "width" as w for all sites. The corresponding instantaneous time dependent energy levels are shown in Fig. 2c. Following the lowest energy curve in this diagram adiabatically from (1) to (2) corresponds to  $|+\rangle \rightarrow |0\rangle + |1\rangle$ . Figure 2d shows the infidelity 1-F for finite sweeping speed v against N for different widths w of the interaction zone. The infidelity 1-F decreases rapidly with increasing w and scales exponentially with N for  $w \ll \lambda N$ . For  $w \gtrsim N\lambda/2$  the above

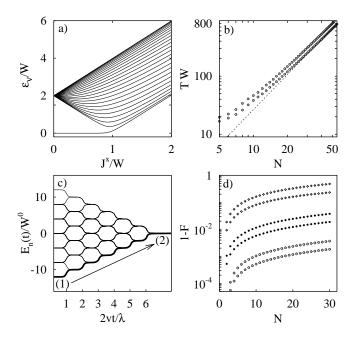


FIG. 2: Homogeneous setup  $J_l^x \equiv J^x$ ,  $W_l \equiv W$ : a) Elementary excitations  $\varepsilon_{\nu}$  for N=25 against  $J^x$ . b) Upper bound  $F_2$  and lower bound  $F_1$  for the time T yielding a fidelity of F=95% as a function of N. The dashed line illustrates the  $N^2$  scaling predicted analytically. Inhomogeneous setup  $J_l^x$ ,  $W_l$ : c) Instantaneous eigenenergies  $E_n$  for N=6. d) Upper and lower bounds for the infidelity 1-F against N for constant sweeping speed  $v=0.01\lambda W$  and different interaction zone widths  $w=0.1\lambda$  (diamonds),  $w=0.2\lambda$  (closed circles) and  $w=0.8\lambda$  (open circles) and similar for  $J^x$ .

scaling  $1 - F \sim N^2$  is restored.

The numerical calculations behind Fig. 2 were based on a time independent Jordan-Wigner transformation for the Hamiltonian (2), yielding a quadratic Hamiltonian in fermionic destruction (creation) operators  $\gamma_{\nu}$  ( $\gamma_{\nu}^{\dagger}$ ). By introducing Majorana operators  $c_{2\nu-1} = (\gamma_{\nu} + \gamma_{\nu}^{\dagger})/2$ ,  $c_{2\nu} = (\gamma_{\nu} - \gamma_{\nu}^{\dagger})/(2i)$  [5] we obtain  $H_t = i\mathbf{c}^T \mathbf{A}(\mathbf{t})\mathbf{c}$ , where the components of  $\mathbf{c}$  are the Majorana operators and  $\mathbf{A}(\mathbf{t})$  is a  $2N \times 2N$  real antisymmetric tridiagonal matrix. We find 2N linear Heisenberg equations of motion for the operators  $\dot{\mathbf{c}} = \mathbf{A}(\mathbf{t})\mathbf{c}$  which we solve numerically. We note that diagonalizing  $\mathbf{A}$  in the time independent case yields  $H = \sum_{\nu} \varepsilon_{\nu} (f_{\nu}^{\dagger} f_{\nu} - 1/2)$  as before.

We use an approximate expression for the fidelity F which can be derived as follows: The state  $|0\rangle + |1\rangle$  is the vacuum state of the fermionized system at t = T. The completeness relation yields  $F(T) = 1 - \sum_{\mathbf{n} \neq \mathbf{0}} |\langle \mathbf{n} | \psi(T) \rangle|^2$ . Here  $|\mathbf{n}\rangle = |n_1, \ldots, n_N\rangle$  with  $n_\nu = 0, 1$  the occupation numbers of the instantaneous eigenstates of  $H_T$  corresponding to an energy  $\epsilon_\nu$ . The sum in this expression can be reordered, and we obtain  $F(T) = 1 - \sum_{m=1}^N P(m)$ , where  $P(m) = \sum_{\mathbf{n}} |\langle \mathbf{n} | \psi(T) \rangle|^2 \delta_{m,\sum n_i}$  is the probability of having m elementary excitations in the system at time T. By solving the above Heisenberg equation for  $\mathbf{c}$  we can in principle calculate the quantities

 $A_l \equiv \langle (\sum_{m=1}^N f_m^\dagger f_m)^l \rangle = \sum_{m=1}^N P(m) m^l$ . The fidelity F is then given by the solution of a system of N linear equations. An approximate fidelity  $F_l$  can be obtained by neglecting the probabilities P(k) with k>l. We restrict ourselves to l=1,2 and find  $F_1=1-A_1$  and  $F_2=1-(3A_1-A_2)/2$ . The exact fidelity is bounded by these quantities:  $F_1 \leq F \leq F_2$ . Compared to a calculation in the spin picture which requires the solution of  $\sim 2^N$  equations the calculation of  $A_1$  and  $A_2$  can be done by solving a system of  $\sim N^2$  differential equations.

Let us turn to the more technical point of analytically estimating the scaling of the fidelity F when the phase transition point is crossed by linearly changing  $J^x = \Theta t + W$  with  $\Theta = \text{const.}$  First we note that there are no transitions between the ground and the first excited state since they have opposite parity. Close to the phase transition point the energy gap to the remaining excitations  $\Delta \approx 0$  and therefore at the time  $t = -t_*$  the evolution of the system ceases to be adiabatic and excitations start to be populated. The adiabaticity is restored again at the time  $t \sim t_*$ , when the gap  $\Delta$  becomes sufficiently large to prevent further excitations. Then, the relaxation of the new phase occurs separately within different domains, whose sizes are given by the value  $l_0(t_*)$ of the correlation length at the time  $t_*$ . Close to the phase transition  $l_0 \sim \Delta^{-1/2}$  and therefore the domain size scales like  $l_0(t_*) \sim \Theta^{-1/2}$ . The quench through the phase transition point can only be adiabatic if the characteristic size of the domain formed exceeds the size of the system  $L \sim N$  and therefore  $l_0(t_*) \gtrsim L$ , which gives the scaling condition  $\Theta \lesssim W^2/N^2$ , or  $WT \sim N^2$ .

Quantum computing model with protected quantum memory: In the case W < 0 the ferromagnetic superposition state is very sensitive to homogeneous distortions of the form  $J_l^z = J^z$  which induce a relative phase shift  $\exp(i2N\int_0^\tau dt J^z(t))$  scaling with N [7] between the two states  $|0\rangle$  and  $|1\rangle$  after a time  $\tau$ . Therefore, in the external beam splitter setup where these two states are spatially separated they can be viewed as two arms of a Heisenberg limited interferometer collectively enhanced by a factor N. On the other hand, in the antiferromagnetic case the two degenerate ground states at  $J^x = 0$ 

$$|0\rangle = |\downarrow\uparrow\cdots\downarrow\uparrow\rangle^z, \quad |1\rangle = |\uparrow\downarrow\cdots\uparrow\downarrow\rangle^z,$$
 (4)

are closely related to unpaired Majorana fermions which have been considered as candidates for storing quantum information [5, 8]. These states are expected to be insensitive against perturbations since they are separated by a gap of order W from the other states of the system and are only connected via N-th order perturbation theory for homogeneous couplings  $\mathbf{J}_l = \mathbf{J}$ . This yields stability against spin flip errors exponentially increasing with the number of particles in the chain N and is also reflected by the scaling of the energy of the first excited state  $\epsilon_1 \sim (J^x/W)^N$  for  $J^x < W$  [6]. Furthermore,

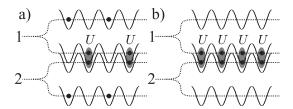


FIG. 3: Collectively enhanced interactions between two strings of atoms 1 and 2. a) Antiferromagnetic setup: N/2 particles of each chain interact with strength U only if they are in states  $|0\rangle_1|1\rangle_2$  or  $|1\rangle_1|0\rangle_2$  yielding a phase gate between the two qubits implemented by those chains. b) Ferromagnetic setup: Entanglement creation between two chains of atoms via interactions U in the state  $|1\rangle_1|0\rangle_2$ .

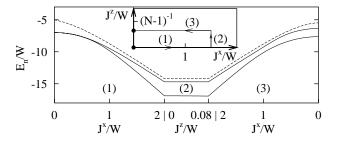


FIG. 4: Illustration of the Hadamard gate for N=8 by adiabatic changes of  $J^z$  and  $J^x$  (unprotecting the quantum memory). We follow the lowest two eigenstates (with energies given by the solid curves) transforming adiabatically as  $|0\rangle + |1\rangle \rightarrow |0\rangle$  and  $|0\rangle - |1\rangle \rightarrow |1\rangle$  (up to a dynamical phase) when changing  $J^x$  and  $J^z$  in three steps (1), (2), (3) (followed by turning off  $J^z$  in step (4)) as described in the text. Note that if the condition  $J^z < W/(N-1)$  is not fulfilled we get unwanted crossings and the first excited state after step (3) will not be of the form  $|1\rangle$ . The dashed curve shows the third eigenenergy of the system. The inset shows the path in the  $J^x - J^z$  plane.

if we assume that N is even the states  $|0\rangle$  and  $|1\rangle$  are completely insensitive to global fluctuations of  $\mathbf{J}$  since  $\sum_{l} \sigma_{l}^{z} |0\rangle = \sum_{l} \sigma_{l}^{z} |1\rangle = 0$ . Then the two states  $|0\rangle$  and  $|1\rangle$  constitute a decoherence free subspace [9, 10] for homogeneous perturbations and can thus be used as qubits which store quantum information reliably.

We will now discuss how to implement single and (collectively enhanced) two qubit gates and thus show that our model realizes a quantum computer with protected memory. The idea behind the two qubit phase gate is summarized in Fig. 3. Selectively overlapping the wave functions of different two qubit states for a time  $\tau_2$  collisional interactions of strength W' between the atoms lead to an entanglement phase  $\phi_2 = NW'\tau_2/2$  [3] corresponding to a phase gate with a truth table  $|\epsilon_1\rangle|\epsilon_2\rangle \rightarrow \exp(i\phi_2((\epsilon_1+\epsilon_2)\text{mod}2))|\epsilon_1\rangle|\epsilon_2\rangle$ , with  $\epsilon_{1,2} = \{0,1\}$ . Single qubit gates correspond to a general unitary rotation of  $|0\rangle$  and  $|1\rangle$  (Eq. (4)) which can be decomposed in Hadamard

gates  $|0\rangle, |1\rangle \to |0\rangle \pm |1\rangle$  and the creation of a relative phase  $|\epsilon_1\rangle \to \exp(i\epsilon_1\phi_1)|\epsilon_1\rangle$ . The phase  $\phi_1$  can be implemented by turning on a trap potential creating a staggered offset of the form  $J_l^z = J^z(-1)^l$  for an appropriate time  $\tau_1 = \phi_1/2J^z$ . The idea behind the Hadamard gate is as follows: At  $J^x = J^z = 0$  the states  $|0\rangle, |1\rangle$  represent a degenerate subspace of the Hamiltonian Eq. (1). Switching on the effective magnetic field  $J^x \sim W \gg J^z$ , thus unprotecting the qubit and switching it off with  $J^x \ll J^z$  will under appropriate conditions induce a rotation in the space  $|0\rangle, |1\rangle$ . A specific example is illustrated in Fig. 4: (1) at  $J^z = 0$  we adiabatically switch on  $J^x$  until  $J^x > W$  is reached unprotecting the qubit, then (2) we increase  $J^z$  fulfilling  $J^z < W/(N-1)$ , (3) we return adiabatically to  $J^x = 0$ , and, finally, (4) switch off  $J^z$ .

In conclusion, we have shown that strings of neutral atoms in optical lattices provide an experimental means for creating maximally entangled states of N atoms. We investigated how to demonstrate protected quantum memory in these strings of atoms and discussed the implementation of one- and two-qubit gates.

This work is supported in part by the Austrian Science Foundation, furthermore by the Deutsche Forschungsgemeinschaft and EU Networks. P.Z. acknowledges support from the Humboldt foundation and useful discussions with L.S. Levitov.

- R. Dumke et al., Phys. Rev. Lett. 89, 220402 (2002);
   N. Schlosser et al., Nature 411, 1024 (2001);
   E. Andersson et al., Phys. Rev. Lett. 88, 100401 (2002);
   N. H. Dekker et al., Phys. Rev. Lett. 84, 1124 (2000);
   W. Hänsel et al., Phys. Rev. Lett. 86, 608 (2001);
   H. Ott et al., Phys. Rev. Lett. 87, 230401 (2001);
   B. K. Teo and G. Raithel, Phys. Rev. A 65, 051401 (2002).
- [2] M. Greiner et al., Nature 415, 39 (2002).
- [3] D. Jaksch et al., Phys. Rev. Lett. 82, 1975 (1999);
  D. Jaksch et al., Phys. Rev. Lett. 85, 2208 (2000);
  M. D. Lukin et al., Phys. Rev. Lett. 87, 37901 (2001).
  G. K. Brennen et al., Phys. Rev. A 65, 022313 (2002).
  A. Sørensen and K. Mølmer, Phys. Rev. Lett. 83, 2274 (1999);
  E. Jané et al. (2002), quant-ph/0207011;
  D. De-Mille, Phys. Rev. Lett. 88, 067901 (2002).
- [4] S. Sachdev, Quantum Phase Transitions (Cambridge University Press, 2001).
- [5] A. Y. Kitaev (2000), cond-mat/0010440.
- [6] P. Pfeuty, Ann. Phys. (NY) 57, 79 (1970).
- [7] C. A. Sackett et al., Nature **404**, 256 (2000); M. Brune et al., Phys. Rev. Lett. **77**, 4887 (1996); C. J. Myatt et al., Nature **403**, 269 (2000).
- [8] L. S. Levitov et al. (2001), cond-mat/0108266.
- [9] K. Khodjasteh and D. A. Lidar, Phys. Rev. Lett. 89, 197904 (2002).
- [10] D. Kielpinski et al., Science 291, 101 (2001); D. J. Wineland et al., Phys. Rev. A 46, R6797 (1992).