First principles study of density, viscosity, and diffusion coefficients of liquid $MgSiO_3$ at conditions of the Earth's deep mantle

Jones T. K. Wan,^{1,2} Thomas S. Duffy,³ Sandro Scandolo,⁴ and Roberto Car²

¹Department of Physics, Hong Kong University of Science and Technology, Clear Water Bay, Kowloon, Hong Kong SAR

²Department of Chemistry and Princeton Materials Institute,

Princeton University, Princeton, New Jersey 08544, USA

³Department of Geoscience, Princeton University, Princeton, New Jersey 08544, USA

⁴ The Adbus Salam International Centre for Theoretical Physics and INFM/Democritos National Simulation Center,

Strada Costiera 11, 34100 Trieste, Italy

(Dated: November 5, 2018)

Constant-pressure constant-temperature *ab initio* molecular dynamics simulations at high temperatures have been used to study MgSiO₃ liquid, the major constituent of the Earth's lower mantle to conditions of the Earth's core-mantle boundary (CMB). We have performed variable-cell *ab initio* molecular dynamic simulations at relevant thermodynamic conditions across one of the measured melting curves. The calculated equilibrium volumes and densities are compared with the simulations using an orthorhombic perovskite configuration under the same conditions. For molten MgSiO₃, we have determined the diffusion coefficients and shear viscosities at different thermodynamic conditions. Our results provide new constraints on the properties of molten $MgSiO_3$ at conditions near the core-mantle boundary. The volume change on fusion is positive throughout the pressuretemperature conditions examined and ranges from 5% at 88 GPa and 3500 K to 2.9% at 120 GPa and 5000 K. Nevertheless, neutral or negatively buoyant melts from (Mg,Fe)SiO₃ perovskite compositions at deep lower mantle conditions are consistent with existing experimental constraints on solid-liquid partition coefficients for Fe. Our simulations indicate that MgSiO₃ is liquid at 120 GPa and 4500 K, consistent with the lower range of experimental melting curves for this material. Linear extrapolation of our results indicates that the densities of liquid and solid perovskite $MgSiO_3$ will become equal near 180 GPa.

Keywords: lower mantle, melting curve, density, viscosity, diffusion

1. INTRODUCTION

Melting is a ubiquitous process in planetary interiors and one of the dominant mechanisms for thermal transport and chemical differentiation in planets. The properties of silicate liquids are thus essential for understanding a wide range of geophysical phenomena related to the deep Earth and its origin and evolution. (Mg, Fe)SiO₃ perovskite is the most abundant mineral in the Earth's deep mantle. Here we report the first *ab initio* simulation of the properties of liquid MgSiO₃ at conditions corresponding to the deep interior of the Earth.

There are a number of lines of evidence that strongly indicate the Earth (and other terrestrial planets) were partially or wholly molten at least at certain intervals during the accretion process [1, 2]. The subsequent cooling and crystallization of a magma ocean may lead to chemical differentiation of the mantle [3]. Thus, understanding the dynamics of a terrestrial magma ocean is essential to understanding the initial conditions for the thermal and chemical evolution of the Earth. The liquid viscosity and its depth dependence are among the important parameters that characterize an early (liquidrich) magma ocean [2] and melt/crystal density inversions could greatly modify the structure and cooling history of such an ocean [2]. At present, only low-pressure experimental data or calculations based on empirical potentials [4] have been used to constrain these models.

The existence of small degrees (< 1%) of partial melt

in the present lower mantle has been suggested as an explanation for the strong relative variations of shear velocity relative to compressional $(\partial \ln V_S / \partial \ln V_P)$ velocity in the deep mantle [5]. In the D" region at the base of the mantle, a seismic ultra-low velocity zone (ULVZ) of thickness 5-40 km has been detected locally on top of the core-mantle boundary [6, 7, 8]. These regions are characterized by seismic compressional and shear velocity reductions of ~ 10% and ~ 30% respectively. The presence of relatively large degrees of partial melt (~ 5-30%) has been proposed as the most plausible explanation for these features [9]. There is also evidence locally for smaller shear velocity reductions in D" plausibly consistent with lesser amounts of partial melt at depths as great as 300 km above the core mantle boundary [10].

The presence of melt in the deep mantle can greatly affect a number of physical properties of the region. The viscosity of the melt may strongly modify heat transport and convective circulation within the boundary layer [9]. The presence of a partially molten layer suggests the density contrast between solid and melt should be small. The buoyancy of the melt will be controlled by the intrinsic density difference, as well as compositional differences (i.e., Fe enrichment) between the melt and solid. Density inversions between silicate melts and equilibrium liquidus crystals have been extensively studied at upper mantle conditions [11, 12]. However, there are only limited constraints on possible density inversions under conditions of the Earth's lower mantle. Recently, it has been proposed based on laboratory measurements to 15 GPa that basaltic melts may become denser than mantle peridotite at conditions near the base of the mantle [13]. However, these results are subject to considerable uncertainty due to the long extrapolations involved. More direct determination of physical properties of the components of deep mantle melts are needed.

Recent developments in the atomistic simulation of solids and liquids based on the full solution of the quantum mechanical equations for the electrons allow the theoretical study from first principles, i.e. without empirical or adjustable parameters, of the structural, thermal, and elastic properties of minerals at arbitrary conditions of pressure and temperature. Recent works have addressed successfully the thermoelastic properties of solid MgSiO₃ perovskite at Earth's mantle conditions [14, 15, 16, 17, 18]. Here we focus on the properties of liquid MgSiO₃ at high pressures, which we study using first-principles molecular dynamics at constant pressure. We determine liquid densities and compare them with solid perovskite densities at similar conditions to extract melting properties. We also calculate or estimate dynamical properties of liquid MgSiO₃ such as diffusion and viscosity.

2. TECHNICAL DETAILS

Ab initio molecular dynamic simulations [19] are performed using density functional theory [20, 21] within the generalized gradient approximation [22] (GGA). We use ultrasoft pseudopotential [23] for O and norm-conserving pseudopotentials [24] for Mg and Si. Nonlinear core corrections [25] were used for Mg. Kohn-Sham orbitals were expanded in plane waves with a kinetic energy cut off of 30 Ry. The simulation cell contained 80 atoms (16 MgSiO₃ units) and a time step of 13 a.t.u. was used. Variable-cell dynamics were used to impose the required value of the pressure [26]. Temperature was controlled by a Nosé thermostat [27, 28]. The liquid configuration was obtained by heating the system to 10000 K and then decreasing the temperature to 5000 K in a total time of 1 ps.

The diffusivity, or diffusion coefficient (D) is estimated by calculating the mean square displacement of the atoms as a function of time. The diffusion coefficient is given by the Einstein relation [29]:

$$D \approx \lim_{t \to \infty} \frac{1}{6t} \langle |\mathbf{r}(t_0 + t) - \mathbf{r}(t_0)|^2 \rangle = \lim_{t \to \infty} \frac{1}{6t} \langle \delta R^2(t) \rangle.$$
(1)

The calculated mean square displacement were fitted by a straight line: $\langle \delta R^2(t) \rangle \approx 6Dt + b$. The viscosity (η) is estimated using the generalized Debye-Stokes-Einstein formula derived by Zwanzig [30]:

$$\frac{D\eta}{k_B T n^{1/3}} = 0.0658(2 + \eta/\eta_l) = C_l.$$
 (2)

TABLE I: Calculated properties of MgSiO₃ at 3500 K as a function of pressure using solid perovskite and liquid configurations. For liquid configuration at 88 GPa, atoms are diffusive and the estimated diffusion coefficient is $1.14 \times 10^{-5} \mathrm{cm}^2/\mathrm{s}$.

		Solid pe	erovskite	Liquid		
T	P	V_S	$ ho_S$	V_L	$ ho_L$	ΔV
(K)	(GPa)	(\mathring{A}^3)	(g/cm^3)	(\mathring{A}^3)	(g/cm^3)	(%)
3500	88	140.787	4.718	147.764	4.495	4.96
3500	93	139.076	4.776	145.296	4.571	4.47
3500	100	137.263	4.839	142.098	4.674	3.52
3500	110	134.786	4.928	138.681	4.790	2.89
3500	120	132.013	5.031	135.360	4.907	2.54
3500	135	128.815	5.156	131.762	5.041	2.29

Here *n* is the number density of the atoms, n = N/V. The constant C_l depends on the ratio of the shear viscosity (η) to the longitudinal viscosity (η_l) . Although these numbers are not actually available, C_l has bounds that can vary between 0.132 and 0.181. In our work, we adopt a typical value of $C_l = 0.171$. Wasserman *et al* [4] studied the transport properties of perovskite melts by molecular dynamics under temperatures (3500-6000 K) and pressures (5.1-78 GPa) and their results agreed reasonably well with Zwanzig's formula. The general validity of Zwanzig's formula has been studied in detail in other systems [31, 32, 33].

3. SIMULATION RESULTS

3.1. Materials properties at high pressures and temperatures

The calculated equilibrium volumes and densities of four $MgSiO_3$ units at 3500 K as a function of pressure are given in Table I. The results are shown in the right panels of Fig. 1. Our results at 88 GPa with the liquid configuration showed that atoms are diffusive with a diffusion coefficient of $1.14 \times 10^{-5} \ \mathrm{cm}^2/\mathrm{s}.$ Even though this thermodynamic point (3500 K and 88 GPa) is close to the melting line obtained by the Berkeley group [34, 35, 36], the stability of the liquid in our simulations does not allow us to conclude that 3500 K is above the melting line of the theoretical model employed. Liquid (meta)stability in the few picoseconds of a first-principles simulation could be due to super-cooling effects [29]. We did not estimate the diffusion coefficients at higher pressures because all the available melting curves suggest that $MgSiO_3$ can only be solid at these thermodynamic conditions.

Regarding the simulations with liquid configuration, when pressure increases, the atoms approach each other and become no longer diffusive. This can be observed by our estimated diffusion coefficients at 88 GPa $(1.14 \times 10^{-5}$ cm²/s) and 120 GPa $(0.04 \times 10^{-5} \text{ cm}^2/\text{s})$. In other words, the under-cooled liquid is glassified. This agrees with the melting curve obtained from Knittle and Jeanloz [35],

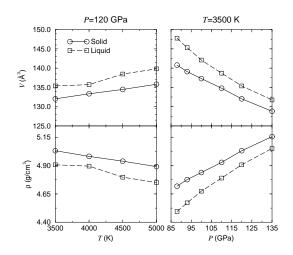


FIG. 1: (Left panels) Volumes and densities of solid and molten MgSiO₃ at different temperatures, pressure is fixed at 120 GPa. Note the difference between T > 4500 K and T < 4000 K. (Right panels) The same quantities but with temperature fixed at 3500 K and pressure changes. There is a tendency of density inversion between melting solid and liquid at higher pressures.

and Heniz and Jeanloz [36]. In addition, as pressure increases, the percentage difference of volumes between solid and liquid MgSiO₃ becomes smaller, which indicate a tendency of density inversion at higher pressures. In the left panels of Fig. 1, the volumes and densities are shown as a function of temperature up to 5000 K. Pressure is fixed at 120 GPa. This is close to that at the top of the D" region in the mantle. This pressure is also close to where MgSiO₃ transforms to a post-perovskite phase [37] In this study, our solid state calculations are restricted to the perovskite crystal structure. The volume of the post-perovskite (CaIrO₃-type) phase is $\sim 1-1.5\%$ less than perovskite [38, 39, 40] at deep lower mantle pressures, so this transformation will increase the density contrast between solid and liquid. Because of uncertainties associated with the Clapeyron slope of the transition and the deep mantle geotherm, it is possible that at the base of the mantle the geotherm will cross back into the perovskite stability field [41].

Although melting has not been observed during the simulations, our results provide an upper bound of the solid volume. The numerical results are given in Table II. For liquid simulations, the changes of volume and density can be approximately divided into two regions, say, T > 4500 K and T < 4000 K. It may be due to the possible glassification of liquid below 4000 K. Similar observation of glassification can be found if one looks at the mean square displacements of the liquid at different temperatures.

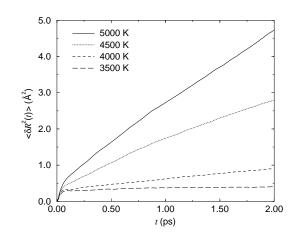


FIG. 2: Mean square displacements of molten MgSiO₃ at 120 GPa. The liquid starts to glassify at temperature around 4000 K.

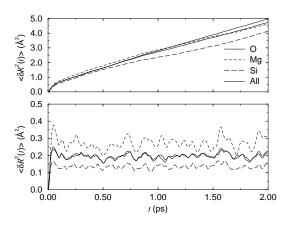


FIG. 3: Mean square displacements of molten (upper panel) and solid (lower panel) MgSiO₃ at 5000 K and 120 GPa. Solid lines: O atoms, dashed lines: Mg atoms, long dashed lines: Si atoms, solid bold lines: all atoms.

3.2. Diffusion near the core-mantle boundary

In Table II, we tabulate the equilibrium volumes and densities of solid and molten MgSiO₃, together with the estimated diffusion coefficients and viscosities of the molten MgSiO₃ as a function of temperature. Pressure is fixed at 120 GPa. The volumes and densities are shown in the left panels of Fig. 1. The estimated diffusion coefficient drops drastically as the temperature drops from 4500 K to 4000 K. This is a strong indication of glassification of molten MgSiO₃ at different temperatures are shown in Fig. 2. At higher temperatures (4500 K ~ 5000 K), The atoms are clearly diffusive. This provides strong evidence that molten MgSiO₃ exists at 4500 K and 120 GPa.

The mean square displacements of different species of atoms are shown in Fig. 3. Both solid and liquid results are shown. In the solid, Si atoms are bounded by the octahedra formed by the O atoms, and each octahedron

TABLE II: Calculated materials properties of $MgSiO_3$ at 120 GPa as a function of temperature using solid perovskite and liquid configurations.

	Solid				I		
T	P	V_S	$ ho_S$	V_L	$ ho_L$	D	η
(K)	(GPa)	(\mathring{A}^3)	(g/cm^3)	(\mathring{A}^3)	(g/cm^3)	$(10^{-5} \text{ cm}^2/\text{s})$	(cp)
3500	120	132.013	5.031	135.360	4.907	0.04	-
4000	120	133.340	4.981	135.712	4.895	0.46	107.74
4500	120	134.476	4.939	138.448	4.798	1.77	31.46
5000	120	135.792	4.891	139.795	4.751	3.33	18.51

is then surrounded by 8 Mg atoms. Hence Mg atoms are expected to have a larger vibrational amplitude then that of the other species, and Si atoms are expected to have the smallest vibrational amplitude (Fig. 3). In molten MgSiO₃, the slopes of the mean square displacements of each species is close to that of each other. This suggests the self-diffusion rate of each species is almost the same. The simplest explanation is that the three types of atoms diffuse like a single molecule, which has to be examined carefully. However, as the diffusion mechanism is beyond the scope of this work, it will be the subject of further studies.

4. DISCUSSION AND CONCLUSION

At 3500 K, the density of crystalline MgSiO₃ in the perovskite structure is 5% greater than the liquid at 88 GPa, and this density excess is 2.9% at 120 GPa and 5000 K. The transformation to a post-perovskite phase would further enhance this density contrast. Thus, we find that liquid MgSiO₃ is always less dense than the corresponding solid under conditions encountered in Earth's mantle. This implies that stability of melts in the deep lower mantle requires in addition compositional differences between melt and solid. It is well known on the basis of mineral-melt partitioned into the melt. Hence, in addition to the volume of fusion, Fe enrichment in the melt must be considered when evaluating the stability of melts in an idealized (Mg,Fe)SiO₃ lower mantle [42].

The effect of Fe on densities in crystalline and liquid $(Mg,Fe)SiO_3$ perovskites can be calculated using known thermoelastic parameters [43, 44] and assuming the effect of Fe on density in the liquid is similar to its effect on the solid. For solid (Mg,Fe)SiO₃ compositions with Mg/(Mg+Fe) ratios of 0.90 to 0.95, the solid-liquid Fe partition coefficients required to be in equilibrium with neutrally buoyant melt at 120 GPa and 5000 K range from 0.31 to 0.48. These are within the wide range of reported experimental partition coefficients for perovskite compositions at lower mantle pressures (0.12-(0.57) [42, 45, 46]. Thus, the combination of the small, positive volume change of fusion determined here with Fe partitioning constraints from experiment suggest that negative or neutrally buoyant melts are plausible in the D" and ULVZ layers at least with respect to perovskite structure solids. Partition coefficients within the experimentally measured range (0.2-0.34) also produce neutrally buoyant melts at 88 GPa and 3500 K. Thus, these results suggest that small amounts of neutrally buoyant partial melt in the deep lower mantle could also contribute to the anomalous $\partial \ln V_S / \partial \ln V_P$ observed in this region [5]. Negative buoyancy under these conditions could instead lead to melt pooling in D" and the ULVZ [42]. Better constraints on Fe partition coefficients under deep mantle conditions are needed to distinguish between these possibilities.

Extrapolation of the trend in Fig. 1 indicates that MgSiO₃ liquid and crystal densities will become equal near 180 GPa. There are few experimental constraints on densities in MgSiO₃ liquids under these extreme conditions. The density change along the Hugoniot in Mg_2SiO_4 upon shock melting at 150 GPa is small and there is a suggestion of enhanced compressibility in the melt [47]. More recent shock experiments on $MgSiO_3$ compositions have suggested that the density of the melt becomes comparable to that of the solid near 120 GPa, and at 170 GPa the melt density exceeds the solid density [48]. However, the shock data near 120 GPa (which are directly comparable to our simulations) have uncertainties that allow melt densities to be as much as several percent less than the solid, and thus they are not necessarily inconsistent with the present results.

The viscosities of silicate liquids have been investigated experimentally using a wide variety of techniques at ambient and low pressures [49]. However, there are few constraints on the behavior of silica poor and relatively depolymerized melts that are relevant to melting in the deep Earth. The viscosity of a diopside (CaMgSi₂O₆) liquid has recently been determined to high pressures and temperatures using the falling sphere method [50]. At 8-13 GPa and 2200-2470 K, the reported viscosities range from 28-510 centipoise which are generally larger than our higher pressure and temperature values (Table II). The temperature dependence of viscosity for MgSiO₃ liquid remains strong even at 120 GPa (Table II).

In this work, we preformed *ab initio* molecular dynamic simulations to study MgSiO₃, the main mineral composition in the Earth's lower mantle. By applying variable-cell dynamics, we studied both solid perovskite and molten MgSiO₃ in constant NPT ensemble without the need for optimizing the cell parameters. At thermodynamic conditions close to that of the core-mantle boundary, we have constrained the viscosity, diffusion coefficient, and density of liquid MgSiOi₃. Our results also support the validity of the relatively low melting curve for MgSiO₃ perovskite [34, 35, 36] as compared with that reported by Zerr and Boehler [51].

The next step is to study the diffusion mechanism in molten MgSiO₃ as well as the chemical heterogeneity on the diffusion and melting behavior. With the increasing computation power, it is anticipated that the applications of *ab initio* molecular dynamics can contribute to

- D. J. Stevenson, Formation and early evolution of the Earth, in Mantle Convection: Plate Tectonics and Global Dynamics, edited by W. R. Peltier, pp. 817–873, Gordon and Breach, New York, 1989.
- [2] V. S. Solomatov, Fluid dynamics of a terrestrial magma ocean, in Origin of the Earth and Moon, edited by R. M. Canup and K. Righter, pp. 323–338, U. of Arizona Press, Tucson, 2000.
- [3] E. Ohtani, The primordial terrestrial magma ocean and its implication for stratification of the mantle, Earth Planet. Sci. Lett. 38, 70–80, 1985.
- [4] E. A. Wasserman, D. A. Yuen, and J. R. Rustad, Molecular dynamics study of the transport properties of perovskite melts under high temperature and pressure conditions, Earth Planet. Sci. Lett. 114, 373–384, 1993.
- [5] T. S. Duffy and T. J. Ahrens, Lateral variation in lower mantle seismic velocities, in High-Pressure Research in Mineral Physics: Applications to Earth and Planetary Sciences, edited by Y. Syono and M. H. Manghnani, pp. 197–206, Terra Scientific, Tokyo, 1992.
- [6] E. J. Garenro, S. P. Grand, and D. V. Helmberger, Low p-wave velocity at the base of the mantle, Geophys. Res. Lett. 20, 1843–1846, 1993.
- [7] J. Revenaugh and R. Meyer, Seismic evidence of partial melt within a possibly ubiquitous low-velocity layer at the base of the mantle, Science 277, 670–673, 1997.
- [8] D. Helmberger, S. D. Ni, and J. L. X. Wen Ritsema, Seismic evidence for ultralow-velocity zones beneath africa and eastern atlantic, J. Geophys. Res. 105, 23865–23878, 2000.
- [9] Q. Williams and E. J. Garnero, Seismic evidence for partial melt at the base of Earth's mantle, Science 273, 1528–1530, 1996.
- [10] L. X. Wen, P. Silver, D. James, and R. Kuehnel, Seismic evidence for a thermo-chemical boundary at the base of the Earth's mantle, Earth Planet. Sci. Lett. 189, 141– 153, 2001.
- [11] C. B. Agee, Crystal-liquid density inversions in terrestrial and lunar magmas, Phys. Earth. Planet. Int. 107, 63–74, 1998.
- [12] S. M. Rigden, T. J. Ahrens, and E. M. Stolper, Densities of liquid silicates at high pressures, Science 226, 1071– 1074, 1984.
- [13] E. Ohtani and M. Maeda, Density of basaltic melt at high pressure and stability of melt at the base of the lower mantle, Earth Planet. Sci. Lett. 193, 69–75, 2001.
- [14] B. B. Karki et al., Elastic properties of orthorhombic MgSiO₃ perovskite at lower mantle pressures, Am. Min-

detailed understanding of mineral physics at the coremantle boundary.

Acknowledgments

J.T.K. Wan acknowledges the financial support from The Croucher Foundation. This work was supported by the NSF. We thank A. Kubo for valuable discussion.

eral. 82, 635–638, 1997.

- [15] B. B. Karki, R. M. Wentzcovitch, S. de Vironcoli, and S. Baroni, Ab initio lattice dynamics of MgSiO₃ perovskite at high pressure, Phys. Rev. B 62, 14750–14756, 2000.
- [16] A. R. Oganov, J. P. Brodholt, and G. D. Price, Ab initio elasticity and thermal equation of state of MgSiO₃ perovskite, Earth Planet. Sci. Lett. 184, 555–560, 2001.
- [17] A. R. Oganov, J. P. Brodholt, and G. D. Price, The elastic constants of MgSiO₃ perovskite at pressures and temperatures of the Earth's mantle, Nature 411, 934– 937, 2001.
- [18] R. M. Wentzcovitch, B. B. Karki, M. Cococcioni, and S. de Vironcoli, Thermoelasticity of MgSiO₃ perovskite: insights on the nature of the Earth's lower mantle, Phys. Rev. Lett. 92, 018501, 2004.
- [19] R. Car and M. Parrinello, Unified approach for molecular dynamics and density functional theory, Phys. Rev. Lett. 55, 2471–2474, 1985.
- [20] P. Hohenberg and W. Kohn, Inhomogeneous electron gas, Phys. Rev. 136, B864–B871, 1964.
- [21] W. Kohn and L. J. Sham, Self-consistent equations including exchange and correlation effects, Phys. Rev. 140, A1133–A1138, 1965.
- [22] J. P. Perdew, K. Burke, and M. Ernzerhof, Generalized gradient approximation made simple, Phys. Rev. Lett. 77, 3865–3868, 1996.
- [23] D. Vanderbilt, Soft self-consistent pseudopotentials in a generalized eigenvalue formalism, Phys. Rev. B 41, 7892– 7895, 1990.
- [24] N. Troullier and J. L. Martins, Efficient pseudopotentials for plane-wave calculations, Phys. Rev. B 43, 1993–2006, 1991.
- [25] S. G. Louie, S. Froyen, and M. L. Cohen, Nonlinear ionic pseudopotentials in spin-density functional calculations, Phys. Rev. B 26, 1738–1742, 1982.
- [26] M. Parrinello and A. Rahman, Crystal structure and pair potentials: A molecular-dynamics study, Phys. Rev. Lett. 45, 1196–1199, 1980.
- [27] S. Nosé, A molecular-dynamics method for simulations in the canonical ensemble, Mol. Phys. 52, 255–268, 1984.
- [28] W. G. Hoover, Canonical dynamics: Equilibrium phasespace distributions, Phys. Rev. A 31, 1695–1697, 1985.
- [29] M. P. Allen and D. J. Tildesley, Computer Simulation of Liquids, Oxford University Press, New York, 1987.
- [30] R. Zwanzig, On the relation between self-diffusion and viscosity of liquids, J. Chem. Phys. 79, 4507–4508, 1983.
- [31] N. H. March and M. P. Tosi, Generalized stokes-einstein

relation for liquid metals near freezing, Phys. Rev. E 60, 2402–2403, 1999.

- [32] B. Bagchi, Relation between orientation correlation time and the self-diffusion coefficient of tagged probes in viscus liquids: A densitional theory analysis, J. Chem. Phys. 115, 2207–2211, 2001.
- [33] J. D. Gezelter, E. Rabani, and B. J. Berne, Calculating the hopping rate for diffusion in molecular liquids: CS₂, J. Chem. Phys. 110, 4333–3452, 1999.
- [34] R. Jeanloz and A. Kavner, Melting criteria and imaging spectroradiometry in laser-heated diamond-cell experiments, Phil. Trans. R. Soc. Lond. A 354, 1279–1305, 1996.
- [35] E. Knittle and R. Jeanloz, Melting curve of (Mg,Fe)SiO₃ perovskite to 96 GPa - evidence for a structural transition in lower mantle melts, Geophys. Res. Lett. 16, 421–424, 1989.
- [36] D. L. Heinz and R. Jeanloz, Measurement of the melting curve of Mg_{0.9}Fe_{0.1}SiO₃ at lower mantle conditions and its geophysical implications, J. Geophys. Res. 92, 11437– 11444, 1987.
- [37] M. Murakami, K. Hirose, K. Kawamura, N. Sata, and Y. Ohishi, Post-perovskite phase transition in MgSiO₃, Science 304, 855–858, 2004.
- [38] A. Oganov and S. Ono, Theoretical and experimental evidence for a post-perovskite phase of MgSiO₃ in Earth's D" layer, Nature 430, 445–448, 2004.
- [39] T. Tsuchiya, J. Tsuchiya, K. Umemoto, and R. Wentzcovitch, Phase transition in MgSiO₃ perovskite in the Earth's lower mantle, Earth Planet. Sci. Lett. 224, 241– 248, 2004.
- [40] S. Shieh, T. Duffy, A. Kubo, G. Shen, and V. Prakapenka, Synthesis of post-perovskite phase from a natural orthopyroxene, EOS Trans. AGU 85, 2004, Fall Meet. Suppl., Abstract MR23A-0182.
- [41] J. Hernlund, C. Thomas, and P. Tackley, Post-perovskite double-crossing, partial melting, and the thermal structure of Earth's D" layer, EOS Trans. AGU 85, 2004, Fall

Meet. Suppl., Abstract MR22A-02.

- [42] E. Knittle, The solid/liquid partitioning of major and radiogenic elements at lower-mantle pressures: Implications for the core-mantle boundary region, in The Core Mantle Boundary Region, edited by M. Gurnis, M. E. Wysession, E. Knittle, and B. A. Buffett, pp. 119–130, American Geophysical Union, Washington D. C., 1998.
- [43] I. Jackson, Elasticity, composition, and temperature of the Earth's lower mantle: A reappraisal, Geophys. J. Int. 134, 291–311, 1998.
- [44] F. Deschamps and J. Trampert, Mantle tomorgraphy and its relation to temperature and composition, Phys. Earth Planet. Int. 140, 277–291, 2003.
- [45] E. Ito and E. Takahashi, Melting of peridotite at uppermost lower mantle conditions, Nature 328, 514–517, 1987.
- [46] E. A. McFarlane, M. J. Drake, and D. C. Rubie, Element partitioning between Mg-perovskite, Geochim. Cosmochim Acta 58, 5161–5172, 1994.
- [47] J. M. Brown, M. D. Furnish, and R. G. McQueen, Thermodynamics for (Mg,Fe)₂SiO₄ from the hugoniot, in High-Pressure Research in Mineral Physics, edited by M. H. Manghnani and Y. Syono, pp. 373–384, American Geophysical Union, Washington DC, 1987.
- [48] J. Akins, S. Luo, P. Asimow, and T. J. Ahrens, Shockinduced melting of MgSiO₃ perovskite and implications for melts in Earth's lowermost mantle, Geophys. Res. Lett. 31, 2004.
- [49] R. H. Doremus, Viscosity of silica, J. Appl. Phys. 92, 7619–7629, 2002.
- [50] J. Reid et al., The viscosity of CaMgSi₂O₆ liquid at pressures up to 13 GPa, Phys. Earth Planet. Int. 139, 45–54, 2003.
- [51] A. Zerr and R. Boehler, Melting of (Mg,Fe)SiO₃perovskite to 625 kilobars - indication of a high-melting temperature in the lower mantle, Science 262, 553–555, 1993.