Effects of HBT correlations on flow measurements

Phuong Mai DINH¹, Nicolas BORGHINI² and Jean-Yves OLLITRAULT¹

¹ Service de Physique Théorique, CE-Saclay

F-91191 Gif-sur-Yvette cedex

² Laboratoire de Physique Théorique des Particules Elémentaires

Université Pierre et Marie Curie

4, place Jussieu

F-75252 Paris cedex 05

The methods currently used to measure collective flow in nucleus–nucleus collisions assume that the only azimuthal correlations between particles are those arising from their correlation with the reaction plane. However, quantum HBT correlations also produce short range azimuthal correlations between identical particles. This creates apparent azimuthal anisotropies of a few percent when pions are used to estimate the direction of the reaction plane. These should not be misinterpreted as originating from collective flow. In particular, we show that the peculiar behaviour of the directed and elliptic flow of pions observed by NA49 at low p_T can be entirely understood in terms of HBT correlations. Such correlations also produce apparent higher Fourier harmonics (of order $n \geq 3$) of the azimuthal distribution, with magnitudes of the order of 1%, which should be looked for in the data

I. INTRODUCTION

In a heavy ion collision, the azimuthal distribution of particles with respect to the direction of impact (reaction plane) is not isotropic for non-central collisions. This phenomenon, referred to as collective flow, was first observed fifteen years ago at Bevalac [1], and more recently at the higher AGS [2] and SPS [3] energies. Azimuthal anisotropies are very sensitive to nuclear matter properties [4,5]. It is therefore important to measure them accurately. Throughout this paper, we use the word "flow" in the restricted meaning of "azimuthal correlation between the directions of outgoing particles and the reaction plane". We do not consider radial flow [6], which is usually measured for central collisions only.

Flow measurements are done in three steps (see [7] for a recent review of the methods): first, one estimates the direction of the reaction plane event by event from the directions of the outgoing particles; then, one measures the azimuthal distribution of particles with respect to this estimated reaction plane; finally, one corrects this distribution for the statistical error in the reaction plane determination. In performing this analysis, one usually assumes that the only azimuthal correlations between particles result from their correlations with the reaction plane, i.e. from flow This implicit assumption is made, in particular, in the "subevent" method proposed by Danielewicz and Odyniec [8] in order to estimate the error in the reaction plane determination. This method is now used by most, if not all, heavy ion experiments.

However, other sources of azimuthal correlations are known, which do not depend on the orientation of the reaction plane. For instance, there are quantum correlations between identical particles, due to the (anti)symmetry of the wave function: this is the so-called Hanbury-Brown and Twiss effect [9], hereafter denoted by HBT (see [10,11] for reviews). Azimuthal correlations due to the HBT effect have been studied recently in [12]. In the present paper, we show that if the standard flow analysis is performed, these correlations produce a spurious flow. This effect is important when pions are used to estimated the reaction plane, which is often the case at ultrarelativistic energies, in particular for the NA49 experiment at CERN [13]. We show that when these correlations are properly subtracted, the flow observables are considerably modified at low transverse momentum.

In section 2, we recall how the Fourier coefficients of the azimuthal distribution with respect to the reaction plane are extracted from the two-particle correlation function in the standard flow analysis. Then, in section 3, we apply this procedure to the measured two-particle HBT correlations, and calculate the spurious flow arising from these correlations. Finally, in section 4, we explain how to subtract HBT correlations in the flow analysis, and perform this subtraction on the NA49 data, using the HBT correlations measured by the same experiment. Conclusions are presented in section 5.

II. STANDARD FLOW ANALYSIS

In nucleus–nucleus collisions, the determination of the reaction plane event by event allows in principle to measure the distribution of particles not only in transverse momentum p_T and rapidity y, but also in azimuth ϕ , where ϕ is the azimuthal angle with respect to the reaction plane. The ϕ distribution is conveniently characterized by its Fourier coefficients [14]

$$v_n(p_T, y) \equiv \langle \cos n\phi \rangle = \frac{\int_0^{2\pi} \cos n\phi \frac{dN}{d^3 \mathbf{p}} d\phi}{\int_0^{2\pi} \frac{dN}{d^3 \mathbf{p}} d\phi}$$
(1)

where the brackets denote an average value over many events. Since the system is symmetric with respect to the reaction plane for spherical nuclei, $\langle \sin n\phi \rangle$ vanishes. Most of the time, because of limited statistics, v_n is averaged over p_T and/or y. The average value of $v_n(p_T, y)$ over a domain \mathcal{D} of the (p_T, y) plane, corresponding to a detector, will be denoted by $v_n(\mathcal{D})$. In practice, the published data are limited to the n = 1 (directed flow) and n = 2 (elliptic flow) coefficients. However, higher harmonics could reveal more detailed features of the ϕ distribution [7].

Since the orientation of the reaction plane is not known a priori, v_n must be extracted from the azimuthal correlations between the produced particles. We introduce the two-particle distribution, which is generally written as

$$\frac{dN}{d^3\mathbf{p_1}d^3\mathbf{p_2}} = \frac{dN}{d^3\mathbf{p_1}}\frac{dN}{d^3\mathbf{p_2}}\left(1 + C(\mathbf{p_1}, \mathbf{p_2})\right) \tag{2}$$

where $C(\mathbf{p}_1, \mathbf{p}_2)$ is the two-particle connected correlation function, which vanishes for independent particles. The Fourier coefficients of the relative azimuthal distribution are given by

$$c_n(p_{T1}, y_1, p_{T2}, y_2) \equiv \langle \cos n(\phi_1 - \phi_2) \rangle = \frac{\iint \cos n(\phi_1 - \phi_2) \frac{dN}{d^3 \mathbf{p}_1 d^3 \mathbf{p}_2} d\phi_1 d\phi_2}{\iint \frac{dN}{d^3 \mathbf{p}_1 d^3 \mathbf{p}_2} d\phi_1 d\phi_2}.$$
 (3)

We denote the average value of c_n over (p_{T2}, y_2) in the domain \mathcal{D} by $c_n(p_{T1}, y_1, \mathcal{D})$, and the average over both (p_{T1}, y_1) and (p_{T2}, y_2) by $c_n(\mathcal{D}, \mathcal{D})$.

Using the decomposition (2), one can write c_n as the sum of two terms:

$$c_n(p_{T1}, y_1, p_{T2}, y_2) = c_n^{\text{flow}}(p_{T1}, y_1, p_{T2}, y_2) + c_n^{\text{non-flow}}(p_{T1}, y_1, p_{T2}, y_2)$$

$$\tag{4}$$

where the first term is due to flow:

$$c_n^{\text{flow}}(p_{T1}, y_1, p_{T2}, y_2) = v_n(p_{T1}, y_1)v_n(p_{T2}, y_2)$$
(5)

and the remaining term comes from two-particle correlations:

$$c_n^{\text{non-flow}}(p_{T1}, y_1, p_{T2}, y_2) = \frac{\iint \cos n(\phi_1 - \phi_2) C(\mathbf{p}_1, \mathbf{p}_2) \frac{dN}{d^3 \mathbf{p}_1} \frac{dN}{d^3 \mathbf{p}_2} d\phi_1 d\phi_2}{\iint \frac{dN}{d^3 \mathbf{p}_1 d^3 \mathbf{p}_2} d\phi_1 d\phi_2}$$
(6)

In writing Eq.(5), we have used the fact that $\langle \sin n\phi_1 \rangle = \langle \sin n\phi_2 \rangle = 0$ and neglected the correlation $C(\mathbf{p}_1, \mathbf{p}_2)$ in the denominator.

In the standard flow analysis, non-flow correlations are neglected [7,8], with a few exceptions: the correlations due to momentum conservation are taken into account at intermediate energies [15], and correlations between photons originating from π^0 decays were considered in [16]. The effect of non-flow correlations on flow observables is considered from a general point of view in [17]. In the remainder of this section, we assume that $c_n^{\text{non-flow}} = 0$. Then, v_n can be calculated simply as a function of the measured correlation c_n using Eq.(5), as we now show. Note, however, that Eq.(5) is invariant under a global change of sign: $v_n(p_T, y) \to -v_n(p_T, y)$. Hence the sign of v_n cannot be determined from c_n . It is fixed either by physical considerations or by an independent measurement. For instance, NA49 chooses the minus sign for the v_1 of charged pions, in order to make the v_1 of protons at forward rapidities come out positive [13]. Averaging Eq.(5) over (p_{T1}, y_1) and (p_{T2}, y_2) in the domain \mathcal{D} , one obtains:

$$v_n(\mathcal{D}) = \pm \sqrt{c_n(\mathcal{D}, \mathcal{D})}. (7)$$

This equation shows in particular that the average two-particle correlation $c_n(\mathcal{D},\mathcal{D})$ due to flow is positive. Finally, integrating (5) over (p_{T2}, y_2) , and using (7), one obtains the expression of v_n as a function of c_n :

$$v_n(p_{T1}, y_1) = \pm \frac{c_n(p_{T1}, y_1, \mathcal{D})}{\sqrt{c_n(\mathcal{D}, \mathcal{D})}}.$$
(8)

This formula serves as a basis for the standard flow analysis.

Note that the actual experimental procedure is usually different: one first estimates, for a given Fourier harmonic m, the azimuth of the reaction plane (modulo $2\pi/m$) by summing over many particles. Then one studies the correlation of another particle (in order to remove autocorrelations) with respect to the estimated reaction plane. One can then measure the coefficient v_n with respect to this reaction plane if n is a multiple of m. In this paper, we consider only the case n=m. Both procedures give the same result, since they start from the same assumption (the only azimuthal correlations are from flow). This equivalence was first pointed out in [18].

III. AZIMUTHAL CORRELATIONS DUE TO THE HBT EFFECT

The HBT effect yields two-particle correlations, i.e. a non-zero $C(\mathbf{p}_1, \mathbf{p}_2)$ in Eq.(2). According to Eq.(6), this gives rise to an azimuthal correlation $c_n^{\text{non-flow}}$, which contributes to the total, measured correlation c_n in Eq.(4). In particular, there will be a correlation between randomly chosen subevents when one particle of a HBT pair goes into each subevent. The contribution of HBT correlations to $c_n^{\text{non-flow}}$ will be denoted by c_n^{HBT} .

In the following, we shall consider only pions. Since they are bosons, their correlation is positive, i.e. of the same sign as the correlation due to flow. Therefore, if one applies the standard flow analysis to HBT correlations alone, i.e. if one replaces c_n by c_n^{HBT} in Eq.(8), they yield a spurious flow v_n^{HBT} , which we calculate in this section. First, let us estimate its order of magnitude. The HBT effect gives a correlation of order unity between two identical

pions with momenta $\mathbf{p_1}$ and $\mathbf{p_2}$ if $|\mathbf{p_2} - \mathbf{p_1}| \lesssim \hbar/R$, where R is a typical HBT radius, corresponding to the size of the interaction region. From now on, we take $\hbar = 1$. In practice, $R \sim 4$ fm for a semi-peripheral Pb-Pb collision at 158 GeV per nucleon, so that $1/R \sim 50 \text{ MeV/c}$ is much smaller than the average transverse momentum, which is close to 400 MeV/c: the HBT effect correlates only pairs with low relative momenta.

In particular, the azimuthal correlation due to the HBT effect is short-ranged: it is significant only if $\phi_2 - \phi_1 \lesssim$ $1/(Rp_T) \sim 0.1$. This localization in ϕ implies a delocalization in n of the Fourier coefficients, which are expected to be roughly constant up to $n \lesssim Rp_T \sim 10$, as will be confirmed below.

For small n and (p_{T1}, y_1) in \mathcal{D} , the order of magnitude of $c_n^{\text{HBT}}(p_{T1}, y_1, \mathcal{D})$ is the fraction of particles in \mathcal{D} whose momentum lies in a circle of radius 1/R centered at $\mathbf{p_1}$. This fraction is of order $(R^3 \langle p_T \rangle^2 \langle m_T \rangle \Delta y)^{-1}$, where $\langle p_T \rangle$ and $\langle m_T \rangle$ are typical magnitudes of the transverse momentum and transverse mass $(m_T = \sqrt{p_T^2 + m^2})$, where m is the mass of the particle), respectively, while Δy is the rapidity interval covered by the detector. Using Eq. (7), this gives a spurious flow of order

$$\left|v_n^{\rm HBT}(\mathcal{D})\right| \sim \left(\frac{1}{R^3 \langle p_T \rangle^2 \langle m_T \rangle \Delta y}\right)^{1/2}.$$
 (9)

The effect is therefore larger for the lightest particles, i.e. for pions. Taking R=4 fm, $\langle p_T\rangle \sim \langle m_T\rangle \sim 400$ MeV/c and $\Delta y = 2$, one obtains $|v_n(\mathcal{D})| \sim 3$ %, which is of the same order of magnitude as the flow values measured at SPS. It is therefore a priori important to take HBT correlations into account in the flow analysis. We shall now turn to a more quantitative estimate of $c_n^{\rm HBT}$. For this purpose, we use the standard gaussian

parametrization of the correlation function (2) between two identical pions [19]:

$$C(\mathbf{p}_1, \mathbf{p}_2) = \lambda e^{-q_s^2 R_s^2 - q_o^2 R_o^2 - q_L^2 R_L^2}$$
(10)

One chooses a frame boosted along the collision axis in such a way that $p_{1z} + p_{2z} = 0$ ("longitudinal comoving system", denoted by LCMS). In this frame, q_L , q_o and q_s denote the projections of $\mathbf{p}_2 - \mathbf{p}_1$ along the collision axis, the direction of $\mathbf{p}_1 + \mathbf{p}_2$ and the third direction, respectively. The corresponding radii R_L , R_o and R_s , as well as the parameter λ (0 $\leq \lambda \leq 1$), depend on $\mathbf{p}_1 + \mathbf{p}_2$. We neglect this dependence in the following calculation. Note that the parametrization (10) is valid for central collisions, for which the pion source is azimuthally symmetric. Therefore the azimuthal correlations studied in this section have nothing to do with flow. Note also that we neglect Coulomb correlations, which should be taken into account in a more careful study. We hope that repulsive Coulomb correlations between like-sign pairs will be compensated, at least partially, by attractive correlations between opposite sign pairs.

Since $C(\mathbf{p}_1, \mathbf{p}_2)$ vanishes unless \mathbf{p}_2 is very close to \mathbf{p}_1 , we may replace $dN/d^3\mathbf{p}_2$ by $dN/d^3\mathbf{p}_1$ in the numerator of Eq.(6), and then integrate over \mathbf{p}_2 . As we have already said, q_s , q_o and q_L are the components of $\mathbf{p}_2 - \mathbf{p}_1$ in the LCMS, and one can equivalently integrate over q_s , q_o and q_L . In this frame, $y_1 \simeq 0$ and one may also replace $dN/d^3\mathbf{p}_1$ by $(1/m_{T1})dN/d^2\mathbf{p}_{T1}dy_1$. The resulting formula is boost invariant and can also be used in the laboratory frame.

The relative angle $\phi_2 - \phi_1$ can be expressed as a function of q_s and q_o . If $p_{T1} \gg 1/R$, then to a good approximation

$$\phi_2 - \phi_1 \simeq q_s/p_{T1}.\tag{11}$$

If $p_{T1} \sim 1/R$, Eq.(11) is no longer valid. We assume that $R_s \simeq R_o$ and use, instead of (11), the following relation:

$$q_s^2 + q_o^2 = p_{T1}^2 + p_{T2}^2 - 2p_{T1}p_{T2}\cos(\phi_2 - \phi_1). \tag{12}$$

To calculate $c_n^{\rm HBT}(p_{T1},y_1,\mathcal{D})$, we insert Eqs.(10) and (11) in the numerator of (6) and integrate over (q_s,q_o,q_L) . The limits on q_o and q_L are deduced from the limits on (p_{T2},y_2) , using the following relations, valid if $p_{T1}\gg 1/R$:

$$q_o = p_{T2} - p_{T1}$$

$$q_L = m_{T1}(y_2 - y_1).$$
(13)

Since q_s is independent of p_{T2} and y_2 (see Eq.(11)), the integral over q_s extends from $-\infty$ to $+\infty$.

Note that values of q_o and q_L much larger than 1/R do not contribute to the correlation (10), so that one can extend the integrals over q_o and q_L to $\pm \infty$ as soon as the point (p_{T1}, y_1) lies in \mathcal{D} and is not too close to the boundary of \mathcal{D} . By too close, we mean within an interval $1/R_o \sim 50$ MeV/c in p_T or $1/(R_L m_T) \sim 0.3$ in y. One then obtains after integration

$$c_n^{\text{HBT}}(p_{T1}, y_1, \mathcal{D}) = \frac{\lambda \pi^{3/2}}{R_s R_o R_L} \exp\left(-\frac{n^2}{4p_{T1}^2 R_s^2}\right) \frac{\frac{1}{m_{T1}} \frac{dN}{d^2 \mathbf{p_{T_1}} dy_1}}{\int_{\mathcal{D}} \frac{dN}{d^2 \mathbf{p_{T_2}} dy_2} d^2 \mathbf{p_{T_2}} dy_2}.$$
 (14)

At low p_T , Eq.(11) must be replaced by Eq.(12). Then, one must do the following substitution in Eq.(14):

$$\exp\left(-\frac{n^2}{4\chi^2}\right) \to \frac{\sqrt{\pi}}{2}\chi e^{-\chi^2/2} \left(I_{\frac{n-1}{2}}\left(\frac{\chi^2}{2}\right) + I_{\frac{n+1}{2}}\left(\frac{\chi^2}{2}\right)\right) \tag{15}$$

where $\chi = R_s p_T$ and I_k is the modified Bessel function of order k.

Let us discuss our result (14). First, the correlation depends on n only through the exponential factor, which suppresses $c_n^{\rm HBT}$ in the very low p_T region $p_{T1} \lesssim n/2R_s$. For n smaller than $R_s\langle p_T\rangle \simeq 10$, the correlation depends weakly on n, as discussed above. Neglecting this n dependence, (14) reproduces the order of magnitude (9). To see this, we normalize the particle distribution in \mathcal{D} in order to get rid of the denominator in (14), and the numerator $(1/m_{T1})(dN/d^2\mathbf{p_{T_1}}dy_1)$ is of order $1/\langle p_T\rangle^2\langle m_T\rangle\Delta y$. However, Eq.(14) is more detailed, and shows in particular that the dependence of the correlation on p_{T1} and p_T follows that of the momentum distribution in the LCMS (neglecting the p_T and p_T dependence of HBT radii). This is because the correlation p_T is proportional to the number of particles surrounding p_T in phase space.

Let us now present numerical estimates for a Pb–Pb collision at SPS. We assume for simplicity that the p_T and y dependence of the particle distribution factorize, thereby neglecting the observed variation of $\langle p_T \rangle$ with rapidity [20]. The rapidity dependence of charged pions can be parametrized by [20]:

$$\frac{dN}{dy} = \frac{1}{\sigma\sqrt{2\pi}} \exp\left(-\frac{(y - \langle y \rangle)^2}{2\sigma^2}\right) \tag{16}$$

with $\sigma = 1.4$ and $\langle y \rangle = 2.9$. The normalized p_T distribution is parametrized by

$$\frac{dN}{d^2\mathbf{p_T}} = \frac{e^{m/T}}{2\pi T(m+T)} \exp\left(-\frac{m_T}{T}\right). \tag{17}$$

with $T \simeq 190$ MeV [20]. This parametrization underestimates the number of low- p_T pions. The values of R_o , R_s and R_L used in our computations, taking into account that the collisions are semi-peripheral, are respectively 4 fm, 4 fm and 5 fm [22]. The correlation strength λ is approximately 0.4 for pions [23].

Finally, we must define the domain \mathcal{D} in Eq.(14). It is natural to choose different rapidity windows for odd and even harmonics, because odd harmonics have opposite signs in the target and projectile rapidity region, by symmetry,

and vanish at mid-rapidity ($\langle y \rangle = 2.9$), while even harmonics are symmetric around mid-rapidity. Following the NA49 collaboration [21], we take 4 < y < 6 and $0.05 < p_T < 0.6$ GeV/c for odd n, and 3.5 < y < 5 and $0.05 < p_T < 2$ GeV/c for even n. We assume that the particles in \mathcal{D} are 85% pions [13], half π^+ , half π^- . Then, for an identified charged pion (a π^+ , say) with $p_T = p_{T1}$ and $y = y_1$, the right-hand side of Eq.(14) must be multiplied by 0.85×0.5 , which is the probability that a particle in \mathcal{D} be also a π^+ .

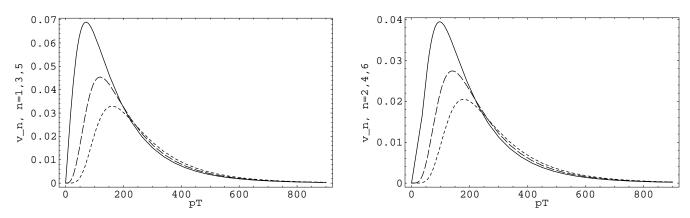


FIG. 1. Apparent $|v_n^{\text{HBT}}|$ from HBT correlations as a function of p_T in MeV/c. Top: n=1 (solid curve), n=3 (long dashes), n=5 (short dashes). Bottom: n=2 (solid curve), n=4 (long dashes), n=6 (short dashes). The values are smaller for even n than for odd n because the rapidity intervals chosen to estimate the reaction plane differ.

Substituting the correlation calculated from Eq.(14) in Eq.(8), one obtains the value of the spurious flow $v_n^{\rm HBT}(p_T,y)$ due to the HBT effect. Fig.1 displays $\left|v_n^{\rm HBT}\right|$, integrated between 4 < y < 5 (as are the NA49 data) as a function of p_T . As expected, $v_n^{\rm HBT}$ depends on the order n only at low p_T , where it vanishes due to the exponential factor in Eq.(14). HBT correlations, which follow the momentum distribution, also vanish if p_T is much larger than the average transverse momentum. Assuming that $1/R_s \ll m, T$, we find from Eq.(14) that the correlation is maximum at $p_T = p_{T\,\rm max}$ where

$$p_{T \max} = \left(\frac{2T}{m+T}\right)^{1/4} \sqrt{\frac{nm}{2R_s}} \simeq 60\sqrt{n} \text{ MeV/c}, \tag{18}$$

which reproduces approximately the maxima in Fig.1.

Although data on higher order harmonics are still unpublished, they were shown at the Quark Matter '99 conference by the NA45 Collaboration [24] which reports values of v_3 and v_4 of the same order as v_1 and v_2 , respectively, suggesting that most of the effect is due to HBT correlations. Similar results were found with NA49 data [25].

IV. SUBTRACTION OF HBT CORRELATIONS

Now that we have evaluated the contribution of HBT correlations to $c_n^{\text{non-flow}}$, we can subtract this term from the measured correlation (left-hand side of Eq.(4), which will be denoted by c_n^{neasured} in this section) to isolate the correlation due to flow. Then, the flow v_n can be calculated using Eq.(8), replacing in this equation c_n by the corrected correlation $c_n^{\text{flow}} = c_n^{\text{measured}} - c_n^{\text{HBT}}$. In this section, we show the result of this modification on the directed and elliptic flow data published by NA49 for pions [13].

The published data do not give directly the two-particle correlation c_n^{measured} , but rather the measured flow v_n^{measured} . Since these analyses assume that the correlation factorizes according to Eq.(5), we can reconstruct the measured correlation as a function of the measured v_n . In particular,

$$c_n^{\text{measured}}(p_{T1}, y_1, \mathcal{D}) = v_n^{\text{measured}}(p_{T1}, y_1) v_n^{\text{measured}}(\mathcal{D}). \tag{19}$$

We then perform the subtraction of HBT correlations in both the numerator and the denominator of Eq.(8).

The integrated flow values measured by NA49 are $v_1^{\text{measured}}(\mathcal{D}) = -3.0 \pm 0.1\%$ and $v_2^{\text{measured}}(\mathcal{D}) = 3.0 \pm 0.1\%$ [21]. After subtraction of HBT correlations, the coefficients are smaller by some 20%: $v_1(\mathcal{D}) = -2.5\%$ and $v_2(\mathcal{D}) = 2.6\%$.

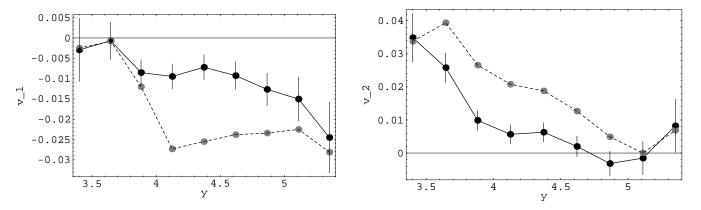


FIG. 2. Directed flow v_1 and elliptic flow v_2 of pions, integrated over $50 < p_T < 350 \text{ MeV/c}$, as a function of the rapidity, measured by NA49 (v_n^{measured} , dashed curves) and after subtraction of HBT correlations (v_n , full curves). For clarity sake, experimental error bars are indicated for the corrected data only.

Fig.2 displays the rapidity dependence of v_1 and v_2 at low transverse momentum, where the effect of HBT correlations is largest. Let us first comment on the uncorrected data. We note that v_1^{measured} is zero below y < 4 (i.e. outside \mathcal{D} , where there are no HBT correlations) and jumps to a roughly constant value when y > 4 (where HBT correlations set in). This gap disappears once HBT correlations are subtracted, and the resulting values of v_1 are considerably smaller. The values of v_2 are also much smaller after correction, except near mid-rapidity.

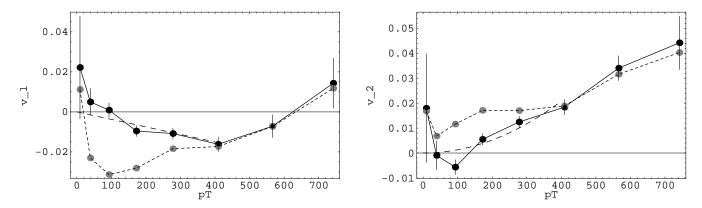


FIG. 3. Directed flow v_1 and elliptic flow v_2 of pions, integrated between 4 < y < 5, as a function of the transverse momentum p_T in MeV/c, measured by NA49 (v_n^{measured} , short dashes) and after subtraction of HBT correlations (v_n , full curves). The long dashes show linear and quadratic fits at low p_T for v_1 and v_2 , respectively.

Fig.3 displays the p_T dependence of v_1 and v_2 . The behaviour of $v_n(p_T)$ is constrained at low p_T : if the momentum distribution is regular at $\mathbf{p_T} = \mathbf{0}$, then $v_n(p_T)$ must vanish like p_T^n . One naturally expects this decrease to occur on a scale of the order of the average p_T . This is what is observed for protons [13]. However, the uncorrected v_1^{measured} and v_2^{measured} for pions remain large far below 400 MeV/c. In order to explain this behaviour, one would need to invoke a specific phenomenon occurring at low p_T . No such phenomenon is known. Even though resonance (mostly Δ) decays are known to populate the low- p_T pion spectrum, they are not expected to produce any spectacular increase in the flow.

HBT correlations provide this low- p_T scale, since they are important down to $1/R \simeq 50$ MeV/c. Once they are subtracted, the peculiar behaviour of the pion flow at low p_T disappears. v_1 and v_2 are now compatible with a variation of the type $v_1 \propto p_T$ and $v_2 \propto p_T^2$, up to 400 MeV/c.

V. CONCLUSIONS

We have shown that the HBT effect produces correlations which can be misinterpreted as flow when pions are used to estimate the reaction plane. This effect is present only for pions, in the (p_T, y) window used to estimate the

reaction plane. Azimuthal correlations due to the HBT effect depend on p_T and y like the momentum distribution in the LCMS, i.e. $(1/m_T)dN/dyd^2p_T$, and depend weakly on the order of the harmonic n.

The pion flow observed by NA49 has peculiar features at low p_T : the rapidity dependence of v_1 is irregular, and both v_1 and v_2 remain large down to values of p_T much smaller than the average transverse momentum, while they should decrease with p_T as p_T and p_T^2 , respectively. All these features disappear once HBT correlations are properly taken into account. Furthermore, we predict that HBT correlations should also produce spurious higher harmonics of the pion azimuthal distribution (v_n with $n \geq 3$) at low p_T , weakly decreasing with n, with an average value of the order of 1%. The data on these higher harmonics should be published. This would provide a confirmation of the role played by HBT correlations. More generally, our study shows that although non-flow azimuthal correlations are neglected in most analyses, they may be significant.

Acknowledgements

We thank A. M. Poskanzer and S. A. Voloshin for detailed explanations concerning the NA49 flow analysis and useful comments, and J.-P. Blaizot for careful reading of the manuscript and helpful suggestions.

- [1] H. Gustafsson et al., Phys. Rev. Lett. **52** (1984) 1590.
- [2] J. Barrette et al., Phys. Rev. Lett. 73 (1994) 2532.
- [3] T. Wienold (NA49 Collaboration) Nucl. Phys. A610 (1996) 76c.
- [4] P. Danielewicz et al., Phys. Rev. Lett. 81 (1998) 2438.
- [5] H. Sorge, Phys. Rev. Lett. 82 (1999) 2048.
- [6] P. Braun-Munzinger, J. Stachel, J. P. Wessels, and N. Xu, Phys. Lett. B344 (1995) 43.
- [7] A. M. Poskanzer and S. A. Voloshin, Phys. Rev. C58 (1998) 1671.
- [8] P. Danielewicz and G. Odyniec, Phys. Lett. **157B** (1985) 146.
- [9] R. Hanbury-Brown and R. Q. Twiss, Nature (London) 178 (1956) 1046.
- [10] D. H. Boal, C.-K. Gelbke, and B. K. Jennings, Rev. Mod. Phys. 62 (1990) 553.
- [11] U. A. Wiedemann and U. Heinz, Phys. Rep. **319** (1999) 145.
- [12] S. Mrówczyński, Los Alamos preprint nucl-th/9907099.
- [13] H. Appelshäuser et al., NA49 Collaboration, Phys. Rev. Lett. 80 (1998) 4136. The data we use in this paper are the revised data available on the NA49 web page
 - http://na49info.cern.ch/na49/Archives/Images/Publications/Phys.Rev.Lett.80:4136-4140,1998/
- [14] S. A. Voloshin and Y. Zhang, Z. Phys. C70 (1996) 65.
- [15] P. Danielewicz et al., Phys. Rev. C38 (1988) 120.
- [16] M. M. Aggarwal et al., WA93 Collaboration, Phys. Lett. **B403** (1997) 390.
- [17] J.-Y. Ollitrault, Nucl. Phys. A590 (1995) 561c.
- [18] S. Wang et al., Phys. Rev. C44 (1991) 1091.
- [19] G. F. Bertsch, M. Gong, and M. Tohyama, Phys. Rev. C37 (1988) 1896; S. Pratt, T. Csörgő, and J. Zimányi, Phys. Rev. C42 (1990) 2646.
- [20] P. G. Jones (NA49 collaboration), Nucl. Phys. A610 (1996) 188c.
- [21] A. M. Poskanzer, private communication.
- [22] R. Ganz (NA49 collaboration), Los Alamos preprint nucl-ex/9909003, to be published in the Proceedings of Quark Matter'99.
- [23] P. Seyboth for the NA49 Collaboration, NA49 Note number 177 "Pion-Pion correlations in 158 AGeV Pb-Pb collisions from the NA49 experiment", in the Proceedings of the *International Workshop on Multiparticle Production, Correlations and Fluctuations*, Matrahaza, Hungary (14-21/6/98).
- [24] B. Lenkeit for the NA45 collaboration, Los Alamos preprint nucl-ex/9910015, to be published in the Proceedings of Quark Matter '99.
- [25] A. M. Poskanzer and S. A. Voloshin, unpublished.