System Size, Energy, Pseudorapidity, and Centrality Dependence of Elliptic Flow

B.Alver⁴, B.B.Back¹, M.D.Baker², M.Ballintijn⁴, D.S.Barton², R.R.Betts⁶, A.A.Bickley⁷, R.Bindel⁷, W.Busza⁴, A.Carroll², Z.Chai², V.Chetluru⁶, M.P.Decowski⁴, E.García⁶, T.Gburek³, N.George², K.Gulbrandsen⁴, C.Halliwell⁶, J.Hamblen⁸, I.Harnarine⁶, M.Hauer², C.Henderson⁴, D.J.Hofman⁶, R.S.Hollis⁶, R.Hołyński³, B.Holzman², A.Iordanova⁶, E.Johnson⁸, J.L.Kane⁴, N.Khan⁸, P.Kulinich⁴, C.M.Kuo⁵, W.Li⁴, W.T.Lin⁵, C.Loizides⁴, S.Manly⁸, A.C.Mignerey⁷, R.Nouicer², A.Olszewski³, R.Pak², C.Reed⁴, E.Richardson⁷, C.Roland⁴, G.Roland⁴, J.Sagerer⁶, H.Seals², I.Sedykh², C.E.Smith⁶, M.A.Stankiewicz², P.Steinberg², G.S.F.Stephans⁴, A.Sukhanov², A.Szostak², M.B.Tonjes⁷, A.Trzupek³, C.Vale⁴, G.J.van Nieuwenhuizen⁴, S.S.Vaurynovich⁴, R.Verdier⁴, G.I.Veres⁴, P.Walters⁸, E.Wenger⁴, D.Willhelm⁷, F.L.H.Wolfs⁸, B.Wosiek³, K.Woźniak³, S.Wyngaardt², B.Wysłouch⁴

Physics Division, Argonne National Laboratory, Argonne, IL 60439-4843, USA
Chemistry and C-A Departments, Brookhaven National Laboratory, Upton, NY 11973-5000, USA
Institute of Nuclear Physics PAN, Kraków, Poland
Laboratory for Nuclear Science, Massachusetts Institute of Technology, Cambridge, MA 02139-4307, USA
Department of Physics, National Central University, Chung-Li, Taiwan
Department of Physics, University of Illinois at Chicago, Chicago, IL 60607-7059, USA
Department of Chemistry, University of Maryland, College Park, MD 20742, USA
Department of Physics and Astronomy, University of Rochester, Rochester, NY 14627, USA
(Dated: August 16, 2019)

This paper presents measurements of the elliptic flow of charged particles as a function of pseudorapidity and centrality from Cu-Cu collisions at 62.4 and 200 GeV using the PHOBOS detector at the Relativistic Heavy Ion Collider (RHIC). The elliptic flow in Cu-Cu collisions is found to be significant even for the most central events. For comparison with the Au-Au results, it is found that the detailed way in which the collision geometry (eccentricity) is estimated is of critical importance when scaling out system-size effects. A new form of eccentricity, called the *participant eccentricity*, is introduced which yields a scaled elliptic flow in the Cu-Cu system that has the same relative magnitude and qualitative features as that in the Au-Au system.

The characterization of the collective flow of produced particles by their azimuthal anisotropy has proven to be one of the more fruitful probes of the dynamics of heavy ion collisions at the Relativistic Heavy Ion Collider (RHIC). Flow is sensitive to the early stages of the collision and so the study of flow affords unique insights into the properties of the hot, dense matter that is produced, including information about the degree of thermalization and its equation of state [1]. In particular, flow measurements as a function of pseudorapidity have motivated the development of three-dimensional hydrodynamic models of relativistic heavy ion collisions [2] and provide information crucial in constraining these models and others that seek to better understand what role the longitudinal dimension plays in the collision [3, 4]. By examining the successes and failures of hydrodynamic models of heavy ion collisions, a better understanding of the dynamics of these collisions is gained.

Elliptic flow has been studied extensively in Au-Au collisions at RHIC as a function of pseudorapidity (η) , centrality, transverse momentum, and energy [5, 6, 7, 8, 9]. The large pseudorapidity coverage of the PHOBOS detector makes it ideally suited for probing the longitudinal structure of the collision, the dynamics of which have only recently begun to be understood away from midrapidity [10]. This work presents new results on data taken

by the PHOBOS experiment at RHIC showing a detailed comparison of differential measurements of elliptic flow in Cu-Cu and Au-Au collisions at $\sqrt{s_{\scriptscriptstyle {\rm NN}}}=62.4$ and 200 GeV.

The strength of the elliptic flow, v_2 , is given by the coefficient of the second harmonic in the Fourier expansion of the particle azimuthal angle distribution relative to the reaction plane, Ψ_R . For this analysis Ψ_2 , an estimate of Ψ_R , was used as in Ref. [11].

The PHOBOS detector is comprised of silicon pad detectors for tracking, vertex detection, and multiplicity measurements. Details of the setup and the layout of the silicon sensors can be found elsewhere [12]. Key elements of the detector used in this analysis include the first six layers of both silicon spectrometer arms, the silicon vertex detector (VTX), the silicon octagonal multiplicity detector (OCT), three annular silicon multiplicity detectors to either side of the collision point, and two sets of scintillating paddle counters for centrality determination.

Monte Carlo simulations of the detector performance were based on the HIJING event generator [13] and the GEANT 3.211 [14] simulation package, folding in the signal response for scintillator counters and silicon sensors.

The data shown here were taken with the PHOBOS detector at RHIC during the years 2001–2005. The Au-Au data are published in previous papers describing work

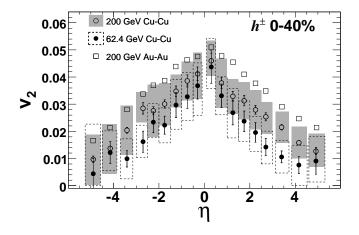


FIG. 1: v₂ vs. η for Cu-Cu collisions at $\sqrt{s_{_{\rm NN}}}=62.4$ and 200 GeV using the hit-based analysis. The boxes show the 90% C.L. systematic errors and the bars represent the 1- σ statistical errors. Previously published 200 GeV Au-Au data (without error bars) is shown for comparison.

at $\sqrt{s_{_{\mathrm{NN}}}}=19.6$, 62.4, 130, and 200 GeV [5, 6, 15]. The Cu-Cu data at $\sqrt{s_{_{\mathrm{NN}}}}=62.4$ and 200 GeV presented here were analyzed in a similar fashion, using the hit-based method that utilized hits in the VTX, OCT and ring sub-detectors to measure flow over a wide range in pseudorapidity ($|\eta|<5.4$) and a track-based method that made use of tracks in the spectrometer arms and had a smaller pseudorapidity coverage (0.0 < η < 1.0). For details on the hit-based and track-based methods, see Refs. [5] and [6], respectively.

The event-by-event collision vertex was determined using the intersection of tracks identified in the spectrometer and extrapolated back to a common point. The flow analysis was based on the anisotropy of the azimuthal distribution of charged particles traversing the detector. At the points where charged tracks passed through an active silicon detector, energy was deposited in the form of ionization. A pad where energy was deposited is said to be a "hit". This analysis is based on the "sub-event" technique wherein one studies the correlation of hits in one part of the detector with the event plane angle as determined by hits in a different part of the detector [11]. As described in the earlier work [5, 6, 15, 17], corrections are applied to account for signal dilution due to detector occupancy and adjustments are made to create an appropriately symmetric acceptance for the analysis. The sub-event regions used in the event plane calculation were $0.1 < |\eta| < 3.0$ for both 62.4 and 200 GeV. The event plane resolution was calculated separately for each centrality bin. The resolution correction factor ranged from 2 to 3 on average, with the larger correction necessary at 62.4 GeV. For the determination of v₂ in the positive (negative) η region of the detector, the sub-event on the opposite side of midrapidity was used to evaluate Ψ_2 .

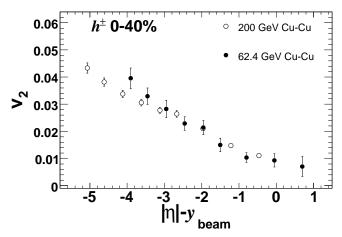


FIG. 2: v₂ vs. $|\eta|$ – y_{beam} for Cu-Cu collisions at $\sqrt{s_{\rm NN}} = 62.4$ and 200 GeV from the hit-based analysis. Only 1- σ statistical errors are shown.

Monte Carlo simulations showed a residual suppression of the flow signal dominated by background particles carrying no flow information and the loss of sensitivity due to the hit map symmetrization and the occupancy correction algorithm. As in our earlier work with the hit-based technique, this suppression was corrected using simulated data by comparing the output resolution corrected flow signal to the input flow signal for many samples of simulated data with different shapes and magnitudes of input flow signal.

Numerous sources of systematic error were investigated, including effects due to the hit definition, hit merging, sub-event definition, knowledge of the beam orbit relative to the detector, hole filling procedure, vertexing algorithm, and suppression correction determination. The effect of these sources depended both on η and centrality. In general, the systematic error arising from each source was determined by varying that specific aspect of the analysis (or several aspects in concert) within reasonable limits and quantifying the change in the final v₂ result as a function of η and centrality. The individual contributions were added in quadrature to derive the 90% confidence level error shown in the results presented here. The systematic uncertainty was dominated by the suppression correction determination.

Figure 1 shows the elliptic flow signal as a function of pseudorapidity in Cu-Cu collisions at $\sqrt{s_{\rm NN}}=62.4$ and 200 GeV for the 40% most central events. The resemblance to published Au-Au results [15] (also shown in Figure 1) is striking. The Cu-Cu v₂ displays a similar shape in pseudorapidity to that of Au-Au, with a magnitude at midrapidity only 10–20% lower than that seen in Au-Au, increasing to $\sim\!40\%$ at large $|\eta|$. The strength of the Cu-Cu v₂ signal is surprising in light of expectations that the smaller system size would result in a much smaller flow signal [16].

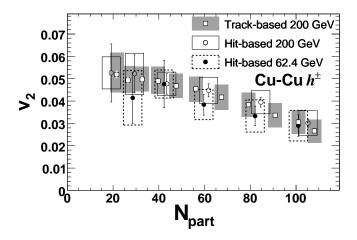


FIG. 3: v₂ vs. N_{part} for Cu-Cu collisions at $\sqrt{s_{\rm NN}}=62.4$ and 200 GeV. The boxes show the 90% C.L. systematic errors and the lines represent the 1- σ statistical errors. The results from two analysis methods are shown, as discussed in the text. v₂ is shown for $|\eta|<1$ and $0<\eta<1$ for the hit-based and track-based methods, respectively.

The Cu-Cu v₂ also exhibits extended longitudinal scaling, as shown in Figure 2, and as already seen in Au-Au collisions for elliptic flow [15] and directed flow [17] and for charged particle multiplicity [18, 19, 20]. The agreement between the two energies in $|\eta| - y_{\text{beam}}$ implies that, as with Au-Au, the elliptic flow is largely independent of energy when viewed (effectively) in the rest frame of one of the colliding nuclei.

The centrality dependence of the elliptic flow measured in Cu-Cu is presented in Figure 3, where \mathbf{v}_2 is plotted as a function of the number of participating nucleons, $\mathbf{N}_{\mathrm{part}}$. Both hit-based and track-based analyses were used for the 200 GeV data, and the results of the two methods agree quite well within errors.

A substantial flow signal is measured in Cu-Cu at both energies for even the most central events. This is quite surprising, as the initial spatial anisotropy gives rise to a momentum space anisotropy which, in turn, produces the flow [21]. It is expected therefore that \mathbf{v}_2 should approach zero as the collisions become more central, as it does for Au-Au [6]. The persistent and non-trivial elliptic flow signal seen in the most central events implies that something beyond the expected nuclear collision geometry may be responsible for driving the flow signal.

To explore this question further, it is useful to compare directly the elliptic flow signal across different colliding species, *i.e.*, make a direct comparison between the flow seen in Cu-Cu and Au-Au collisions. To do this, it is important to scale out the difference in the initial geometric asymmetry of the collision, *i.e.*, the eccentricity of the collision. This is crucial since in each selected centrality range the average eccentricity depends on the size of the colliding species.

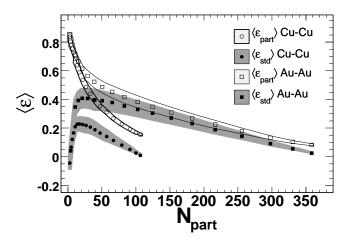


FIG. 4: The average eccentricity defined in two ways, ($\langle \varepsilon_{\rm std} \rangle$ and $\langle \varepsilon_{\rm part} \rangle$), as described in the text, vs. N_{part} for simulated Cu-Cu and Au-Au collisions at $\sqrt{s_{_{\rm NN}}} = 200$ GeV. The bands show the 90% C.L. systematic errors.

Typically, the eccentricity is defined by relating the impact parameter of the collision in a Glauber model simulation to the eccentricity calculated assuming the minor axis of the overlap ellipse to be along the impact parameter vector. Thus, if the x-axis is defined to be along the impact parameter vector and the y-axis perpendicular to that in the transverse plane, the eccentricity is determined by [22, 23]

$$\varepsilon = \frac{\sigma_y^2 - \sigma_x^2}{\sigma_y^2 + \sigma_x^2},\tag{1}$$

where σ_x and σ_y are the RMS widths of the participant nucleon distributions projected on the x- and y-axes, respectively. Let us call the eccentricity determined in this fashion $\varepsilon_{\rm std}$.

The relation of the eccentricity to the centrality depends on the details of the eccentricity definition used in the Glauber model simulation. The definition most commonly used is presented above. Implicit in this choice is a physics bias about the relevant asymmetry that drives the flow signal. It is important to consider other possibilities. In particular, a natural choice to consider is the geometry of the participant nucleons themselves.

In a large system, the nuclear geometry and the participant geometry largely coincide. For small systems or small transverse overlap regions, however, fluctuations in the nucleon positions in Glauber model calculations, as described below, frequently create a situation where the minor axis of the ellipse in the transverse plane formed by the participating nucleons is not along the impact parameter vector. One way to address this issue is to make a principal axis transformation, rotating the x- and y-axes used in the eccentricity definition in the transverse plane in such a way that σ_x is minimized. Let us call the

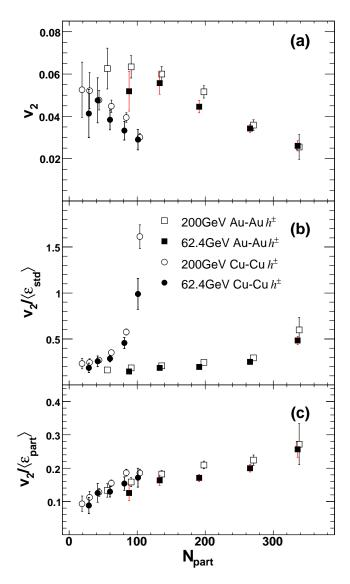


FIG. 5: (a) v₂ (unscaled) vs. N_{part}, (b) v₂/ $\langle \varepsilon_{\rm std} \rangle$ vs. N_{part}, and (c) v₂/ $\langle \varepsilon_{\rm part} \rangle$ vs. N_{part}, for Cu-Cu and Au-Au collisions at $\sqrt{s_{\rm NN}}=62.4$ and 200 GeV. 1- σ statistical error bars are shown. v₂ is shown in $|\eta|<1$ for the hit-based method.

eccentricity determined in this fashion the participant eccentricity, $\varepsilon_{\text{part}}$, and the plane specified by the beam axis and the x-axis in the participant frame $\Psi_{\text{participant}}$. In terms of the original x- and y-axes (in fact, any pair of perpendicular transverse axes),

$$\varepsilon_{\text{part}} = \frac{\sqrt{(\sigma_y^2 - \sigma_x^2)^2 + 4(\sigma_{xy})^2}}{\sigma_y^2 + \sigma_x^2}.$$
 (2)

In this formula, $\sigma_{xy} = \langle xy \rangle - \langle x \rangle \langle y \rangle$. The average values of $\varepsilon_{\rm std}$ and $\varepsilon_{\rm part}$ are quite similar for all but the most peripheral interactions for large species, as is shown in Figure 4 for Au-Au. For smaller systems such as Cu-Cu,

however, fluctuations in the nucleon positions in Glauber model calculations (described below) become quite important for all centralities and the average eccentricity can vary significantly depending on how it is calculated. This is also illustrated in Figure 4.

The effects of finite number fluctuations on elliptic flow have been studied for large collision systems with Monte-Carlo simulations [24, 25, 26] and were found to be small. However, in Cu-Cu collisions these fluctuations are larger and could have a significant impact on the elliptic flow. The participant eccentricity allows these fluctuating configurations to be considered seriously on an event-by-event basis.

The Glauber model used for the calculation of these eccentricities is a Monte Carlo toy model which builds nuclei by randomly placing nucleons according to a Woods-Saxon distribution. Excluded volume effects were incorporated into the model, requiring a minimum centerto-center nucleon separation of 0.4 fm, to agree with HIJING [13]. A number of sources of systematic error were studied, including nuclear radius, nuclear skin depth, nucleon-nucleon inelastic cross-section σ_{NN} , and minimum nucleon separation. The systematic error contributed by each source was determined by varying that specific parameter in the analysis within reasonable limits and quantifying the change in the final eccentricity result as a function of centrality. The individual contributions were added in quadrature to determine the 90% confidence level errors shown in Figure 4.

The crucial importance of the definition of eccentricity in comparing Cu-Cu and Au-Au results can be seen in Figure 5, where comparisons are made between Cu-Cu and Au-Au data using the eccentricity-scaled elliptic flow. In Fig. 5b, v_2/ε_{std} increases rapidly in Cu-Cu as the events become more central, and is generally larger than that of Au-Au. One might then conclude from this that either the smaller Cu-Cu system produces v₂ much more efficiently than the larger Au-Au system or that ε_{std} may not be the appropriate quantity for describing the initial geometry of the collision. Consider then Fig. 5c, in which v_2/ε_{part} is shown to be very similar for both Cu-Cu and Au-Au, even appearing to lie on the same curve. Given the qualitative and quantitative similarities between the results in the two systems already shown, it is not unreasonable to expect both systems to have a similar eccentricity-scaled elliptic flow, as in Fig. 5c. Therefore, it seems likely that ε_{part} as discussed here and in Ref. [27] — or a rather similar quantity, such as $\sqrt{\langle \varepsilon_{part}^2 \rangle}$ [28] — is the relevant eccentricity for the azimuthal anisotropy.

In summary, the results presented here show a measurable and significant elliptic flow signal in Cu-Cu collisions at 62.4 and 200 GeV. These data show that qualitative features attributed to collective effects in Au-Au persist down to the relatively small numbers of participants seen in the Cu-Cu collision and are of comparable magnitude.

The essential role of the choice of collision geometry in comparing flow across nuclear species is clearly demonstrated. If it is assumed that the flow is independent of species for a given collision geometry, the data shown here strongly suggest that it is the participant eccentricity, not the nuclear eccentricity, that is responsible for elliptic flow. These results also imply that Ψ_2 is an estimate of $\Psi_{\text{participant}}$, which may be the relevant angle, particularly for systems with smaller numbers of participants. This, in turn, may provide information on the

nature of the matter driving the flow.

Acknowledgements: This work was partially supported by U.S. DOE grants DE-AC02-98CH10886, DE-FG02-93ER40802, DE-FC02-94ER40818, DE-FG02-94ER40865, DE-FG02-99ER41099, and W-31-109-ENG-38, by U.S. NSF grants 9603486, 0072204, and 0245011, by Polish KBN grant 1-P03B-062-27(2004-2007), by NSC of Taiwan Contract NSC 89-2112-M-008-024, and by Hungarian OTKA grant (F 049823).

- [1] P. Kolb, J. Sollfrank, and U. Heinz, Phys. Rev. C 62, 054909 (2000).
- [2] T. Hirano, Phys. Rev. C 65, 011901 (2002).
- [3] U. Heinz and P. Kolb, J. Phys. **G** 30, s1229 (2004).
- [4] M. Csanád, T. Csörgö, and B. Lörstad, Nucl. Phys. A 742, 80 (2004).
- [5] B.B. Back et al., Phys. Rev. Lett. 89, 222301 (2002).
- [6] B.B. Back et al., Phys. Rev. C 72, 051901 (2005).
- [7] B.B. Back et al, Nucl. Phys. A 757, 28 (2005).
- [8] J. Adams et al, Nucl. Phys. A 757, 102 (2005).
- [9] K. Adcox et al, Nucl. Phys. A 757, 184 (2005).
- [10] T. Hirano et al., Phys. Lett. B 636, 299 (2006).
- [11] A.M. Poskanzer and S.A. Voloshin, Phys. Rev. C 58, 1671 (1998).
- [12] B.B. Back et al., Nucl. Instrum. Meth. A 499, 603 (2003).
- [13] M. Gyulassy and X.N. Wang, Phys. Rev. **D** 44, 3501 (1991). We used standard Hijing v1.35.
- [14] GEANT 3.211, CERN Program Library.
- [15] B.B. Back et~al., Phys. Rev. Lett ${\bf 94},~122303~(2005).$

- [16] L-W. Chen and C.M. Ko, nucl-th/0505044.
- [17] B.B. Back et al, Phys. Rev. Lett. 97, 012301 (2006).
- [18] I.G. Bearden et al, Phys. Rev. Lett. 88, 202301 (2002).
- [19] B.B. Back et al, Phys. Rev. Lett. 91, 052303 (2003).
- [20] B.B. Back et al, Phys. Rev. C 74, 021901(R) (2006).
- [21] W. Reisdorf and H.G. Ritter, Annu. Rev. Nucl. Part. Sci. 47, 663 (1997).
- [22] H. Heiselberg and A-M. Levy, Phys. Rev. C 59, 2716 (1999).
- [23] H. Sorge, Phys. Rev. Lett. 82, 2048 (1999).
- [24] J-Y. Ollitrault, Phys. Rev. **D** 46, 229 (1992).
- [25] M. Miller and R. Snellings, nucl-ex/0312008.
- [26] X. Zhu, M. Bleicher, and H. Stöcker, Phys. Rev. C 72, 064911 (2005).
- [27] S. Manly for the PHOBOS Collaboration, Nucl. Phys. A 774, 523 (2006).
- [28] R.S. Bhalerao and J-Y. Ollitrault, arXiv:nucl-th/0607009.