

On the possibility of measuring $F_L(x, Q^2)$ at HERA using radiative events

L. FAVART^a, M. GRUWÉ^b, P. MARAGE

Université Libre de Bruxelles, B-1050 Brussels, Belgium

Z. ZHANG

*Laboratoire de l'Accélérateur Linéaire, IN2P3 - CNRS and
Université de Paris-Sud, F-91405, Orsay Cedex, France*

^a Now at Laboratoire de l'Accélérateur Linéaire, Orsay, France

^b Now Fellow at CERN, Geneva, Switzerland

Abstract

It is shown that a significant measurement of the longitudinal structure function $F_L(x, Q^2)$ can be performed at HERA, for $Q^2 = 2 \text{ GeV}^2$ and $Q^2 = 5 \text{ GeV}^2$ and for x around 10^{-4} , using radiative events with hard photon emission collinear to the incident lepton beam, under the present running conditions and with an integrated luminosity of 10 pb^{-1} . The influence of experimental conditions is discussed.

1 Introduction

The measurement of the longitudinal structure function of the proton, $F_L(x, Q^2)$, is an important task at the *HERA* ep collider. The knowledge of F_L is needed to extract in a model independent way the structure function F_2 from the measured cross section. Moreover, the measurement of the Q^2 dependence of F_L allows QCD tests, and the measurement of its x dependence makes possible to constrain the gluon distribution function in the proton [1].

For measuring $F_L(x, Q^2)$, it is necessary to vary the ep centre of mass energy. This can be achieved by running the collider with reduced beam energy [1], but this procedure has the obvious draw back that a significant running time is lost for high energy physics and that the collider is not operated in optimal conditions. For the F_L measurement itself, a major experimental problem is the photoproduction background, when a hadron is wrongly taken as the electron candidate. Another important source of systematic error is the relative normalisation of data sets obtained in different beam conditions. This difficulty explains why measurements of $F_L(x, Q^2)$ are so delicate, and why only a few fixed target results have been published [2].

Another method has been proposed by Krasny et al. [3]. It makes use of deep inelastic radiative events in which a real photon has been emitted in the direction of the incident electron beam, which corresponds to an effective decrease of the beam energy. The advantages of this method are that it can be used in parallel with normal data taking, that it avoids luminosity normalisation problems, and that the statistical and systematic precisions increase continuously during data taking.

In this letter, it is shown that, using a slightly modified procedure, this latter method allows performing a first significant measurement of F_L with the present collider and detector conditions.

2 Experimental Procedure

The differential cross section for deep inelastic ep scattering can be written¹ as

$$\begin{aligned} \frac{d^2\sigma}{dx dQ^2} &= \frac{4\pi\alpha^2}{xQ^4} [y^2 x F_1(x, Q^2) + (1-y) F_2(x, Q^2)] \\ &= \frac{\alpha}{2\pi x Q^2} [1 + (1-y)^2] [1 + \varepsilon R] \sigma_T, \end{aligned} \quad (1)$$

where $F_1(x, Q^2)$ and $F_2(x, Q^2)$ are the proton structure functions, and $R(x, Q^2)$ is related to the longitudinal structure function $F_L(x, Q^2) = F_2(x, Q^2) - 2xF_1(x, Q^2)$ by $R(x, Q^2) = F_L(x, Q^2)/2xF_1(x, Q^2) = \sigma_L/\sigma_T$, σ_L and σ_T being the cross sections for the scattering of

¹ Contributions due to weak boson exchange are negligible in the $Q^2 \ll M_{Z^0}^2$ domain relevant for this letter.

transversely and longitudinally polarized virtual photons; ε is the polarisation parameter

$$\varepsilon = \frac{2(1-y)}{1+(1-y)^2}. \quad (2)$$

The kinematical variables are $Q^2 = -q^2$ and the two Bjorken variables $x = Q^2/2p \cdot q$ and $y = p \cdot q/p \cdot k$, where k , p , q are, respectively, the four-momenta of the incident electron, of the incident proton and of the virtual photon. These variables obey the relation

$$y = Q^2/x \cdot s, \quad (3)$$

where² $s = 2k \cdot p \simeq 4E_e^0 E_p^0$ is the square of the ep centre of mass energy, $E_e^0 = 27.5$ GeV and $E_p^0 = 820$ GeV being respectively the incident electron and proton beam energies.

The basic principle of the $R(x, Q^2)$ measurement is to perform a linear fit of cross section (1) as a function of ε . As ε depends on y , which in turn is related to Q^2 and x through relation (3), varying ε implies varying s , i.e. the beam energies.

Because of the good angular separation between the incident and the scattered electron directions, deep inelastic events $e + p \rightarrow e + X + \gamma$ containing a photon of energy E_γ emitted in the direction of the incident electron beam can be interpreted as interactions with an incident electron energy effectively reduced by the factor

$$z = \frac{E_e^0 - E_\gamma}{E_e^0}. \quad (4)$$

The square of the ep centre of mass energy, s , is reduced by the same factor with respect to the nominal value s_n , obtained using for the incident electron the beam energy, 27.5 GeV.

For the radiative events, the kinematical variables are computed with the reduced electron energy. Relations (1) to (3) thus apply unchanged to this sample. The spectrum of measured photon energies induces, for given x and Q^2 values, a continuous distribution of the y , s and ε variables. This is made explicit in the following relation, where ε is computed in function of z and s_n :

$$\varepsilon = z s_n \frac{2x(xz s_n - Q^2)}{x^2 z^2 s_n^2 + (xz s_n - Q^2)^2}. \quad (5)$$

The original idea in [3] was to use radiative events and to measure R by fitting the slope of the ε dependence of cross section (1). This procedure is independent of the knowledge of F_2 , but it requires a very large integrated luminosity (of the order of 200 pb⁻¹) to provide a significant measurement of R . We propose instead to use the available measurements of F_2 , and to exploit the dependence on R of the *shape* of the ε distribution.

The ε distributions are presented in Fig. 1 for the 5 bins in x and Q^2 shown in Fig. 2. Three bins are designed for $\langle Q^2 \rangle = 2$ GeV² (with $\langle x \rangle$ ranging from $4 \cdot 10^{-5}$ to $2 \cdot 10^{-4}$), and two bins for $\langle Q^2 \rangle = 5$ GeV² (with $\langle x \rangle$ ranging from 10^{-4} to $3 \cdot 10^{-4}$). The ε distributions

²The electron and proton masses are neglected.

are obtained from a Monte Carlo simulation using the GRV [4] parameterisation of the F_2 proton structure function.

The simulated integrated luminosity corresponds to 10 pb^{-1} , which is the luminosity delivered by HERA in 1995, and the following kinematical cuts are applied:

$$\begin{aligned} E_{e'} &> 2 \text{ GeV}, \\ \theta_{e'} &< 177^\circ, \\ E_\gamma &> 4 \text{ GeV}, \end{aligned} \tag{6}$$

where $E_{e'}$ and $\theta_{e'}$ are the energy and the polar angle (defined with respect to the proton beam direction) of the scattered electron. These are realistic hypotheses for the present detector and trigger conditions.

The R dependence of the ε distribution can be studied using the variable $\rho(R; \varepsilon_0)$, defined as the ratio of the numbers of events with ε smaller or larger than a chosen value ε_0 :

$$\rho(R; \varepsilon_0) = \frac{N(R; \varepsilon < \varepsilon_0)}{N(R; \varepsilon > \varepsilon_0)}. \tag{7}$$

Fig. 3 shows the $\rho(R; \varepsilon_0)$ dependence on R in the selected (x, Q^2) bins, for the input typical value $R = 0.5$ as obtained in a recent H1 analysis [5]. Since each bin covers a different ε range, the chosen optimal ε_0 value is bin dependent. The dashed curves show the $\rho(R)$ distribution for an input F_2 structure function modified by $\pm 10\%$ at $x = 10^{-4}$, the modification decreasing linearly to $\pm 5\%$ at $x = 10^{-2}$. This corresponds to a conservative estimate of the present uncertainty on F_2 . The grey bands correspond to the statistical precision of the $\rho(R)$ measurement for an integrated luminosity of 10 pb^{-1} .

The measurement of R is deduced from the intersection of the grey bands with the spread of curves describing the $\rho(R)$ dependence of the input structure function F_2 . The inner error bars in Fig. 4 show the statistical precision of the R measurement for the cuts (6), an integrated luminosity of 10 pb^{-1} and the quoted uncertainty on F_2 .

3 Discussion and Conclusions

To estimate the sensitivity of the proposed method to several experimental parameters, the variable Σ is defined as

$$\Sigma(\varepsilon_0, \mathcal{L}, F_2) = \frac{|\rho(R=0; \varepsilon_0) - \rho(R=\infty; \varepsilon_0)|}{\sqrt{\sigma_{\rho, R=0}^2 + \sigma_{\rho, R=\infty}^2}} \tag{8}$$

for a given choice of ε_0 , of the integrated luminosity \mathcal{L} and of the input F_2 structure function, $\sigma_{\rho, R}$ being the statistical error on $\rho(R)$, estimated through the Monte Carlo simulation. This variable quantifies the possibility of distinguishing between the two extreme values of R : $R = 0$ and $R = \infty$.

Fig. 5 shows that the sensitivity Σ for each (x, Q^2) bin is only weakly dependent on the ε_0 value over a rather large domain in ε_0 . It is found that it also depends little on detector smearing effects.

On the other hand, as can be seen in Fig. 6, the sensitivity Σ is strongly dependent on the detector acceptance conditions, in particular the electron energy threshold which is related to the y and ε ranges. For the same luminosity, the sensitivity is enhanced by a factor 2.1 for $E_{e'}$ decreasing from 6 to 2 GeV. A decrease on the photon energy threshold E_γ also improves significantly the sensitivity. The lowering of the electron energy threshold is a challenge for the HERA experiments because of the significant background from photoproduction interactions in which low energy hadrons are misidentified as the scattered electron.

Studies have been performed of the effects of experimental uncertainties, which are in general bin to bin dependent. The detector resolution was simulated using realistic smearing functions for the H1 experiment; in addition, systematic uncertainties were taken into account (1% on $E_{e'}$, 1 mrad on $\theta_{e'}$ and 1.5% on E_γ). The effects of these uncertainties, combined in quadrature with the statistical errors and the effects of the uncertainty on the F_2 structure function, are displayed as the outer error bars on the R measurements of Fig. 4.

The subtraction of the remaining photoproduction background is another important source of systematic uncertainty, which affects mostly the lower x bins. There, it is found to induce systematic errors of the same order as the errors due to detector resolution. Another source of systematic error will be the overlap of non radiative deep inelastic events with bremsstrahlung events for which the photon is detected in the photon detector and the scattered electron is not detected. An electron tagger with a large energy acceptance is an important tool to reduce this background. As for the present uncertainty on the F_2 structure function, it is observed in Fig. 3 that it does not imply a large systematic uncertainty on R .

Taking all these effects into account, it is found that for an integrated luminosity of 10 pb^{-1} the statistical errors dominate over the systematic errors in most of the chosen bins. With increased statistics, a significant improvement of the measurement precision is thus to be expected. Detailed optimisation studies are also expected to improve the measurement precision.

In summary, it is possible to measure at HERA the proton longitudinal structure function $F_L(x, Q^2)$ without changing the nominal beam energies, using deep inelastic radiative events for which a hard photon is emitted collinear to the incident lepton, which results in an effective reduction of the incident electron energy. In the present running conditions, and with an integrated luminosity of about 10 pb^{-1} , a first significant measurement of R is possible for $Q^2 \lesssim 5 \text{ GeV}^2$ and x around 10^{-4} . The precision of the measurement will improve continuously as more luminosity is delivered by HERA.

Acknowledgements

It is a pleasure to thank our colleagues in H1 for interest and support in the present studies.

References

- [1] A.M. Cooper-Sarker et al., in Proc. of the HERA Workshop, Hamburg 1987, ed. R.D. Peccei, Vol.1, p. 231;
A.M. Cooper-Sarker et al., in Proc. of the HERA Workshop, Hamburg 1991, eds. W. Buchmüller and G. Ingelman, Vol.1, p. 155.
- [2] J.J. Aubert et al., Nucl.Phys. **B259** (1985) 109; **B293** (1987) 740;
A.C. Benvenuti et al., Phys. Lett. **B223** (1989) 485; **B237** (1990) 592;
L.W. Whithlow, PhD thesis, SLAC-report-357 (1990) and references therein;
L.W. Whithlow et al., Phys. Lett. **B250** (1990) 193.;
J.P. Berge et al., Z. Phys. **C49** (1991) 187.
- [3] M.W. Krasny et al., Z. Phys. **C53** (1992) 687;
W. Płaczek, Ph.D. thesis, Acta Physica Polonica **B24** (1993) 1229.
- [4] M. Glück, E. Reya and A. Vogt, DESY 94-206.
- [5] H1 Coll., Int. Workshop on Deep Inelastic Scattering and Related Phenomena, Rome 1996, to be publ.

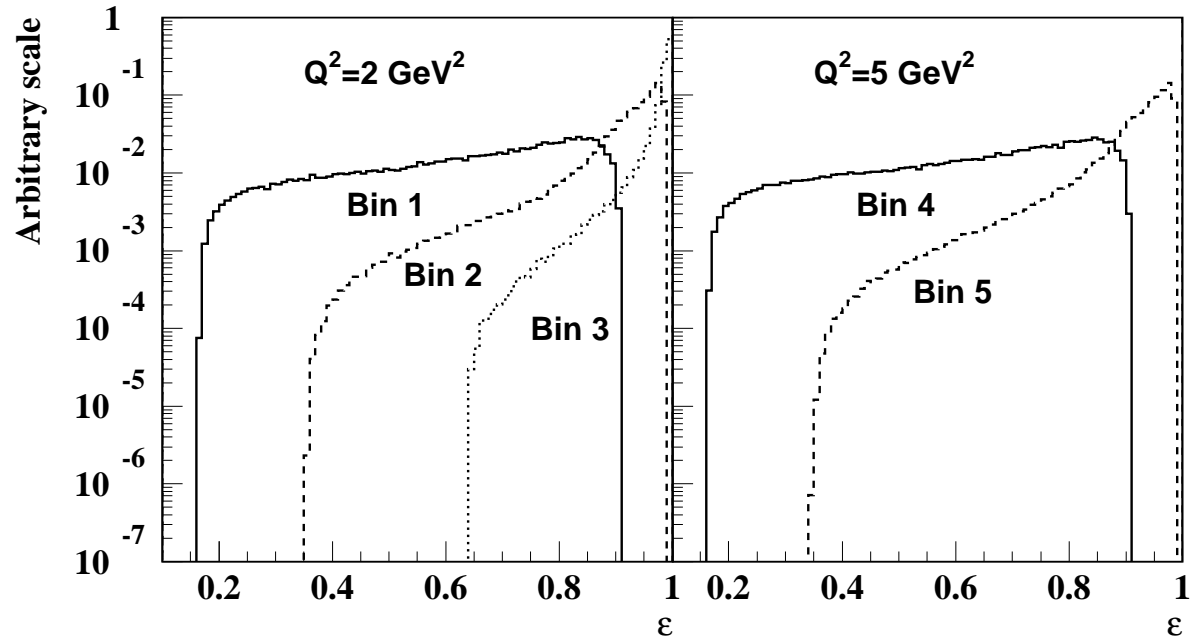


Figure 1: Distributions of the ε parameter in the selected bins, for the GRV parameterisation of the F_2 structure function and $R = 0.5$.

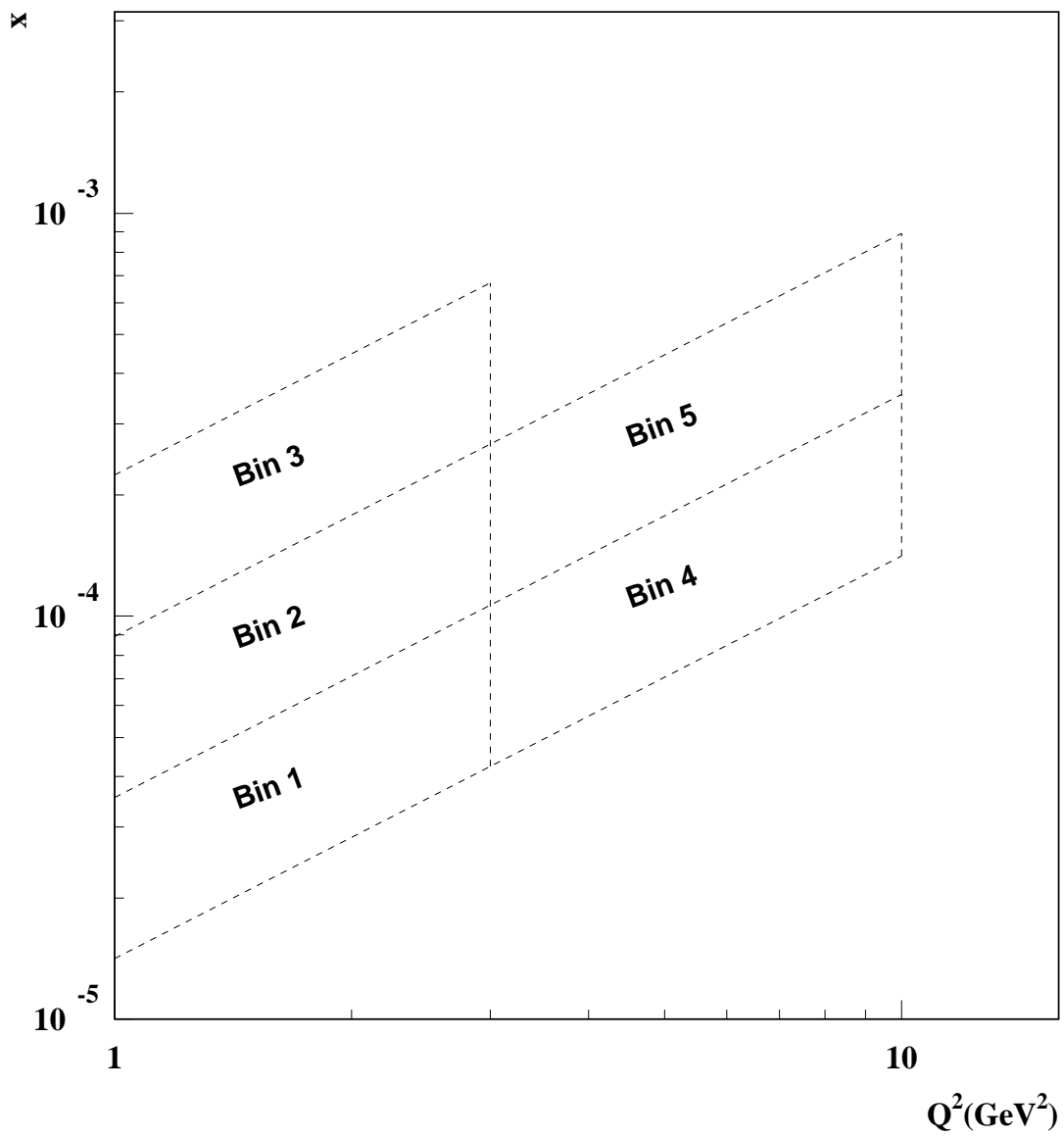


Figure 2: Selected (x, Q^2) bins.

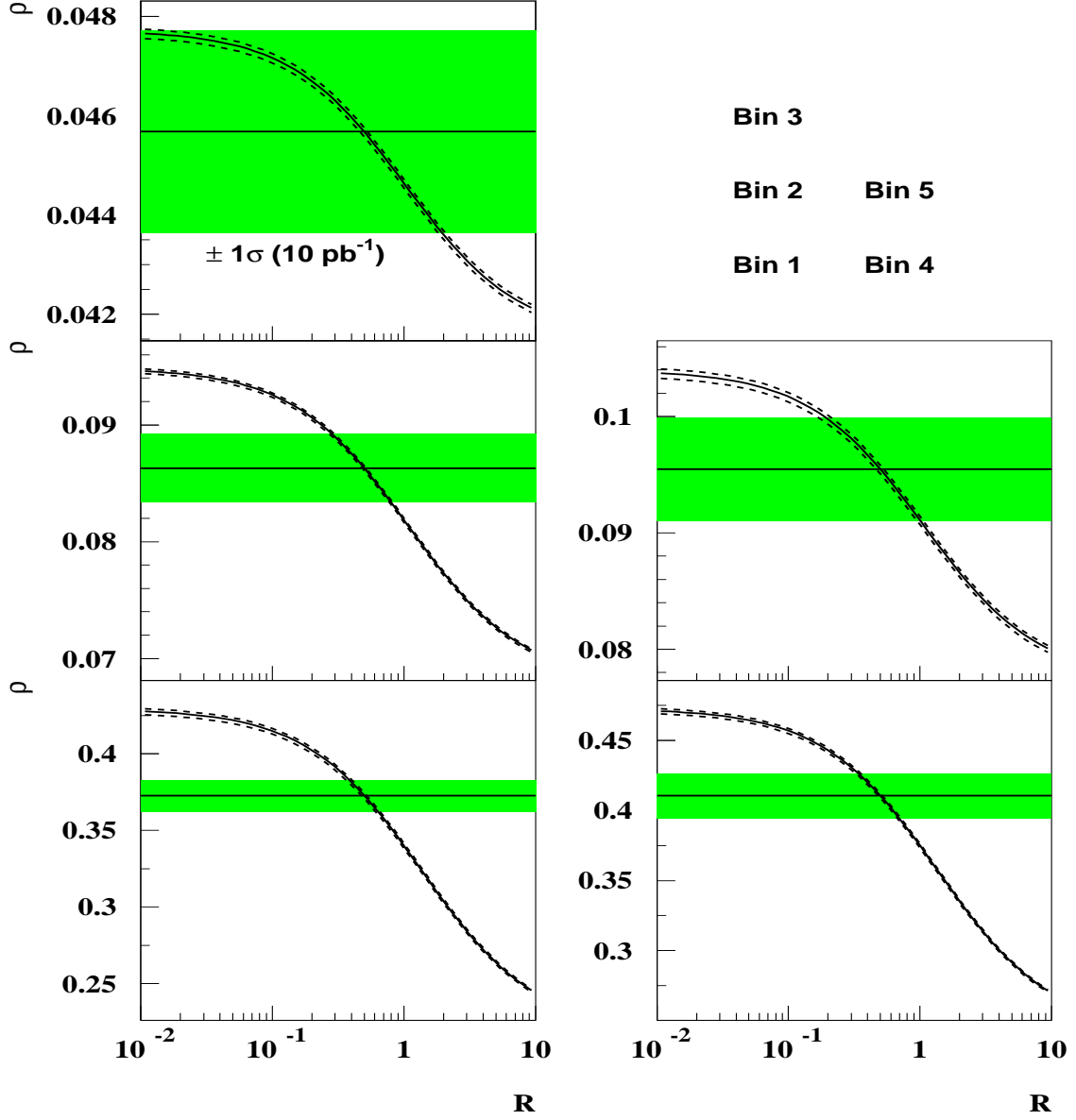


Figure 3: $\rho(R)$ dependence on R for the GRV parameterisation (solid curves) and for the modified parameterisations described in the text (dashed curves), in the selected bins. The grey bands correspond to $\pm 1\sigma$ statistical errors for an integrated luminosity of 10 pb^{-1} and for $R = 0.5$.

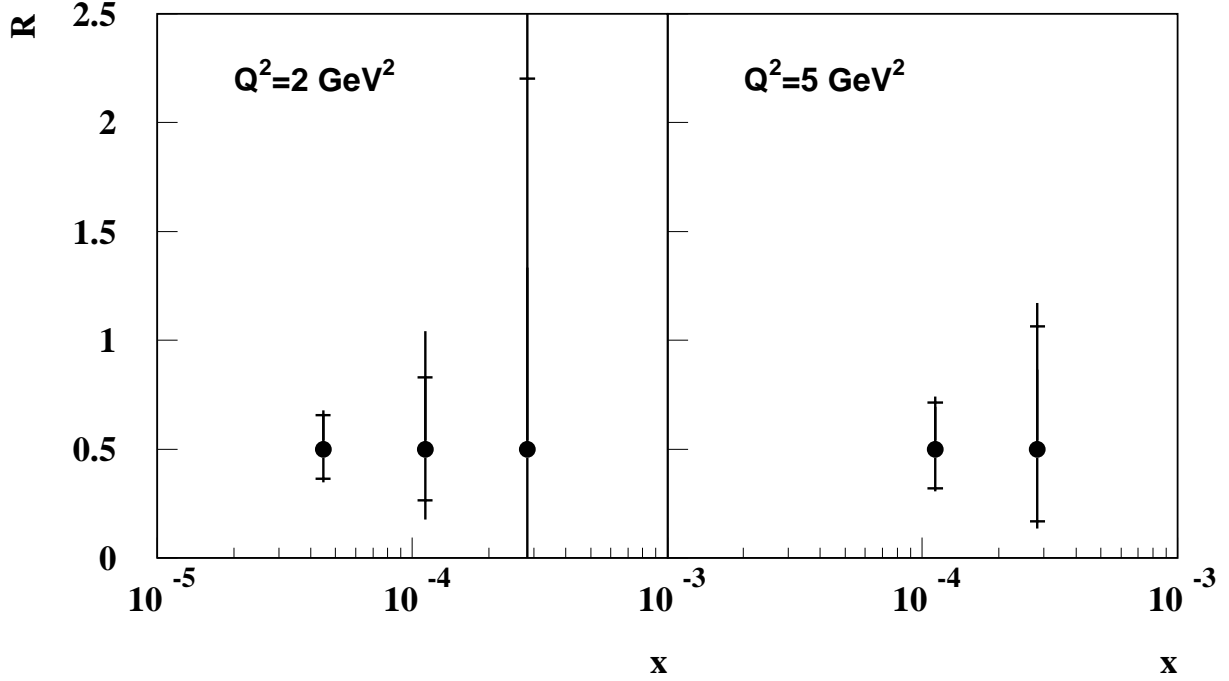


Figure 4: Typical precision of the R measurement in the selected bins, under the experimental conditions specified in eq. (6). The inner error bars show the measurement precision for an integrated luminosity of 10 pb^{-1} , taking also into account the uncertainty on the structure function parameterisation described in the text. The outer error bars include, added in quadrature, the effects of the uncertainties on $E_{e'}$, $\theta_{e'}$ and E_γ .

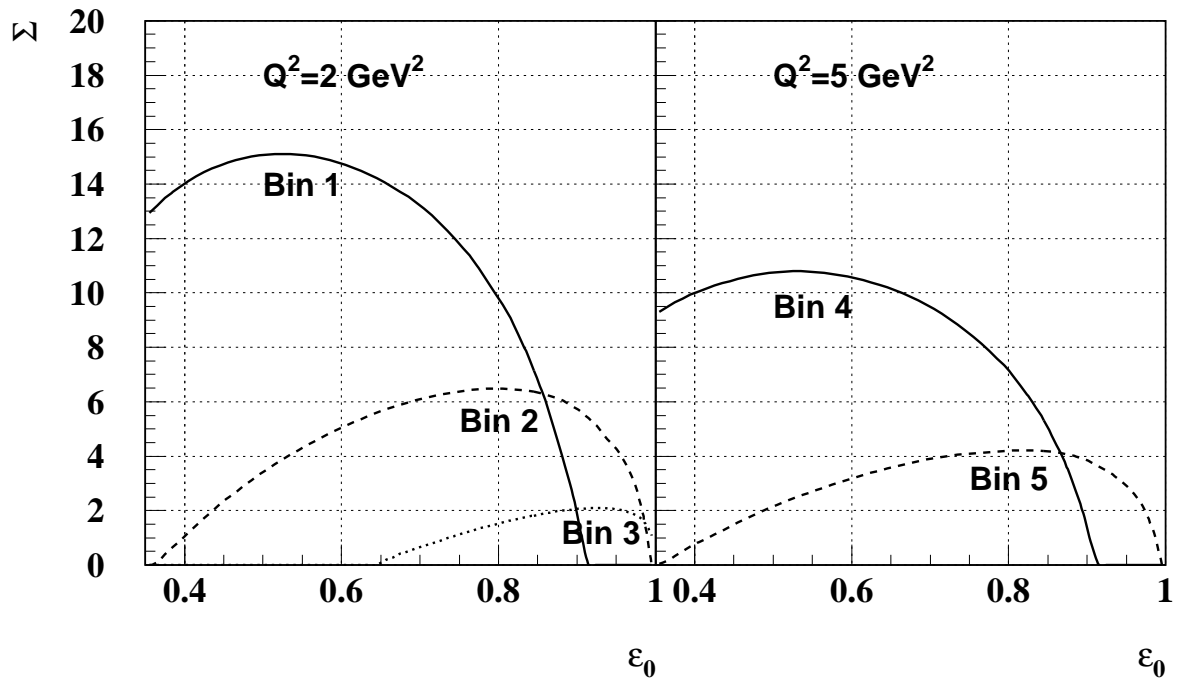


Figure 5: Dependence of the sensitivity Σ on the ε parameter in the selected bins, for the GRV structure function.

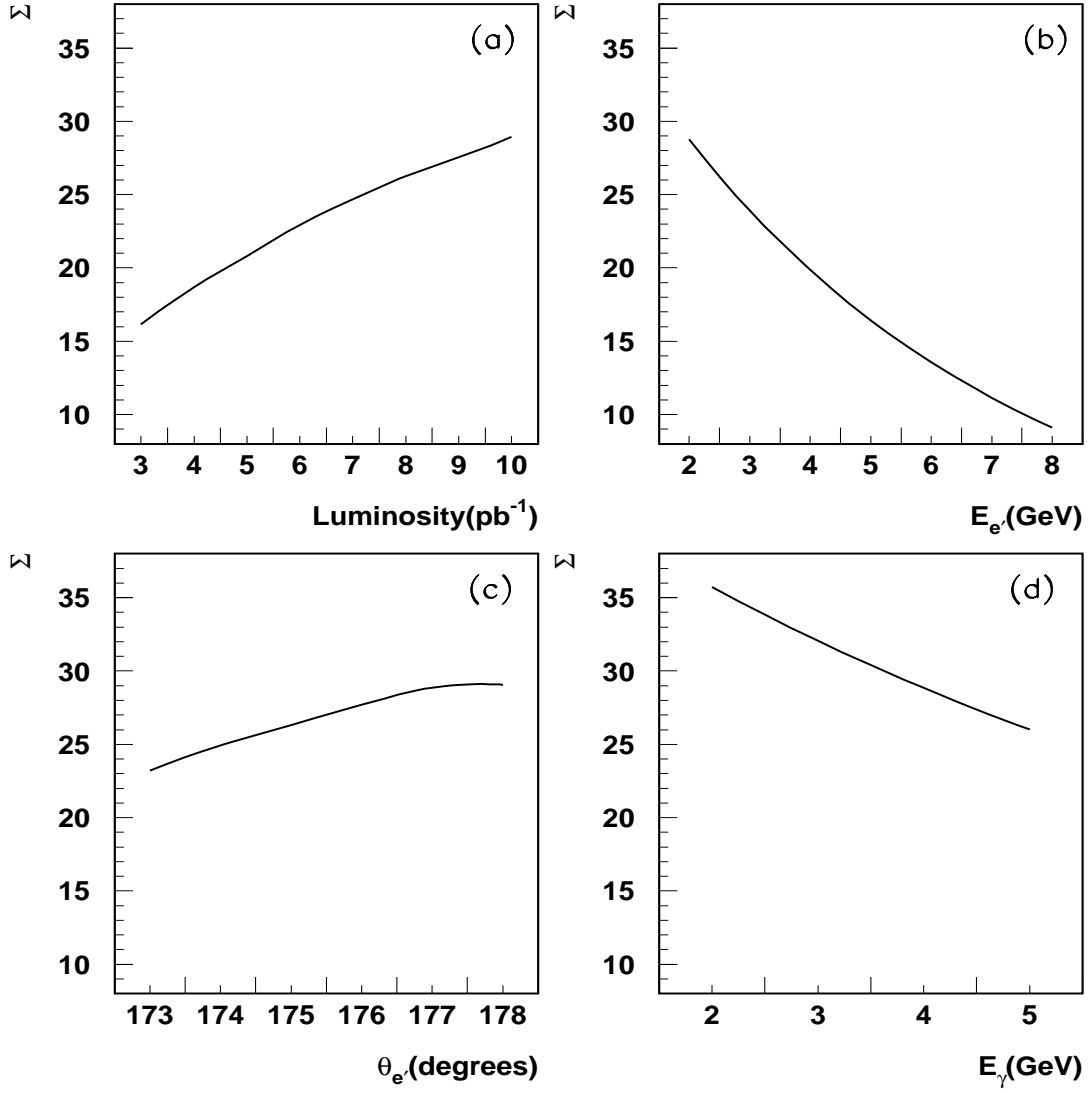


Figure 6: Sensitivity Σ as a function of a) the integrated luminosity; b) $E_{e'}$; c) $\theta_{e'}$; d) E_γ , for the GRV parameterisation under the experimental conditions specified in eq. (6) and in the total kinematical region covered by the selected bins.