#### EFFECTIVE FIELD THEORIES\*

#### ANEESH V. MANOHAR

Department of Physics 0319, University of California, San Diego 9500 Gilman Drive, La Jolla, CA 92093-0319, U.S.A.

#### ABSTRACT

These lectures introduce some of the basic notions of effective field theories, as used in particle physics. The topics discussed are the  $\Delta S=1$  and  $\Delta S=2$  weak interactions, and chiral perturbation theory as applied to mesons, baryons, and hadrons containing heavy quarks.

### 1. Introduction

These lectures provide an introduction to some of the ideas and calculational techniques of effective field theories using illustrative examples. Effective field theory methods are first used to study the strangeness-changing  $\Delta S=1$  and  $\Delta S=2$  weak interactions, following the presentation in Georgi's textbook, "Weak Interactions and Modern Particle Theory." The weak interactions provide an excellent example for the application of effective field theories since most of their important features can be studied explicitly using perturbation theory. Effective field theory methods are then applied to the study of chiral symmetries in QCD. Some old results of low-energy meson interactions are reviewed. Some of the recent results of chiral perturbation theory for baryons, and for hadrons containing a heavy quark are discussed. There will be no references to the literature given in the text; a few references are given at the end.

### 2. Weak Interactions at Low Energies: Tree Level

The classic example of an effective field theory is the Fermi theory of weak interactions. We first discuss how to obtain the Fermi theory as the low-energy

<sup>\*</sup> Lectures presented at the Lake Louise Winter Institute, February 1995

limit of the renormalizable  $SU(2) \times U(1)$  electroweak theory at tree level. The use of effective field theories for the tree level weak interactions will seem at first like applying a lot of unnecessary formalism to a trivial problem; the usefulness of the effective field theory method will only become apparent after we study the  $\Delta S = 2$  weak interactions, which involve loop corrections in field theory. Finally, we will discuss the weak interactions including the leading logarithmic QCD corrections, for which the effective field theory method is indispensable.

The electroweak interactions have been discussed in detail by other speakers at this winter institute. The basic flavor changing vertex in the quark sector is the W coupling to the quark current

$$-\frac{ig}{\sqrt{2}} V_{ij} \, \overline{q}_i \, \gamma^\mu \, P_L \, q_j, \tag{1}$$

where  $V_{ij}$  is the Kobayashi-Maskawa mixing matrix, and  $P_L = (1 - \gamma_5)/2$  is the left-handed projection operator. The lowest order  $\Delta S = 1$  amplitude arises from single W exchange (fig. 1),

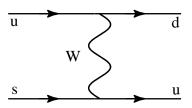


FIGURE 1:

W exchange diagram for the  $\Delta S=1$  weak interactions.

$$\mathcal{A} = \left(\frac{ig}{\sqrt{2}}\right)^2 V_{us} V_{ud}^* \left(\overline{u} \gamma^{\mu} P_L s\right) \left(\overline{d} \gamma^{\nu} P_L u\right) \left(\frac{-ig_{\mu\nu}}{p^2 - M_W^2}\right), \tag{2}$$

where the W boson propagator is in 't Hooft-Feynman gauge, p is the momentum transferred by the W, and u, d, s are quark spinors. The exchange of unphysical scalars  $\phi^{\pm}$  can be neglected, since their Yukawa couplings to the light quarks are very small. The amplitude eq. (2) produces a non-local four-quark interaction, because of the factor of  $p^2 - M_W^2$  in the denominator. However, if the momentum transfer p is small compared with  $M_W$ , the non-local interaction can be approximated by a local interaction using the Taylor series expansion

$$\frac{1}{p^2 - M_W^2} = -\frac{1}{M_W^2} \left( 1 + \frac{p^2}{M_W^2} + \frac{p^4}{M_W^4} + \dots \right),\tag{3}$$

and retaining only a *finite* number of terms. To lowest order, the amplitude is

$$\mathcal{A} = \frac{i}{M_W^2} \left(\frac{ig}{\sqrt{2}}\right)^2 V_{us} V_{ud}^* \left(\overline{u} \gamma^{\mu} P_L s\right) \left(\overline{d} \gamma_{\mu} P_L u\right) + \mathcal{O}\left(\frac{1}{M_W^4}\right). \tag{4}$$

The amplitude eq. (4) can be obtained using the effective Lagrangian

$$\mathcal{L} = -\frac{4G_F}{\sqrt{2}} V_{us} V_{ud}^* \left( \overline{u} \gamma^{\mu} P_L s \right) \left( \overline{d} \gamma_{\mu} P_L u \right) + \mathcal{O} \left( \frac{1}{M_W^4} \right), \tag{5}$$

where u, d and s are now the quark fields, and we have used the definition

$$\frac{G_F}{\sqrt{2}} \equiv \frac{g^2}{8M_W^2}.$$

The effective Lagrangian eq. (5) can be used to study the weak decays of quarks at low energies. The basic interaction is a local four-Fermion vertex, as shown in fig. 2. To avoid complications with hadronic matrix elements and QCD corrections (which will be discussed later), consider instead the effective Lagrangian for  $\mu$  decay

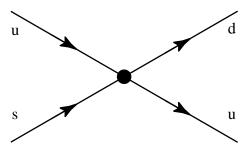


FIGURE 2:

The effective four-Fermi interaction of eq. (5). This interaction reproduces the results of fig. 1 to order  $1/M_W^2$ .

$$\mathcal{L} = -\frac{4G_F}{\sqrt{2}} \left( \overline{e} \, \gamma^{\mu} \, P_L \, \nu_e \right) \left( \overline{\nu}_{\mu} \, \gamma^{\mu} \, P_L \, \mu \right) + \mathcal{O} \left( \frac{1}{M_W^4} \right), \tag{6}$$

whose derivation is almost identical to that of eq. (5). Using eq. (6), neglecting the  $1/M_W^4$  terms, and integrating over phase space gives the standard result for the muon lifetime at lowest order,

$$\Gamma_{\mu} = \frac{G_F^2 m_{\mu}^5}{192\pi^3}.\tag{7}$$

This calculation is well known, and will not be repeated here.

To summarize: at lowest order, the "full theory," which is the  $SU(2) \times U(1)$  electroweak theory, can be replaced by the "effective theory," which is QED plus the effective Lagrangian eq. (5) (or eq. (6)), up to corrections of order  $1/M_W^4$ . The effective theory can be used to compute physical processes such as the muon lifetime. So far, the effective field theory method is a fancy way of saying that we have approximated the W boson propagator in fig. 1 by  $1/M_W^2$ . The real advantage of the effective field theory method will be apparent after we have discussed the one-loop  $\Delta S = 2$  amplitude including QCD radiative corrections.

### 3. Renormalization in Effective Field Theories

In quantum field theory, knowing the Lagrangian is not sufficient to compute results for physical quantities. In addition, one needs to specify a way to get finite, unambiguous answers for physical quantities. In perturbation theory, this corresponds to a choice of renormalization scheme which (i) regulates the integrals and (ii) subtracts the infinities in a systematic way. The effective Lagrangian eq. (5) that we have constructed is non-renormalizable, since it contains an operator of dimension six, times a coefficient  $G_F$  which is of order  $1/M_W^2$ . The neglected  $1/M_W^4$  term contains operators of dimension eight, and so on. To use the effective Lagrangian beyond tree level, it is necessary to give a renormalization scheme as part of the definition of the effective field theory. Without this additional information, the effective Lagrangian eq. (5) is meaningless.

It is important to keep in mind that the effective field theory is a different theory from the full theory. This trivial, but extremely important, point has often been missed in the literature. The full theory of the weak interactions is a renormalizable field theory. The effective field theory is a non-renormalizable field theory, and has a different divergence structure from the full theory. The effective field theory is constructed to correctly reproduce the low-energy effects of the full theory to a given order in  $1/M_W$ . The effective Lagrangian includes more terms as one works to higher orders in  $1/M_W$ . The effective field theory method is useful only for computing results to a certain order in  $1/M_W$ . If one is interested in the answer to all orders in  $1/M_W$ , it is obviously much simpler to use the full theory.

The renormalization scheme must be carefully chosen to give a sensible effective field theory. To see what the possible problems might be, consider the flavor diagonal effective Lagrangian from W and Z exchange

$$\mathcal{L} = -\frac{4G_F}{\sqrt{2}} V_{ui} V_{ui}^* \left( \overline{u} \gamma^{\mu} P_L q_i \right) \left( \overline{q}_i \gamma_{\mu} P_L u \right) + \left( Z - \text{exchange} \right) + \mathcal{O} \left( \frac{1}{M_W^4} \right), \quad (8)$$

where i = d, s, b. At tree level, the W and Z exchange graphs contribute to flavor diagonal parity violating u-quark interactions at order  $G_F \sim 1/M_W^2$ . At one loop,

the interaction eq. (8) induces a  $Z\overline{u}u$  vertex from the graph in fig. 3 which is of the form

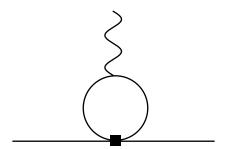


FIGURE 3:

One loop correction to the  $Z\overline{u}u$  vertex. The solid square represents either the dimension six fourquark interaction of eq. (8), or the dimension eight four-quark operator discussed in the text.

$$I \sim \frac{1}{M_W^2} \int d^4k \; \frac{1}{k^2},$$
 (9)

neglecting the  $\gamma$ -matrix structure. The  $1/k^2$  factor is from the two fermion propagators in the loop, and  $G_F$  has been rewritten as  $G_F \sim 1/M_W^2$ . Since the effective field theory is valid up to energies of order  $M_W$ , one can estimate the integral using a momentum space cutoff  $\Lambda$  of order  $M_W$ ,

$$I \sim \frac{1}{M_W^2} \Lambda^2 \sim \mathcal{O}(1). \tag{10}$$

Thus the interaction eq. (8) produces a one loop correction to the  $Z\overline{u}u$  vertex of order one. Similarly, one can show that higher order terms, such as the dimension eight operators, are all equally important. A loop graph of the form fig. 3 (where the vertex is now a dimension eight operator) is of order

$$I' \sim \frac{1}{M_W^4} \int d^4k \, \frac{1}{k^2} k^2 \sim \frac{\Lambda^4}{M_W^4} \sim \mathcal{O}(1) \,,$$
 (11)

etc. The additional  $k^2$  in the integral eq. (11) is from the extra  $\partial^2$  at the fourquark vertex in the dimension eight operator arising from the order  $p^2$  term in the expansion of eq. ((5)) The loop graph with an insertion of the dimension eight operator is just as important as the loop graph with an insertion of the dimension six operator; both are of order unity and cannot be neglected. Similarly, all the higher order terms in the effective Lagrangian are equally important, and the entire expansion breaks down. A similar problem also occurs in the flavor changing  $\Delta S = 1$  weak interactions that we have been studying, but the analysis is more subtle because of the GIM mechanism, which is why we considered the  $Z\overline{u}u$  vertex.

The effective field theory expansion breaks down if one introduces a mass-dependent subtraction scheme such as a momentum space cutoff. This problem can be cured if one uses a mass-independent subtraction scheme, such as dimensional regularization and minimal subtraction, in which the dimensional parameter  $\mu$  only appears in logarithms, and never as explicit powers such as  $\mu^2$ . In such a subtraction scheme  $\beta$ -functions and anomalous dimensions of composite operators are mass independent. If one estimates the integrals eq. (9) and eq (11) in a mass-independent subtraction scheme, one finds

$$I = \frac{1}{M_W^2} \int d^4k \, \frac{1}{k^2} \sim \frac{m^2}{M_W^2} \log \mu,$$

$$I' = \frac{1}{M_W^4} \int d^4k \, \frac{1}{k^2} k^2 \sim \frac{m^4}{M_W^4} \log \mu,$$
(12)

where m is some dimensionful parameter that is *not* the renormalization scale  $\mu$ . It must be some other dimensionful scale that enters the loop graph of fig. 3, such as the quark mass or the external momentum. This completely changes the estimate of the integrals. The integrals are no longer of order one, but are small provided  $m \ll M_W$ . As a result:

- (1) The effective Lagrangian produces a well-defined expansion of the weak amplitudes in powers of  $m/M_W$ , where m is some low scale such as the quark mass or the external momentum (or  $\Lambda_{\rm QCD}$  when one includes QCD effects). One has a systematic expansion in powers of some low scale over  $M_W$ . This makes precise what is meant by neglecting  $1/M_W^4$  terms in eq. (4).
- (2) Loop integrals do not have a power law dependence on  $\mu \sim M_W$ , so one can count powers of  $1/M_W$  directly from the effective Lagrangian. Graphs with one insertion of terms in  $\mathcal{L}_{\text{eff}}$  of order  $1/M_W^2$  produces amplitudes of order  $1/M_W^2$ . Graphs with one insertion of terms of order  $1/M_W^4$  or two insertions of terms of order  $1/M_W^4$ , etc.
- (3) The effective field theory behaves for all practical purposes like a renormalizable field theory if one works to some fixed order in  $1/M_W$ . This is because there are only a finite number of terms in  $\mathcal{L}_{\text{eff}}$  that are allowed to a given order in  $1/M_W$ . Terms of higher order in  $1/M_W$  can be safely neglected because they can never be multiplied by positive powers of  $M_W$  to produce effects comparable to lower order terms.

It is well-known that different renormalization schemes lead to equivalent answers

for all physical quantities. In an effective field theory, a mass-independent subtraction scheme is particularly convenient, since it provides an efficient way of keeping only a few operators in  $\mathcal{L}_{\text{eff}}$ , and in deciding which Feynman graphs are important. Nevertheless, one must be able to obtain the same results in a mass-dependent scheme such as a momentum space cutoff. This is true in principle: a mass dependent scheme has an infinite number of contributions that are of leading order (from the dimension four, six, eight, ..., operators). If one resums this contribution, then the remaining effects (again from an infinite number of terms) will be of order  $1/M_W^2$ . Resumming the latter leaves a contribution of  $1/M_W^4$ , etc. The net result of this procedure is to reproduce the same answer as that obtained much more simply using a mass-independent renormalization scheme. The connection between different renormalization schemes is much more complicated in an effective field theory (which is non-renormalizable), than in a renormalizable field theory. I will not discuss mass-dependent subtraction schemes further in these lectures.

### 4. Decoupling of Heavy Particles

There is one important drawback to using a mass-independent subtraction scheme—heavy particles do not decouple.<sup>1</sup> This must obviously be true since the contribution of particles to  $\beta$ -functions does not depend on the particle mass. For example, a 1 TeV charged lepton makes the same contribution as an electron to the QED  $\beta$ -function at 1 GeV.

It is instructive to look at the contribution of a charged fermion to the  $\beta$ function in QED. Evaluating the diagram of fig. 4 in dimensional regularization
gives

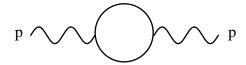


FIGURE 4:

One loop contribution to the QED  $\beta$ -function from a fermion of mass m.

$$i\frac{e^2}{2\pi^2} \left( p_{\mu} p_{\nu} - p^2 g_{\mu\nu} \right) \left[ \frac{1}{6\epsilon} - \frac{\gamma}{6} - \int_0^1 dx \ x(1-x) \ \log \frac{m^2 - p^2 x(1-x)}{4\pi\mu^2} \right], \tag{13}$$

<sup>&</sup>lt;sup>1</sup> A mass independent subtraction scheme does not satisfy the conditions for the Appelquist-Carazzone theorem (see References).

where p is the external momentum, m is the fermion mass,  $\gamma$  is Euler's constant, and  $\mu$  is the scale parameter of dimensional regularization.

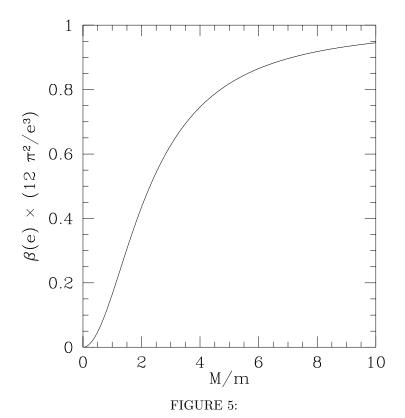
# 1. Mass-Dependent Scheme

In a mass-dependent scheme, such as an off-shell momentum space subtraction scheme, one subtracts the value of the graph at a Euclidean momentum point  $p^2 = -M^2$ , to get

$$-i\frac{e^2}{2\pi^2} \left( p_{\mu} p_{\nu} - p^2 g_{\mu\nu} \right) \left[ \int_0^1 dx \ x(1-x) \ \log \frac{m^2 - p^2 x(1-x)}{m^2 + M^2 x(1-x)} \right]. \tag{14}$$

The fermion contribution to the QED  $\beta$ -function is obtained by acting with (e/2)Md/dM on the coefficient of  $i(p_{\mu}p_{\nu}-p^2g_{\mu\nu})$ ,

$$\beta(e) = -\frac{e}{2}M\frac{d}{dM}\frac{e^2}{2\pi^2} \left[ \int_0^1 dx \ x(1-x) \ \log\frac{m^2 - p^2x(1-x)}{m^2 + M^2x(1-x)} \right]$$
$$= \frac{e^3}{2\pi^2} \int_0^1 dx \ x(1-x) \ \frac{M^2x(1-x)}{m^2 + M^2x(1-x)}.$$
(15)



Contribution of a fermion of mass m to the QED  $\beta$ -function. The result is given for the momentum-space subtraction scheme, with renormalization scale M. The fermion decouples for  $M \ll m$ .

The fermion contribution to the  $\beta$ -function is plotted in fig. 5. When the fermion mass m is small compared with the renormalization point M,  $m \ll M$ , the  $\beta$ -function contribution is

$$\beta(e) \approx \frac{e^3}{2\pi^2} \int_0^1 dx \ x(1-x) = \frac{e^3}{12\pi^2}.$$
 (16)

As the renormalization point passes through m, the fermion decouples, and for  $M \ll m$ , its contribution to  $\beta$  vanishes as

$$\beta(e) \approx \frac{e^3}{2\pi^2} \int_0^1 dx \ x(1-x) \frac{M^2 x(1-x)}{m^2} = \frac{e^3}{60\pi^2} \frac{M^2}{m^2}.$$
 (17)

# 2. The $\overline{MS}$ Scheme

In the  $\overline{MS}$  scheme, one subtracts the  $1/\epsilon$  pole and redfines  $4\pi\mu^2 e^{-\gamma} \to \mu^2$ , to give

$$-i\frac{e^2}{2\pi^2} \left( p_{\mu} p_{\nu} - p^2 g_{\mu\nu} \right) \left[ \int_0^1 dx \ x(1-x) \log \frac{m^2 - p^2 x(1-x)}{\mu^2} \right]. \tag{18}$$

The fermion contribution to the QED  $\beta$ -function is obtained by acting with  $(e/2)\mu d/d\mu$  on the coefficient of  $i(p_{\mu}p_{\nu}-p^2g_{\mu\nu})$ ,

$$\beta(e) = -\frac{e}{2}\mu \frac{d}{d\mu} \frac{e^2}{2\pi^2} \left[ \int_0^1 dx \ x(1-x) \log \frac{m^2 - p^2 x(1-x)}{\mu^2} \right]$$

$$= \frac{e^3}{2\pi^2} \int_0^1 dx \ x(1-x) = \frac{e^3}{12\pi^2},$$
(19)

which is independent of the fermion mass and  $\mu$ .

The fermion contribution to the  $\beta$ -function in the  $\overline{MS}$  scheme does not vanish as  $m \gg \mu$ , so the fermion does not decouple as it should. There is another problem: the finite part of the Feynman graph in the  $\overline{MS}$  scheme at low momentum is

$$-i\frac{e^2}{2\pi^2} \left( p_{\mu} p_{\nu} - p^2 g_{\mu\nu} \right) \left[ \int_0^1 dx \ x(1-x) \log \frac{m^2}{\mu^2} \right], \tag{20}$$

from eq. (18). For  $\mu \ll m$  the logarithm becomes large, and perturbation theory breaks down. These two problems are related. The large finite parts correct for the fact that the value of the running coupling used at low energies is incorrect, because it was obtained using the "wrong"  $\beta$ -function. The two problems can be solved at the same time by integrating out heavy particles. One uses a theory including the fermion when  $m < \mu$ , and a theory without the fermion when  $m > \mu$ . Effects

of the heavy particle in the low energy theory are included via higher dimension operators, which are suppressed by inverse powers of the heavy particle mass. The matching condition of the two theories at the scale of the fermion mass is that S-matrix elements for light particle scattering in the low-energy theory without the heavy particle must match those in the high-energy theory with the heavy particle.

For the case of a spin-1/2 fermion at one loop, this implies that the running coupling is continuous at  $m=\mu$ . The  $\beta$ -function is discontinuous at  $m=\mu$ , since the fermion contributes  $e^3/12\pi^2$  to  $\beta$  above m and zero below m. The  $\beta$ -function is a step-function, instead of having a smooth crossover between  $e^3/12\pi^2$  and zero, as in the momentum-space subtraction scheme. Decoupling of heavy particles is implemented by hand in the  $\overline{MS}$  scheme by integrating out heavy particles at  $\mu \sim m$ . One calculates using a sequence of effective field theories with fewer and fewer particles. The main reason for using the  $\overline{MS}$  scheme and integrating out heavy particles is that it is much easier to use in practice than the momentum-space subtraction scheme. Virtually all radiative corrections beyond one-loop are evaluated in practice using the  $\overline{MS}$  scheme.

### 5. Weak Interactions at Low Energies: One Loop

The ideas discussed so far can now be applied to the weak interactions at one loop. The amplitude for the  $\Delta S = 2$  amplitude for  $K^0$ - $\overline{K}^0$  mixing is of order  $G_F^2$ . The leading contribution to this amplitude in the standard model is from the box diagram of fig. 6, where one sums over quarks i, j = u, c, t in the intermediate states. The sum of the W and unphysical scalar exchange graphs is

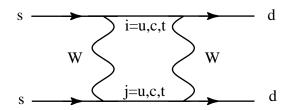


FIGURE 6:

The box diagram for the  $\Delta S{=}2~K^0{-}\overline{K}^0$  mixing amplitude.

$$\mathcal{A}^{\text{box}} = \frac{g^4}{128\pi^2 M_W^2} \sum_{i,j} \xi_i \xi_j \ \overline{E}(x_i, x_j) \ \left(\overline{d} \gamma^{\mu} P_L s\right) \left(\overline{d} \gamma_{\mu} P_L s\right), \tag{21}$$

where

$$x_i = \frac{m_i^2}{M_W^2},$$
 (22)

$$\xi_i = V_{is} V_{id}^*, \tag{23}$$

$$\overline{E}(x,y) = -xy \left\{ \frac{1}{x-y} \left[ \frac{1}{4} - \frac{3}{2} \frac{1}{x-1} - \frac{3}{4} \frac{1}{(x-1)^2} \right] \log x + \frac{1}{y-x} \left[ \frac{1}{4} - \frac{3}{2} \frac{1}{y-1} - \frac{3}{4} \frac{1}{(y-1)^2} \right] \log y - \frac{3}{4} \frac{1}{(x-1)(y-1)} \right\},$$
(24)

and

$$\overline{E}(x,x) = -\frac{3}{2} \left( \frac{x}{x-1} \right)^3 \log x - x \left[ \frac{1}{4} - \frac{9}{4} \frac{1}{x-1} - \frac{3}{2} \frac{1}{(x-1)^2} \right]. \tag{25}$$

In the limit  $m_u = 0$  and  $m_{c,t} \ll M_W$ ,<sup>2</sup>

$$\mathcal{A}^{\text{box}} = -\frac{g^4}{128\pi^2 M_W^2} \left( \overline{d} \, \gamma^{\mu} \, P_L \, s \right) \left( \overline{d} \, \gamma_{\mu} \, P_L \, s \right) \left[ \xi_c^2 \, \frac{m_c^2}{M_W^2} + \xi_t^2 \, \frac{m_t^2}{M_W^2} + 2\xi_c \xi_t \, \frac{m_c^2}{M_W^2} \log \frac{m_t^2}{m_c^2} \right],$$

$$= -\frac{G_F^2}{4\pi^2} \left( \overline{d} \, \gamma^{\mu} \, P_L \, s \right) \left( \overline{d} \, \gamma_{\mu} \, P_L \, s \right) \left[ \xi_c^2 \, m_c^2 + \xi_t^2 \, m_t^2 + 2\xi_c \xi_t \, m_c^2 \log \frac{m_t^2}{m_c^2} \right]. \tag{26}$$

The  $\Delta S=2$  amplitude is of order  $1/M_W^4$ , rather than  $1/M_W^2$  as one might naively expect, because of the GIM mechanism: The quark mass independent piece of the  $\Delta S=2$  amplitude is proportional to

$$\xi_u + \xi_c + \xi_t = \sum_i V_{id} V_{is}^* = 0, \tag{27}$$

which vanishes because the KM matrix is unitary.

### 1. Matching at $M_W$

We will now reproduce eq. (26) using an effective field theory calculation to one loop. At the scale  $M_W$ , the  $\Delta S=2$  amplitude in the full theory is given by a loop graph in the effective theory involving two insertions of the  $\Delta S=1$  interaction, plus a local four-Fermi  $\Delta S=2$  interaction. The sum of the loop graph and the local  $\Delta S=2$  interaction must reproduce the  $\Delta S=2$  interaction in the full theory

The  $\Delta S=2$  amplitude is considered in the limit  $m_t \ll M_W$ . This was the approximation used in the original calculations, and makes it easier for the reader to compare with the literature. It also simplifies the discussion somewhat, because the t-quark and c-quark can be treated in a similar fashion. The realistic case of  $m_t > M_W$  is mentioned briefly at the end of this section.

to order  $1/M_W^4$ , as shown schematically in fig. 7. The tree level graphs of fig. 1 and fig. 2 are chosen to be the same in the full and effective theory to order  $1/M_W^2$ , but this does not imply that the loop graphs in the full and effective theory are equal to order  $1/M_W^4$ . The two loop graphs in fig. 7 would be equal to order  $1/M_W^4$  if the loop graphs in the full and effective theory were finite. However, in general, the graphs are infinite, and need subtractions. There is no simple relation between the renormalization prescriptions in the full and effective theories and one needs to add a local  $\Delta S = 2$  counterterm at the scale  $M_W$ , which is the difference between the loop graphs in the full and effective theories.

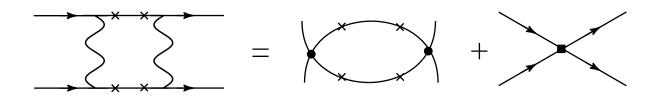


FIGURE 7:

Box diagram for the  $\Delta S$ =2 amplitude in the full and effective theories. The crosses represent fermion mass insertions. The solid circle is a  $\Delta S$ =1 vertex, and the solid square is a local  $\Delta S$ =2 vertex.

The graphs in the effective theory are more divergent than in the full theory. In our example, the box diagram in the full theory is convergent by naive power counting.

$$I_{\text{full}} \sim \int d^4k \left(\frac{1}{k}\right)^2 \left(\frac{1}{k^2}\right)^2,$$

whereas the graph in the effective theory is quadratically divergent,

$$I_{\text{eff}} \sim \int d^4k \left(\frac{1}{k}\right)^2,$$

where we have used a factor of 1/k for each internal fermion line, and  $1/k^2$  for each internal boson line. In the case of the standard model, the graph in the effective theory is more convergent than the naive estimate because of the GIM mechanism. As we have seen, the fermion mass-independent part of the diagram is proportional to  $\xi_u + \xi_c + \xi_t$ , which vanishes. Thus the non-vanishing parts of the graphs in the full and effective theory must involve a factor of the internal fermion mass. In fact, there have to be two factors of the fermion mass because the  $\Delta S = 1$  vertex only involves left-handed fields, and a fermion mass changes a left-handed fermion to a

right-handed fermion. Thus in the effective theory, the non-zero part of the diagram must have two mass insertions on each of the fermion lines (there is a separate GIM mechanism for each line because of the independent sums over i and j in eq. (21)), as represented in fig. 7. This increases the degree of convergence of the diagram by two for each internal quark line, and converts it from a diagram that diverges like  $k^2$  to a diagram that converges like  $1/k^2$ . Since the diagrams in the full and effective theory are both finite, the local  $\Delta S = 2$  vertex induced at the scale  $M_W$  vanishes.

#### 2. Matching at $m_t$

The effective Lagrangian remains unchanged down to the scale  $\mu = m_t$ , if one neglects QCD radiative corrections. At the scale  $\mu = m_t$ , one integrates out the top quark. The "full theory" is now the effective Lagrangian including six quarks, and the "effective theory" is the effective Lagrangian including only five quarks. The  $\Delta S = 1$  interactions in the five-quark theory are trivially obtained from those in the six-quark theory, by dropping all terms that contain the t-quark. The  $\Delta S = 2$  interactions in the five- and six-quark theories are given in fig. 8, where the intermediate states in the six-quark theory are the u, c and t quarks, and in the five-quark theory are the u and c quarks. There is no GIM cancellation once the top quark has been integrated out of the theory, so the loop graph in the five-quark theory is divergent, and there will (in principle) be a non-zero counterterm induced at the scale  $m_t$ . The value of the counterterm is the difference in the diagrams in the theories above and below  $m_t$ , and so is given by the graphs in the theory above  $m_t$  that involve at least one t-quark in the loop, as shown in fig. 9. All other graphs in the six-quark theory are identical to the corresponding graphs in the five-quark theory. The loop graphs in the theory above  $m_t$  can be calculated quite simply, and lead to the matching condition

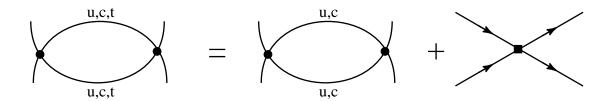


FIGURE 8:

Matching condition at the t-quark scale. The solid square is the  $\Delta S=2$  counterterm induced at  $\mu=m_t$ .

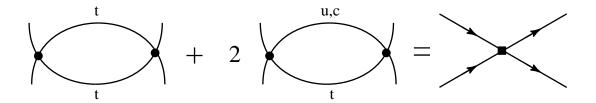


FIGURE 9:

Graphs to be computed to evaluate the  $\Delta S=2$  counterterm induced at  $\mu=m_t$ .

$$c_2(\mu = m_t - 0) = \frac{G_F^2}{4\pi^2} \left[ \xi_t^2 m_t^2 + 2\xi_c \xi_t \left( m_t^2 + m_c^2 \right) + 2\xi_u \xi_t \left( m_t^2 + m_u^2 \right) \right], \tag{28}$$

where the contributions come from the finite part of fig. 9, and  $c_2$  is the coefficient of the  $\Delta S = 2$  operator  $(\overline{d} \gamma^{\mu} P_L s) (\overline{d} \gamma_{\mu} P_L s)$ . Using the relation eq. (27) and neglecting  $m_u$  gives

$$c_2(\mu = m_t - 0) = \frac{G_F^2}{4\pi^2} \left[ -\xi_t^2 m_t^2 + 2\xi_c \xi_t m_c^2 \right].$$
 (29)

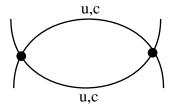


FIGURE 10:

The infinite part of this graph contributes to the renormalization group scaling of the  $\Delta S$ =2 amplitude.

# 3. Scaling from $m_t$ to $m_c$

The next step is to scale from the scale  $m_t$  to  $m_c$ . The loop graph fig. 10 is divergent, because there is no longer a GIM mechanism in the five-quark theory, and  $c_2$  is renormalized proportional to  $c_1^2$ , where  $c_1$  is the coefficient of the  $\Delta S = 1$  operator. This implies that there is a renormalization group equation for  $c_2$ ,

$$\mu \frac{d}{d\mu} c_2 = \frac{1}{8\pi^2} c_1^2 m_c^2 \xi_c \xi_t, \tag{30}$$

where the anomalous dimension is computed using the infinite part of fig. 10. Integrating this equation from  $m_t$  to  $m_c$  gives

$$c_2(m_c) = c_2(m_t) + \frac{1}{8\pi^2} c_1^2 m_c^2 \xi_c \xi_t \log \frac{m_c}{m_t},$$

$$c_2(m_c) = c_2(m_t) - \frac{G_F^2}{2\pi^2} \xi_c \xi_t m_c^2 \log \frac{m_t^2}{m_c^2},$$
(31)

substituting  $c_1 = -4G_F/\sqrt{2}$ .

### 4. Matching at $m_c$

Finally, one integrates out the c quark. This is virtually identical to the matching condition at the t-quark scale, and gives

$$c_2(\mu = m_c - 0) = c_2(\mu = m_c + 0) + \frac{G_F^2}{4\pi^2} \left[ \xi_c^2 m_c^2 + 2\xi_c \xi_u m_c^2 \right]. \tag{32}$$

Combining eqs. (28)–(32) reproduces the box diagram computation eq. (26).

There are some important features of the  $\Delta S=2$  computation which are generic to any effective field theory computation. (i) The contributions proportional to the heaviest mass scale  $m_t$  arise from matching conditions at that scale. (ii) contributions proportional to lower mass scales (such as  $m_c$ ) arise from matching at the scale  $m_c$ , and also from higher order corrections at the scale  $m_t$ , since  $m_c^2=m_t^2\times m_c^2/m_t^2$ . (iii) Contributions proportional to logarithms of two scales arise from renormalization group evolution between the two scales.

It seems that the effective field theory method is much more complicated than directly computing the original box diagram in fig. 6. The effective theory method has broken the computation of the box diagram into several steps. The computations involved at each step in the effective field theory are much simpler than the box diagram calculation. The box diagram involves several different mass scales in the internal propagators, which leads to complicated Feynman parameter integrals that must be evaluated. The matching condition computations in the effective field theory each involve only a single mass scale, and are much simpler. One can contrast the full answer eq. (26) with the individual pieces of the effective field theory calculation in eqs. (28)–(32). Furthermore, in the effective field theory calculation it is trivial to include the leading logarithmic QCD corrections to the  $\Delta S = 2$  amplitude. The corresponding computation in the full theory is far more difficult, and involves computing two loop diagrams such as the one in fig. 11.

The leading logarithmic corrections to the  $\Delta S = 2$  amplitude sum all corrections of the form  $(\alpha_s \log r)^n$ , where r is large ratio of scales such as  $M_W/m_c$ , but

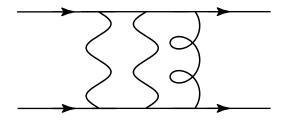


FIGURE 11:

A QCD radiative correction to the box diagram.

neglect corrections of the form  $\alpha_s(\alpha_s \log r)^n$ . The QCD corrections to the matching condition only involve a single scale, and do not have any large logarithms. For example, the matching condition at the scale  $m_t$  only involves corrections that depend on  $\alpha_s(\mu)$  and  $\log m_t/\mu$ . Evaluating these corrections by setting the  $\overline{MS}$  parameter  $\mu = m_t$  implies that there is no leading logarithmic correction to the matching condition. The only leading logarithmic QCD corrections arise from renormalization group scaling between different scales. This computation is straightforward, and only involves the infinite parts of one loop diagrams. The renormalization group equation eq. (30) is replaced by

$$\mu \frac{d}{d\mu} c_2(\mu) = \frac{1}{8\pi^2} m_c^2(\mu) c_1^2(\mu) \xi_c \xi_t + \gamma_2(\mu) c_2(\mu), \tag{33}$$

where  $m_c$  has been replaced by the running mass,  $c_1$  has been replaced by the running coupling  $c_1(\mu)$ , and  $\gamma_2$  is the anomalous dimension

$$\gamma_2 = \frac{\alpha_s(\mu)}{\pi},\tag{34}$$

of the  $\Delta S = 2$  operator  $(\overline{d} \gamma^{\mu} P_L s) (\overline{d} \gamma_{\mu} P_L s)$ , which can be obtained from the infinite part of fig. 12. The running mass  $m_c(\mu)$  satisfies the renormalization group equation

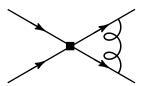


FIGURE 12:

Graph contributing to the anomalous dimension of the  $\Delta s$ =2 operator  $(\overline{d} \gamma^{\mu} P_L s) (\overline{d} \gamma_{\mu} P_L s)$ .

$$\mu \frac{d}{d\mu} m_c(\mu) = \gamma_m m_c(\mu) = -\frac{2\alpha_s(\mu)}{\pi} m_c(\mu). \tag{35}$$

If  $c_1$  satisfies a simple renormalization group equation of the form

$$\mu \frac{d}{d\mu} c_1(\mu) = \gamma_1 \ c_1(\mu),$$
 (36)

one can solve eqs. (33)–(36) to obtain the QCD corrected value for  $c_2(\mu)$ . At one loop, it is convenient to define b and  $\hat{\gamma}_i$ 

$$\mu \frac{d}{d\mu} g = \beta(g) = -b \frac{g^3}{16\pi^2} + \dots,$$
 (37)

and

$$\gamma_i = \hat{\gamma}_i \; \frac{g^2}{16\pi^2} + \dots,$$

for i = 1, 2, m. One can then solve eqs. (35) and (36),

$$m_c(\mu) = m_c(\mu') \left[ \frac{g(\mu)}{g(\mu')} \right]^{-\hat{\gamma}_m/b} = \left[ \frac{\alpha_s(\mu')}{\alpha_s(\mu)} \right]^{\hat{\gamma}_m/2b},$$

$$c_1(\mu) = c_1(\mu') \left[ \frac{g(\mu)}{g(\mu')} \right]^{-\hat{\gamma}_1/b} = \left[ \frac{\alpha_s(\mu')}{\alpha_s(\mu)} \right]^{\hat{\gamma}_1/2b}.$$
(38)

Substituting eq. (38) into eq. (33) and integrating gives

$$c_{2}(m_{c}) = c_{2}(m_{t}) \left[ \frac{\alpha_{s}(m_{t})}{\alpha_{s}(m_{c})} \right]^{\hat{\gamma}_{2}/2b}$$

$$+ \frac{m_{c}^{2}(m_{t}) c_{1}^{2}(m_{t})}{g(m_{t})^{2} (2 + 2\hat{\gamma}_{1}/b + 2\hat{\gamma}_{m}/b - \hat{\gamma}_{2}/b)} \left[ \left( \frac{\alpha_{s}(m_{t})}{\alpha_{s}(m_{c})} \right)^{2 + 2\hat{\gamma}_{1}/b + 2\hat{\gamma}_{m}/b} - \left( \frac{\alpha_{s}(m_{t})}{\alpha_{s}(m_{c})} \right)^{\hat{\gamma}_{2}/2b} \right]$$
(39)

The actual computation of these effects in the standard model is more involved, because the  $\Delta S=1$  Lagrangian does not satisfy a simple renormalization group equation of the form eq. (36). There is operator mixing, and eq. (36) is replaced by a matrix equation. Nevertheless, it is possible to compute the results using an effective field theory method, though the final form of the answer is more complicated than eq. (39). The reader is referred to the papers by Gilman and Wise for details. The computation of QCD corrections in the full theory is far more complicated, and has never been done.

To compare the advantages and disadvantages of the full and effective theory computation, let us concentrate only on the  $m_t$  part of the  $\Delta S = 2$  amplitude. The

effective field theory computation gives the  $\Delta S = 2$  amplitude as an expansion in powers of  $m_t/M_W$ , and we have computed the leading term in eq. (26). The general form of the effective field theory result is

answer = 
$$\left(\frac{m_t}{M_W}\right)^2 \left(\frac{\alpha_s(M_W)}{\alpha_s(m_t)}\right)^{\gamma_2/2b} + \left(\frac{m_t}{M_W}\right)^4 \left(\frac{\alpha_s(M_W)}{\alpha_s(m_t)}\right)^{\gamma_4/2b} + \dots$$
 (40)

where  $\gamma_i$  are the anomalous dimensions of the dimension six, eight, etc. operators. (For example, compare with eq. (39).) Evaluating each of these anomalous dimension is a separate computation. Eq. (40) is useful if there is a large ratio of scales,  $m_t/M_W \ll 1$ , so that one only needs a few terms in the expansion (40). The full theory computation eq. (21) sums up the entire series, and gives an answer of the form

$$answer = f(m_t/M_W), (41)$$

which is valid for any value of the ratio  $m_t/M_W$ . The computations involved in eq. (41) are necessarily more complicated than those for the effective field theory, because one obtains the entire functional form of the answer, rather than the first few terms in a series expansion. However, it is not possible to compute the leading logarithmic QCD corrections to eq. (41), since each term in the expansion has a different anomalous dimension. For the c quark, it is more important to sum the leading QCD corrections, than to include higher order terms in  $m_c/M_W \sim 1/50$ , and the effective theory method is useful. The recently measured value of the top quark mass indicates that the ratio  $m_t/M_W \sim 2$ . In this case, it is more important to retain the entire form of the  $m_t/M_W$  dependence, than to include the QCD radiative corrections. The way the calculation is done in practice is to integrate out the t-quark and W-boson together at some scale  $\mu$  which is comparable to both  $m_t$ and  $M_W$ , and then use an effective theory to scale down to  $m_c$  so as to include the QCD corrections between  $\{M_W, m_t\}$  and  $m_c$ . Clearly, the ideal procedure would be to retain the entire functional form eq. (41), as well as the entire QCD radiative correction. This has been done in a toy model using a non-local effective Lagrangian, but it is not known how to do this in general.

A very different example where an infinite set of anomalous dimensions can be computed is the QCD evolution of parton structure functions. In QCD, the Altarelli-Parisi splitting functions for the parton distribution functions contain the same information as the infinite set of anomalous dimensions of the twist-two operators. The distribution functions can be written as matrix elements of non-local operators, and the one-loop anomalous dimension is a function, whose moments give the anomalous dimensions of the infinite tower of twist two operators.

### 6. The Non-linear Sigma Model

The previous results discussed effective field theories in the perturbative regime, where one could compute the effective Lagrangian from the full theory in a systematic perturbative expansion. One can also apply effective field theory ideas to situations where one can not derive the effective Lagrangian from the full theory directly. The classic example of this is the use of non-linear sigma models to study spontaneously broken global symmetries, and in particular, the use of chiral Lagrangians to study pion interactions in QCD.

Consider first the linear sigma model with Lagrangian

$$\mathcal{L} = \frac{1}{2} \partial_{\mu} \phi \cdot \partial^{\mu} \phi - \lambda (\phi \cdot \phi - v^2)^2, \tag{42}$$

where  $\phi = (\phi_1, \dots, \phi_N)$  is a real N-component scalar field. This theory will illustrate some of the ideas which will then be applied to the study of chiral perturbation theory for QCD. The Lagrangian eq. (42) has a global O(N) symmetry under which  $\phi$  transforms as an O(N) vector. The potential has been chosen so that it is minimized for  $|\phi| = v$ . The set of field configurations where  $|\phi| = v$  is known as the vacuum manifold, and in our example, it is the set of points  $\phi = (\phi_1, \dots, \phi_N)$ , with  $\phi_1^2 + \phi_2^2 + \ldots + \phi_N^2 = v^2$ , i.e. it is the N-1 dimensional sphere  $S^{N-1}$ . The O(N) symmetry can be used to rotate the vector  $\langle \phi \rangle$  to a standard direction, which can be chosen to be  $(0,0,\ldots,v)$ , the north pole of the sphere. The vacuum of the Lagrangian has spontaneously broken the O(N) symmetry down to the O(N-1) subgroup which acts on the first N-1 components. The other generators of O(N) do not leave  $(0,0,\ldots,v)$  invariant. O(N) has N(N-1)/2 generators, so the number of Goldstone bosons is equal to the number of broken generators, N(N-1)/2-(N-1)(N-2)/2=N-1. The N-1 Goldstone bosons correspond to rotations of the vector  $\phi$ , which leave its length unchanged. The potential energy V is unchanged under rotations of  $\phi$ , so these modes are massless. The remaining mode is a radial excitation which changes the length of  $\phi$ , and produces a massive excitation, with mass  $m_H = \sqrt{8\lambda v}$ .

It is convenient to switch to "polar coordinates", and define

$$\boldsymbol{\phi} = (\rho + v) \ e^{i\sum_{s} X^{s} \cdot \pi^{s}} \begin{pmatrix} 0 \\ 0 \\ \cdot \\ \cdot \\ \cdot \\ 1 \end{pmatrix}, \tag{43}$$

where  $X^s, s = 1, ..., N-1$  are the N-1 broken generators, and  $\pi^s$  and  $\rho$  are a new basis for the N fields. This change of variables is only well-defined for small

angles  $\pi^s$ . The Lagrangian in terms of the new fields is

$$\mathcal{L} = \frac{1}{2} \partial_{\mu} \rho \partial^{\mu} \rho - \lambda \left( \rho^2 + 2\rho v \right)^2 + \frac{1}{2} \left( \rho + v \right)^2 \left[ \partial_{\mu} e^{-i \sum_s X^s \cdot \pi^s} \partial^{\mu} e^{i \sum_s X^s \cdot \pi^s} \right]_{NN}, \quad (44)$$

where  $[\ ]_{NN}$  is the NN element of the matrix. At energies small compared to the radial excitation mass  $\sqrt{8\lambda}v$ , the  $\rho$  field can be neglected, and the Lagrangian reduces to

 $\mathcal{L} = \frac{1}{2} v^2 \left[ \partial_{\mu} e^{-i \sum_s X^s \cdot \pi^s} \partial^{\mu} e^{i \sum_s X^s \cdot \pi^s} \right]_{NN}, \tag{45}$ 

which describes the self-interactions of the Goldstone bosons.

There are some generic features of Goldstone boson interactions that are easy to understand.

- (i) The Goldstone boson fields are derivatively coupled. The Goldstone bosons describe the local orientation of the  $\phi$  field. A constant Goldstone boson field is a  $\phi$  field that has been rotated by the same angle everywhere in spacetime, and corresponds to a vacuum that is equivalent to the standard vacuum  $\langle \phi \rangle = (0, 0, ..., 1)$ . Thus the Lagrangian must be independent of  $\pi^s$  when  $\pi^s$  is a constant, so only gradients of  $\pi^s$  appear in the Lagrangian.
- (ii) The effective Lagrangian describes a theory of weakly interacting Goldstone bosons at low energy. The Goldstone boson couplings are proportional to their momentum, and so vanish for low-momentum Goldstone bosons.
- (iii) The Goldstone boson Lagrangian is non-linear in the Goldstone boson fields. The Goldstone boson Lagrangian describes the dynamics of fields constrained to live on the vacuum manifold. The constraint equation,  $\phi_1^2 + \phi_2^2 + \ldots + \phi_N^2 = v^2$ , is non-linear, and leads to a non-linear Lagrangian.
- (iv) The vacuum manifold is generically curved (like our sphere  $S^{N-1}$ ), and does not have a set of global coordinates. The  $\pi^s$  coordinates defined in eq. (43) only make sense for small fluctuations of the Goldstone boson fields about the north pole, which is adequate for perturbation theory. For studying non-perturbative effects or global properties, it is better not to introduce the angular coordinates, but to write the Lagrangian directly in terms of fields that take values on the vacuum manifold,  $\pi(x) \in S^{N-1}$ .
- (v) The amplitude for the broken symmetry currents to produce a Goldstone boson from the vacuum is proportional to the symmetry breaking strength v. We will see this more explicitly in the QCD example.

#### 7. The CCWZ Formalism

The general formalism for effective Lagrangians for spontaneously broken symmetries was worked out by Callan, Coleman, Wess, and Zumino. Consider a theory in which a global symmetry group G is spontaneously broken to a subgroup H. The vacuum manifold is the coset space G/H. In our example, G = O(N), H = O(N-1), and  $G/H = O(N)/O(N-1) = S^{N-1}$ .

We would like to choose a set of coordinates which describe the local orientation of the vacuum for small fluctuations about the standard vacuum configuration. Let  $\Xi(x) \in G$  be the rotation matrix that transforms the standard vacuum configuration to the local field configuration. The matrix  $\Xi$  is not unique:  $\Xi h$ , where  $h \in H$ , gives the same field configuration, since the standard vacuum is invariant under H transformations. In our example, one can describe the direction of the vector  $\phi$  by giving the O(N) matrix  $\Xi$ , where

$$\phi(x) = \Xi(x) \begin{pmatrix} 0 \\ 0 \\ \vdots \\ \vdots \\ v \end{pmatrix}.$$

The same configuration  $\phi(x)$  can also be described by  $\Xi(x)h(x)$ , where h(x) is a matrix of the form

$$h(x) = \begin{pmatrix} h'(x) & 0\\ 0 & 1 \end{pmatrix},$$

with h'(x) an arbitrary O(N-1) matrix, since

$$\begin{pmatrix} h'(x) & 0 \\ 0 & 1 \end{pmatrix} \begin{pmatrix} 0 \\ 0 \\ \cdot \\ \cdot \\ v \end{pmatrix} = \begin{pmatrix} 0 \\ 0 \\ \cdot \\ \cdot \\ v \end{pmatrix}.$$

The CCWZ prescription is to pick a set of broken generators X, and choose

$$\Xi(x) = e^{iX \cdot \pi(x)}. (46)$$

Consider the O(N) theory for N=3, which is the theory of a vector  $\phi$  in threedimensions, and so is easy to visualize. The symmetry group G is the group G=O(3) of rotations in three-space. The standard vacuum configuration  $\langle \phi \rangle$  can be chosen to be  $\phi$  pointing towards the north pole N, and the unbroken symmetry group H=O(2)=U(1) is rotations about the axis ON, where O is the center of the sphere. The group generators are  $J_1, J_2, J_3$ , and the unbroken generator is  $J_3$ , where  $J_k$  generate rotations about the kth axis. The CCWZ prescription is to choose

$$\Xi(x) = e^{i[J_1\pi(x) + J_2\pi_2(x)]}. (47)$$

The matrix  $\Xi$  rotates a vector pointing along the 3 axis to  $\phi$  by rotating along a line of longitude.

Under a global symmetry transformation g, the matrix  $\Xi(x)$  is transformed to the new matrix  $g\Xi(x)$ , since  $\phi(x) \to g\phi(x)$ . (Note that g is a global transformation, and does not depend on x.) The new matrix  $g\Xi(x)$  is no longer in standard form, eq. (46), but can be written as

$$g \ \Xi = \Xi' \ h, \tag{48}$$

since two matrices  $g \Xi$  and  $\Xi'$  which describe the same field configuration differ by an H transformation. That h is non-trivial is a well-known property of rotations in three dimensions. Take a vector and rotate it from A to B and then to C. This transformation is not the same as a direct rotation from A to C, but can be written as a rotation about OA, followed by a rotation from A to C. The transformation h in eq. (48) is non-trivial because the Goldstone boson manifold G/H is curved.

The transformation eq. (48) is usually written as

$$\Xi(x) \to g \ \Xi(x) \ h^{-1}(g, \Xi(x)),$$
 (49)

where we have made clear the implicit dependence of h on x through its dependence on g and  $\Xi(x)$ . Eq. (46) and (49) give the CCWZ choice for the Goldstone boson field, and its transformation law. Any other choice gives the same results for all observables, such as the S-matrix, but does not give the same off-shell Green functions.

### 8. The QCD Chiral Lagrangian

The CCWZ formalism can now be applied to QCD. In the limit that the u, d and s quark masses are neglected, the QCD chiral Lagrangian has a  $SU(3)_L \times SU(3)_R$  chiral symmetry under which the left- and right-handed quark fields transform independently,

$$\psi_L(x) \to L \ \psi_L(x), \qquad \psi_R(x) \to R \ \psi_R(x),$$

where

$$\psi = \begin{pmatrix} u \\ d \\ s \end{pmatrix}.$$

The  $SU(3)_L \times SU(3)_R$  chiral symmetry is spontaneously broken to the vector SU(3) subgroup by the  $\langle \overline{\psi}\psi \rangle$  condensate. The symmetry group is  $G = SU(3)_L \times SU(3)_R$ , the unbroken group is  $H = SU(3)_V$ , and the Goldstone boson manifold is the coset space  $SU(3)_L \times SU(3)_R/SU(3)_V$  which is isomorphic to SU(3). The generators of G are  $T_L^a$  and  $T_R^a$  which act on left and right handed quarks respectively, and the generators of H are the flavor generators  $T^a = T_L^a + T_R^a$ . There are two commonly used bases for the QCD chiral lagrangian, the  $\xi$ -basis and the  $\Sigma$ -basis, and we will consider them both. There are many simplifications that occur for QCD because the coset space G/H is isomorphic to a Lie group. This is not true in general; in the O(N) model, the space  $S^{N-1}$  is not isomorphic to a Lie group for  $N \neq 4$ .

### 1. The $\xi$ -basis

The unbroken generators of H plus the broken generators X span the space of all symmetry generators of G. One choice of broken generators is to pick  $X^a = T_L^a - T_R^a$ . Let the  $SU(3)_L \times SU(3)_R$  transformation be represented in block diagonal form,

$$g = \begin{bmatrix} L & 0 \\ 0 & R \end{bmatrix}, \tag{50}$$

where L and R are the  $SU(3)_L$  and  $SU(3)_R$  transformations, respectively. The unbroken transformation have the form eq. (50) with L = R = U,

$$h = \begin{bmatrix} U & 0 \\ 0 & U \end{bmatrix}. \tag{51}$$

The  $\Xi$  field is then defined using the CCWZ prescription eq. (46)

$$\Xi(x) = e^{iX \cdot \pi(x)} = \exp i \begin{bmatrix} T \cdot \pi & 0 \\ 0 & -T \cdot \pi \end{bmatrix} = \begin{bmatrix} \xi(x) & 0 \\ 0 & \xi^{\dagger}(x) \end{bmatrix},$$

where

$$\xi=e^{iT\cdot\pi}$$

denotes the upper block of  $\Xi(x)$ . The transformation rule eq. (49) gives

$$\begin{bmatrix} \xi(x) & 0 \\ 0 & \xi^{\dagger}(x) \end{bmatrix} \rightarrow \begin{bmatrix} L & 0 \\ 0 & R \end{bmatrix} \begin{bmatrix} \xi(x) & 0 \\ 0 & \xi^{\dagger}(x) \end{bmatrix} \begin{bmatrix} U^{-1} & 0 \\ 0 & U^{-1} \end{bmatrix}.$$

This gives the transformation law for  $\xi$ ,

$$\xi(x) \to L \ \xi(x) \ U^{-1}(x) = U(x) \ \xi(x) \ R^{\dagger},$$
 (52)

which defines U in terms of L, R, and  $\xi$ .

#### 2. The $\Sigma$ basis

The  $\Sigma$ -basis is obtained from the CCWZ prescription using  $X^a = T_L^a$  for the broken generators. In this case, eq. (46) gives

$$\Xi(x) = e^{iX \cdot \pi(x)} = \exp i \begin{bmatrix} T \cdot \pi & 0 \\ 0 & 0 \end{bmatrix} = \begin{bmatrix} \Sigma(x) & 0 \\ 0 & 1 \end{bmatrix}$$

where

$$\Sigma = e^{iT \cdot \pi}$$

denotes the upper block of  $\Xi(x)$ . The transformation law eq. (49) is

$$\begin{bmatrix} \Sigma(x) & 0 \\ 0 & 1 \end{bmatrix} \rightarrow \begin{bmatrix} L & 0 \\ 0 & R \end{bmatrix} \begin{bmatrix} \Sigma(x) & 0 \\ 0 & 1 \end{bmatrix} \begin{bmatrix} U^{-1} & 0 \\ 0 & U^{-1} \end{bmatrix},$$

which gives U = R, and

$$\Sigma(x) \to L \ \Sigma(x) \ R^{\dagger}.$$
 (53)

Comparing with eq. (52), one sees that  $\Sigma$  and  $\xi$  are related by

$$\Sigma(x) = \xi^2(x). \tag{54}$$

## 3. The Lagrangian

The Goldstone boson fields are angular variables, and are dimensionless. When writing down effective Lagrangians in field theory, it is convenient to use fields which have mass dimension one, as for any other spin-zero boson field. The standard choice is to use

$$\xi = e^{iT \cdot \pi/f}, \qquad \Sigma = e^{2iT \cdot \pi/f},$$

where  $f \sim 93$  MeV is the pion decay constant. The  $\pi$  matrix is

$$\pi = \pi^a T^a$$
.

where the group generators have the usual normalization  $\operatorname{tr} T^a T^b = \delta^{ab}/2$ ,

$$\pi = \frac{1}{\sqrt{2}} \begin{bmatrix} \frac{1}{\sqrt{2}} \pi^0 + \frac{1}{\sqrt{6}} \eta & \pi^+ & K^+ \\ \pi^- & -\frac{1}{\sqrt{2}} \pi^0 + \frac{1}{\sqrt{6}} \eta & K^0 \\ K^- & \overline{K}^0 & -\frac{2}{\sqrt{6}} \eta \end{bmatrix}.$$
 (55)

The low energy effective Lagrangian for QCD is the most general possible Lagrangian consistent with spontaneously broken  $SU(3) \times SU(3)$  symmetry. Unlike

our weak interaction example, one cannot simply compute the effective Lagrangian directly from the original QCD Lagrangian. The connection between the original and effective theories is non-perturbative. The effective Lagrangian has an infinite set of unknown parameters, but we will see that it can still be used to obtain non-trivial predictions for experimentally measured quantities.

It is easy to construct the most general Lagrangian invariant under the transformation  $\Sigma \to L\Sigma R^{\dagger}$ . The most general invariant term with no derivatives must be the product of terms of the form  $\text{Tr}\,\Sigma\Sigma^{\dagger}\ldots\Sigma\Sigma^{\dagger}$ , where  $\Sigma$  and  $\Sigma^{\dagger}$ 's alternate. However,  $\Sigma\Sigma^{\dagger}=1$ , so all such terms are constant, and independent of the pion fields. This is just our old result that all Goldstone bosons are derivatively coupled. The only invariant term with two derivatives is

$$\mathcal{L}_2 = \frac{f^2}{4} \operatorname{Tr} \, \partial_{\mu} \Sigma \, \partial^{\mu} \Sigma^{\dagger}. \tag{56}$$

Expanding  $\Sigma$  in a power series in the pion field gives

$$\mathcal{L}_2 = \text{Tr } \partial_\mu \pi \ \partial^\mu \pi + \frac{1}{3f^2} \text{Tr } [\pi, \partial_\mu \pi]^2 + \dots$$
 (57)

The coefficient of the two-derivative term in eq. (56) is fixed by requiring that the kinetic term for the pions in eq. (57) has the standard normalization for scalar fields. The Lagrangian eq. (56) only has terms with an even number of pions, since the pion is a pseudoscalar. The Lagrangian eq. (56) determines all the multi-pion scattering amplitudes to order  $p^2$  in terms of a single constant f. For example, the  $\pi - \pi$  scattering amplitude is given by the term  $\text{Tr} \left[\pi, \partial_{\mu} \pi\right]^2 / 3f^2$ , etc.

### 4. The Chiral Currents

Noether's theorem can be used to compute the  $SU(3)_L$  and  $SU(3)_R$  currents. If a Lagrangian  $\mathcal{L}$  is invariant under an infinitesimal global symmetry transformation with parameter  $\epsilon$ , the current  $j_{\mu}$  is given by computing the change of the Lagrangian when one makes the same transformation, with  $\epsilon$  a function of x,

$$\delta \mathcal{L} = \partial_{\mu} \epsilon(x) \ j^{\mu}(x).$$

The infinitesimal form of the  $SU(3)_L$  transformation  $\Sigma \to L\Sigma$  is

$$\Sigma \to \Sigma + i\epsilon_L^a T^a \Sigma,$$
 (58)

where  $L = \exp i\epsilon_L^a T^a \approx 1 + i\epsilon_L^a T^a + \dots$  The change in eq. (56) under (58) is

$$\delta \mathcal{L} = \partial_{\mu} \epsilon_L^a \operatorname{Tr} T^a \Sigma \partial^{\mu} \Sigma^{\dagger}$$

so that the  $SU(3)_L$  currents are

$$j_L^{\mu} = \frac{i}{2} f^2 \operatorname{Tr} T^a \Sigma \partial^{\mu} \Sigma^{\dagger}.$$

The right handed currents are obtained by applying the parity transformation,  $\pi(x) \to -\pi(-x)$  or by making an infinitesimal  $SU(3)_R$  transformation, so that

$$j_R^{\mu} = \frac{i}{2} f^2 \operatorname{Tr} T^a \Sigma^{\dagger} \partial^{\mu} \Sigma.$$

The axial current has the expansion

$$j_A^{\mu a} = j_R^{\mu a} - j_L^{\mu a} = -f \partial^{\mu} \pi^a + \dots$$
 (59)

The matrix element  $\langle 0|j_A^{\mu a}|\pi^b\rangle=ifp^\mu\delta^{ab}$ , so that f is the pion decay constant. The experimental value of the  $\pi$  decay rate,  $\pi\to\mu\overline{\nu}$  determines  $f\approx 93$  MeV.

The low-energy effective theory of the weak interactions is an expansion in some low mass scale (such as  $m_c$  or  $\Lambda_{\rm QCD}$ ) over  $M_W$ . The QCD chiral Lagrangian is an expansion in derivatives, and so is an expansion in  $p/\Lambda_\chi$ . The pion couplings are weak, as long as the pion momentum is small compared with  $\Lambda_\chi$ . There are two important questions that have to be answered before one can use the effective Lagrangian: (i) What terms in the effective Lagrangian are required to compute to a given order in  $p/\Lambda_\chi$  (ii) What is the value of  $\Lambda_\chi$ ? This provides an estimate of the neglected higher-order terms in the expansion, and the energy at which the effective theory breaks down. In addition, it is useful to eliminate all redundant terms in the effective Lagrangian. One can often eliminate many terms in the effective Lagrangian by making suitable field redefinitions. Field redefinitions are not very useful in renormalizable field theories, because they make renormalizable Lagrangians look superficially non-renormalizable. For example, a field redefinition

$$\phi \to \phi + \epsilon \phi^2,$$
 (60)

turns

$$\mathcal{L} = \frac{1}{2} \partial_{\mu} \phi \, \partial^{\mu} \phi - \frac{1}{2} m^2 \phi^2 - \lambda \phi^4 \tag{61}$$

into

$$\mathcal{L} = \frac{1}{2} \partial_{\mu} \phi \, \partial^{\mu} \phi - \frac{1}{2} m^2 \phi^2 - \lambda \phi^4 + \epsilon \left( 2\phi \, \partial_{\mu} \phi \, \partial^{\mu} \phi - m^2 \phi^3 - 4\lambda \phi^5 \right) + \mathcal{O} \left( \epsilon^2 \right), \quad (62)$$

which looks superficially like a non-renormalizable interaction. Eq. (62) and (61) define identical theories, and the field redefinition eq. (60) has turned a simple Lagrangian into a more complicated one. However, in the case of non-renormalizable theories which contain an infinite number of terms, one can use field redefinitions to eliminate many higher-order terms in the effective Lagrangian (see Ref. 6). The way this is usually done in practice is to use the equations of motion derived from the lowest-order terms in the effective Lagrangian to simplify or eliminate higher order terms.

# 5. Weinberg's Power Counting Argument

The QCD chiral Lagrangian is

$$\mathcal{L} = \sum_k \mathcal{L}_k,$$

where  $\mathcal{L}_2$ ,  $\mathcal{L}_4$ , etc. are the terms in the Lagrangian with two derivatives, four derivatives, and so on. Consider an arbitary loop graph, such as the one in fig. 13. It contains  $m_2$  interaction vertices that come from terms in  $\mathcal{L}_2$ ,  $m_4$  interaction vertices from terms in  $\mathcal{L}_4$ , etc. The general form of the diagram is

$$\mathcal{A} = \int \left(d^4 p\right)^L \frac{1}{\left(p^2\right)^I} \prod_k \left(p^k\right)^{m_k},\tag{63}$$

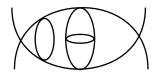


FIGURE 13:

A loop graph for multipion interactions.

where L is the number of loops, I is the number of internal lines, and p represents a generic momentum. The factors are easy to understand: there is a  $d^4p$  integral for each loop, each internal boson propagator is  $1/p^2$ , and each vertex in  $\mathcal{L}_k$  gives a factor of  $p^k$ . In a mass-independent subtraction scheme, the only dimensional parameters are the momenta p. Thus the amplitude  $\mathcal{A}$  must have the form  $\mathcal{A} \sim p^D$ , where

$$D = 4L - 2I + \sum_{k} k \ m_k, \tag{64}$$

from eq. (63). For any Feynman graph, one can show that

$$V - I + L = 1, (65)$$

where V is the number of vertices, I is the number of internal lines, and L is the number of loops. Combining eqs. (64),(65), and using  $V = \sum_k m_k$ , one gets

$$D = 2 + 2L + \sum_{k} (k - 2) m_k.$$
 (66)

The chiral Lagrangian starts at order  $p^2$ , so  $k \ge 2$ , and all terms in eq. (66) are non-negative. As a result, only a finite number of terms in the effective Lagrangian are needed to work to a fixed order in p, and the chiral Lagrangian acts like a renormalizable field theory. For example, to compute the scattering amplitudes to order  $p^4$ , one needs

$$4 = 2 + 2L + \sum_{k} (k - 2) m_k,$$

which has the solutions L = 0,  $m_4 = 1$ ,  $m_{k>4} = 0$ , or L = 1 and  $m_{k>2} = 0$ . That is, one only needs to consider tree level diagrams with one insertion of  $\mathcal{L}_4$ , or one-loop graphs with the lowest order Lagrangian  $\mathcal{L}_2$  to compute all scattering amplitudes to order  $p^4$ .

### 6. Naive Dimensional Analysis

Consider the  $\pi - \pi$  scattering amplitude to order  $p^4$ . The power counting argument implies that there are two contributions to this: a tree level graph with one insertion of  $\mathcal{L}_4$ , and a loop graph using  $\mathcal{L}_2$ . The loop graph is of order

$$I \sim \int \frac{d^4p}{(2\pi)^4} \frac{p^2}{f^2} \frac{p^2}{f^2} \frac{1}{p^4},$$
 (67)

where  $1/p^4$  is from the two internal propagators, and each four-pion interaction vertex is of order  $p^2/f^2$ , from eq. (57). Estimating this integral gives

$$I \sim \frac{p^4}{16\pi^2} \frac{1}{f^4} \log \mu,$$
 (68)

where  $\mu$  is the  $\overline{MS}$  renormalization scale. A four derivative operator in the Lagrangian of the form

$$a \operatorname{tr} \partial_{\mu} \Sigma \partial^{\mu} \Sigma^{\dagger} \partial_{\nu} \Sigma \partial^{\nu} \Sigma^{\dagger},$$
 (69)

produces a four-pion interaction of order  $ap^4/f^4$  when one expands the  $\Sigma$  field in a power series in  $\pi/f$ . The total four-pion amplitude, which is the sum of the tree and loop graphs, is  $\mu$ -independent. A shift in the renormalization scale  $\mu$  is compensated for by a corresponding shift in a. A change in  $\mu$  of order one produces a shift in a of order  $\delta a \sim 1/16\pi^2$ . Generically, a must be at least as big as  $\delta a$ ,

$$a \gtrsim \delta a \sim \frac{1}{16\pi^2},$$
 (70)

because a shift in the renormalization point of order one produces a shift in a of this size. Write the effective Lagrangian as

$$\mathcal{L} = \frac{f^2}{4} \left[ \operatorname{tr} \partial_{\mu} \Sigma \partial^{\mu} \Sigma^{\dagger} + \frac{1}{\Lambda_{\chi}^2} \mathcal{L}_4 + \frac{1}{\Lambda_{\chi}^4} \mathcal{L}_6 + \ldots \right]$$
 (71)

where  $1/\Lambda_{\chi}$  is the expansion parameter of the effective Lagrangian, i.e. eq. (71) gives an expansion for scattering amplitudes in powers of  $p/\Lambda_{\chi}$ . The estimate eq. (70) for the size of the four derivative term implies that

$$\Lambda_{\chi} \lesssim 4\pi f. \tag{72}$$

One can show that a similar estimate holds for all the higher order terms in  $\mathcal{L}$ , i.e. the six derivative term has a coefficient of order  $1/\Lambda_{\chi}^4$ , etc. Numerous calculations suggest that in QCD, the inequality eq. (72) can be replaced by the estimate

$$\Lambda_{\chi} \sim 4\pi f \sim 1 \text{ GeV},$$
(73)

for the expansion parameter of the effective Lagrangian. This parameter is large enough that one can apply chiral Lagrangians to low energy processes involving pions and kaons. If the expansion parameter were f instead of  $4\pi f$ , chiral lagrangians would not be useful even for pions, since  $m_{\pi} > f$ .

The naive dimensional analysis estimate equivalent to eq. (71) is that a term in the Lagrangian has the form

$$f^2 \Lambda_{\chi}^2 \left(\frac{\pi}{f}\right)^n \left(\frac{\partial}{\Lambda_{\chi}}\right)^m, \tag{74}$$

as can be seen by expanding the eq. (71) in the pion fields. For example, the kinetic term Tr  $\partial_{\mu}\Sigma \partial^{\mu}\Sigma^{\dagger}$  has a coefficient of order

$$f^2 \Lambda_\chi^2 \left(\frac{\partial}{\Lambda_\chi}\right)^2 \sim f^2,$$

the four derivative term Tr  $\partial_{\mu} \Sigma \partial^{\mu} \Sigma^{\dagger} \partial_{\nu} \Sigma \partial^{\nu} \Sigma^{\dagger}$  has a coefficient of order

$$f^2 \Lambda_\chi^2 \left(\frac{\partial}{\Lambda_\chi}\right)^4 \sim \frac{f^2}{\Lambda_\chi^2} \sim \frac{1}{16\pi^2}, \quad etc.,$$

which agrees with the earlier estimates.

#### 9. Explicit Symmetry Breaking

The light quark masses explicitly break the chiral  $SU(3)_L \times SU(3)_R$  symmetry of the QCD Lagrangian. The quark mass term in the QCD Lagrangian is

$$\mathcal{L}_m = -\overline{\psi}_L M \psi_R + h.c., \tag{75}$$

where

$$M = \begin{bmatrix} m_u & 0 & 0 \\ 0 & m_d & 0 \\ 0 & 0 & m_s \end{bmatrix}, \tag{76}$$

is the quark mass matrix. The mass term  $\mathcal{L}_m$  can be treated as chirally invariant if M is an external field that transforms as

$$M \to LMR^{\dagger}$$
 (77)

under chiral  $SU(3)_L \times SU(3)_R$ . The symmetry breaking terms in the chiral Lagrangian are terms that are invariant when M has the transformation rule eq. (77). The symmetry is then explicitly broken when M is fixed to have the value eq. (76). The lowest order term in the effective Lagrangian to first order in M is

$$\mathcal{L}_m = \mu \frac{f^2}{2} \operatorname{tr} \left( \Sigma^{\dagger} M + M^{\dagger} \Sigma \right), \tag{78}$$

which breaks the degeneracy of the vacuum and picks out a particular orientation for  $\Sigma$ . All vacua  $\Sigma$  = constant are no longer degenerate, and  $\Sigma$  = 1 is the lowest energy state. Expanding in small fluctuations about  $\Sigma$  = 1 gives

$$\mathcal{L}_m = -2\mu \operatorname{tr} M\pi^2.$$

Substituting eq. (76) and (55) for M and  $\pi$  and evaluating the trace gives

$$M_{\pi^{\pm}}^{2} = \mu (m_{u} + m_{d}) + \Delta M^{2},$$

$$M_{K^{\pm}}^{2} = \mu (m_{u} + m_{s}) + \Delta M^{2},$$

$$M_{K^{0},\overline{K}^{0}}^{2} = \mu (m_{d} + m_{s}),$$
(79)

and the  $\pi^0$ ,  $\eta$  mass matrix

$$\mu \begin{bmatrix} m_u + m_d & \frac{m_u - m_d}{\sqrt{3}} \\ \frac{m_u - m_d}{\sqrt{3}} & \frac{1}{3} (m_u + m_d + 4m_s) \end{bmatrix}.$$
 (80)

To first order in the isospin-breaking parameter  $m_u - m_d$ , the matrix eq. (80) has eigenvalues

$$M_{\pi^0}^2 = \mu (m_u + m_d),$$
  

$$M_{\eta}^2 = \frac{\mu}{3} (m_u + m_d + 4m_s).$$
(81)

There is an isospin breaking electromagnetic contribution to the charged Goldstone boson masses  $\Delta M^2$  (included in eq. (79)), which is comparable in size to the isospin

breaking from  $m_u - m_d$ . To lowest order in SU(3) breaking,  $\Delta M^2$  is equal for  $\pi^{\pm}$  and  $K^{\pm}$ , and vanishes for the neutral mesons. The absolute values of the quark masses can not be determined from the meson masses, because they always occur in the combination  $\mu m$ , and  $\mu$  is an unknown parameter. However, the meson masses can be used to obtain quark mass ratios. From eq. (79)–(80) one gets

$$\frac{m_u}{m_d} = \frac{M_{K^+}^2 - M_{K^0}^2 + 2M_{\pi^0}^2 - M_{\pi^+}^2}{M_{K^0}^2 - M_{K^+}^2 + M_{\pi^+}^2},\tag{82}$$

$$\frac{m_s}{m_d} = \frac{M_{K^0}^2 + M_{K^+}^2 - M_{\pi^+}^2}{M_{K^0}^2 - M_{K^+}^2 + M_{\pi^+}^2},\tag{83}$$

and the Gell-Mann-Okubo formula

$$4M_{K^0}^2 = 3M_{\eta}^2 + M_{\pi}^2. (84)$$

Substituting the measured meson masses gives the lowest order values

$$\frac{m_u}{m_d} = 0.55, \qquad \frac{m_s}{m_d} = 20.1.$$
 (85)

and  $0.99 \text{ GeV}^2 = 0.92 \text{ GeV}^2$  for the Gell-Mann–Okubo formula.

There is an ambiguity in extracting the light quark masses at second order in M. The matrices M and  $(\det M)M^{\dagger-1}$  both have the same  $SU(3)_L\times SU(3)_R$  transformation properties, and are indistinguishable in the chiral Lagrangian. One has an ambiguity of the form

$$M \to M + \lambda (\det M) M^{\dagger - 1}$$
 (86)

in the quark mass matrix at second order in M. This transformation can be written explicitly as

$$\begin{bmatrix} m_u & 0 & 0 \\ 0 & m_d & 0 \\ 0 & 0 & m_s \end{bmatrix} \to \begin{bmatrix} m_u + \lambda m_d m_s & 0 & 0 \\ 0 & m_d + \lambda m_u m_s & 0 \\ 0 & 0 & m_s + \lambda m_u m_d \end{bmatrix}.$$
(87)

One cannot determine the light quark mass ratios to second order using chiral perturbation theory alone, because of the ambiguity eq. (86). This ambiguity can be numerically significant for the ratio  $m_u/m_d$ , since it produces an effective u-quark mass of order  $m_d m_s/\Lambda_{\chi} \sim m_d m_K^2/\Lambda_{\chi}^2 \sim 0.3 m_d$ . The value of  $m_u$  is very important, because  $m_u = 0$  solves the strong CP problem. The second order term  $(\det M)M^{\dagger-1}$  produces an effective u-quark mass that is indistinguishable from

 $m_u$  in the chiral Lagrangian. Various estimates of the ratio  $m_u/m_d$  from different processes (e.g. meson masses, baryon masses  $\eta \to 3\pi$ ) all tend to give the ratio  $m_u/m_d \sim 0.56$ , so  $m_u$  can only be zero if second-order effects in M were of the same size in different processes. One way this could occur is if instantons effects at the scale  $\mu \sim 1$  GeV were important. An instanton produces an effective operator of the form  $(\det M)M^{\dagger-1}$ . If instantons at  $\mu \sim 1$  GeV are important, they would lead to an effective mass matrix in the chiral Lagrangian of the form  $M_{\rm eff} = M + \lambda \det M M^{-1}$ , which would be the same for all processes. This produces  $(m_u/m_d)_{\rm eff} \sim 0.56$  in all processes, while still having  $m_u = 0$ . The only way to distinguish  $m_u$  from  $(m_u)_{\rm eff}$  is to do a reliable computation that relates the QCD Lagrangian directly to the chiral Lagrangian.

An on-shell particle has  $p^2 = M^2$ . Since the meson mass-squared is proportional to the quark mass M, the quark matrix M counts as two powers of p for chiral power counting, i.e. terms in  $\mathcal{L}_2$  contain two powers of p or one power of M, terms in  $\mathcal{L}_4$  contain four powers of p, two powers of p and one power of M, or two powers of M, etc. One can then show that the power counting arguments derived earlier still hold for the effective Lagrangian, including symmetry breaking.

### 10. $\pi$ - $\pi$ Scattering

We now have all the pieces necessary to compute the  $\pi$ - $\pi$  scattering amplitude near threshold. The full chiral Lagrangian to order  $p^2$  is

$$\mathcal{L}_2 = \frac{f^2}{4} \operatorname{tr} \partial_{\mu} \Sigma \partial^{\mu} \Sigma^{\dagger} + \mu \frac{f^2}{2} \operatorname{tr} \left( \Sigma^{\dagger} M + M^{\dagger} \Sigma \right). \tag{88}$$

Expanding this to fourth order in the pion fields gives

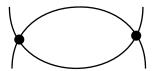
$$\mathcal{L}_{2} = \frac{1}{3f^{2}} \operatorname{Tr} \left[ \pi, \partial_{\mu} \pi \right]^{2} + \frac{2}{3} \mu \operatorname{Tr} M \pi^{4}.$$
 (89)

The  $\pi$ - $\pi$  scattering amplitude has two contributions, one from the kinetic term and the other from the mass term. Adding the two contributions reproduces the result of Weinberg. The details are left as a homework problem.

The  $\pi$ - $\pi$  scattering amplitude at order  $p^4$  has two contributions, the one loop diagram fig. 14(a) involving only the lowest order Lagrangian, and a tree graph fig. 14(b) with terms from  $\mathcal{L}_4$ . The answer has the form

$$\frac{A}{16\pi^2} p^4 \log p^2 / \mu^2 + L(\mu) p^4, \tag{90}$$

where the first term is from the loop diagram, and the second term is the tree graph contribution from  $\mathcal{L}_4$ . The coefficient A of the loop graph is completely determined,



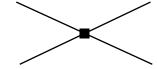


FIGURE 14:

Diagrams contributing to  $\pi - \pi$  scattering to order  $p^4$ . The solid dot represents interaction vertices from  $\mathcal{L}_2$ , and the solid square represents interactions from  $\mathcal{L}_4$ .

since there are no unknown parameters in  $\mathcal{L}_2$ . The loop graph must have a logarithmic term, the so-called chiral logarithm. When  $s > 4m_{\pi}^2$ , the  $\pi$ - $\pi$  scattering amplitude must have an imaginary part from the physical  $\pi\pi$  intermediate state, by unitarity. The imaginary part is generated by the chiral logarithm. When  $s > 4m_{\pi}^2$ , the argument of the logarithm changes sign, and one gets an imaginary part since  $\log(-|r|) = \log|r| + i\pi$ . The imaginary part is completely determined by the tree level graph of order  $p^2$ , so that the chiral logarithm has a known coefficient. The tree level terms in  $\mathcal{L}_4$  are known as counterterms. The total scattering amplitude is  $\mu$  independent, so the counterterms satisfy the renormalization group equation

$$\mu \frac{d}{d\mu} L(\mu) = \frac{A}{8\pi^2}.\tag{91}$$

The naive dimensional analysis argument discussed earlier is the statement that the counterterm  $L(\mu)$  is typically at least as big as the anomalous dimension  $A/8\pi^2$ .

A generic chiral perturbation theory amplitude has the form eq. (90). There is a chiral logarithm and some counterterms. If one works in a systematic expansion in powers of p, the chiral logarithm is determined completely in terms of lower order terms in the Lagrangian. The counterterms involve additional unknown parameters. There are three main approaches used in the literature to extract useful information from eq. (90):

(i) One can hope that the chiral logarithm is numerically more important than the counterterm, when one picks a reasonable renormalization point such as  $\mu \sim 1$  GeV. This is formally correct, since  $p^4 \log p^2/\mu^2 \gg p^4$  in the limit  $p \to 0$ . However, in practical examples,  $p^2$  is of order  $m_\pi^2$  or  $m_K^2$ , and the logarithm is -3.9 and -1.4, which is not very large (especially for the K). Nevertheless, the chiral logarithm provides useful information. For example, the correction to  $f_K/f_\pi$  has the form

$$\frac{f_K}{f_\pi} = 1 - \frac{3M_K^2}{64\pi^2 f^2} \log M_K^2 / \mu^2 + L(\mu). \tag{92}$$

Setting  $\mu \sim \Lambda_{\chi}$ , and neglecting the counterterm gives  $f_K/f_{\pi}=1.19$ , compared with the experimental value of 1.2. The chiral logarithm contribution alone gives a reasonable estimate of the size of the correction (this is just naive dimensional analysis at work), but it also gets the sign correct. The chiral logarithms are also useful in comparing numerical QCD calculations in the quenched approximation, which do not have the full chiral logarithms, with experimental data.

- (ii) The systematic approach which has been used by Gasser and Leutwyler is to write down the most general Lagrangian to order  $p^4$ , which contains eight counterterms. This is used to compute N > 8 different processes, so that all the counterterms are determined, and one has non-trivial predictions for the remaining N-8 amplitudes. This procedure has been more-or-less completed in the meson sector to order  $p^4$ , and the results are in good agreement with experiment.
- (iii) The third method is to find a process for which there is no counterterm. Typically, this occurs for electromagnetic processes involving neutral particles, such as  $K_S^0 \to \gamma \gamma$ . Since there is no counterterm, the loop graph must be finite, but it can be non-zero. For example, the leading contribution to  $K_S^0 \to \gamma \gamma$  is from the loop graph fig. 15, and gives an amplitude of order  $p^2$ . There are no counterterms for this process at this order. The amplitude at order  $p^2$  is in good agreement with the experimental branching ratio for this process.

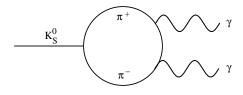


FIGURE 15: Leading contribution to  $K^0_S {\to} \gamma \gamma.$ 

# 11. Chiral Perturbation Theory for Matter Fields

Chiral perturbation theory can also be applied to the interactions of the Goldstone bosons with all other particles, which are generically referred to as matter fields. The matter fields (baryon, heavy mesons, etc.) transform as irreducible representations of  $SU(3)_V$ , but do not form representations of chiral  $SU(3)_L \times SU(3)_R$ . To discuss the interactions of matter fields, it is more convenient to use the  $\xi$ -basis of section (8.1). We will consider the interactions of the pions with the spin-1/2 baryon octet. The generalization to other matter fields will be obvious. The

CCWZ prescription for matter fields such as the baryon is that under a  $SU(3)_L \times SU(3)_R$  transformation, the transformation law is

$$B \to UBU^{\dagger},$$
 (93)

where U is implicitly defined in terms of L and R in eq. (52), and the octet of baryon fields is

$$\begin{bmatrix} \frac{1}{\sqrt{2}} \Sigma^{0} + \frac{1}{\sqrt{6}} \Lambda & \Sigma^{+} & p \\ \Sigma^{-} & -\frac{1}{\sqrt{2}} \Sigma^{0} + \frac{1}{\sqrt{6}} \Lambda & n \\ \Xi^{-} & \Xi^{0} & -\frac{2}{\sqrt{6}} \Lambda \end{bmatrix}.$$
(94)

Under a  $SU(3)_V$  transformation, L = R = U, and the baryon transforms as an  $SU(3)_V$  adjoint. Any transformation that reduces to the adjoint transformation law for  $SU(3)_V$  transformations is acceptable. For example, one can choose

$$B \to LBL^{\dagger}, \qquad B \to UBR^{\dagger}, \qquad etc.$$

The different choices are all equivalent, and correspond to redefining the baryon field. For example, if B has the transformation law eq. (93), then  $\xi B \xi^{\dagger}$  and  $B \xi$  transform as  $B \to LBL^{\dagger}$  and  $B \to UBR^{\dagger}$  respectively.

The baryon chiral Lagrangian is the most general invariant Lagrangian written in terms of B and  $\xi$ . In writing the Lagrangian, it is convenient to introduce the definitions

$$A^{\mu} = \frac{i}{2} \left( \xi \partial^{\mu} \xi^{\dagger} - \xi^{\dagger} \partial^{\mu} \xi \right) = \frac{\partial^{\mu} \pi}{f} + \dots,$$

$$V^{\mu} = \frac{1}{2} \left( \xi \partial^{\mu} \xi^{\dagger} + \xi^{\dagger} \partial^{\mu} \xi \right) = \frac{1}{2f^{2}} \left[ \pi, \partial^{\mu} \pi \right] + \dots,$$

$$(95)$$

which transform as

$$A^{\mu} \to U A^{\mu} U^{\dagger},$$
 (96)

and

$$V^{\mu} \to U V^{\mu} U^{\dagger} - \partial^{\mu} U U^{\dagger}, \tag{97}$$

under  $SU(3)_L \times SU(3)_R$ . The covariant derivative on baryons is defined by

$$D^{\mu}B = \partial^{\mu}B + [V^{\mu}, B], \qquad (98)$$

which transforms as

$$D^{\mu}B \to U D^{\mu}B U^{\dagger}. \tag{99}$$

The most general baryon Lagrangian to order p is

$$\mathcal{L} = \operatorname{tr} \overline{B} (i \!\!\!\!/ D - m_B) B + D \operatorname{tr} \overline{B} \gamma^{\mu} \gamma_5 \{A_{\mu}, B\} + F \operatorname{tr} \overline{B} \gamma^{\mu} \gamma_5 [A_{\mu}, B] + \mathcal{L}_{\xi}, \quad (100)$$

where  $\mathcal{L}_{\xi}$  is the purely meson Lagrangian with  $\Sigma = \xi^2$ ,  $m_B$  is the baryon mass, and F and D are the usual axial vector coupling constants, with  $g_A = F + D$ .

The presence of the dimensionful parameter  $m_B$  in the Lagrangian ruins the power counting arguments necessary for a sensible effective field theory. Loop graphs in baryon chiral perturbation theory will produce corrections of order  $m_B/\Lambda_\chi \sim 1$ , so the entire chiral expansion breaks down. There is an alternative formulation of baryon chiral perturbation theory that avoids this problem. The idea is to expand the Lagrangian about nearly on-shell baryons, so that one has a Lagrangian that can be expanded in powers of  $1/m_B$ , and has no term of order  $m_B$ . The method used is similar to that used for heavy quark fields in HQET. Instead of using the Dirac baryon field B, one uses a velocity-dependent baryon field  $B_v$ , which is related to the original baryon field B by

$$B_v(x) = \frac{1+\psi}{2} B(x) e^{im_B v \cdot x},$$
 (101)

where v is the velocity of the baryon. In the baryon rest frame, v = (1, 0, 0, 0), and

$$B_v(x) = \frac{1+\gamma^0}{2} B(x) e^{im_B t}, \qquad (102)$$

which corresponds to keeping only the particle part of the spinor, and subtracting the baryon mass  $m_B$  from all energies. In terms of the field  $B_v$ , the chiral Lagrangian is

$$\mathcal{L}_{v} = \operatorname{tr} \overline{B} (iv \cdot D) B + D \operatorname{tr} \overline{B} \gamma^{\mu} \gamma_{5} \{A_{\mu}, B\} + F \operatorname{tr} \overline{B} \gamma^{\mu} \gamma_{5} [A_{\mu}, B] + \mathcal{O} \left(\frac{1}{m_{B}}\right) + \mathcal{L}_{\xi}.$$
(103)

The baryon mass term is no longer present, and the baryon Lagrangian now has an expansion in powers of  $1/m_B$ . Note that the baryon chiral Lagrangian starts at order p, whereas the meson Lagrangian starts at order  $p^2$ .

A similar procedure can be applied to other matter fields, not just to baryons, provided one can factor the common mass (such as  $m_B$ ) out of the Feynman graphs. For baryon chiral perturbation theory, this is possible because baryon number is conserved, so one can remove a common mass  $m_B$  from all baryons. A similar method also works for hadrons containing a heavy quark, such as the B and  $B^*$  mesons, because b-quark number is conserved by the strong interactions, and the

B and  $B^*$  are degenerate in the heavy quark limit. It cannot be used for processes such as  $\rho \to \pi\pi$ , because the  $\rho$  mass  $m_{\rho}$  turns into the pion energy in the final state.

The velocity-dependent Lagrangian  $\mathcal{L}_v$  has no dimensionful coefficients in the numerator. This implies that the power counting arguments of an effective field theory are valid. One has two expansion parameters,  $1/m_B$  and  $1/\Lambda_{\chi}$ . The power counting rule eq. (66) is now

$$D = 1 + 2L + \sum_{k} m_k (k - 2) + \sum_{k} n_k (k - 1), \qquad (104)$$

where  $m_k$  is the number of vertices from the  $p^k$  terms in the meson Lagrangian, and  $n_k$  is the number of vertices from the  $p^k$  terms in the baryon Lagrangian. The proof of this result is similar to eq. (66), and will be omitted. The difference between the meson and baryon terms arises because the meson propagator is  $1/k^2$ , whereas the baryon propagator is  $1/k \cdot v$ .

The naive dimensional analysis estimate eq. (74) is now

$$f^2 \Lambda_{\chi}^2 \left(\frac{\pi}{f}\right)^n \left(\frac{\partial}{\Lambda_{\chi}}\right)^m \left(\frac{B}{f\sqrt{\Lambda_{\chi}}}\right)^r \tag{105}$$

For example, the kinetic term  $\overline{B}(iv \cdot D) B$  has a coefficient of order

$$f^2 \Lambda_{\chi}^2 \left(\frac{\partial}{\Lambda_{\chi}}\right)^1 \left(\frac{B}{f\sqrt{\Lambda_{\chi}}}\right)^2 \sim 1,$$

and the four-baryon term  $\overline{B}B$   $\overline{B}B$  has a coefficient of order

$$f^2 \Lambda_\chi^2 \left(\frac{B}{f\sqrt{\Lambda_\chi}}\right)^4 \sim \frac{1}{f^2}.$$
 (106)

Similar power counting arguments hold for all strongly interacting gauge theories. For example, in tests for quark and lepton substructure, one uses the operator

$$\frac{4\pi}{\Lambda_{ELP}^2} \; \overline{q} q \; \overline{q} q,$$

and places limits on  $\Lambda_{ELP}$ . A quark field has the same power counting rules as a baryon field in baryon chiral perturbation theory. Comparing with eq. (106), we see that

$$\Lambda_{ELP} = \Lambda/\sqrt{4\pi}$$

where  $\Lambda$  is the scale of the composite interactions defined by analogy with the chiral scale  $\Lambda_{\chi}$ : i.e. scattering amplitudes vary on a momentum scale  $\Lambda$ .

A simple application of the baryon chiral Lagrangian is the computation of  $\pi - N$  scattering amplitude at threshold, to order p. From eq. (104), the only graphs which contribute are tree graphs which involve terms from the meson Lagrangian at order  $p^2$ , and the baryon Lagrangian at order p. The two diagrams which contribute are shown in fig. 16. The pion-nucleon vertex in fig. 16(a) vanishes at threshold, since it is proportional to p. The two- $\pi$  nucleon vertex in fig. 16(b) is



FIGURE 16:

Contributions to  $\pi N$  scattering at order p.

$$\frac{i}{2f^2}\overline{B}\left[\pi,\partial^{\mu}\pi\right]v^{\mu}B.\tag{107}$$

The amplitude can be rewritten using  $\pi = \pi^a T_B^a$ , where  $T_B^a$  are the flavor matrices in the baryon representation. The pions are in the adjoint representation of flavor, so the flavor matrices acting on pions can be written in terms of the structure constants

$$(T_{\pi}^{c})_{ba} = i f_{abc}.$$

Using the commutation relations  $[T_B^a, T_B^b] = i f_{abc} T_B^c$ , and evaluating fig. 16 using the interaction eq. (107) gives the amplitude

$$\mathcal{A} = -\frac{i}{f^2} M_{\pi} T_{\pi} \cdot T_B, \tag{108}$$

where we have used  $E = M_{\pi}$  for the energy of the pion. Changing from the non-relativistic normalization of baryon states to the relativistic normalization (where the states are normalized to 2E) gives the Weinberg-Tomozawa formula for the pion-nucleon scattering amplitude

$$\mathcal{A} = -\frac{2i}{f^2} M_B M_\pi \left( T_\pi \cdot T_B \right). \tag{109}$$

 $T_{\pi} \cdot T_B = 1/2 \left[ (T_{\pi} + T_B)^2 - T_{\pi}^2 - T_B^2 \right] = 1/2 \left[ I(I+1) - 2 - 3/4 \right]$ , so that  $T_{\pi} \cdot T_B$  is -1 in the isospin-1/2 channel and 1/2 in the isospin-3/2 channel.

### 1. Non-Analytic Terms

The chiral Lagrangian for matter fields can be used to compute loop corrections. The matter field Lagrangian has an expansion in powers of p, whereas the Goldstone boson Lagrangian had an expansion in powers of  $p^2$ . Consequently, loop integrals for matter field interactions can have either even or odd dimension. The even dimensional integrals have the same structure as for the mesons, and lead to non-analytic terms of the form  $(M^{2r}/16\pi^2f^2)\log M^2/\mu^2$ , where M is a  $\pi$ , K or  $\eta$  mass, and r is an integer. The  $\mu$  dependence is cancelled by a corresponding  $\mu$  dependence in a higher order term in the Lagrangian. The odd dimensional integrals lead to non-analytic terms of the form  $(M^{2r+1}/16\pi f^2)$ , where r is an integer. These odd-dimensional terms do not have a multiplying logarithm, since the  $\mu$  dependence cannot be absorbed by a higher dimension operator in the effective Lagrangian. The operator would have to have the form  $M^{2r+1}$  which is proportional to  $m_q^{r+1/2}$ , where  $m_q$  is the quark mass. Such an operator cannot exist in the Lagrangian, since it contains a square-root of the quark mass matrix. Also note that the odd-dimensional integrals have one less power of  $\pi$  in the denominator.

## 12. Chiral Perturbation Theory for Hadrons Containing a Heavy Quark

Chiral perturbation theory can also be applied to hadrons containing a heavy quark. The hadrons are treated as matter fields, and one writes down the most general possible Lagrangian consistent with the chiral symmetries, as for the spin-1/2 baryons. In additional, one can constrain some of the terms in the Lagrangian using heavy quark symmetry. As a simple example, consider the interaction of the pseudoscalar and vector mesons B and  $B^*$  (or D and  $D^*$ ) with pions. These mesons can be treated using the velocity dependent formulation, since b-quark number is conserved by the strong interactions, and the B and  $B^*$  are degenerate in the heavy quark limit. It is conventional to combine B and  $B^*$  into a single field H defined by

$$H = \frac{1+\rlap/v}{2} \left[ B_{\mu}^* \gamma^{\mu} - B \gamma_5 \right],$$

where B and  $B^*$  are column vectors which contain the states  $b\overline{u}$ ,  $b\overline{d}$ , and  $b\overline{s}$ . The transformation law for H under heavy quark spin symmetry transformation  $S_Q$  and  $SU(3)_V$  flavor symmetry transformation U is

$$H \to S_Q H U^{\dagger}$$
.

The most general Lagrangian consistent with these symmetries to order p is

$$\mathcal{L} = \operatorname{tr} \overline{H} \left( iv \cdot D \right) H + g \operatorname{tr} \overline{H} H \gamma^{\mu} \gamma_5 A_{\mu}, \tag{110}$$

where

$$D^{\mu}H = \partial^{\mu}H - HV^{\mu}. \tag{111}$$

There is only a single coupling constant g which appears to this order, so the  $BB^*\pi$  and  $B^*B^*\pi$  couplings are related to each other by the heavy quark spin symmetry. The other possible interaction term,

$$\operatorname{tr} \overline{H} \gamma^{\mu} \gamma_5 H A_{\mu}$$

is forbidden by heavy quark spin symmetry, and is suppressed by one power of  $1/m_Q$ . This term splits the  $BB^*\pi$  and  $B^*B^*\pi$  couplings at order  $1/m_Q$ .

The chiral Lagrangian eq. (110) can be used to compute corrections to various quantites for heavy hadrons. For example, one can show that

$$\frac{f_{B_s}}{f_B} = 1 - \frac{5}{6} \left( 1 + 3g^2 \right) \frac{M_K^2}{16\pi^2 f^2} \log \frac{M_K^2}{\mu^2},\tag{112}$$

and

$$\frac{B_{B_s}}{B_B} = 1 - \frac{2}{3} \left( 1 - 3g^2 \right) \frac{M_K^2}{16\pi^2 f^2} \log \frac{M_K^2}{\mu^2},\tag{113}$$

where  $f_B$  and  $B_B$  are the decay constant for B decay and the bag constant for  $B^0 - \overline{B}^0$  mixing respectively. Further applications can be found in the literature.

#### 13. Acknowledgements

I would like to thank C. Glenn Boyd and Richard F. Lebed for helpful comments on the manuscript. This work was supported in part by a Department of Energy grant DOE-FG03-90ER40546, and by a Presidential Young Investigator award from the National Science Foundation, PHY-8958081.

#### 14. References

Here are a few references which might be useful for students interested in learning more about the subject.

- 1. These lectures rely heavily on:
  - H. Georgi, Weak Interactions and Modern Particle Theory, (Benjamin/Cummings, 1984).
- 2. The Appelquist-Carazzone theorem:
  - T. Appelquist and J. Carazzone, Phys. Rev. **D11** (1975) 2856.
- 3. Some references to effective field theories:
  - E. Witten, Nucl. Phys. **B122** (1977) 109;
  - S. Weinberg, *Phys. Lett.* **91B** (1980) 51;
  - L.J. Hall, Nucl. Phys. **B178** (1981) 75.
- 4. Weak Interactions in the six-quark model:
  - A. Vainshtein, V. Zakharov, and M. Shifman, JETP Lett. 22 (1975) 55;
  - M. Shifman, A. Vainshtein, and V. Zakharov, Nucl. Phys. B120 (1977) 316;
  - F.J. Gilman and M.B. Wise, Phys. Rev., **D20** (1979) 2392, Phys. Rev. **D27** (1983) 1128.
- 5. Non-local effective actions:
  - V. Bhansali and H. Georgi, [hep-ph/9205242].
- 6. Simplifying the effective Lagrangian using equations of motion:
  - H.D. Politzer, Nucl. Phys. **B172** (1980) 349;
  - H. Georgi, Nucl. Phys., **B361** (1991) 339.
- 7. The CCWZ formalism:
  - S. Coleman, J. Wess and B. Zumino, *Phys. Rev.*, **177** (1969) 2239;
  - C. Callan, S. Coleman, J. Wess and B. Zumino, Phys. Rev., 177 (1969) 2247.
- 8. A summary of many of the ideas on chiral perturbation theory developed by Weinberg:
  - S. Weinberg, *Physica* **A96** (1979) 327.
- 9. Naive dimensional analysis:
  - A. Manohar and H. Georgi, *Nucl. Phys.*, **B234** (1984) 189.
- 10. The existence of non-analytic terms in the chiral expansion:

- L.-F. Li and H. Pagels, *Phys. Rev.* **D5** (1972) 1509.
- 11. The meson Lagrangian to order  $p^4$ :
  - J. Gasser and H. Leutwyler, *Nucl. Phys.* **B250** (1985) 465, *Ann. Phys.* **158** (1984) 142.
- 12. Quark Masses:
  - S. Weinberg, Trans. N.Y. Acad. Sci., 38 (1977) 185;
  - J. Gasser and H. Leutwyler, Phys. Rept. 87 (1982) 77;
  - D.B. Kaplan and A.V. Manohar, *Phys. Rev. Lett.*, **56** (1986) 2004.
- 13. Baryon Chiral Perturbation Theory:
  - P. Langacker and H. Pagels, *Phys. Rev.* **D10** (1974) 2904;
  - J. Bijnens, H. Sonoda, and M.B. Wise, Nucl. Phys., **B261** (1985) 185;
  - E. Jenkins and A. Manohar, Phys. Lett., **B255** (1991) 558, Phys. Lett. **B259** (1991) 353.
- 14. A good reference to recent developments in chiral perturbation theory is: Effective Field Theories of the Standard Model, edited by Ulf Meißner, (World Scientific, Singapore, 1992).
- 15. Chiral perturbation theory for hadrons containing a heavy quark:
  - M.B. Wise, *Phys. Rev.*, **D45** (1992) 2188;
  - G. Burdman and J. Donoghue, *Phys. Lett.*, **B280** (1992) 287;
  - T.M. Yan et al., Phys. Rev. **D46** (1992) 1148.
- 16. Some applications of heavy hadron chiral perturbation theory:
  - B. Grinstein et al., Nucl. Phys., **B380** (1992) 376.