

Limits on Pseudoscalar Bosons From Rare Z Decays at LEP

Gautam Rupak¹ and Elizabeth H. Simmons²

Department of Physics
Boston University
590 Commonwealth Avenue
Boston, MA 02215

Current LEP data on rare Z decays constrain nonminimal technicolor models that contain light neutral pseudo-Nambu-Goldstone bosons (P^a). We discuss the production and decay of such particles, and show how LEP data on $\gamma\gamma\gamma$, $\gamma + \cancel{E}$ and γ +hadrons constrain the size of the technicolor gauge group and the strength of the $Z\gamma P^a$ coupling. The limits are then applied to several specific technicolor scenarios.

¹ E-mail: grupak@buphy.bu.edu. Current address: Physics Department, University of Washington, Seattle WA 98195

² E-mail: simmons@bu.edu

1. Introduction

Data from experiments at the Z pole provide valuable information about models of electroweak symmetry breaking. In particular, LEP now probes rare Z decays with branching ratios at the $10^{-5} - 10^{-6}$ level. This allows the possibility of detecting non-standard particles that couple very weakly to the Z .

Many non-minimal technicolor models include electrically neutral pseudo-Nambu-Goldstone bosons that couple anomalously to the photon and Z . These non-standard pseudoscalar particles (P^a) can be produced at LEP through the process $Z \rightarrow \gamma P^a$ [1]. If the pseudoscalar's mass is less than about 65 GeV, the branching fraction can be of order 10^{-5} . A dramatic feature of these rare Z decays is the fact that the photon energy is uniquely fixed by the scalar's mass. Previous investigations [2][3] of the production and decay modes of these neutral pseudoscalars have shown that all decays yield distinctive signatures for which the LEP experiments can search. Among the most interesting are events with three final state photons, because neither composite nor supersymmetric models should yield a visible signal in this channel [2].

This paper evaluates the limits that LEP data on rare Z decays [4][5][6][7] place on non-minimal technicolor models. We begin by discussing the rate of P^a production and the available decay modes. Next, we explore the kinematics of the final states for which experiments can search. We study the limits on each final state and express them in terms of bounds on the size of the technicolor gauge group and the strength of the $Z\gamma P^a$ coupling. Finally, we apply our bounds to several specific technicolor scenarios.

2. Production and Decay of P^a

At $\sqrt{s} = M_Z$, the primary³ production mode for a neutral pseudo-Nambu-Goldstone boson (PNGB) of mass less than M_Z is the two-body process $Z \rightarrow \gamma P^a$. For technifermions in the fundamental representation of technicolor, a PNGB couples to a pair of gauge bosons G_1, G_2 with charges g_1, g_2 , momenta k_1, k_2 and polarizations ϵ_1, ϵ_2 just as a pion couples to a pair of photons [8]:

$$N_{TC} \mathcal{A}_{G_1 G_2} \frac{g_1 g_2}{2\pi^2 f} \epsilon_{\mu\nu\lambda\sigma} k_1^\mu k_2^\nu \epsilon_1^\lambda \epsilon_2^\sigma. \quad (2.1)$$

Here $\mathcal{A}_{G_1 G_2}$ is the anomaly factor for the axial current T^a associated with P^a

$$4\mathcal{A}_{G_1 G_2} = \text{Tr} [T^a (T^1 T^2 + T^2 T^1)_L] + \text{Tr} [T^a (T^1 T^2 + T^2 T^1)_R] \quad (2.2)$$

³ The sub-dominant processes $Z \rightarrow Z^* P^a \rightarrow f \bar{f} P^a$ and $Z \rightarrow b \bar{b} \rightarrow b \bar{b} P^a$ are discussed in [2][3].

T^1 and T^2 are the generators associated with the gauge bosons, L and R refer to left- and right-handed technifermions, and f is the PNGB decay constant. In particular, the anomaly factor relevant for $Z \rightarrow \gamma P^a$ is

$$\mathcal{A}_{Z\gamma} = \frac{1}{2} \text{Tr} [T^a (T_{3L} + T_{3R} - 2Q \sin^2 \theta_W) Q]. \quad (2.3)$$

so that if right handed technifermions are weak singlets, a PNGB with custodial isospin 0 (1,2) has $\mathcal{A}_{\gamma Z}$ proportional to $\sin^2 \theta_W$ or $1 - 2 \sin^2 \theta_W$ ($1 - 4 \sin^2 \theta_W$, $1 - 2 \sin^2 \theta_W$) [1].

The Z -boson decays to γP^a with width [1]

$$\Gamma_{Z \rightarrow \gamma P^a} = 2.3 \times 10^{-5} \text{GeV} \left(\frac{123}{f} \right)^2 (N_{TC} \mathcal{A}_{Z\gamma})^2 \left(\frac{M_Z^2 - M_P^2}{M_Z^2} \right)^3 \quad (2.4)$$

where M_Z and M_P are the Z and scalar masses, It is reasonable to expect a branching ratio of order 10^{-5} , which is large enough to be visible in current LEP experiments.

Once produced, the PNGB has many possible decay paths [2]:

- In models where P^a only decays to electroweak gauge bosons, the dominant mode is a two-photon decay.
- Another possibility is that the PNGB mainly decays into particles in an invisible sector. In this case, the event contains a single hard photon and missing energy.
- If P^a gets its mass from effective four-fermion couplings due to extended technicolor interactions, then it could decay to a fermion/anti-fermion pair via two-technifermion/two-fermion couplings. In many models, the coupling between P^a and the fermions is proportional to the fermion mass [9].
- If some technifermions are colored, a color-neutral PNGB can decay to a pair of gluons through a triangle diagram with internal technifermions.
- Any PNGB produced by the process $Z \rightarrow \gamma P^a$ can decay through a photon and off-shell Z . This three-body mode is significant only when no two-body decay paths are open [2]. For this reason, and because there is no data suggestive of this decay path [10], we do not consider this mode further.

As we examine the LEP data for signs that PNGBs are being produced at the Z pole, we will study the final states that correspond to each of the two-body decay modes. In this way, we will cover a range of scenarios for the dominant decay modes of the PNGB.

3. Final State Kinematics

To search the data for evidence of a light PNGB, we must determine how the experimental cuts would affect the size of the signal. Hence, we need to find the energies and directions of the various final state particles. We can divide the decay process into two steps: the two-body decay $Z \rightarrow P^a \gamma$ and the subsequent decay of P^a .

However P^a decays, the final state at LEP always contains one photon of energy

$$E_\gamma = \frac{M_Z^2 - M_P^2}{2M_Z}. \quad (3.1)$$

For example, if M_P is less than 65 GeV then E_γ always exceeds 20 GeV. If the P^a decays invisibly, no further kinematic information is required.

If the P^a decays to pairs of photons, gluons, or fermions, we will need the energies and directions of the decay products. We will consider $P^a \rightarrow b\bar{b}$ explicitly. The results may be applied to other final states by substituting the appropriate mass for m_b in the final formulae.

Starting in the P^a rest frame, where the b-quarks are produced back-to-back, the four-momenta for the b and \bar{b} quarks are, respectively,

$$\begin{aligned} \mathcal{P}_b &= \left(\frac{1}{2}M_P, p_2 \cos \theta, p_2 \sin \theta \cos \omega, p_2 \sin \theta \sin \omega \right) \\ \mathcal{P}_{\bar{b}} &= \left(\frac{1}{2}M_P, -p_2 \cos \theta, -p_2 \sin \theta \cos \omega, -p_2 \sin \theta \sin \omega \right), \end{aligned} \quad (3.2)$$

where

$$p_2 = \sqrt{\frac{1}{4}M_P^2 - M_b^2}, \quad (3.3)$$

while θ and ω are defined such that if the P^a boost is in the $(1, 0, 0)$ direction, the b-quark moves along $(\cos \theta, \sin \theta \cos \omega, \sin \theta \sin \omega)$.

Boosting to the lab frame with the beamline in the \hat{x} direction and the P^a three-momentum pointing along $(\cos \alpha, \sin \alpha \cos \beta, \sin \alpha \sin \beta)$, we get:

$$\begin{aligned} E_b &= \frac{M_Z}{4} \left[(1 + \sqrt{(1-y)} \cos \theta) + x(1 - \sqrt{(1-y)} \cos \theta) \right] \\ E_{\bar{b}} &= \frac{M_Z}{4} \left[(1 - \sqrt{(1-y)} \cos \theta) + x(1 + \sqrt{(1-y)} \cos \theta) \right] \end{aligned} \quad (3.4)$$

where $y = 4M_b^2/M_P^2$ and $x = M_P^2/M_Z^2$.

To apply experimental cuts to our signal, we will need the direction cosines of the particle momenta and the angles of separation between the various particles. The direction cosine between the beamline and the b-quark is

$$\cos \mathcal{X}_2 = \frac{[(1 + \sqrt{(1-y)} \cos \theta) - x(1 - \sqrt{(1-y)} \cos \theta)] \cos \alpha - 2\sqrt{x} \sin \theta \cos \omega \sin \alpha}{\sqrt{[(1 + \sqrt{(1-y)} \cos \theta) - x(1 - \sqrt{(1-y)} \cos \theta)]^2 + 4x \sin^2 \theta}} \quad (3.5)$$

The direction cosine $\cos \mathcal{X}_3$ for the \bar{b} -quark is obtained by reversing the sign of each $\cos \theta$ and $\sin \theta$ in equation (3.5). The direction cosine between the photon and the b-quark is

$$\cos \mathcal{X}_{12} = \frac{-[(1 + \sqrt{(1-y)} \cos \theta) - x(1 - \sqrt{(1-y)} \cos \theta)]}{\sqrt{[(1 + \sqrt{(1-y)} \cos \theta) - x(1 - \sqrt{(1-y)} \cos \theta)]^2 + 4x \sin^2 \theta}} \quad (3.6)$$

The direction cosine $\cos \mathcal{X}_{13}$ between the photon and the anti-b-quark follows by sending $\cos \theta \rightarrow -\cos \theta$ in equation (3.6). The angle between the quark and anti-quark is

$$\mathcal{X}_{23} = 2\pi - (\mathcal{X}_{12} + \mathcal{X}_{13}) \quad (3.7)$$

since the event is planar.

4. $Z \rightarrow \gamma P^a \rightarrow \gamma\gamma\gamma$

The three photon events should yield a distinctive signal, including a hard photon whose energy is fixed by M_P . We used a Monte Carlo integration over θ , α and ω to calculate the effects of the DELPHI experimental cuts [4] on the signal:

- The energy of each photon is greater than 10 GeV. This eliminates the signal for P^a heavier than 80 GeV.
- All three photons in a given event should have polar angles between 20° and 160° ; two of the three should lie in the restricted range $42^\circ < \theta < 138^\circ$. This uniformly removes about 20% of the signal.
- The most energetic photon should carry energy greater than 20 GeV. This has no effect on the number of signal events.
- The most energetic photon should have polar angle between 40° and 140° . Like the second cut, this one removes 20% of the signal.
- The angular separations between the least energetic photon and each of the other two should be greater than 20° . This cut mainly affects light P^a

which are produced with large momenta and therefore decay into two photons with small angular separation.

In addition, the DELPHI experiment [4] required the absence of vertex detector tracks pointing to the clusters in the electromagnetic calorimeter (‘photons’) and the general absence of energetic tracks coming from the beam-crossing point.

Depending on the PNGB mass, between 40% and 75 % of the signal survives the cuts on the photons, as shown in fig. 1.

The size of the expected signal may now be compared with the experimental upper limit [4] on the branching ratio: $\text{B.R.}(Z \rightarrow \gamma\gamma\gamma) < 1.7 \times 10^{-5}$. We set the PNGB decay constant to $f = 123$ GeV, and used (2.4) to find the maximum value of $[N_{TC}\mathcal{A}_{Z\gamma}]$ as a function of M_P , as shown in fig. 2. The limit is of order 2-3 for masses below about 60 GeV, and weakens with increasing mass. The lowest mass for which the bounds apply is set by the angular separation cut; the highest mass, by the 10 GeV photon energy cut.

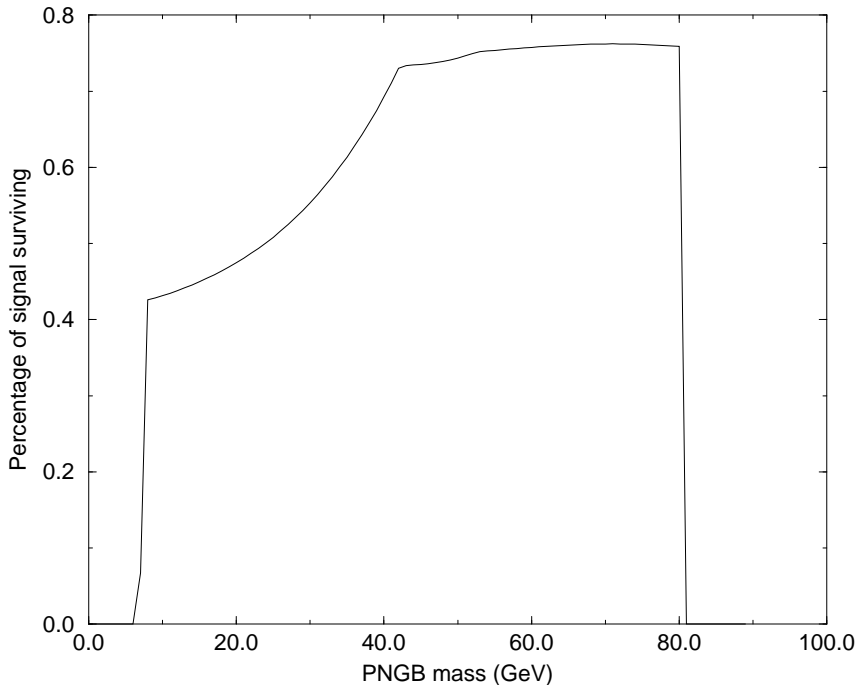


Fig. 1. Percentage of $Z \rightarrow \gamma P^a \rightarrow \gamma\gamma\gamma$ signal surviving cuts used by the DELPHI experiment, as a function of PNGB mass. The left boundary comes from the angular separation cut; the shape at low mass and the right-hand boundary, from the 10 GeV photon energy cut.

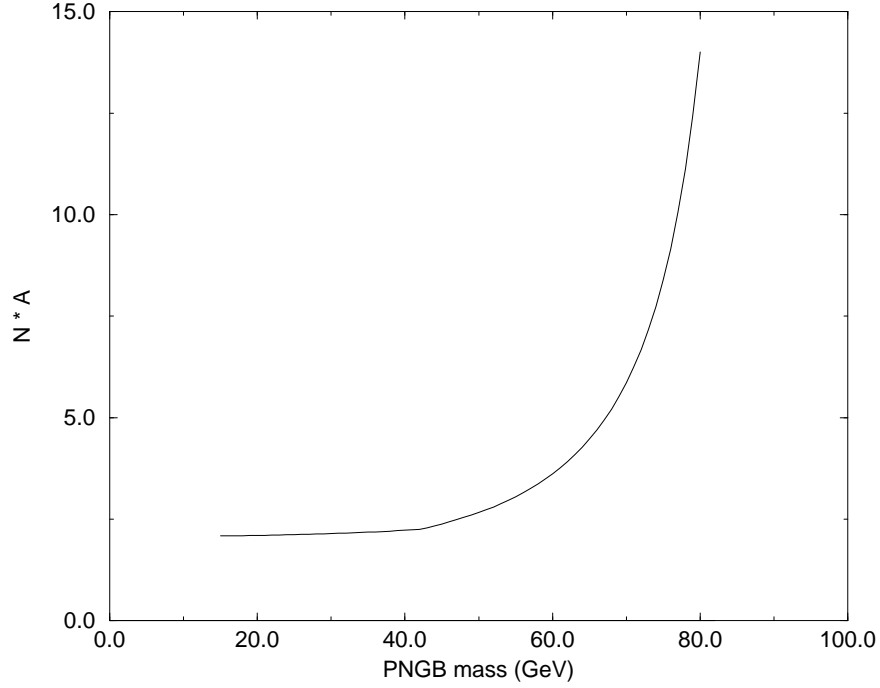


Fig. 2. Upper bound (at 95% c.l.) on $N_{TC}\mathcal{A}_{Z\gamma}$ as a function of P^a mass in models where P^a decays dominantly to photons and $f = 123$ GeV. Derived from eq. (2.5) and DELPHI data on $Z \rightarrow \gamma\gamma\gamma$.

5. $Z \rightarrow \gamma P^a \rightarrow \gamma + \cancel{E}$

If the scalar's dominant decay is invisible, only the photon from the Z decay will be directly observable. The experimental candidate events are characterized by one energetic photon in an otherwise empty detector: no tracks, muon hits, or other energy deposits (except as consistent with noise). To suppress background to new physics, cuts are also placed on the single photon. To assess the effects of these on the signal, we performed a Monte Carlo integration over the variable θ , imposing the following conditions [5] used by the L3 Collaboration:

- The energy of the photon should be greater than 15 GeV. This eliminates the signal for PNGB's heavier than 75 GeV.
- The photon must have a polar angle between 20° and 160° (excluding the regions $34.5^\circ - 44.5^\circ$ and $135.5^\circ - 145.5^\circ$). Since the Z decay to scalar plus photon is isotropic, this cut uniformly reduces the signal by approximately one third.

The L3 paper [5] plots the number of events as a function of photon energy, using energy bins 2 GeV wide. No bin shows an excess of more than one event over expected

standard model backgrounds from $\nu\bar{\nu}\gamma$, $e^+e^-\gamma$ and $\gamma\gamma\gamma$ final states. Assuming $f = 123$ GeV and applying Poisson statistics, we find at 95% *c.l.* that $[N_{TC}\mathcal{A}_{Z\gamma}] \lesssim 1.5$ for $40 < M_P < 70$ GeV. The precise limit as a function of M_P is shown in Figure 3.

We performed a similar analysis based on the OPAL data [6]. In this experiment, single-photon events were selected if the photon carried energy above 1.75 GeV and restricted to the polar region $|\cos\alpha| < 0.7$. OPAL reports [6] an upper bound (at 95% *c.l.*) of 4.3×10^{-6} on the branching ratio for radiative decay of the Z to an invisibly-decaying scalar particle X with mass less than 64 GeV, and an upper bound of 1.4×10^{-5} for a mass less than 84 GeV. This sets the approximate limit $[N_{TC}\mathcal{A}_{Z\gamma}] < 1$ for PNGB masses less than 40 GeV. As shown in fig. 3, the bounds from the OPAL data are weaker than those from L3 for values of M_P accessible to both experiments.

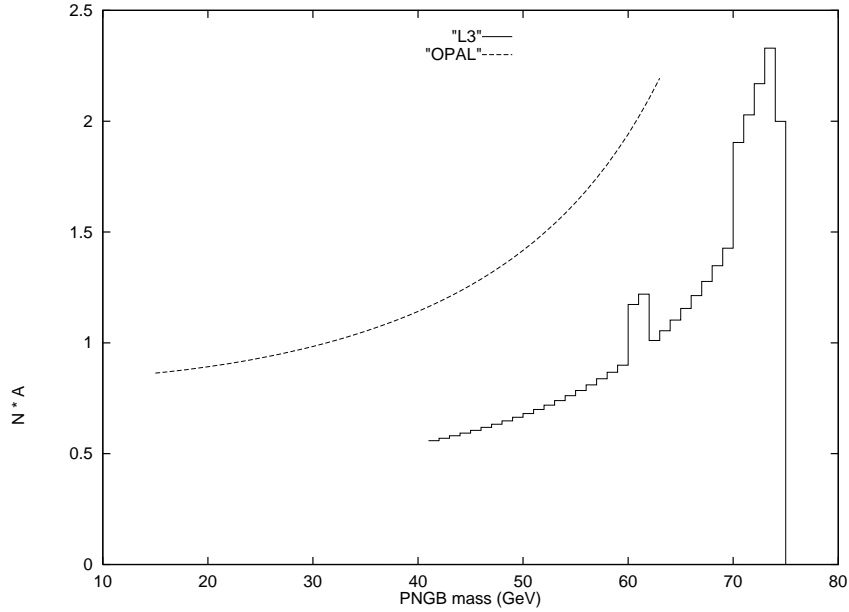


Figure 3. Upper bound (at 95% *c.l.*) on $N_{TC}\mathcal{A}_{Z\gamma}$ as a function. of PNGB mass in models where PNGB decays invisibly and $f = 123$ GeV. Derived from eq. (2.5) and L3 and OPAL data on $Z \rightarrow \gamma + \cancel{E}$.

6. $Z \rightarrow \gamma P^a \rightarrow \gamma$ jet jet

If P^a can decay into gluons, this mode dominates. Otherwise, if the PNGB couples directly to ordinary fermions in proportion to the fermion masses, then $P^a \rightarrow b\bar{b}$ is expected to be the most important mode, with decays to $c\bar{c}$ and $\tau^+\tau^-$ taking over for $M_P < 2m_b$. In either case, the L3 data on isolated hard photons in hadronic Z decays [7], can be

used to search for P^a . We explicitly discuss the case in which fermionic decays of P^a predominate. The limits on models in which $P^a \rightarrow gg$ dominates are nearly identical since no flavor tagging is employed in the selection cuts and since the jet-jet angular separation cut essentially eliminates most P^a lighter than $2m_b$.

Following the L3 experimental analysis [7], we applied the following cuts to our signal:

- The photon energy is greater than 5 GeV. This suppresses the signal for P^a heavier than 85 GeV.
- The photon should lie between polar angle 45° and 135° . This uniformly reduces the signal strength by about 30%.
- The hadronic jets should lie in the region $5^\circ < \theta < 175^\circ$. This reduces the signal by another few percent.
- The jets should be separated by at least 20° from one another and from the photon. The main effect is to suppress the signal for low scalar masses.

About 70% of the signal survives these cuts for P^a masses between 8 and 85 GeV.

The L3 collaboration [7] reports a limit on radiative Z decay to a hadronically decaying narrow resonance, Y , that may be approximately written as

$$\sigma(e^+e^- \rightarrow Z \rightarrow \gamma Y) \cdot \text{B.R.}(Y \rightarrow \text{hadrons}) \lesssim 5 \text{ pb}, \quad \text{for } M_Y \lesssim 85 \text{ GeV}. \quad (6.1)$$

Comparison with our expected signal for a hadronically decaying P^a implies $[N_{TC} \mathcal{A}_{Z\gamma}] \leq 5$ for $M_P \lesssim 50$ GeV and $f = 123$ GeV. The bound loosens to $[N_{TC} \mathcal{A}_{Z\gamma}] \leq 10$ for $M_P \approx 60$ GeV and becomes even weaker for heavier P^a because the production rate declines so steeply with increasing M_P .

7. Applications to Technicolor Models

Having reported the bounds that LEP sets on neutral PNGB in the general form of limits on $[N_{TC} \mathcal{A}_{Z\gamma}]$, we now apply them to several technicolor scenarios. This allows us to see what classes of models are most strongly constrained now and which will be probed by more stringent experimental limits on rare Z decays.

The benchmark technicolor model which includes PNGB is one-family technicolor [11]. In this model, the technipion decay constant is $f = v/2 = 123$ GeV, and the neutral PNGB can be described in terms of technifermion quantum numbers as

$$P^1 \sim (\bar{Q}\gamma_5 Q - 3\bar{L}\gamma_5 L), \quad P^3 \sim (\bar{Q}\gamma_5\tau_3 Q - 3\bar{L}\gamma_5\tau_3 L) \quad (7.1)$$

where the superscript on P indicates the dimension of the custodial isospin representation. These can decay to two jets either through direct ETC couplings to quarks or through the coupling of gluons to the techniquarks. The corresponding anomaly factors are

$$\mathcal{A}_{Z\gamma}^1 = \frac{1}{3\sqrt{3}}s_W^2 \approx 0.044 , \quad \mathcal{A}_{Z\gamma}^3 = \frac{1}{\sqrt{3}}(\frac{1}{4} - s_W^2) \approx 0.012 . \quad (7.2)$$

Note that, as mentioned in section 2, the state with $I=1$ has an anomaly factor suppressed by $(\frac{1}{4} - s_W^2)$. Both anomaly factors are so small that the LEP limits on radiative hadronic Z decays set no useful bounds on one-family technicolor.

Since $\Gamma(Z \rightarrow \gamma P)$ goes as $(N_{TC}\mathcal{A}_{Z\gamma}/f)^2$, models more likely to be probed by the LEP data will need to have smaller f or larger $\mathcal{A}_{Z\gamma}$ than one-family technicolor. Several models with small technipion decay constants have recently been proposed; we consider these first.

In ref. [12], the authors introduce one-family technicolor models in which the QCD interactions combine with near-critical ETC interactions to enhance the techniquark masses relative to those of the technileptons. The main attraction of such models is that non-degenerate technifermions can potentially lead to a small value of the electroweak radiative correction parameter, S [13]. The side-effect of interest here is that the technipions composed of technineutrinos and technileptons can be relatively light – with masses as low as 50-100 GeV – and have small decay constants (of order 40 GeV). Due the splitting between the techniquarks and technileptons, the model has a smaller chiral flavor symmetry than one-family technicolor, and the neutral PNGB are

$$P_Q^3 \sim \bar{Q}\gamma_5\tau^3Q , \quad P_L^3 \sim \bar{L}\gamma_5\tau^3L , \quad P^1 \sim \bar{Q}\gamma_5Q - 3\bar{L}\gamma_5L . \quad (7.3)$$

The NGB that is eaten by the Z is largely composed of techniquarks ($f_Q \gg f_L$) and the remaining PNGB mass eigenstates are approximately (in the limit of large isospin breaking)

$$P_N \sim \bar{N}\gamma_5N , \quad P_E \sim \bar{E}\gamma_5E . \quad (7.4)$$

The lighter of these, P_N , has $\mathcal{A}_{Z\gamma} = 0$ since the technineutrino carries no electric charge. The heavier P_E can still be light enough to be produced at LEP. Although P_E has an $I = 0$ component, the terms in its anomaly factor proportional to $-2s_W^2$ and to $1 - 2s_W^2$ have identical coefficients, so the full anomaly factor is

$$\mathcal{A}_{Z\gamma}^E = \frac{1}{\sqrt{2}}(\frac{1}{4} - s_W^2) . \quad (7.5)$$

Even the reduced f_L in this model is not sufficient to overcome this. In consequence, P_E will not be visible at LEP no matter how it decays.

The multiscale TC models introduced in [14] include technifermions in large technicolor representations and can also have light neutral PNGB with small decay constants [14][15][16]. While the lightest PNGB can⁴ have a mass below M_Z , this PNGB, however, is largely composed of the I=1 state $P_L^3 \sim \bar{L}\gamma_5\tau_3 L$ so that although $f_L \sim 30$ GeV, the anomaly factor is suppressed by $(\frac{1}{4} - s_W^2)$. In the most optimistic case, in which the PNGB decays half the time to a pair of photons [17], the model with $N_{TC} = 6$ gives a signal 10 times smaller than the LEP bound. If the decays are primarily hadronic (through ETC interactions), the signal lies even further below the relevant limit. P.

Clearly, small f is not enough: we also need models with large $\mathcal{A}_{Z\gamma}$, e.g., those in which the lightest technifermions belong to larger representations of $SU(2)_W$. Consider, for example, a scenario suggested in [1] in which the left-handed technifermions are a weak isotriplet of techniquarks, Q, with hypercharge y and one of technileptons, L, with hypercharge $-3y$, while the right-handed technifermions are weak singlets. In this case, $f = v/4$ and there are I=0 and I=2 states

$$P^1 \sim (\bar{Q}\gamma_5 Q - 3\bar{L}\gamma_5 L) , \quad P_+^5 \sim (\bar{Q}\gamma_5 T^8 Q + \bar{L}\gamma_5 T^8 L) , \quad (7.6)$$

where $T^8 = \text{diag}(1, -2, 1)$, with sizeable anomaly factors:

$$\mathcal{A}_{Z\gamma}^1 = 6\sqrt{2}s_W^2 y^2 , \quad \mathcal{A}_{Z\gamma}^5 = \frac{1}{\sqrt{3}}(1 - 2s_W^2) . \quad (7.7)$$

No matter what the (model-dependent) dominant decays of these technipions, the LEP data place strong limits on the size of N_{TC} as a function of M_P .

If the PNGB decay invisibly, with $f = v/4$ the experimental limit is (cf. section 5)

$$2N_{TC}\mathcal{A}_{Z\gamma} \leq 1 \quad (2) \quad \text{when} \quad M_P \lesssim 65 \text{ GeV} \quad (75 \text{ GeV}) . \quad (7.8)$$

If the I=2 state is sufficiently light, then (7.8) combined with (7.7) yields

$$N_{TC} \leq 1 \quad (3) \quad \text{when} \quad M_{P_+^5} \lesssim 65 \text{ GeV} \quad (75 \text{ GeV}) . \quad (7.9)$$

so that LEP has excluded all such models with $M_{P_+^5} \lesssim 65$ GeV and allows only $N_{TC} = 2, 3$ if $65 \lesssim M_{P_+^5} \lesssim 75$ GeV. If only the I=0 state is light enough to be produced at LEP, then

⁴ Based on the results of [17] and lowering the scaling factor, κ , to 1.0 [14].

for techniquark hypercharge $y > 1/3$, the limits are equivalent to those shown above. The non-observation of these PNGB therefore implies that either P^1 and P_+^5 are heavy or y is small.

If $\gamma\gamma$ decays dominate, the LEP data tell us (cf. section 4)

$$2N_{TC}\mathcal{A}_{Z\gamma} \leq 2.5 \quad (5) \quad \text{for} \quad M_P \lesssim 50\text{GeV} \quad (70 \text{ GeV}) . \quad (7.10)$$

This excludes models in which P^1 has a mass less than 50 GeV and the techniquark hypercharge exceeds $\frac{1}{2}$. Models in which P_+^5 is light or the techniquark hypercharge is smaller are allowed within the following constraints

$$\begin{aligned} N_{TC} &\leq 4 \quad \text{for} \quad M_{P_+^5} \lesssim 50\text{GeV} \\ N_{TC} &\leq 5 \quad \text{for} \quad M_{P^1} \lesssim 50\text{GeV} \text{ and } y \geq \frac{1}{3} . \end{aligned} \quad (7.11)$$

The extension to heavier PNGB and smaller y follows from (7.7) and (7.10).

Finally, if hadronic decays of P^1 or P_+^5 dominate, the data (6.1) place an upper bound of 5 pb on the quantity $[70\% \cdot \sigma_{tot}^Z \cdot B.R.(Z \rightarrow \gamma P^a)]$ where the B.R. comes from (2.4) and the factor of 70% is the roughly mass-independent acceptance of the cuts. In the range $20 < M_P < 60$ GeV, this quantity is approximately linear in M_P :

$$\frac{1}{4} \left[5.5 + 2.2 \left(1 - \frac{M_P}{20\text{GeV}} \right) \right] \text{pb} \cdot (N_{TC}\mathcal{A}_{Z\gamma})^2 \quad (7.12)$$

where $f = v/4$. Eq. (7.12) does not set a strong lower limit on the mass of P_+^5 ; even if M_{P^5} is as small as 20 GeV, $N_{TC} = 6$ is allowed. On the other hand, for $y = 1$, the P^1 must weigh at least 60 GeV; if $y = \frac{1}{2}$, then $M_{P^1} > 40$ GeV unless $N_{TC} \leq 5$.

8. Summary

LEP data on rare Z decays are beginning to set limits on the presence of the light neutral pseudo Nambu-Goldstone bosons characteristic of non-minimal technicolor models. Not surprisingly, the data most strongly constrains models with a large $Z\gamma P^a$ coupling. Probing multiscale technicolor models which have a smaller $Z\gamma P^a$ coupling but also have small technipion decay constants will be possible with an improvement of order a factor of 10 in the LEP bounds on rare Z decays.

Acknowledgments

The authors thank Bing Zhou for experimental information. We also thank Sekhar Chivukula and Ken Lane for comments on the manuscript. EHS acknowledges the support of an NSF Faculty Early Career Development (CAREER) Award and the hospitality of the Aspen Center for Physics where this work was completed. *This work was supported in part by the National Science Foundation under grant PHY-9501249 and by the U.S. Department of Energy under grant DE-FG02-91ER40676.*

References

- [1] A. Manohar and L. Randall, Phys. Lett. **B246** (1990) 537
- [2] L. Randall and E.H. Simmons, Nucl. Phys. **B380** (1992) 3
- [3] V. Lubicz, Nucl. Phys. **B404** (1993) 559
- [4] DELPHI Collaboration, P. Abreu *et al.*, Phys. Lett. **B327** (1994) 386
- [5] L3 Collaboration, Measurement of Energetic Single-Photon Production at LEP, CERN-PPE/94-216 (1994)
- [6] OPAL Collaboration, Measurement of Single Photon Production in e^+e^- Collisions near the Z^0 Resonance, CERN-PPE/94-105 (1994)
- [7] L3 Collaboration, O. Adriani *et al.*, Phys. Lett. **B292** (1992) 472
- [8] S. Dimopoulos, S. Raby and G.L. Kane, Nucl. Phys. **B182** (1981) 77 ;
J. Ellis *et al.*, Nucl. Phys. **B182** (1981) 529 ;
B. Holdom, Phys. Rev. **D24** (1981) 1441
- [9] S. Dimopoulos and L. Susskind, Nucl. Phys. **B155** (1979) 237 ;
E.Eichten and K. Lane, Phys. Lett. **B90** (1980) 125
- [10] See, e.g., L. Randall and N. Rius, Phys. Lett. **B309** (1993) 365
- [11] E. Farhi and L. Susskind, Phys. Rep. **74** (1981) 277
- [12] T. Appelquist and J. Terning, Phys. Lett. **B315** (1993) 139
- [13] M. Golden and L. Randall, Nucl. Phys. **B361** (1991) 3 ;
M. E. Peskin and T. Takeuchi, Phys. Rev. Lett. **65** (1990) 964 ;
B. Holdom and J. Terning, Phys. Lett. **B247** (1990) 88 ;
W. J. Marciano and J. L. Rosner, Phys. Rev. Lett. **65** (1990) 2963 ;
D. Kennedy and P. Langacker, Phys. Rev. Lett. **65** (1990) 2967; Phys. Rev. **D44** (1991) 1591
- [14] K. Lane and E. Eichten, Phys. Lett. **B222** (1989) 274
- [15] K. Lane and M.V. Ramana, Phys. Rev. **D44** (1991) 2678
- [16] K. Lane, Color-Singlet Technipions at the Tevatron, BUHEP-95-23, hep-ph9507289
- [17] V. Lubicz and P. Santorelli, Production of Neutral Pseudo-Goldstone bosons at LEP II and NLC in multiscale walking technicolor models, BUHEP-95-16, DSF 21/95, hep-ph/9505336