

Effects of Littlest Higgs model in rare D meson decays

Svetlana Fajfer and Sasa Prelovsek

Department of Physics, University of Ljubljana, Jadranska 19, 1000 Ljubljana, Slovenia
and

J. Stefan Institute, Jamova 39, P.O. Box 300, 1001 Ljubljana, Slovenia

ABSTRACT

A tree-level flavor changing neutral current in the up-like quark sector appears in one of the variations of the Littlest Higgs model. We investigate its effects in the $D^+ \rightarrow \ell^+ \ell^-$ and $D^0 \rightarrow \ell^+ \ell^-$ decays, which are the most appropriate candidates for the experimental studies. The tree-level $c \rightarrow u Z$ transition coming from the Littlest Higgs model can significantly modify the dilepton mass distribution for the rate of $D^+ \rightarrow \ell^+ \ell^-$ decay. The sizable effect of this transition can be observed also in the forward-backward asymmetry for the $D^0 \rightarrow \ell^+ \ell^-$ decay.

1 Introduction

The effects of new physics in hadronic phenomena are most likely to be seen in the down-like quark sector. Many new scenarios modify the flavor changing natural currents (FCNC) with respect to Standard model (SM) framework. This might lead to observable effects in the processes which do not appear at the tree-level within SM like $b \rightarrow s, b \rightarrow d, s \rightarrow d, bs \rightarrow bs, bd \rightarrow bd$ and $sd \rightarrow sd$ transitions. However, the effects of new physics are not expected to be so significant in the up-like quark sector. Namely, in the charm meson processes, where $c \rightarrow u$ and $cu \rightarrow cu$ transitions might occur, the short distance dynamics is overshadowed by the long distance contributions [1] – [10].

On the experimental side there are many studies of rare charm meson decays. The first observed rare D meson decay was the radiative weak decay $D \rightarrow \gamma$. Its rate $BR(D \rightarrow \gamma) = 2.6^{+0.7}_{-0.6} \cdot 10^{-5}$ has been measured by Belle collaboration [11] and hopefully other radiative weak charm decays will be observed soon [12]. The hadronic decays, in which the $c \rightarrow u$ transition occur, are interesting for the searches of new physics. The $c \rightarrow u$ decay rate is strongly GIM suppressed at the leading order in the SM, while the QCD effects enhance it up to the order of 10^{-8} [13]. The minimal super-symmetric standard model (MSSM) can increase this rate by a factor of 100 [14]. On the other hand, the long distance contributions in the $D \rightarrow V$ decays (V is a light vector meson), in which $c \rightarrow u$ might occur, give the branching ratios of the order $Br \sim 10^{-6}$ [1, 7]. The smallness of the $c \rightarrow u$ contribution within SM and MSSM makes the search for new physics in radiative charm decays almost impossible.

Another possibility to search for the effects of new physics in the charm sector is offered in the studies of $D \rightarrow X l^+ l^-$ decays which might be results of the $c \rightarrow u l^+ l^-$ FCNC transition [2, 3, 6, 8, 9]. Here X is light vector meson V or pseudoscalar meson P . The leading order rate for the inclusive $c \rightarrow u l^+ l^-$ calculated within SM [9] was found to be suppressed by QCD corrections [2]. The inclusion of the renormalization group equations for the Wilson coefficients gave an additional significant suppression leading to the rates $(c \rightarrow u e^+ e^-)_{D^0} = 2.4 \cdot 10^{10}$ and $(c \rightarrow u \mu^+ \mu^-)_{D^0} = 0.5 \cdot 10^{10}$ [15]. These transitions are largely driven by a virtual photon at low dilepton mass $m_{ll} \sim (p_+ + p_-)^2$. The total rate for $D \rightarrow X l^+ l^-$ is dominated by the long distance resonant contributions at dilepton mass $m_{ll} = m_\rho, m_\omega, m_\phi$ and even the largest contributions from new physics are not expected to affect the total rate significantly [2, 9]. New physics could only modify the dilepton mass distribution below or distribution above ϕ . In the case of $D \rightarrow l^+ l^-$ there is a broad kinematical region of dilepton mass above ϕ resonance which presents an unique possibility to study $c \rightarrow u l^+ l^-$ at high m_{ll} [9]. The leading contribution to $c \rightarrow u l^+ l^-$ in general MSSM with the conserved R parity comes from one-loop diagram with gluino and squarks in the loop [2, 9, 14]. It proceeds via virtual photon and significantly enhances the $c \rightarrow u l^+ l^-$ spectrum at small m_{ll} . This MSSM enhancement is not so drastic in the hadronic decays, since the gauge invariance in $D \rightarrow P l^+ l^-$ imposes an additional factor of m_{ll}^2 [2, 9], while $D \rightarrow V l^+ l^-$ has large long distance contributions at small m_{ll} just like $D \rightarrow V \gamma$. The R-parity violating SUSY contributions can induce $c \rightarrow u l^+ l^-$ at tree level

via sparticle exchange. This can give a sizable enhancement of decay width distribution at low and at high $m_{\mu\mu}$ [2, 3]. The presence of the R-parity violating couplings modifies also the forward-backward asymmetry in the case of $D \rightarrow V l^+ l^-$ decay. There are intensive experimental efforts by CLEO [12, 16] and FERMILAB [17, 18] collaborations to improve the upper limits on the rates for $D \rightarrow X l^+ l^-$ decays. Two events in the channel $D^+ \rightarrow \pi^+ e^+ e^-$ with m_{ee} close to $m_{\mu\mu}$ have already been observed by CLEO [12].

The other rare D meson decays are not so easily accessible by experimental searches. The $c \rightarrow u$ transition occurs also in $D^0 \rightarrow l^+ l^-$ decay. However, in the SM this mode is helicity suppressed and also dominated by the long distance contributions [2, 6, 10] leading to the rate of the order 10^{-13} .

Among many extensions of the Standard Model, the Little Higgs models (see e.g. [19] – [24]) offer a simple and appealing solution to the gauge hierarchy problem. This theory is the smallest extension of the SM which stabilizes the mass of the SM Higgs boson on the electro-weak scale. The hierarchy problem in Little Higgs model is solved in such a way that one-loop divergences to the Higgs mass arising from contributions of particles with spin 1, 1/2, 0 are canceled by those arising from a new massive fermion. In one of variations of these models [22], the Littlest Higgs (LH) model there is a vector-like heavy quark in the up sector. Its existence causes the extension of the CKM matrix to a 4 \times 3 matrix and it modifies the SM predictions for the flavour changing neutral currents. Namely, it appears that there is a flavour changing neutral current at the tree level, which is driven by the Z boson. It is present only in the up-quark sector but not in the down-quark sector. The new Z boson couplings modify the processes among up-like quarks. In ref. [22] the author has studied effects of this new FCNC coupling in $D \rightarrow \pi^+ \pi^-$, $D^0 \rightarrow D^0$ oscillations and $t \rightarrow c Z$ decay. The effects were found to be insignificant for the current experimental studies and the testability of the model requires more stringent measurements of the mixing angles at Large Hadron collider (LHC).

In this paper we suggest that the possible effects of the Littlest Higgs model is better to investigate in $D^+ \rightarrow \pi^+ l^+ l^-$ and $D^0 \rightarrow \pi^0 l^+ l^-$ decays. These decays are simplest for the ongoing experimental studies among all $D \rightarrow X l^+ l^-$ decay modes and they have most stringent upper-bounds on the rates at present [25]. We show that the effects of LH model [22] can enhance the dilepton mass distribution for the rate of $D^+ \rightarrow \pi^+ l^+ l^-$ away from resonance region. It also gives rise to sizable forward-backward asymmetry in the case of $D^0 \rightarrow \pi^0 l^+ l^-$. The total rate for both channels is still dominated by the resonant long-distance transitions as in SM.

The paper is organized as follows. In Section 2 we present the main results of the LH model by Lee [22]. In Section 3 we discuss the influence of this model on $c \rightarrow u l^+ l^-$ transition. Section 4 and 5 are devoted to effects of LH model on decays $D^+ \rightarrow \pi^+ l^+ l^-$ and $D^0 \rightarrow \pi^0 l^+ l^-$, respectively. Our results are summarized in Section 6.

2 FCNC in the Littlest Higgs model

The Littlest Higgs models [19] – [24] offer an interesting and rather simple solutions to the gauge hierarchy problem. These models contain new heavy quark states in addition to new massive gauge bosons. There is an extra vector-like quark t (and its conjugate \bar{t}) in the particular model of [22]. It is a singlet under $SU(2)_{\text{weak}}$, triplet under $SU(3)_{\text{color}}$ and carries charge $2/3$. Its presence modifies the weak currents. Since the number of up-type quarks is four, the matrix relating the quark mass eigenstates with the weak eigenstates is now a 4×3 matrix. The charged currents have SM contributions from the W boson as well as the new contributions from a new gauge boson W_H . The SM Cabibbo-Kobayashi-Maskawa (CKM) matrix is extended to a 4×3 matrix.

The neutral-current interactions in the SM do not change flavor at the tree level due to the GIM mechanism. The FCNC appears at one-loop level as a result of GIM cancellation and the difference of the quark masses. However, in the Littlest Higgs model the neutral current interactions might change the flavor already at the tree level. The Lagrangian which describes this interaction within the LH model is given by [22]

$$\mathcal{L}_{NC} = \frac{g}{\cos \theta_W} Z (J_{W3} - \sin^2 \theta_W J_{EM}); \quad (1)$$

where J_{EM} is the same electromagnetic current as in the SM, while J_{W3} is given by [22]

$$J_{W3} = \frac{1}{2} U_L^m - U_L^m - \frac{1}{2} D_L^m + D_L^m \quad (2)$$

with $L = \frac{1}{2}(1 - \gamma_5)$ and mass eigenstates $U_L^m = (u_L; c_L; t_L; T_L)^T$, $D_L^m = (d_L; s_L; b_L)^T$. The neutral current for the down-like quarks is the same as in the SM, while the up sector has additional currents since $\neq I$ due to the new heavy quark [22]

$$= \begin{pmatrix} 0 & 1 & j_{uc} & j_{ut} & j_{uT} \\ j_{cu} & 1 & j_{cc} & j_{ct} & j_{cT} \\ j_{tu} & j_{tc} & 1 & j_{tt} & j_{tT} \\ j_{Tu} & j_{Tc} & j_{Tt} & 1 & j_{TT} \end{pmatrix} : \quad (3)$$

The elements of satisfy following unitarity relations [22]:

$$j_{id}^2 + j_{is}^2 + j_{ib}^2 + j_{iT}^2 = 1; \quad i = u, c, t, T \quad (4)$$

$$V_{id}V_{jd} + V_{is}V_{js} + V_{ib}V_{jb} + j_{iT}j_{jT} = 0; \quad i, j = u, c, t, T; \quad i \neq j; \quad (5)$$

where V_{ij} are CKM matrix elements. The SM unitarity triangle is replaced by a unitary quadrangle in the LH Model.

There is a tree-level flavor changing neutral coupling $u_L - c_L Z$ given by $ig_{uc} = (2 \cos \theta_W)$ and we explore its possible effect in rare charm meson decays. The magnitude of this effect depends on the value of $g_{uc} = j_{uc}$, which is already constrained by the current data of CKM elements. In particular, the upper bound

$$|j_{uc}| = |j_{uc}| < 0.0028 \quad (6)$$

is obtained from $|j_{uc}| < 0.052$ and $|j_{cb}| < 0.054$ using Eq. (4) together with the lowest values of $|j_{ij}|$ allowed¹ by experimental data [25]. We note that the magnitude $|j_{uc}|$ $|j_{ub}||j_{cb}|^2 = f^2 \cdot 10^5$ was estimated for $f = 1$ TeV within a model [22], but the ratio $v=f$ can be very model dependent [26]. In our analysis we will apply the less restrictive upper bound for $|j_{uc}|$ (6) which is still allowed by the current experimental data. In this way we estimate the maximal possible effect of the LH model on the charm meson decays.

3 Effects on $c \rightarrow u l^+ l^-$ transition

The tree-level coupling $u_L - q_L Z$ in LH model introduces new contributions in the effective weak Lagrangian relevant for $c \rightarrow u l^+ l^-$ decay. Here we write only contributions which are relevant for our further study of charm meson decays²:

$$\mathcal{L}_{\text{eff}} = \frac{G_F}{2} [V_{cd} V_{ud} \sum_{i=1,2} C_i Q_i^d + V_{cs} V_{us} \sum_{i=1,2} C_i Q_i^s + V_{cb} V_{ub} \sum_{i=7,9,10} C_i Q_i]; \quad (7)$$

where quark operators are

$$Q_9 = \frac{e^2}{16} u_L - q_L l^+ l^-; \quad Q_{10} = \frac{e^2}{16} u_L - q_L l^+ \gamma_5 l^-; \quad Q_7 = \frac{e}{8} m_c F \frac{1}{u} (1 + \gamma_5) c; \\ Q_1^q = q_L - q_L u_L - q_L; \quad Q_2^q = u_L - q_L q_L - q_L; \quad (8)$$

The coupling $u_L - q_L Z$ in the LH model (1) modifies coefficients C_9 and C_{10}

$$V_{cb} V_{ub} C_9^{\text{LH}} = \frac{8}{u c} g_V^1; \quad V_{cb} V_{ub} C_{10}^{\text{LH}} = \frac{8}{u c} g_A^1 \quad (9)$$

with $g_V^1 = 1/2 + 2 \sin^2 \theta_W$ and $g_A^1 = 1/2$. The corresponding modification of the inclusive rate³ in LH model is due to $C_9^{\text{LH}} Q_9 + C_{10}^{\text{LH}} Q_{10}$

$$\frac{\Gamma^{\text{LH}}(c \rightarrow u e^+ e^-)}{\Gamma^{\text{SM}}(c \rightarrow u e^+ e^-)}, \quad \frac{\Gamma^{\text{LH}}(c \rightarrow u \mu^+ \mu^-)}{\Gamma^{\text{SM}}(c \rightarrow u \mu^+ \mu^-)} = 3.1 \cdot 10^7; \quad (10)$$

where the upper bound is obtained for the largest value of coupling $|j_{uc}|$ allowed by (6). This is much larger than the SM prediction [15]

$$\frac{\Gamma^{\text{SM}}(c \rightarrow u e^+ e^-)}{\Gamma^{\text{SM}}(c \rightarrow u \mu^+ \mu^-)} = 6.0 \cdot 10^{10}; \quad \frac{\Gamma^{\text{SM}}(c \rightarrow u \mu^+ \mu^-)}{\Gamma^{\text{SM}}(c \rightarrow u e^+ e^-)} = 1.3 \cdot 10^{10}; \quad (11)$$

so LH model can greatly enhance the $c \rightarrow u l^+ l^-$ rate. The corresponding enhancement for the distribution of decay width is shown in Figure 1.

¹We use the lowest values of $|j_{ij}|$ given by the ranges in Eq. (11.2) of [25].

²The notation for $C_{7,9,10}$ and $Q_{7,9,10}$ follows one given in Ref. [15].

³The branching ratio is expressed in terms of coefficients C_i in [9, 15]. We use $m_c = 1.4$ GeV.

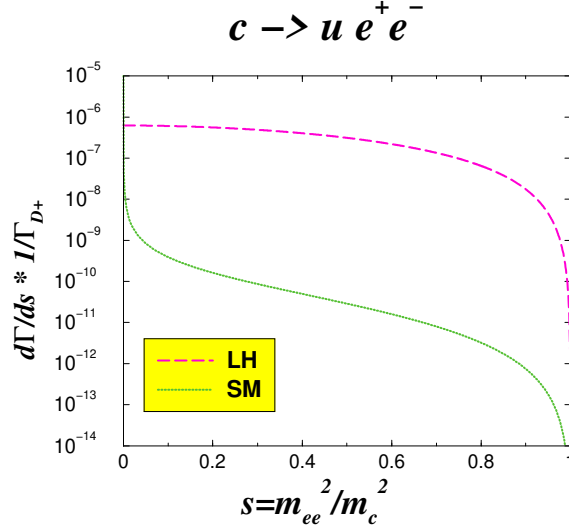


Figure 1: The dilepton mass distribution for the decay width of $c \rightarrow u e^+ e^-$ in the Standard Model [15] and the upper bound in the Littlest Higgs model allowed by (6).

We briefly describe dominant contributions of the SM in $c \rightarrow u l^+ l^-$, since we will need the SM values of coefficients $C_{7;9;10}$ in the following sections. The SM rate (11) is dominated by the photon exchange, where $c \rightarrow u$ is a two-loop diagram induced by Q_2 (8) and a gluon exchange [13, 15]. The corresponding dominant piece in the amplitude is given by the coefficient $V_{cb} V_{ub} \hat{C}_7^{\text{eff}} = V_{cs} V_{us} (0.007 + 0.020i) (1 \pm 0.2)$ [13, 15]⁴ and tree-level matrix element h_{7i_0} . The contribution of \hat{C}_9^{eff} , given by Eq. (7) of [15], is small since it was found to be significantly suppressed by the effects of the renormalization group equations for the Wilson coefficients. The coefficient $C_{10} \neq 0$ is completely negligible in the SM in contrast to the LH model, where it has the same magnitude as C_9 (9).

4 Effects on $D^+ \rightarrow l^+ l^-$ decay

The possible modification of $c \rightarrow u l^+ l^-$ rates due to new physics can be probed experimentally only in the hadronic decays. We focus on the $D^+ \rightarrow l^+ l^-$ ($l = e, \mu$) decay, which has the most stringent experimental upper bound and is the most promising for future experimental investigations among all $D \rightarrow X l^+ l^-$ decays. The present experimental upper bounds are [12, 17, 25]

$$\text{Br}^{\text{exp}}(D^+ \rightarrow l^+ e^+ e^-) < 7.4 \cdot 10^{-6}; \quad \text{Br}^{\text{exp}}(D^+ \rightarrow l^+ \mu^+ \mu^-) < 8.8 \cdot 10^{-6}; \quad (12)$$

The first rate concerns m_{ee} outside the narrow region near $m_{ee} \approx m_\pi$, while two events have already been observed in the region where dilepton mass is close to the mass of meson $m_{ee} \approx m_\pi$ [12] giving

$$\text{Br}^{\text{exp}}(D^+ \rightarrow l^+ \pi^0 \rightarrow l^+ e^+ e^-) = (2.8 \pm 1.9 \pm 0.2) \cdot 10^{-6}; \quad (13)$$

⁴ \hat{C}_7^{eff} and \hat{C}_9^{eff} are effective Wilson coefficients [13, 15].

which is consistent with $\text{Br}(D^+ \rightarrow \pi^+ \pi^0 e^+ e^-) = \text{Br}(D^+ \rightarrow \pi^+ \pi^+ \pi^-) \text{Br}(\pi^0 \rightarrow e^+ e^-) = (1.9 \pm 0.2) \times 10^6$ [25].

This indicates that the resonant decay channels $D^+ \rightarrow \pi^+ V_0 \rightarrow \pi^+ l^+ l^-$ with intermediate vector resonances $V_0 = \rho^0, \omega$; constitute an important long-distance contribution to the hadronic decay, which may shadow interesting short-distance contribution induced by $c \rightarrow u l^+ l^-$ transition. Our determination of short and long distance contributions to $D^+ \rightarrow \pi^+ l^+ l^-$ takes advantage of the available experimental data. This is a fortunate circumstance for this particular decay since the analogous experimental input is not available for determination of the other $D \rightarrow X l^+ l^-$ rates in a similar way.

The size of the short-distance contribution is dictated by the coefficients $C_{7,9,10}$ in SM or LH model via

$$\begin{aligned} \mathcal{A}^{\text{SD}}(D(p) \rightarrow (p-q)l^+l^-) = & i \frac{g_F}{2} e^2 V_{cb} V_{ub} \frac{C_{10}}{16} \frac{f_+(q^2)}{2} u(p) \not{p}_+ v(p_+) \\ & + \frac{C_7}{2} \frac{m_c}{2} s(q^2) + \frac{C_9}{16} \frac{f_+(q^2)}{2} u(p) \not{p}_+ v(p_+); \end{aligned} \quad (14)$$

where $q^2 = m_{ll}^2$ and form factors $f_+(q^2)$ and $s(q^2)$ are defined by

$$\begin{aligned} h(p)j_\mu(1-s)c\bar{D}(p) &= (p+p_+)f_+(q^2) + (p-p_+)f_-(q^2); \\ h(p)j_\mu(1-s)c\bar{D}(p) &= is(q^2)(p+p_+)q_\mu - q(p+p_+) - i(p+p_+)q_\mu; \end{aligned} \quad (15)$$

We apply the information coming from recently measured decay distribution for $D \rightarrow \pi e^+ e^-$ semileptonic decay [27, 28]. They lead to the $D \rightarrow \pi$ form factor $f_+(q^2) = f_+(0) = (1 - q^2/m_D^2)$ with $f_+(0) = 0.73 \pm 0.14 \pm 0.06$ [27], which is consistent with D -pole dominance at present experimental accuracy [28]. The experimental data for the form factor $s(q^2)$ is not available and we use the relation $s(q^2) = f_+(q^2) - m_D$ [29], which strictly holds in the heavy quark limit and at zero recoil. The amplitude (14) gives the rates for the short distance contribution in Standard and Littlest Higgs models by using the values of coefficients $C_{7,9,10}$ from the previous Section. The resulting rates in Table 1 and Figure 2 indicate that the short distance contribution within LH model can be much larger than in SM.

The long-distance contributions arise from the $D^+ \rightarrow \pi^+ V^0$ decay followed by $V_0 \rightarrow \pi^0 e^+ e^-$ where $V_0 = \rho^0, \omega$. The theoretical model for the long (and also short) distance contributions to all $D \rightarrow \pi l^+ l^-$ decays has been presented in [9]. The gauge invariance and Lorentz symmetry prohibit the decay $D \rightarrow \pi$ to a real photon and there is no $1/m_{ll}^2$ pole in the $D \rightarrow \pi l^+ l^-$ amplitude [6, 9]. Instead of using the theoretical model [9], we take the full advantage of experimental input that is available for the decay of interest here. Our estimation is based on the measured rates for $D^+ \rightarrow \pi^+ \rho^0, \omega \rightarrow \pi^+ l^+ l^-$, $D^+ \rightarrow \pi^+ \pi^0, \pi^+ \pi^+ \pi^-$ [25] and the fact that the decay width for a cascade $D \rightarrow V_0$ followed by $V_0 \rightarrow \pi^0 l^+ l^-$ can be generally expressed as [30]⁵

$$\frac{d\Gamma(D \rightarrow V_0 \rightarrow \pi^0 l^+ l^-)}{dq^2} = \Gamma(D \rightarrow V_0(q^2)) \frac{1}{(m_{V_0}^2 - q^2)^2 + m_{V_0}^2 \Gamma_{V_0}^2} \Gamma(V_0 \rightarrow \pi^0 l^+ l^-(q^2)); \quad (16)$$

⁵Relation (16) applies for scalar resonances and also for vector resonances since $\mathcal{B}_1 = 0$ [30].

Br	Standard Model			Littlest Higgs Model		experiment
	total	long-dist. only	short-dist. only	total	short-dist. only	
$D^+ \rightarrow \pi^+ e^+ e^-$	$1.9 \cdot 10^{-6}$	$1.9 \cdot 10^{-6}$	$6 \cdot 10^{-12}$	$2.2 \cdot 10^{-6}$	$2.7 \cdot 10^{-7}$	$< 7.4 \cdot 10^{-6}$
$D^+ \rightarrow \rho^+ e^+ e^-$	$1.9 \cdot 10^{-6}$	$1.9 \cdot 10^{-6}$	$6 \cdot 10^{-12}$	$2.2 \cdot 10^{-6}$	$2.6 \cdot 10^{-7}$	$< 8.8 \cdot 10^{-6}$
$D^0 \rightarrow \pi^0 e^+ e^-$	$1.6 \cdot 10^{-7}$	$1.6 \cdot 10^{-7}$	negligible	$1.9 \cdot 10^{-7}$	$2.7 \cdot 10^{-8}$	$< 1.0 \cdot 10^{-7}$
$D^0 \rightarrow \rho^0 e^+ e^-$	$1.5 \cdot 10^{-7}$	$1.5 \cdot 10^{-7}$	negligible	$1.8 \cdot 10^{-7}$	$2.5 \cdot 10^{-8}$	$< 2.2 \cdot 10^{-7}$

Table 1: Branching ratios for the hadronic decays, which have best experimental perspective to probe $c \rightarrow u l^+ l^-$ transition. The SM rate is dominated by the resonant long-distance contribution $D \rightarrow X V_0 \rightarrow X l^+ l^-$. We also provide the upper bound on the rate in Littlest Higgs model, which is obtained for the maximal value of coupling $g_{uc} = 0.0028$ allowed by (6).

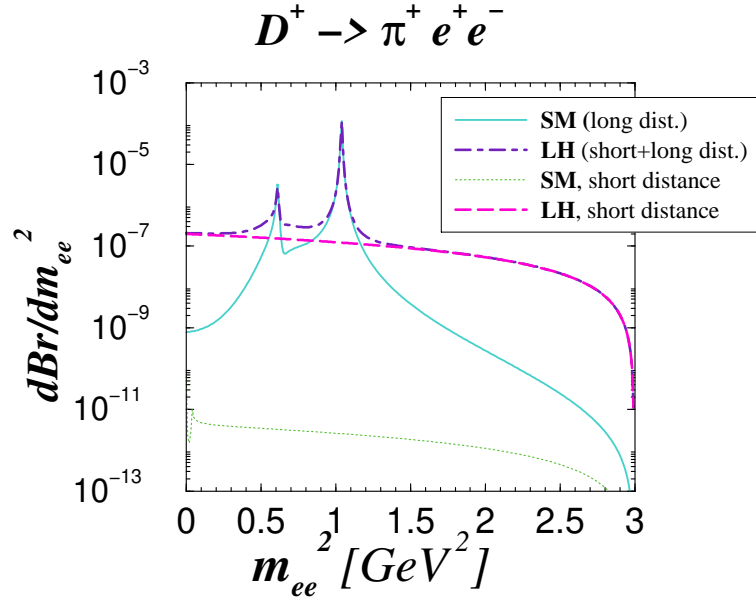


Figure 2: The dilepton mass distribution dBr/dm_{ee}^2 for the decay $D^+ \rightarrow \pi^+ e^+ e^-$ in Standard and Littlest Higgs models as a function of the dilepton mass square $m_{ee}^2 = (p_+ + p_-)^2$. The solid line shows the SM rate, which is completely dominated by the resonant long-distance contribution. The dot-dashed line gives the prediction of LH model obtained for the largest value of the coupling $g_{uc} = 0.0028$ allowed by (6). Dashed line shows the upper bound on the short-distance contribution in LH model. It is much bigger than the short-distance contribution in SM, which is given by dotted line.

Here $\Gamma(D \rightarrow V_0(q^2))$ and $\Gamma(V_0 \rightarrow l^+ l^-)(q^2)$ denote rates if V_0 had a mass $\sqrt{q^2}$ and these rates are known experimentally only at $\sqrt{q^2} = m_{V_0}$. Since vector resonances are relatively narrow, the relation (16) can be further simplified using the narrow width approximation $\Gamma_{V_0} \ll M_{V_0}$ leading to

$$\text{Br}(D \rightarrow V_0 \rightarrow l^+ l^-) = \text{Br}(D \rightarrow V_0) \text{Br}(V_0 \rightarrow l^+ l^-); \quad (17)$$

which is in agreement with the experimental result (13). This indicates that the amplitude for a cascade via resonance ρ^0 or ω can be written as

$$A^{LD}(p \rightarrow V_0 \rightarrow (p \rightarrow q)\pi^+\pi^-) = e^{i'_{V_0}} a_{V_0} \frac{1}{q^2 - m_{V_0}^2 + im_{V_0}} u(p) \bar{v}(p_+); \quad (18)$$

where the values $a_\rho = 2.9 \cdot 10^9 \text{ GeV}^{-2}$ and $a_\omega = 4.2 \cdot 10^9 \text{ GeV}^{-2}$ are determined from experimental data [25] via (17) and the only assumption here is that a_{V_0} does not depend on q^2 . Since the amplitude can be determined up to the overall phase $e^{i'_{V_0}}$ we keep it in our expressions. The contribution of the cascade via ω can not be determined in such a way since only the upper limit on the $D^+ \rightarrow \pi^+\pi^-$ rate is experimentally known.

The long-distance amplitude is a sum of amplitudes for separate resonant channels, but their relative sign is not known since only the absolute value of a_{V_0} can be determined from (17). We will argue that the relative signs as well as the ratio of ρ^0 amplitudes can be determined by considering the mechanism of the cascade decays. Our result is

$$A^{LD}(p \rightarrow (p \rightarrow q)\pi^+\pi^-) = e^{i'} a \frac{1}{q^2 - m^2 + im} - \frac{1}{3} \frac{1}{q^2 - m_\rho^2 + im_\rho} - a \frac{1}{q^2 - m^2 + im} u(p) \bar{v}(p_+); \quad (19)$$

where the values a_ρ are given above, while the overall phase i' is unknown but it is irrelevant since the phase of $\bar{u}c$ (6) in A^{SD} (14) is unknown as well.

The relative signs and the ratio of ρ^0 amplitudes can be derived by considering the mechanism of the decay $D^+ \rightarrow \pi^+\pi^-\pi^+$. Part of the difference between amplitudes which proceed via ρ^0 ; ω comes from the electromagnetic (EM) transition $V^0 \rightarrow \pi^+\pi^-$, which depends on the quark content of the mesons in the EM current $e_u uu + e_d dd + e_s ss = \frac{1}{2} \rho^0 + \frac{1}{3} \omega = \frac{1}{3}$. The remaining part of the difference is due to the weak transition $D^+ \rightarrow \pi^+\pi^0$, which is induced by the operators $Q_{1,2}^{ds}$ (8) and can proceed via three ways within the factorization approximation:

1. The first possibility is due to the operator $V_{cd}V_{ud}Q_1^d + V_{cs}V_{us}Q_1^s \rightarrow V_{cd}V_{ud}u_L \bar{c}_L (d_L \bar{d}_L - s_L \bar{s}_L)$, which induces the $D^+ \rightarrow \pi^+\pi^0$ transition via the $u_L \bar{c}_L$ current and produces ρ^0 ; ω due to the acting of the $d \bar{d} s \bar{s}$ current. The $d \bar{d} - \frac{1}{2} \rho^0 + \frac{1}{3} \omega$ current renders ρ^0 and ω with the opposite phase, while their amplitudes for the EM transition differ by factor 1=3, so $A_1(\rho^0) = A_1(\omega) = 1=3$ for this mechanism in the limit of SU(3) flavor symmetry. Along the same lines $A_1(\rho^0) = A_1(\omega) = 2=3$.
2. The operator Q_2^d can induce $D^+ \rightarrow \pi^0$ or $D^+ \rightarrow \pi^+\pi^-$ transition via the $d_L \bar{c}_L$ current and produce π^+ via $u_L \bar{d}_L$. Since ρ^0 and ω arise from dd again, this mechanism gives the same ratio $A_2(\rho^0) = A_2(\omega) = 1=3$, while there is no intermediate π in this case.
3. The third possibility arises from D^+ which is annihilated by the $d_L \bar{c}_L$ operator and $V^0 \rightarrow \pi^+$ created by the $u_L \bar{d}_L$ operator. It was shown within a model of [9] that this gives rise only to bremsstrahlung diagrams and that the total bremsstrahlung amplitude is equal to zero for $D \rightarrow \pi^+\pi^-\pi^0$ decays. So the model of [9] indicates that the contribution from this mechanism is small and will be neglected.

Since the ratio of π^0 amplitudes is equal for first two mechanisms, the ratio for the total amplitudes employed in (19) is $A(\pi^0) = A(\pi^0) = 1/3$. The magnitude $|A(\pi^0)| = |A(\pi^0)| = a/a$ is taken from the experimental data as explained above, while the relative sign between $A(\pi^0)$ and $A(\pi^0)$ in (19) is negative due to the first mechanism, which is the only one that allows intermediate state. This explains the structure of amplitude presented in Eq. (19).

We point out that the long distance amplitude can not be determined in such a way for most of the remaining $D \rightarrow \pi^+ \pi^-$ decays. This is due to the lack of experimental data or to the fact that $A_1(\pi^+ \pi^-) = A_1(\pi^0)$ for the first mechanism may be different from $A_2(\pi^+ \pi^-) = A_2(\pi^0)$ for the second mechanism.

The amplitudes (14) and (19) give decay distributions in Figure 2, while the corresponding total rates are given in Table 1⁶. In SM the rate is completely dominated by the resonant long distance contribution. Even the largest possible enhancement coming from the LH model can not modify the dilepton mass distribution at $m_{\pi\pi} = m_{\pi\pi}$, but it can significantly enhance the distribution away from the resonances. Since the total rate in the LH model is still dominated by the long distance contribution, its magnitude is not significantly modified with respect to the SM rate (see Table 1). The measurement of the decay distribution in $m_{\pi\pi}$ away from the resonances is needed in order to probe possible enhancement of the $c \rightarrow u \ell^+ \ell^-$ due to the LH model. The observation of $dB r = \Gamma_{\pi\pi}^2$ well above the SM value 10^{-9} away from $m_{\pi\pi} = m_{\pi\pi}$, could be an indication for the tree-level coupling $u_L c_L Z$ in LH model.

5 Effects on $D^0 \rightarrow \pi^0 \pi^+ \pi^-$ decay

The $c \rightarrow u \ell^+ \ell^-$ transition could be in principle probed in $D \rightarrow V \pi^+ \pi^-$ decays with a vector meson V in the final state. In this section we explore possible effects of the LH model on the rate of $D^0 \rightarrow \pi^0 \pi^+ \pi^-$, which has most strict experimental upper bound at present [16, 18, 25] (see Table 1) and best prospects for future investigations.

The long-distance contribution $D^0 \rightarrow \pi^0 V_0 \rightarrow \pi^0 \pi^+ \pi^-$ ($V_0 = \pi^0, \eta, \eta'$) is induced by $V_{cd} V_{ud} Q_1^d + V_{cs} V_{us} Q_1^s$ (8). We are unable to determine its amplitude using the measured rates for $D^0 \rightarrow \pi^0 V_0$ since only the rate of $D^0 \rightarrow \pi^0$ is known experimentally. We are forced to use a model and we apply the approach of [6] (an improved version of [8]), which was developed to describe all $D \rightarrow V \pi^+ \pi^-$ and $D \rightarrow V$ decays. It is an effective model with mesonic degrees of freedom (heavy and light, pseudoscalar and vector) and is based on the heavy quark and chiral symmetry. The matrix elements are evaluated using the factorization approximation and they are invariant under EM gauge transformation by construction. We apply the model and the values of the parameters from section 5.4 of [6] to evaluate the matrix elements for long and short distance contributions of $D^0 \rightarrow \pi^0 \pi^+ \pi^-$ here.

The resulting long-distance contribution in Figure 3 indicates that there is a pole

⁶The total rate in LH model depends slightly on the unknown phase between long and short distance contributions and we present results for $\phi_{uc} = 0.0028$ (6) and $\phi' = 0$ (19).

at $m_{ll} \neq 0$ in addition to the poles at $m_{ll} = m_{\rho^0}$. This pole is due to the photon propagator and arises since the decay $D^0 \rightarrow \rho^0 \rightarrow \gamma \rightarrow e^+e^-$ to a real photon is allowed⁷. The long-distance contribution is larger than the largest possible short-distance contribution in the LH model for most of the m_{ll} region. The LH model could enhance the distribution of the rate⁸ only near $m_{ll}^2 \approx 0.2 \text{ GeV}^2$, but the effect is probably too small to be observed in the ongoing experiments. The effect of the LH model on the total rate is also small, as shown in Table 1. We note that the short-distance contribution in the SM is negligible compared to the long-distance contribution for all m_{ll} [6, 8] and we don't present it here.

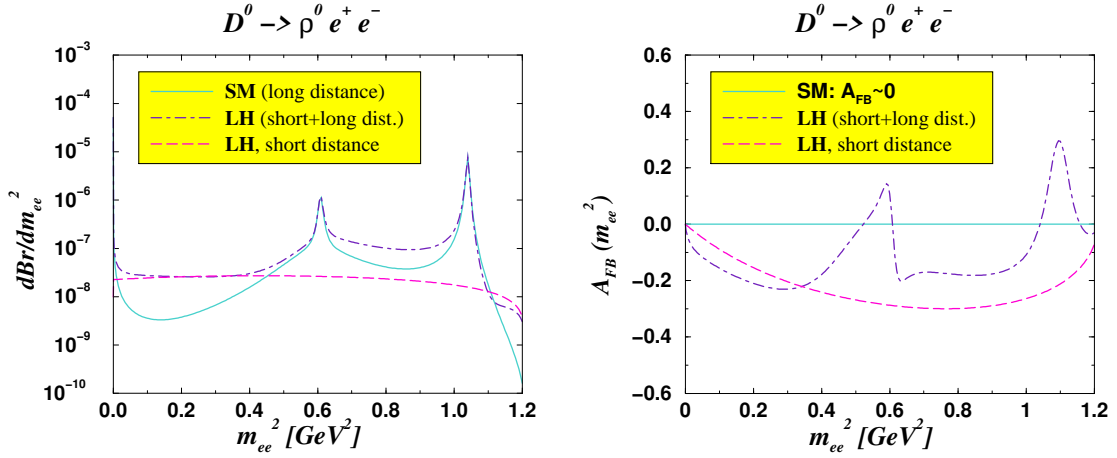


Figure 3: The dilepton mass distribution and the forward-backward asymmetry for $D^0 \rightarrow \rho^0 e^+ e^-$ as a function of dilepton mass squared. The solid line gives the SM prediction ($A_{FB} \approx 0$ in SM), while the dot-dashed line gives the prediction of LH model obtained for the largest value of the coupling $g_{uc} = 0.0028$ allowed by (6). The short-distance part in the LH model is shown by dashed lines. The short-distance part in SM is negligible and it is not shown.

Our study shows that the LH model has small effect on the rate of $D^0 \rightarrow \rho^0 l^+ l^-$, but it can have an important effect on its forward-backward asymmetry defined as

$$A_{FB}(m_{ll}^2) = \frac{R_1 \int_0^\pi \frac{d^2}{d \cos \theta} d \cos \theta}{R_0 \int_0^\pi \frac{d^2}{d \cos \theta} d \cos \theta} \frac{d}{dm_{ll}^2}; \quad (20)$$

where θ is the angle between l^- and D^0 in the $l^+ l^-$ rest frame. We did not present A_{FB} in the case of the $D^0 \rightarrow l^+ l^-$ decay since it is equal to zero for the given amplitudes (14,19). The non-zero asymmetry in $D^0 \rightarrow l^+ l^-$ decay arises only when $C_{10} \neq 0$ (assuming $m_l \neq 0$), so the asymmetry is practically zero in SM where $C_{10} \approx 0$. The enhancement

⁷The EM gauge invariance requires that $\langle \bar{l} l | d \rightarrow s \bar{l} l | h^0 j_{L-C_L} \bar{D}^0 \rangle$ is zero for the real photon in the factorization approximation [31]. The non-zero amplitude for $D^0 \rightarrow \gamma \rightarrow e^+ e^-$ within the factorization approximation comes from the mechanism, where $u_L - c_L$ annihilates D^0 , $d_L - s_L$ creates ρ^0 and a photon is emitted before or after the weak transition.

⁸The predicted rate in LH model depends slightly on the unknown phase between long and short distance contributions. We fix this phase by using $g_{uc} = 0.0028$ in Figure 3 and Table 1.

of the C_{10} in the LH model (9) is due to the tree-level $u_L - c_L Z$ coupling and leads to sizable asymmetry $A_{FB}(m_{11}^2)$ shown in Figure 3⁹.

6 Conclusions

The tree-level FCNC $c \rightarrow u Z$ transition appears within a particular variation of the Littlest Higgs model [22]. We have investigated the impact of this transition on the rare D meson decay observables. First we determined the effects of the LH model on the effective Wilson coefficients C_9^{eff} and C_{10}^{eff} . Both coefficients have the same magnitude in the LH model, contrary to the result of SM where C_9^{eff} is strongly suppressed and $C_{10}^{eff} \neq 0$. Due to this modification of the coefficients, the branching ratio for the inclusive $c \rightarrow u l^+ l^-$ decay can be significantly enhanced in the LH model.

Among exclusive rare $D \rightarrow X l^+ l^-$ decays, the $D^+ \rightarrow \pi^+ l^+ l^-$ and $D^0 \rightarrow \pi^0 l^+ l^-$ decays are the best candidates for the experimental searches due to π^+ and π^0 in the final state. The LH model can modestly increase the branching ratio of $D^+ \rightarrow \pi^+ l^+ l^-$ decay (up to 15%), while it can significantly increase the dilepton mass distribution outside the resonance region. The observation of $dB r = dm_{11}^2$ well above the SM value 10^9 away from $m_{11} = m_{\pi^0}$, could be an indication for the existence of tree-level FCNC in LH model. The effect on the total rate of $D^0 \rightarrow \pi^0 l^+ l^-$ is similar. The forward-backward asymmetry for this decay can be sizable in LH model due to the appearance of C_{10}^{eff} . This is in the contrast to SM where the forward-backward asymmetry vanishes. Any experimental observation of the non-zero asymmetry for $D^0 \rightarrow \pi^0 l^+ l^-$ would point to physics beyond SM and could be an indication of the tree-level transition $c \rightarrow u Z$ in LH model.

ACKNOWLEDGMENTS

This research was supported in part by the Ministry of high education, science and technology of the Republic of Slovenia. One of us (SF) thanks A. Buras for mentioning the modifications in the sector of up-like quarks within the LH model. She is very grateful for his warm hospitality during her Alexander von Humboldt stay at TU Munich, where this work has began. We thank B. Bajc, T. Aliev, J. Zupan and J. Kamienik for many interesting discussions on this subject. We also thank J. Kamienik for reading the manuscript.

⁹The shape of $A_{FB}(m_{11}^2)$ in LH model depends on the unknown phase between the short and long distance contributions and we fix this phase by using $a_{uc} = 0.0028$ in Figure 3. The short distance part of $A_{FB}(m_{11}^2)$ in LH model does not depend on this phase.

References

- [1] G. Burdman, E. Golowich, J. Hewett and S. Pakvasa, Phys. Rev D 52 (1995) 6383.
- [2] G. Burdman, E. Golowich, J. Hewett and S. Pakvasa, Phys. Rev D 66 (2002) 014009.
- [3] G. Burdman and I. Shipsey, Ann. Rev. Nucl. Part. Sci. 53 (2003) 431, hep-ph/0310076.
- [4] S. Pakvasa, Nucl. Phys. B (Proc. Suppl.) 142 (2005) 115, hep-ph/0501014.
- [5] S. Fajfer, Workshop on the CKM Unitarity Triangle, Durham, England, Apr 2003, published in eConf C0304052 (2003) WG 502, hep-ph/0306263.
- [6] S. Prelovsek, Ph.D. Thesis, hep-ph/0010106.
- [7] S. Fajfer, S. Prelovsek, P. Singer, Eur. Phys. J. C 6 (1999) 471.
- [8] S. Fajfer, S. Prelovsek, P. Singer, Phys. Rev. D 58 (1998) 094038.
- [9] S. Fajfer, S. Prelovsek, P. Singer, Phys. Rev. D 64 (2001) 114009.
- [10] S. Bianco, F. L. Fabbri, D. Benson and I. Bigi, Riv. Nuovo Cim. 26 N7 (2003) 1.
- [11] O. Tajima et al, BELLE Collaboration, Phys. Rev. Lett. 92 (2004) 101803.
- [12] Q. He et al, CLEO Collaboration, hep-ex/0508031; ChulSu Park, talk at Frontiers in contemporary physics, Vanderbilt University, May 2005.
- [13] C. Greub, T. Hurth, M. Misiak and D. Wyler, Phys. Lett. B 382 (1996) 415; Q. Ho Kim and X.Y. Pham, Phys. Rev. D 61 (2000) 013008.
- [14] S. Prelovsek and D. Wyler, Phys. Lett. B 500 (2001) 304.
- [15] S. Fajfer, P. Singer, J. Zupan, Eur. Phys. J. C 27 (2003) 201.
- [16] A. Freyberger et al, CLEO Collaboration, Phys. Rev. Lett 76 (1996) 3065.
- [17] J. Link et al, FOCUS Collaboration, Phys. Lett. B 572 (2003) 21; P.L. Frabetti et al, E687 Collaboration, Phys. Lett. B 398 (1997) 239; E.M. Aitala et al, E791 Collaboration, Phys. Lett. B 462 (1999) 401.
- [18] E.M. Aitala et al, E791 Collaboration, Phys. Rev. Lett 86 (2001) 3969.
- [19] N. Arkani-Hamed, A.G. Cohen, E. Katz and A.E. Nelson, JHEP 0207 (2002) 034.
- [20] T. Han, H.E. Logan, B. McElrath and L.T. Wang, Phys. Rev. D 67 (2003) 095004.
- [21] M. Schmaltz, Nucl. Phys. Proc. Suppl. 117 (2003) 40, hep-ph/0210415.

- [22] Lae Yong Lee, JHEP 0412, (2004) 065, hep-ph/0408362.
- [23] Y.Nir, hep-ph/9911321.
- [24] J.R.Espinosa, M.Losada and A.Riotto, Phys.Rev.D 72 (2005) 043520.
- [25] Review of Particle Physics, S.Eidelman et al, Phys.Lett.B 592 (2004) 1.
- [26] A.J.Buras, A.Poschenrieder and S.Uhlig, hep-ph/0501230.
- [27] M.Ablikim et al, BES Collaboration, Phys.Lett.B 597 (2004) 39.
- [28] G.S.Huang et al, CLEO Collaboration, Phys.Rev.Lett. 94 (2005) 011802; J.M.Link et al, FOCUS Collaboration, Phys.Lett.B 607 (2005) 233; K.Abe et al, BELLE Collaboration, hep-ex/0510003.
- [29] N.Isgur, M.B.Wise, Phys.Rev.D 42 (1990) 2388.
- [30] P.Lichard, Acta Phys.Slov. 49 (1999) 215, hep-ph/9811493.
- [31] J.M.Souares, Phys.Rev.D 53 (1996) 241.