2005 International Linear Collider Workshop - Stanford, U.S.A.

Electroweak Corrections for the Study of the Higgs Potential at the LC

F. Boudjema

LAPTH, BP.110, Annecy-le-Vieux F-74941, France

J.Fujimoto, T.Ishikawa, T.Kaneko, Y.Kurihara, Y.Shimizu

High Energy Accelerator Research Organization(KEK), Tsukuba, Ibaraki 305-0801, Japan K.Kato

Kogakuin University, Nishi-Shinjuku 1-24, Shinjuku, Tokyo 163-8677, Japan

Y.Yasui

Tokyo Management College, 625-1 Futamata, Ichikawa, Chiba 272-0001, Japan

The full electroweak radiative correction is calculated for the process $e^+e^- \rightarrow \nu \bar{\nu} HH$ which is a window for the study of the Higgs potential at the future linear collider. The calculation is done by using GRACE, the automated system for the calculation of Feynman diagrams. The magnitude of the weak correction in the $G\mu$ scheme is small in the high energy region where this process dominates over the ZHH production.

1. INTRODUCTION

The e^+e^- linear collider (LC) will be a great asset for high-energy physics. One of the most important targets of the LC is the study of the Higgs particle. In Fig.1, we show various channels that are required for a study of the properties of the Higgs. Most of these channels have 3 or 4 particles in the final state. For instance, the process $e^+e^- \to ZH$ is only important at low energies, like at LEP2. It is quickly overcome by the process $e^+e^- \to vvH$ at higher energies typical of the LC[1]. Probing the structure of the Higgs potential is achieved through the 3- and 4-body final states $e^+e^- \to ZHH$ and $e^+e^- \to vvHH$ which involve the Higgs self coupling. For the analyses of experimental data

with high accuracy, we need the radiative corrections(RC) for these processes the standard electroweak(EW) theory. Though the RC for the multi-body final technically states is very complicated, the importance of these processes warrants theoretical effort. A key solution for this task is the use of automated systems. The breakthrough was the computation of the complete EW RC for $e^+e^- \rightarrow v\bar{v}H$ in September

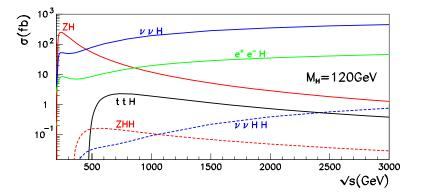


Figure 1: Tree-level cross sections for Higgs production at the LC.

2002[2]. Since then other channels have been tackled by several groups[3-10]. In this talk, the results for the EW RC for $e^+e^- \rightarrow v\bar{v}HH$ is presented[11]. This completes the RC for Higgs production in the major channels for the future LC.

2. RESULTS

We have already studied the RC for ZHH production in [7]. However, the extension to vvHH production is mandatory, since the latter cross section is larger than the former in the high energy region as shown in Fig.1. The vvHH production is more complicated and we need the reduction of 6-point functions. In the ZHH process, the schannel mechanism, i.e., e^+e^- annihilates into Z-boson, dominates while in the vvHH process the WW-fusion, which we call t-channel mechanism, is dominant at the high energy.

The calculation is done through the extensive use of GRACE, the automated system for the evaluation of Feynman diagrams[12]. The system generates the corresponding Feynman diagrams for the specified process. For $e^+e^- \rightarrow v_{_{\theta}}\overline{v_{_{\theta}}}HH$, the number of tree (one-loop) diagrams is 81(19638) and that for $e^+e^- \rightarrow v_{_{\mu}}\overline{v_{_{\mu}}}HH$ is 27(8292). (When we denote $e^+e^- \rightarrow v_{_{\theta}}HH$, it stands for the sum over the three generations of neutrinos.) The diagrams are produced based on the EW theory with the non-linear gauge(NLG) fixing[12, 13]. The introduction of the NLG provides a systematic check over the numerical calculation. The number of diagrams quoted above refers to the full set of diagrams that are used for the gauge invariance check. At the the *production* or evaluation stage, a smaller set of diagrams is used, obtained after discarding the coupling between the scalars and the electron. The number of diagrams for the production set is 12(3416) for electron neutrino and 6(1754) for the muon/tau neutrino. Each product of a tree diagram and a one-loop diagram is processed by the symbolic manipulation program REDUCE or FORM to generate a FORTRAN code for that amplitude. The numerator including loop momenta is processed by a reduction method (see, e.g., [10]), so that the 5- and 6-point functions are converted into the sum of 4-point functions (and lower-point functions). These loop integrals are then fed into the FF loop integrals library[14]. Some of the box integrals including infrared divergence are calculated by an in-house library.

The parameter set for the calculation is as follows: M_W =80.4163GeV, M_Z =91.1876GeV, Γ_Z =2.4952GeV, M_H =120 GeV, M_i =180GeV, M_i =2.000GeV, M_i =180GeV, M_i =2.000GeV, M_i =180GeV, M_i =2.000GeV, M_i =180GeV, M_i =180GeV, M_i =2.000GeV, M_i =180GeV, M_i =180GeV

We define the weak correction factor δ_W in the conventional way by subtraction of the QED correction from the full EW correction (see, e.g., [7]). The correction in the $G\mu$ -scheme, δ_W^G , is defined as $\delta_W^G = \delta_W - 4\Delta r$.

We have computed δ_W^G for $e^+e^- \to v_\mu \overline{v_\mu} HH$ and found that the values are similar to those for $e^+e^- \to ZHH$ shown in Fig.3 of [7]. ¹ In Fig.2 and Fig.3, we show the calculated values of δ_W and δ_W^G for $e^+e^- \to v_e \overline{v_e} HH$ and for $e^+e^- \to v \overline{v_e} HH$. The preliminary results for the former was reported in [11]. ² The energy dependence differs from that in ZHH channel, because the t-channel mechanism is dominant in the high energy region. The correction δ_W^G

_

¹ The exact comparison is not possible, as the mass of top-quark is 174GeV in [7].

² The plotted values are updated from those presented in the talk at LCWS05. We realized that the output files of GRACE were not properly combined (*manually!*) for the figures of the LCWS05 presentation.

around 1 TeV and at higher energy is less than 5%. The experimental observation of such a correction will be difficult since the magnitude of cross section is O(1 fb) or less.

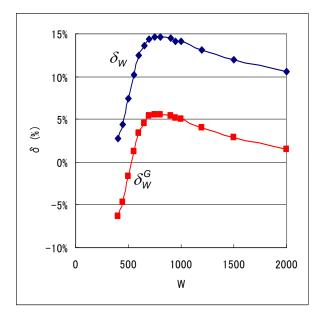


Figure 2: The weak correction for $e^+e^- \rightarrow v_e \overline{v_e} HH$

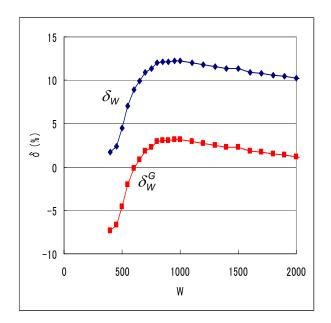


Figure 3: The weak correction for $e^+e^- \rightarrow v\overline{\nu}HH$

3. WW→HH

The process $e^+e^- \rightarrow vvHH$ consists of *s*-channel and *t*-channel diagrams. In the high energy region, the *t*-channel mechanism dominates, so that the study of the process $WW \rightarrow HH$ could provide the base for an approximation to $e^+e^- \rightarrow vvHH$. At tree-level, 6 diagrams describe $WW \rightarrow HH$. They are classified into A-, B-, and C-terms, i.e., Annihilation, Boson-exchange, and Contact terms. The effect of the Higgs potential, i.e., the self-coupling of the Higgs, is included in the A-term. It should be noted that the sign of the amplitude of B-term is opposite to that of A-and C-terms.

The method of computation and the input parameters are the same as in $e^+e^- \rightarrow v\bar{v}HH$. The result is shown in Fig.4. In order to check the

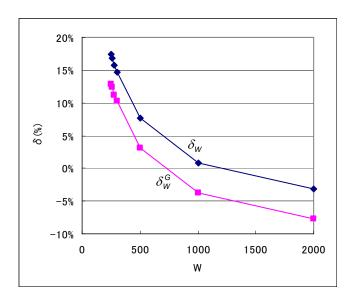


Figure 4: The weak correction to WW→HH.

consistency between this result and that for $e^+e^- \to v\overline{\nu}HH$, we have considered the following approximation for δ_W for $e^+e^- \to v\overline{\nu}HH$.

$$\delta_{W} \approx \int F_{\nu}(M) \sigma_{WW}^{tree}(M) \delta_{W}^{WW}(M) dM / \int F_{\nu}(M) \sigma_{WW}^{tree}(M) dM + 2\Delta r \tag{1}$$

where $F_v(M)$, σ_{WW}^{tree} and δ_W^{WW} are the distribution of invariant mass of Higgs pairs in $e^+e^- \to v\overline{v}HH$, the tree cross section of $WW \to HH$, and the δ_W for $WW \to HH$. In the energy region above 1TeV, this approximation reproduces δ_W for $e^+e^- \to v\overline{v}HH$ within 1%.

Sometimes the leading m_t formula is used as an approximation to the RC to the Higgs vertices. The leading m_t corrections for the triple Higgs vertex, WWH vertex and WWHH vertex are as follows:

$$C_{H} = -\frac{\alpha N_{C}}{3\pi s_{W}^{2}} \frac{m_{t}^{4}}{M_{W}^{2} M_{H}^{2}} \quad C_{W} = -\frac{\alpha N_{C}}{8\pi s_{W}^{2}} \frac{m_{t}^{2}}{M_{W}^{2}} \frac{2s_{W}^{2} + 3}{12s_{W}^{2}} \quad C_{4} = -\frac{\alpha N_{C}}{8\pi s_{W}^{2}} \frac{m_{t}^{2}}{M_{W}^{2}} \frac{8s_{W}^{2} + 3}{6s_{W}^{2}}$$
(2)

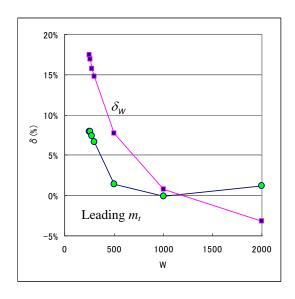


Figure 5: The exact weak corrections compared to those obtained with the leading m_t approximation for $WW \rightarrow HH$.

Here, the correction factor is defined so that the corrected vertex is (I+C) times the vertex at tree-level. The corrections for A-, B-, and C-terms are C_H+C_W , $2C_W$, and C_4 , respectively. The numerical values of the C's in Eq.(2) are -0.11796, -0.02535, and -0.07034, respectively. If we take an artificially large value for m_t , say 100 times the physical value, the loop correction computed by GRACE is well described by this formula. However, with the physical value, i.e., $m_t = 180 \text{GeV}$, the value of the loop amplitude differs from that given by these m_t formulae. This is because in the real world the masses of Higgs and gauge bosons are not so small compared with m_t , and the energy is quite larger than m_t . In Fig.5, we show the comparison between the exact δ_W for $WW \rightarrow HH$ and that by the factors given above Eq. (2).

4. FINAL REMARKS

We have studied the RC for $e^+e^- \rightarrow v\bar{v}HH$ in the full EW theory. The energy dependence of the correction differs from that for $e^+e^- \rightarrow ZHH$. The magnitude of the weak correction δ_W^G with $M_H=120 \,\text{GeV}$ is only a few percent in most of the energy region where this process is important. Although this is a large scale computation, the GRACE system has performed well and given information and results only an exact calculation can provide. The study of RC for $WW \rightarrow HH$ is also done here and it is shown that this is the central mechanism in the TeV region. Also, the validity and the limitation of the leading m_t approximation is presented through a comparison with the full computation.

With the results in this paper, the EW RCs for all processes shown in Fig.1 have been calculated. These results are indispensable for Higgs studies at the future LC.

Acknowledgments

This work was supported in part by the Japan Society for Promotion of Science under Grant-in-Aid for Scientific Research B(No.14340081). This research is carried out under the auspices of Automated Calculations in Particle Physics (ACPP) - an International Research Group unit comprised of researchers from France, Russia and Japan (GDRI 397 of the French CNRS). We also thank IDRIS, *Institut du Dévelopement et des Ressources en Informatique Scientifique*, for the use of their computing resources.

References

- [1] See, for example, M.W. Grunewald, hep-ex/0210003, with updates http://lepewwg.web.cern.ch/LEPEWWG.
- [2] G. Bélanger, F. Boudjema, J. Fujimoto, T. Ishikawa, T. Kaneko, K. Kato, Y.Shimizu, Phys.Lett. B559 (2003) 252.
- [3] A. Denner, S. Dittmaier, M. Roth, M. M. Weber, Nucl. Phys. B660 (2003) 289.
- [4] G. Bélanger, F. Boudjema, J. Fujimoto, T. Ishikawa, T. Kaneko, K. Kato, Y. Shimizu, Y. Yasui, Phys.Lett. B571 (2003) 163.
- [5] You Yu, Ma Wen-Gan, Chen Hui, Zhang Ren-You, Sun Yan-Bin, Hou Hong-Sheng, Phys.Lett. B571 (2003) 85.
- [6] A. Denner, S. Dittmaier, M. Roth, M.M. Weber, Phys.Lett. B575 (2003) 290.
- [7] G. Bélanger, F. Boudjema, J. Fujimoto, T. Ishikawa, T. Kaneko Y. Kurihara, K. Kato, Y. Shimizu, Phys.Lett. B576 (2003) 152.
- [8] Zhang Ren-You, Ma Wen-Gan, Chen Hui, Sun Yan-Bin, Hou Hong-Sheng, Phys.Lett. B578 (2004) 349.
- [9] F. Boudjema, J. Fujimoto, T. Ishikawa, T. Kaneko, K. Kato, Y. Kurihara, Y. Shimizu, Y. Yasui., Phys.Lett. B600 (2004) 65.
- [10] F. Boudjema, J. Fujimoto, T. Ishikawa, T. Kaneko, K. Kato, Y.Kurihara, Y. Shimizu, S. Yamashita, Y. Yasui, Nucl.Instrum.Meth. A534 (2004) 334.
- [11] Preliminary results were reported by Y.Yasui in ECFA 2004 at Durham, Sept. 2004.
- [12] G. Bélanger, F. Boudjema, J. Fujimoto, T. Ishikawa, T. Kaneko, K. Kato, Y.Shimizu, hep-ph/0308080 (2003).
- [13] F. Boudjema, E.Chopin, Z.Phys. C60 (1996) 757.
- [14] G.J.van Oldenborgh, Comput.Phys.Commun. 58 (1991) 1.