

# Pion Form Factor Phase, $\pi\pi$ Elasticity and New $e^+e^-$ Data

S. Eidelman<sup>a</sup> and L. Łukaszuk<sup>b</sup>

<sup>a</sup>*Budker Institute of Nuclear Physics, Acad. Lavrentyev 11, Novosibirsk, 630090, Russia*

<sup>b</sup>*Andrzej Soltan Institute for Nuclear Studies, Hoża 69, PL-00-681, Warsaw, Poland*

---

## Abstract

New precise data on the low energy  $e^+e^-$  annihilation into hadrons from Novosibirsk are used to obtain bounds on the elasticity parameter and the difference between the phase of the pion form factor and that of the  $\pi\pi$  scattering.

---

Pion form factor and its relation to  $\pi\pi$  scattering have been extensively studied for many years (see [ 1] and references therein). Although the form factor phase naturally appears in any model of the pion form factor [ 2, 3, 4, 5, 6], it is well known that only the absolute value of the form factor can be usually measured while information on the phase can be gained from sophisticated interference experiments. However, as shown long ago, there is an interesting possibility to obtain bounds on the elasticity parameter of the P-wave  $\pi\pi$  scattering,  $\eta_1$ , and the difference between the phase of the pion form factor  $\psi$  and that of the  $\pi\pi$  scattering  $\delta_1$  in a model-independent way under very general assumptions [ 7]. Namely, the following inequality has been obtained there<sup>1</sup>:

$$\left(\frac{1-\eta_1}{2}\right)^2 + \eta_1 \sin^2(\psi - \delta_1) \leq \frac{1-\eta_1^2}{4} \cdot r, \quad 0 \leq \eta_1 \leq 1 \quad (1)$$

or, equivalently,

$$|a(\eta_1, \psi - \delta_1)|^2 \leq \frac{1-\eta_1^2}{4} \cdot r \quad (2)$$

---

<sup>1</sup> A factor  $|F|^2$  was unfortunately omitted on l.h.s. of formula (5a) in Ref. [ 7]. All other relations in Ref. [ 7] are correct.

with  $a(\eta, \alpha) \equiv (\eta \exp 2i\alpha - 1)/2i$ . Here  $r$  is the following ratio:

$$r = \frac{\sigma_{e^+e^-}^{I=1}}{\sigma_{e^+e^- \rightarrow \pi^+\pi^-}} - 1 = \frac{\sigma_{\text{non-}2\pi}^{I=1} + \sigma_{e^+e^- \rightarrow \pi^+\pi^-}}{\sigma_{e^+e^- \rightarrow \pi^+\pi^-}} - 1 = \frac{\sigma_{\text{non-}2\pi}^{I=1}}{\sigma_{e^+e^- \rightarrow \pi^+\pi^-}}, \quad (3)$$

where  $\sigma_{e^+e^-}^{I=1}$  is the total cross section of  $e^+e^-$  annihilation into hadrons with isospin 1,  $\sigma_{e^+e^- \rightarrow \pi^+\pi^-}$  and  $\sigma_{\text{non-}2\pi}^{I=1}$  are the cross section of the process  $e^+e^- \rightarrow \pi^+\pi^-$  and that of  $e^+e^-$  annihilation into hadronic states with  $I=1$  other than  $\pi^+\pi^-$ , respectively. In the energy region  $\sqrt{s} < 4m_\pi$ , where  $\sqrt{s}$  is the  $e^+e^-$  c.m. energy,  $\eta_1 \equiv 1$  and the inequality above just reduces to the Watson theorem:  $\psi = \delta_1$ . At higher energies, when  $\sqrt{s} > 4m_\pi$ , it is a generalization of the Watson theorem, so that at any fixed energy a relation constraining  $\eta_1$  and  $|\psi - \delta_1|$  can be obtained from Eq. (1) using the corresponding value of  $r$ . Once some reliable analysis of  $\pi\pi$  scattering yields  $\eta_1$  and  $\delta_1$ , the inequality (1) provides us with bounds on possible values of the pion form factor phase  $\psi$ , such bounds may be of importance for theoretical models of the form factor [2, 3, 4, 5, 6] and may serve as an estimate of the feasibility of future interference type measurements of the phase. These bounds will be discussed further in this letter and now we will discuss constraints imposed by  $e^+e^-$  experiments only. Let us notice that the following consequences of the relation (1) can be derived at  $r < 1$ :

$$\eta_1 \geq \frac{(1-r)}{(1+r)}, \quad (4)$$

and for the phase difference

$$\sin^2(\psi - \delta_1) \leq \frac{1}{2}[1 - \sqrt{1-r^2}]. \quad (5)$$

In 1973, when these bounds appeared, studies of  $e^+e^-$  annihilation into hadrons only started. Now, thirty years later, we can quantify these bounds using experimental information accumulated since that time, particularly recent data on the  $I=1$  final states from the VEPP-2M collider in Novosibirsk [8].

For the  $2\pi$  channel there is a new high precision measurement between 0.61 and 0.96 GeV from CMD-2 in which the pion form factor was determined with a systematic uncertainty of 0.6% [9]. At higher energies one can use the older data set from OLYA [10]. Channels with non- $2\pi$  hadronic production below 1 GeV or more precisely, below the threshold of kaon pair production,  $\sqrt{s} \leq 2m_K$ , are saturated by  $e^+e^-$  annihilation into the  $2\pi^+2\pi^-$ ,  $\pi^+\pi^-2\pi^0$  and  $\omega\pi$  final states. For the two former there exist CMD-2 measurements [11, 12] whereas for the latter independent results from CMD-2 [12, 13] and SND [14] are available. Since the dominant decay mode  $\omega \rightarrow \pi^+\pi^-\pi^0$  is already taken

into account in the cross section of the process  $e^+e^- \rightarrow \pi^+\pi^-2\pi^0$ , to avoid double counting one should take only a part of the cross section of the process  $e^+e^- \rightarrow \omega\pi^0$ , namely the one corresponding to the  $\omega \rightarrow \pi^0\gamma$  and  $\omega \rightarrow \pi^+\pi^-$  decays with the branching ratios from [ 15].

The situation is more complicated at energies above the threshold of kaon pair production. The measured cross sections of  $e^+e^- \rightarrow K_S K_L$  [ 16] and  $e^+e^- \rightarrow K^+ K^-$  [ 17] contain both isovector and isoscalar components that are usually separated within some specific model only. Since we are mostly interested in the energy range where  $r < 1$ , or  $\sqrt{s} \lesssim 1.15$  GeV, one can assume that the isoscalar component dominates due to the closeness of the  $\phi$  meson. This assumption is confirmed by a simple SU(3) based estimate of the I=1 part of the kaon cross section [ 18]:

$$\sigma_{K\bar{K}}^{I=1}(s) = \sigma_{\pi\pi}(s) \frac{\beta_{K^0}^3 + \beta_{K^-}^3}{4\beta_{\pi^-}^3}, \quad (6)$$

where

$$\beta = \sqrt{1 - 4m_X^2/s}, \quad X = \pi^-, K^0, K^-. \quad (7)$$

The estimate shows that this cross section is numerically less than 5% of the total cross section with I=1 at the highest energy considered and negligible close to the threshold. For safety, it is added to  $\sigma_{\text{non-}2\pi}^{I=1}$ . For two four-pion and  $\omega\pi$  channels above 1 GeV we use the data from the CMD-2 [ 19, 13] and SND [ 20, 14]. Above 1.25 GeV one should also add the contribution of the  $\eta\pi^+\pi^-$  final state using the results of ND [ 21] and CMD-2 [ 22]. The final states with six pions are known to have small cross sections below 1.4 GeV [ 23]. Summing the contributions from different channels mentioned above and averaging results from different groups in the overlapping energy ranges one finally obtains the quantity  $r$  as a function of energy shown in Table 1 and Fig. 1. For convenience we also separately present in Table 1 the  $2\pi$  and non- $2\pi$  parts of the cross section. All errors correspond to the statistical and systematic uncertainties combined in quadrature. It can be seen that the non- $2\pi$  cross section grows fast and at the c.m. energy  $\sqrt{s} \approx 1.15$  GeV becomes larger than the  $2\pi$  one so that  $r > 1$  and the inequalities (4) and (5) no longer contain non-trivial information. The accuracy with which we currently know the quantity  $r$ , is limited at  $\sqrt{s} \lesssim 0.95$  GeV by poor precision of the non- $2\pi$  cross section, whereas it is the  $2\pi$  cross section which limits the accuracy at  $\sqrt{s} > 1.1$  GeV since at the moment it is based on the old measurement with the OLYA detector [ 23]. We do not show in Table 1 energies above 1.4 GeV where data suffer from large uncertainties [ 8]. As we will see, this energy region is not practically interesting since at large  $r$  the inequalities discussed are not constraining the inelasticity and phase difference any longer.

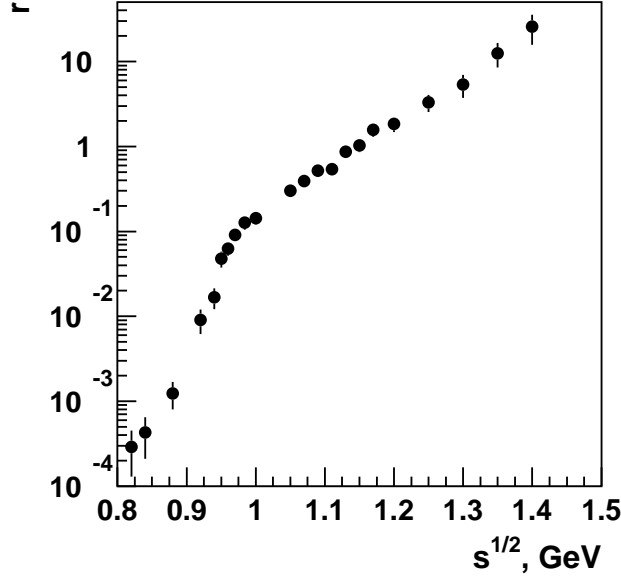


Fig. 1. Energy dependence of  $r$ , the ratio of the non- $2\pi$  cross section of  $e^+e^- \rightarrow$  hadrons with isospin 1 to the cross section of the process  $e^+e^- \rightarrow \pi^+\pi^-$ , see its definition in Eq. (3).

In Figs. 2a and 2b we present the results of applying the inequalities (4) and (5), respectively. In Fig. 2a the allowed range for the elasticity extends from the lower limit given by the points with errors recalculated from (4) to its maximum possible value equal to 1. It can be seen that this range is rather narrow and provides strict constraints at low energies when the process  $e^+e^- \rightarrow \pi^+\pi^-$  dominates the isospin 1 cross section of  $e^+e^-$  annihilation. With the fast growth of the non- $2\pi$  cross section above 1 GeV the constraints provided by the relation (4) become rather loose.

In Fig. 2b the allowed range for the phase difference extends from  $0^\circ$  to its maximum possible value given by points recalculated from (5). Similarly to the previous case, strict bounds are obtained at low energies. It can be seen that up to  $\sim 0.95$  GeV the phase difference is close to zero. When energy grows, the maximum phase difference also becomes larger and tends to  $45^\circ$  at  $r = 1$  or  $\sqrt{s} \approx 1.15$  GeV. Note that the maximum value of the phase difference derived from the inequality (5) can be determined up to  $\pm k\pi$ , where  $k$  is integer.

The general relation (1) bounding both  $\eta_1$  and  $|\psi - \delta_1|$  holds at any positive  $r$ . Figure 3 illustrates that non-trivial constraints are imposed by (1) for the whole range of  $r$  values from Table 1. For each fixed  $r > 1$  (Fig. 3a) the following pattern is observed: below certain value of the elasticity  $\eta_1^c$  the phase difference can vary from  $0^\circ$  to its maximum of  $90^\circ$ . At larger  $\eta_1$  the maximum allowed value of the phase difference starts decreasing and falls down to  $0^\circ$  at  $\eta_1 = 1$ . The larger is  $r$ , the larger is the  $\eta_1^c$ . At  $r \sim 25$  the value of  $\eta_1^c$  is

Table 1

$e^+e^-$  cross sections  $\sigma_{e^+e^- \rightarrow \pi^+\pi^-}$ ,  $\sigma_{\text{non-}2\pi}^{\text{I}=1}$  and the ratio  $r$  as a function of energy

$\sqrt{s}$ , GeV	$\sigma_{e^+e^- \rightarrow \pi^+\pi^-}$ , nb	$\sigma_{\text{non-}2\pi}^{\text{I}=1}$ , nb	$r$
0.82	$619.0 \pm 20.3$	$0.18 \pm 0.10$	$(2.9 \pm 1.6) \cdot 10^{-4}$
0.84	$415.4 \pm 17.5$	$0.18 \pm 0.09$	$(4.3 \pm 2.2) \cdot 10^{-4}$
0.88	$233.6 \pm 18.2$	$0.29 \pm 0.10$	$(1.24 \pm 0.44) \cdot 10^{-3}$
0.92	$129.7 \pm 6.5$	$1.18 \pm 0.37$	$(0.91 \pm 0.29) \cdot 10^{-2}$
0.94	$106.8 \pm 5.1$	$1.78 \pm 0.48$	$(1.67 \pm 0.46) \cdot 10^{-2}$
0.95	$92.9 \pm 4.8$	$4.43 \pm 0.92$	$(4.77 \pm 1.02) \cdot 10^{-2}$
0.96	$86.2 \pm 4.6$	$5.42 \pm 0.93$	$(6.29 \pm 1.13) \cdot 10^{-2}$
0.97	$76.3 \pm 7.4$	$6.91 \pm 1.16$	$(9.06 \pm 1.40) \cdot 10^{-2}$
0.984	$63.0 \pm 6.5$	$8.00 \pm 1.14$	$0.127 \pm 0.022$
1.00	$60.3 \pm 5.8$	$8.62 \pm 1.16$	$0.143 \pm 0.024$
1.05	$43.3 \pm 4.3$	$13.05 \pm 1.23$	$0.30 \pm 0.04$
1.07	$37.1 \pm 4.6$	$14.49 \pm 1.30$	$0.39 \pm 0.06$
1.09	$33.6 \pm 3.9$	$17.41 \pm 1.46$	$0.52 \pm 0.07$
1.11	$32.4 \pm 3.9$	$17.60 \pm 1.38$	$0.54 \pm 0.08$
1.13	$23.2 \pm 3.1$	$20.04 \pm 1.54$	$0.86 \pm 0.13$
1.15	$22.0 \pm 3.2$	$22.65 \pm 1.74$	$1.03 \pm 0.17$
1.17	$16.3 \pm 2.6$	$25.52 \pm 1.76$	$1.57 \pm 0.27$
1.20	$16.1 \pm 3.0$	$29.66 \pm 1.95$	$1.84 \pm 0.36$
1.25	$11.0 \pm 2.4$	$36.43 \pm 2.04$	$3.31 \pm 0.75$
1.30	$8.1 \pm 2.2$	$43.49 \pm 2.47$	$5.37 \pm 1.62$
1.35	$3.8 \pm 1.2$	$47.71 \pm 3.03$	$12.56 \pm 4.04$
1.40	$2.1 \pm 0.8$	$54.03 \pm 3.33$	$25.73 \pm 9.93$

very close to 1, i.e. the whole plane of  $\eta_1$  and  $|\psi - \delta_1|$  is allowed. Because of that we do not consider the energy range above 1.4 GeV where the value of  $r$  is even larger. The behaviour is different at  $r \leq 1$ . At  $r = 1$  the curve of maximum phase difference goes down monotonously from  $45^\circ$  at  $\eta_1 \rightarrow 0$  to  $0^\circ$  at  $\eta_1 = 1$ . At any  $r < 1$  it starts from  $0^\circ$  at some minimal  $\eta_1$ , grows with  $\eta_1$ , reaches its maximum ( $< 45^\circ$ ) at some  $\eta_1$  and then falls to zero at  $\eta_1 = 1$ . As above, the area under the curve is allowed.

It is tempting to check the efficiency of the inequality (1) by using additionally

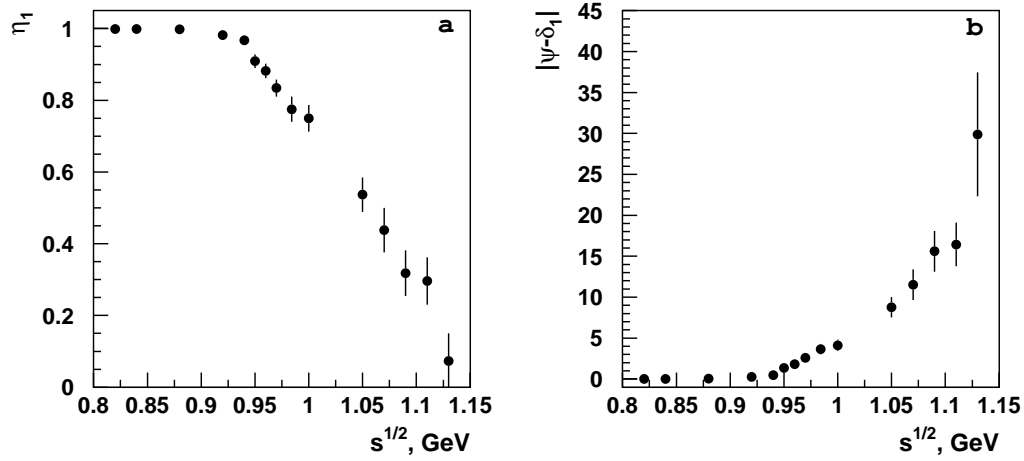


Fig. 2. Energy dependence of: a/ the elasticity  $\eta_1$ . The allowed area is above the points with errors; b/ the absolute value of the difference of the form factor phase  $\psi$  and the phase shift  $\delta$  in degrees. The allowed area is below the points with errors. The phase difference can be determined up to  $\pm k\pi$ , where  $k$  is integer.

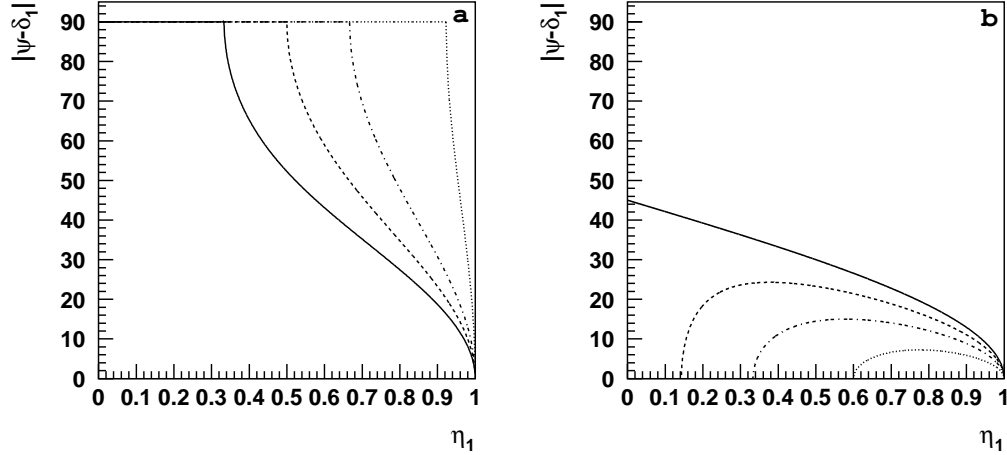


Fig. 3. The absolute value of the phase difference  $|\psi - \delta_1|$  versus the elasticity  $\eta_1$  for different values of  $r$ : a/  $r > 1$ , the solid, dashed, dashed-dotted and dotted curves correspond to  $r = 2, 3, 5$  and  $25$ , respectively; b/  $r \leq 1$ . the solid, dashed, dashed-dotted and dotted curves correspond to  $r = 1, 0.75, 0.5$  and  $0.25$ , respectively. In all cases the allowed area is below the curve.

the results of the analysis of the  $\pi\pi$  scattering by the CERN-Munich group [24, 25]. By simply rewriting (1), one can obtain an upper bound for  $|\psi - \delta_1|$  as a function of  $r$  and  $\eta_1$ . Using the results of the CERN-Munich group for the elasticity [24, 25] and our results for  $r$  from Table 1, we calculate the bound as shown in Table 2. Now, when the bound is determined, one can solve the inequality (1) and obtain the allowed range for the form factor phase  $\psi$  also presented in Table 2. The width of this range was enlarged in both directions by one standard deviation calculated by combining the uncertainty

Table 2

Bound on the absolute value of the phase difference and the allowed range for the pion form factor phase as a function of energy

$\sqrt{s}$ , GeV	$ \psi - \delta_1 _{\max}$	$\psi$
0.95	$1.2 \pm 0.9$	$146^\circ\text{--}152^\circ$
0.97	$2.4 \pm 2.2$	$144^\circ\text{--}160^\circ$
0.99	$3.7 \pm 0.5$	$150^\circ\text{--}160^\circ$
1.02	$5.9 \pm 0.7$	$153^\circ\text{--}167^\circ$
1.06	$8.4 \pm 0.7$	$154^\circ\text{--}173^\circ$
1.10	$10.3 \pm 0.7$	$153^\circ\text{--}176^\circ$
1.14	$14.9 \pm 1.1$	$152^\circ\text{--}185^\circ$
1.18	$15.1 \pm 1.4$	$149^\circ\text{--}182^\circ$
1.22	$20.8 \pm 2.0$	$147^\circ\text{--}192^\circ$
1.26	$33.0 \pm 3.7$	$136^\circ\text{--}209^\circ$
1.30	$33.8 \pm 6.1$	$131^\circ\text{--}211^\circ$
1.34	$79.5 \pm 46.7$	$43^\circ\text{--}299^\circ$
1.38	$52.7 \pm 13.1$	$106^\circ\text{--}235^\circ$

of the bound above and that of  $\delta_1$  from Refs. [ 24, 25] in quadrature.

One can see that at low enough energies the bound following from the inequality (1) is really robust and allows a meaningful estimate of the pion form factor phase. This is true until approximately 1.2 GeV. At higher energies the central value of the bound as well as its error become too large and no longer provide a good estimate of the phase  $\psi$ . In Fig. 4 we show the allowed range for the phase as a function of energy.

The inequalities discussed above were originally obtained for a general case of any reactions involving a weakly interacting channel; see, e.g., their application to the case of  $\gamma\gamma \rightarrow \pi\pi$  scattering [ 26]. Similar relations were obtained in a coupled-channel approach in Ref. [ 27].

In conclusion, we would like to emphasize that the bounds using information on  $e^+e^- \rightarrow$  hadrons alone already yield quite stringent limitations exhibited in Figs. 2a,b. In particular, the solution A of Ref. [ 28] for the  $\pi\pi$  elasticity  $\eta_1$  yielding the value of  $1 - \eta_1$  at the level of a few % in the vicinity of the  $\rho$  meson resonance can be ruled out by  $e^+e^-$  data, see Fig. 2a. There is also a permanent question how far the Watson equality ( $\psi = \delta_1$ ) is valid, see, e.g., Ref. [ 1, 2, 3, 4, 5, 6]. Our Fig. 2b gives bounds on deviations from the Watson equality for energies well above  $4m_\pi$ .

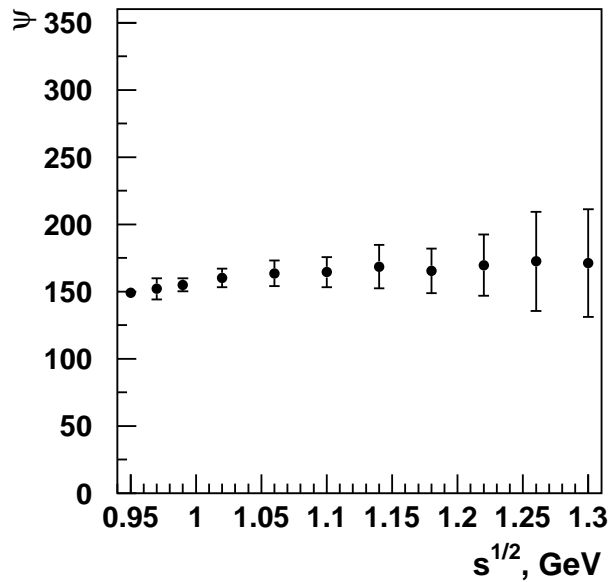


Fig. 4. Pion form factor phase as a function of energy. The allowed range of the phase is shown by points with error bars, so that an error bar equals half a width of the range.

One can hopefully further elaborate the obtained bounds after the analysis of high statistics data samples in Novosibirsk is completed [ 8].

The authors would like to express their gratitude to the University of Siegen, Germany where they met and discussed for the first time the possibility of this work. They are indebted to P.P. Krokovny for his help while preparing a manuscript. L.L. was supported in part by the European Community's Human Potential Programme under contract HPRN-CT-2002-00311 EURIDICE. S.E. was supported in part by the grant RFBR-03-02-16843. S.E. is grateful to the Institute for Nuclear Studies, Świerk, Poland for its hospitality during the time when this work was completed.

## REFERENCES

1. B. Ananthanarayan, G. Colangelo, J. Gasser and H. Leutwyler, Phys. Rep. 353 (2001) 207.
2. G.J. Gounaris and J.J. Sakurai, Phys. Rev. Lett. 21 (1968) 244.
3. S. Dubnička and L. Martinovič, J. Phys. G4 (1978) L275.
4. M. Benayoun et al., Eur. Phys. J. C 2 (1998) 269.
5. B. Geshkenbein, Phys. Rev. D 61 (2000) 033009.
6. A. Pich and J. Portoles, Phys. Rev. D 63 (2001) 093005.
7. L. Łukaszuk, Phys. Lett. 47 B (1973) 51.
8. S. Eidelman, Nucl. Phys. Proc. Suppl. 123 (2003) 186.



9. R.R. Akhmetshin et al., Phys. Lett. B 527 (2002) 161; Erratum - hep-ex/0308008.
10. L.M. Barkov et al., Nucl. Phys. B 256 (1985) 365.
11. R.R. Akhmetshin et al., Phys. Lett. B 475 (2000) 190.
12. A.V. Pak, Master's thesis, Novosibirsk State University, 2002.
13. R.R. Akhmetshin et al., Phys. Lett. B 562 (2003) 173.
14. M.N. Achasov et al., Phys. Lett. B 486 (2000) 29.
15. K. Hagiwara et al., Phys. Rev. D 66 (2002) 010001.
16. R.R. Akhmetshin et al., Phys. Lett. B 551 (2003) 27.
17. P.M. Ivanov et al., Phys. Lett. 107 B (1981) 297.
18. S. Eidelman and V. Ivanchenko, Nucl. Phys. 53 B (1995) 332.
19. R.R. Akhmetshin et al., Phys. Lett. B 466 (1999) 392.
20. M.N. Achasov et al., J. Exper. Theor. Phys. 96 (2003) 789.
21. V.P. Druzhinin et al., Phys. Lett. B 174 (1986) 145.
22. R.R. Akhmetshin et al., Phys. Lett. B 489 (2000) 125.
23. L.M. Barkov et al., Sov. J. Nucl. Phys. 47 (1988) 248.
24. B. Hyams et al., Nucl. Phys. 64 (1973) 134.
25. B. Hyams et al., Nucl. Phys. B100 (1975) 205.
26. D.H. Lyth, J. Phys. G 11 (1985) 459.
27. O. Babelon, J.-L. Basdevant, D. Caillerie and G. Mennessier, Nucl. Phys. B 113 (1976) 445.
28. D.V. Bugg, A.V. Sarantsev and B.S. Zou, Nucl. Phys. B471 (1996) 59.