

Is there a linear potential at short distances?

Antonio Pineda^a

^aDept. d'Estructura i Constituents de la Matèria, U. Barcelona, Diagonal 647, E-08028 Barcelona, Spain

We argue that the lattice data of the static potential can be explained by perturbation theory up to energies of the order of 1 GeV once renormalon effects are taken into account.

One expects on general grounds the matching coefficients of effective field theories of QCD to suffer from renormalon ambiguities. This means that, in principle, one can not compute these matching coefficients with infinity accuracy in terms of the (short distance physics) parameters of the underlying theory. Being more specific, let us consider the effective Lagrangian in some schematic form:

$$\mathcal{L} = \sum_{s=0}^{\infty} \frac{1}{m^s} c_s O_s, \quad (1)$$

where O_s stands for the operators in the effective theory and c_s for the short distance matching coefficients. If we pick up one matching coefficient $c(\nu/m)$, it would have the following perturbative expansion in α_s :

$$c(\nu/m) = \bar{c} + \sum_{n=0}^{\infty} c_n \alpha_s^{n+1}, \quad (2)$$

where α_s (in the $\overline{\text{MS}}$ scheme) is normalized at the scale ν . Its Borel transform would be

$$B[c](t) \equiv \sum_{n=0}^{\infty} c_n \frac{t^n}{n!}, \quad (3)$$

and c is written in terms of its Borel transform as

$$c = \bar{c} + \int_0^{\infty} dt e^{-t/\alpha_s} B[c](t). \quad (4)$$

The ambiguity in the matching coefficient reflects in poles¹ in the Borel transform. If we take the one closest to the origin,

$$\delta B[c](t) \sim \frac{1}{a-t}, \quad (5)$$

¹In general, this pole becomes a branch point singularity but this does not affect the argumentation.

where a is a positive number, it sets up the maximal accuracy with which one can obtain the matching coefficients from a perturbative calculation, which is (roughly) of the order of

$$\delta c \sim r_{n^*} \alpha_s^{n^*}, \quad (6)$$

where $n^* \sim \frac{a}{\alpha_s}$. Moreover, the fact that a is positive means that, even after Borel resummation, c suffers from a non-perturbative ambiguity of order

$$\delta c \sim (\Lambda_{QCD})^{\frac{a\beta_0}{2\pi}}. \quad (7)$$

In order to relate the matching coefficient with the observable, we use the effective field theory as a tool to provide the power counting rules in the calculation. Since we are relating one observable (a renormalon free object) with a matching coefficient suffering of some renormalon ambiguity, there must be another source of renormalon ambiguity as to cancel this one. The latter comes from the calculation of the matrix element in the effective theory. If the matrix element in the effective theory is a non-perturbative object, the ambiguity of the matching coefficient is of the same size than this non-perturbative object that we do not know how to calculate anyhow. Nevertheless, if the matrix element in the effective theory is a perturbative object, the only way it has to show the renormalon is in a bad perturbative behavior in the expansion parameters of the effective theory (what is happening is that the coefficients that multiply the expansion parameters are not of $O(1)$ due to the renormalon, i.e. the renormalon is breaking down the assumption of naturalness implicit in any effective theory). This means that in the latter situation the observable is less sensitive to long distance than the

matching coefficient itself. Thus, if, for instance, we wanted later on to get the short distance parameters from that observable, we are not doing an optimal job, since we use an intermediate parameter (the matching coefficient) that can not be obtained with better accuracy than the ones displayed in Eqs. (6)-(7), whereas the observable is less sensitive to long distances (the same problem also appears if we want to relate two weakly-sensitive-to-long-distance-physics observables through a more sensitive to long distance sensitive matching coefficient).

The renormalon of the matching coefficients can be *spurious* (it is not related to a *real* non-perturbative contribution in the observable) or *real* (it is related to a *real* non-perturbative contribution in the observable). In fact, this distinction depends on the observable we are considering rather than on the renormalon of the matching coefficient itself. The point we want to stress is that at the matching calculation level it makes no sense this distinction. Therefore, there is no necessity to keep the renormalon ambiguity in the matching coefficients. Thus, our proposal is that one should figure out a matching scheme where the renormalon ambiguity is subtracted from the matching coefficients. This is the program we will pursue here for the specific case of effective field theories with heavy quarks and in particular for the singlet static potential.

The static potential is the object more accurately studied by (quenched) lattice simulations. This is due to its relevance in order to understand the dynamics of QCD. On the one hand, it is a necessary ingredient in a Schrödinger-like formulation of the Heavy Quarkonium. On the other hand, a linear growing behavior at long distance is signalled as a proof of confinement. Moreover, throughout the last years, lattice simulations [1,2] have improved their predictions at short distances allowing, for the first time ever, the comparison between perturbation theory and lattice simulations. Therefore, the static potential provides a unique place where to test lattice and/or perturbation theory (depending on the view of the reader), as well as an ideal place where to study the interplay between perturbative and non-perturbative physics. This is even more so

since the accuracy of the perturbative prediction of the static potential has also improved significantly recently [3–6].

Let us first review the status of the art nowadays. The prediction for the perturbative static potential at two loops [3] indicated the failure (non-convergence) of perturbation theory at amazingly short distances. This failure of perturbation theory is not solved by the inclusion of the leading logs at three loops computed in [4,5] nor by performing a renormalization group (RG) improvement of the static potential at next-to-next-to-leading log (NNLL) [6]. On the other hand, it was soon realized that the static potential suffered of renormalons [7] and that the leading one (of $O(\Lambda_{QCD})$) cancelled with the leading renormalon of twice the pole mass [8]. Nevertheless, the prediction of perturbation theory for the slope of the static potential should not suffer, in principle, from this renormalon and could be compared with lattice simulations, which, indeed, only predict the potential up to a constant. This comparison was performed in Ref. [9], where they compared the RG improved predictions (without including ultrasoft log resummation) of perturbation theory up to next-to-next-to-leading order with lattice simulations. They indeed found that the discrepancies with lattice simulations and the lack of convergence of the perturbative series remained. They also found that the difference between perturbation theory and lattice could be parameterized by a linear potential in a certain range. Therefore, it seemed to support the claims of some groups [10,11] of the possible existence of a linear potential at short distances. Such claims contradict the predictions of the operator product expansion (OPE), which state that the leading non-perturbative corrections are quadratic in distance at short distances².

On the other hand, it has been argued [12] that, within a renormalon based picture, perturbation theory agrees with the phenomenological potentials aimed to describe Heavy Quarkonium. Moreover, In Ref. [13] (see also [12]), it has been

²This contradiction is indeed so only if one believes that perturbation theory can be applied for the shortest distances available in lattice simulations $\sim 1 - 4$ GeV. We thank V.I. Zakharov for stressing this point to us.

shown that perturbation theory can indeed reproduce the slope of the static potential given by lattice simulations at short distances by using the force instead of the potential as the basic tool without the need to talk about renormalons.

In these proceedings, we would like to review the results of Ref. [14], which tried to clarify further the above issues and support the renormalon dominance picture by comparing the potential computed in lattice with the RS static potential (a renormalon free definition of the potential obtained in Ref. [15]).

The energy of two static sources in a singlet configuration reads (in the on-shell (OS) scheme)

$$E(r) = 2m_{\text{OS}} + \lim_{T \rightarrow \infty} \frac{i}{T} \ln \langle W_{\square} \rangle. \quad (8)$$

In the situation $\Lambda_{QCD} \ll 1/r$, it can be computed order by order in $\alpha_s(\nu)$ ($\nu \sim 1/r$) and in the multipole expansion (see [16,6])

$$E(r) = 2m_{\text{OS}} + V_{s,\text{OS}}(r, \nu_{\text{US}}) + \delta E_{\text{US}}(r, \nu_{\text{US}}). \quad (9)$$

m_{OS} is the pole mass. The static potential reads ($\alpha_s \equiv \alpha_s(\nu)$)

$$V_{s,\text{OS}} \equiv V_{s,\text{OS}}(r, \nu_{\text{US}}) = \sum_{n=0}^{\infty} V_n \alpha_s^{n+1}, \quad (10)$$

where $V_n \equiv V_n(r, \nu, \nu_{\text{US}})$. The first three coefficients V_0 , V_1 and V_2 are known [3]. The log-dependence on ν of V_3 can also be obtained by using the ν -independence of $V_{s,\text{OS}}$. The log-dependence on ν_{US} of V_3 is also known [4]. Therefore, the only unknown piece of V_3 is a ν/ν_{US} -independent constant. Its size has been estimated in Ref. [15] assuming renormalon dominance. For $n_f = 0$, it reads

$$V_3(r, 1/r, 1/r) = 1/r \times (-76.1075). \quad (11)$$

We will use Eq. (11) in the following for our estimates of V_3 . The static potential is ν -independent. By setting $\nu = 1/r$, we could effectively resum the $\ln \nu r$ terms. The RG-improved expressions would read

$$V_{s,\text{OS}} = \sum_{n=0}^{\infty} V_n(r, 1/r, \nu_{\text{US}}) \alpha_s(1/r)^{n+1}, \quad (12)$$

and we would have expressions for $n = 0, 1, 2, 3$. In the above expression we have considered $\ln r \nu_{\text{US}} \sim 1$. Since $\ln r \nu_{\text{US}} \gg 1$ for some range of the parameters, one could be in the situation where one also has to resum ultrasoft logs as it has been done in Ref. [6]. Nevertheless, explicit calculations show that, at least for the range of parameters studied in this paper, higher order ultrasoft logs are subleading even if sizable. However, for definiteness, we will work with the resummed expression (the physical picture does not change anyhow), which we will add to $V_3(r, 1/r, 1/r)$:

$$V_3(r, 1/r, \nu_{\text{US}}) \equiv V_3(r, 1/r, 1/r) + \frac{C_A^3}{6\beta_0} \alpha_s^3(r^{-1}) \log \left(\frac{\alpha_s(r^{-1})}{\alpha_s(\nu_{\text{US}})} \right). \quad (13)$$

The RS scheme was defined in Ref. [15] aiming to eliminate the renormalons of the matching coefficients appearing in Heavy Quarkonium calculations. In particular, the leading renormalon of the heavy quark mass and the static potential. We refer to Ref. [15] for details. Here, we just write the relevant formulas needed for our analysis.

Analogously to the OS scheme, the energy of two static sources in a singlet configuration reads

$$E_s(r) = 2m_{\text{RS}}(\nu_f) + \left(\lim_{T \rightarrow \infty} \frac{i}{T} \ln \langle W_{\square} \rangle - 2\delta m_{\text{RS}}(\nu_f) \right), \quad (14)$$

where

$$\begin{aligned} \delta m_{\text{RS}}(\nu_f) &= \sum_{n=1}^{\infty} \delta m_{\text{RS},n} \alpha_s^{n+1} \\ &= \sum_{n=1}^{\infty} N_m \nu_f \left(\frac{\beta_0}{2\pi} \right)^n \alpha_s^{n+1}(\nu_f) \\ &\quad \times \sum_{k=0}^{\infty} c_k \frac{\Gamma(n+1+b-k)}{\Gamma(1+b-k)}, \end{aligned} \quad (15)$$

and $m_{\text{RS}} \equiv m_{\text{OS}} - \delta m_{\text{RS}}$. If the beta function were known to infinity order in perturbation theory, it would be possible to obtain all the coefficients b and c_k [18]. In practice, only b and $c_{0,1,2}$ are known (see [18,19,15]). For N_m only an approximate calculation is possible along the line of Ref. [20]. This computation has been done in

Ref. [15] (see also [21]). The result reads (for $n_f = 0$)

$$N_m = 0.424413 + 0.174732 + 0.0228905 = 0.622036,$$

where each term corresponds to a different power in u (in the Borel plane) of the calculation (see Ref. [15] for details). We see a nice convergence. This number will be the one we will use in the following. This number should be equal to $-2N_V$, where N_V is the normalization factor of the renormalon of the static potential. N_V was also approximately computed in Ref. [15]. For $n_f = 0$, it reads

$$N_V = -1.33333 + 0.499433 - 0.338437 = -1.17234.$$

In this case the convergence is not so good but we have an alternating series. In any case, we see that both values appear to be quite close:

$$2 \frac{2N_m + N_V}{2N_m - N_V} = 0.059. \quad (16)$$

We take this as an approximate indication of the error in the evaluation of N_m .

By using V_{RS} , we expect the bad perturbative behavior that one finds with V_{OS} due to the renormalon to disappear. Let us see that this is indeed so. We consider the OS and RS potentials at different orders in perturbation theory. We will work with $\nu = 1/0.15399 r_0^{-1}$. We display our results in Fig. 1. We see that we do not have the gap between different orders in the perturbative expansion (or it is dramatically reduced) in the RS scheme compared with the OS scheme. Although not displayed in these plots, if we had worked with $\nu = 1/r$, the RS results also converge to the same value.

We can now compare with lattice simulations up to a constant in Fig. 2. We see that our results are convergent to the same potential, which, as we can see, corresponds to the lattice potential.

We now study possible non-perturbative effects in the static potential. Any non-perturbative effects should be small and compatible with zero since perturbation theory is able to explain lattice data within errors. We can make this statement more quantitative by using the lattice data obtained in Ref. [2] where the continuum limit has

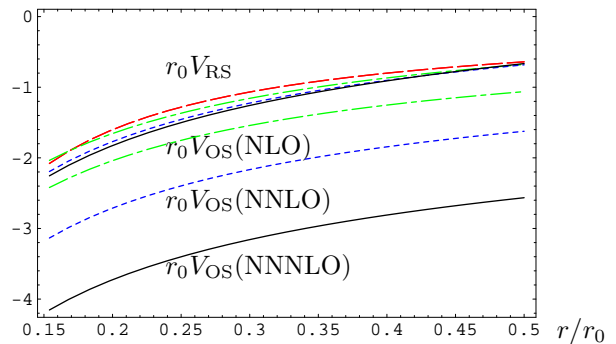


Figure 1. Plot of $r_0 V_{RS}(r)$ and $r_0 V_{OS}(r)$ at tree (dashed line), one-loop (dash-dotted line), two-loops (dotted line) and three loops (estimate) plus the leading single ultrasoft log (solid line). For the scale of $\alpha_s(\nu)$, we set $\nu = 1/0.15399 r_0^{-1}$. $\nu_{us} = 2.5 r_0^{-1}$ and $\nu_f = 2.5 r_0^{-1}$.

been reached. For these lattice points the systematic and statistic errors are very small (smaller than the size of the points). Therefore, the main sources of uncertainty of our (perturbative) evaluation come from the uncertainty in the value of $\Lambda_{\overline{MS}} (\pm 0.48 r_0^{-1})$ obtained from the lattice [17] and from the uncertainty in higher orders in perturbation theory. We show our results in Fig. 3.³ The inner band reflects the uncertainty in $\Lambda_{\overline{MS}}$ whereas the outer band is meant to estimate the uncertainty due to higher orders in perturbation theory. We estimate the error due to perturbation theory by the difference between the NNLO and NNNLO evaluation. This is different from the procedure followed in Ref. [14], where we allowed c_0 , the three-loop coefficient of the static potential in momentum space (for the specific definition see [14]) to vary by ± 146 . We now believe that this may overestimate the size of the perturbative errors, as a change of this magnitude should also be correlated with the change of the other variables of the computation (in particular

³We have performed the estimation of the errors with the results of Fig. 2 ($\nu = \text{constant}$), since they do not introduce errors due to the evaluation of the renormalon. Nevertheless, a similar conclusion had been achieved if the analysis had been done with $\nu = 1/r$.

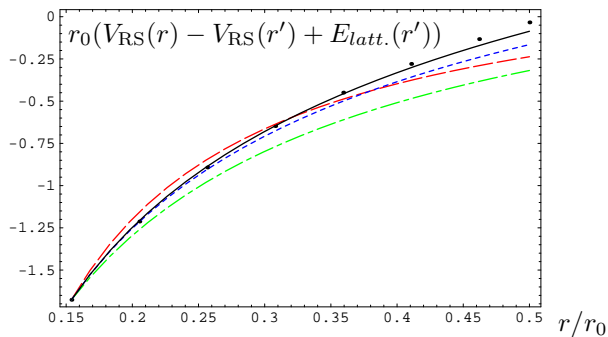


Figure 2. Plot of $r_0(V_{\text{RS}}(r) - V_{\text{RS}}(r') + E_{\text{latt.}}(r'))$ versus r at tree (dashed line), one-loop (dash-dotted line), two-loops (dotted line) and three loops (estimate) plus the leading single ultrasoft log (solid line) compared with the lattice simulations [2] $E_{\text{latt.}}(r)$. For the scale of $\alpha_s(\nu)$, we set $\nu = 1/0.15399 r_0^{-1}$. $\nu_{us} = 2.5 r_0^{-1}$ and $r' = 0.15399 r_0$.

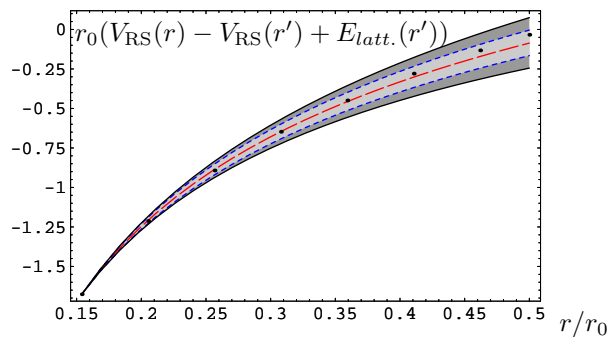


Figure 3. Plot of $r_0(V_{\text{RS}}(r) - V_{\text{RS}}(r') + E_{\text{latt.}}(r'))$ versus r at three loops (estimate) plus the leading single ultrasoft log (dashed line) compared with the lattice simulations [2] $E_{\text{latt.}}(r)$. For the scale of $\alpha_s(\nu)$, we set $\nu = 1/0.15399 r_0^{-1}$. $\nu_{us} = 2.5 r_0^{-1}$ and $r' = 0.15399 r_0$. The inner and outer band are meant to estimate the errors in $\Lambda_{\overline{\text{MS}}}$ and perturbative. For further details see the main text.

N_{V_s}). Moreover, it would not be consistent with the convergent pattern the series shows so far. In any case, the difference is not large as one can see by comparing Fig. 3 with Fig. 4, for which the errors has been obtained with this last method. The difference in the error band, not in the central value, of Fig. 4 with Fig. 9 and, accordingly, Fig. 10 of Ref. [14] is due to the fact that we use here the 1-loop α_s running for the variation, whereas in Ref. [14], we used the three-loop α_s running (the use of the three-loop α_s running introduces an incomplete set of subleading logs, therefore we prefer to stick ourselves to the strict results from the renormalization group method even if the introduction of these subleading logs would significantly diminish the errors), plus a missprint in the formula used for the plot.

The usual confining potential, $\delta V = \sigma r$, goes with an slope $\sigma = 0.21 \text{ GeV}^2$. In lattice units we take: $\sigma = 1.35 r_0^{-2}$. The introduction of a linear potential at short distances with such slope is not consistent with lattice simulations as we can see from Fig. 5. This is even so after the errors considered in Fig. 3 have been included.

This should not come as a surprise since this linear potential appears as an effect of long distance. Therefore, it follows that the use of the Cornell potential (with the perturbative static potential emanated from QCD instead of a pure $1/r$ potential times a fitted constant) as a phenomenological fit of the static potential introduces systematic errors if the typical inverse Bohr radius scale of the heavy quarkonium system to study lie in the short distance regime as it is the case, for instance, for the $\Upsilon(1S)$.

On the other hand, recently, there have been claims about the possible existence of a linear potential at short distances [10,11,22]. Expected it to be of different physical origin than the long distance linear potential, it may have a different slope than the (long distance) static potential discussed above. It would be very important to discriminate its existence, since such behavior at short distances is at odds with the OPE. This is indeed possible in some cases, since the short-distance linear potential expected in Ref. [10,11] have an slope of the order of magnitude of the long-distance confining potential that we

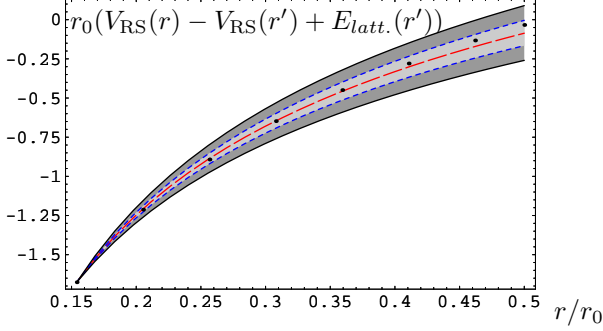


Figure 4. Plot of $r_0(V_{\text{RS}}(r) - V_{\text{RS}}(r') + E_{\text{latt.}}(r'))$ versus r at three loops (estimate) plus the leading single ultrasoft log (dashed line) compared with the lattice simulations [2] $E_{\text{latt.}}(r)$. For the scale of $\alpha_s(\nu)$, we set $\nu = 1/0.15399 r_0^{-1}$. $\nu_{us} = 2.5 r_0^{-1}$ and $r' = 0.15399 r_0$. The inner and outer band are meant to estimate the errors in $\Lambda_{\overline{\text{MS}}}$ and c_0 . For further details see the main text.

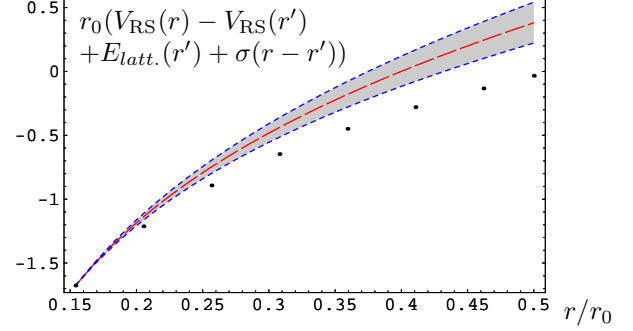


Figure 5. Plot of $r_0(V_{\text{RS}}(r) - V_{\text{RS}}(r') + E_{\text{latt.}}(r') + \sigma(r - r'))$ versus r at three loops (estimate) plus the leading single ultrasoft log compared with the lattice simulations [2] $E_{\text{latt.}}(r)$. For the scale of $\alpha_s(\nu)$, we set $\nu = 1/0.15399 r_0^{-1}$. $\nu_{us} = 2.5 r_0^{-1}$ and $r' = 0.15399 r_0$. The dashed band is meant to estimate the combined error due $\Lambda_{\overline{\text{MS}}}$ and perturbation theory (see Fig. 3).

have already ruled out above. Therefore, we can conclude that no linear potential exists at short distance (with the present estimates for its slope).

REFERENCES

1. G.S. Bali, K. Schilling and A. Watcher, Phys. Rev. **D56**, 2566 (1997).
2. S. Necco and R. Sommer, Nucl. Phys. **B622**, 328 (2002).
3. Y. Schröder, Phys. Lett. **B447**, 321 (1999); B. Kniehl, A. Penin, V. Smirnov and M. Steinhauser, Phys. Rev. **D65**, 091503 (2002); M. Peter, Phys. Rev. Lett. **78**, 602 (1997).
4. N. Brambilla, A. Pineda, J. Soto and A. Vairo, Phys. Rev. **D60** (1999) 091502.
5. B.A. Kniehl and A.A. Penin, Nucl. Phys. **B563**, 200 (1999).
6. A. Pineda and J. Soto, Phys. Lett. **B495**, 323 (2000).
7. U. Aglietti and Z. Ligeti, Phys. Lett. **B364**, 75 (1995).
8. A. Pineda, PhD. thesis, U. Barcelona (1998); A.H. Hoang, M.C. Smith, T. Stelzer and S. Willenbrock, Phys. Rev. **D59**, 114014 (1999); M. Beneke, Phys. Lett. **B434**, 115 (1998).
9. G.S. Bali, Phys. Lett. **B460**, 170 (1999).
10. F.G. Gubarev, M.I. Polikarpov and V.I. Zakharov, Mod. Phys. Lett. **A14**, 2039 (1999).
11. Yu.A. Simonov, JETP Lett. **69**, 505 (1999).
12. Y. Sumino, Phys. Rev. **D65**, 054003 (2002); S. Recksiegel and Y. Sumino, Phys. Rev. **D65**, 054018 (2002).
13. S. Necco and R. Sommer, Phys. Lett. **B523**, 135 (2001).
14. A. Pineda, J. Phys. **G29**, 371 (2003).
15. A. Pineda, **JHEP0106**, 022 (2001).
16. A. Pineda and J. Soto, Nucl. Phys. **B** (Proc. Suppl.) **64**, 428 (1998); N. Brambilla, A. Pineda, J. Soto and A. Vairo, Nucl. Phys. **B566**, 275 (2000).
17. S. Capitani, M. Lüscher, R. Sommer and H. Wittig, Nucl. Phys. **B544**, 669 (1999).
18. M. Beneke, Phys. Lett. **B344**, 341 (1995).
19. M. Beneke, Phys. Rep. **317**, 1 (1999).
20. T. Lee, Phys. Rev. **D56**, 1091 (1997).
21. T. Lee, hep-ph/0304185; G. Cvetic, hep-ph/0309262.
22. G. Grunberg, hep-ph/0307196.