

Delbrück scattering and the g -factor of a bound electron

Savely G. Karshenboim ^{a,b} and Alexander I. Milstein ^c

^a*D. I. Mendeleev Institute for Metrology (VNIIM), St. Petersburg 198005, Russia*

^b*Max-Planck-Institut für Quantenoptik, 85748 Garching, Germany*

^c*Budker Institute of Nuclear Physics, 630090 Novosibirsk, Russia*

Abstract

The leading contribution of the light-by-light scattering effects to g -factor of a bound electron is derived. The corresponding amplitude is expressed in terms of low-energy Delbrück scattering of a virtual photon. The result reads $\Delta g = (7/216) \alpha (Z\alpha)^5$.

Key words: Quantum electrodynamics, g factor, Delbrück scattering

PACS: 12.20.-m, 31.30.Jv, 32.10.Dk

1 Introduction

Recently a significant progress in measurements of the g -factor of a bound electron in a hydrogen-like ion with a spinless nucleus has been achieved [1,2]. At the same time an accurate theory was successfully developed [3,4,5,6,7,8,9,10]. Comparison of theory and experiment [1] for the hydrogen-like carbon ion $^{12}\text{C}^{5+}$ allows to determine the most accurate values of the electron mass [7]

$$m_e = 0.000\,548\,579\,909\,2(4) \text{ u} \quad (1)$$

and the proton-to-electron mass ratio

$$m_p/m_e = 1836.152\,673\,3(14) . \quad (2)$$

Email addresses: `sek@mpq.mpg.de` (Savely G. Karshenboim),
`milstein@inp.nsk.su` (Alexander I. Milstein).

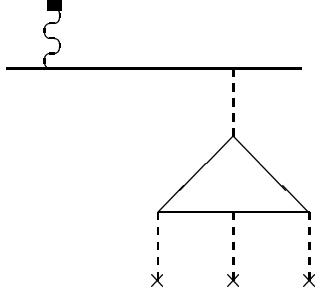


Fig. 1. One of the diagrams for the “electric loop” contribution to the g -factor of a bound electron. The internal dashed line corresponds to D^{00} component of the photon propagator. The dashed line with the cross denotes a Coulomb field, the wavy line with the square denotes the external homogeneous magnetic field.

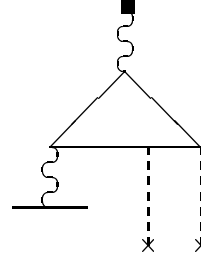


Fig. 2. One of the diagrams for the “magnetic loop” contribution to the g -factor of a bound electron. The internal wavy line corresponds to D^{ij} component of the photon propagator. Other notations are the same as in Fig.1

Those are three times more accurate than the recommended CODATA values [11] based on study of protons and electrons in Penning trap [12].

Theory and experiment equally contribute into uncertainty of the values in Eqs. (1) and (2). An essential part of theoretical uncertainty (maybe even the dominant part) is due to the light-by-light scattering effects. A part of them is related to the Wichmann-Kroll potential (so-called the “electric-loop” term presented in Fig. 1, where the contribution of a vacuum polarization by free electrons known analytically for a point-like nucleus [6] is not included). Its leading contribution ($\propto \alpha(Z\alpha)^6$) has been found analytically [4]:

$$\Delta g(\text{EL}) = 2 \left(\frac{38}{45} - \frac{2\pi^2}{27} \right) \frac{\alpha(Z\alpha)^6}{\pi}. \quad (3)$$

Here Z is the nuclear charge number, $\alpha = e^2$ is the fine-structure constant, $\hbar = c = 1$. The other part (so-called the “magnetic loop” term) presented in Fig. 2 has not been known. Even the order of magnitude of the leading term has not been clarified. Some rough estimations for it were included into evaluations in Ref. [3,6,7]. We claim that the magnetic-loop effects contribute in order $\alpha(Z\alpha)^5$. Therefore, potentially they could strongly affect the g factor of a bound electron. For instance, with

$$\frac{\Delta g(\text{ML})}{2} = C_{\text{ML}} \alpha(Z\alpha)^5$$

one can find a shift of g -factor up to $2C_{\text{ML}} \cdot 10^{-9}$ in the case of the hydrogen-like ion of carbon, and $C_{\text{ML}} \cdot 10^{-8}$ in the case of oxygen. In this paper we study the leading contribution of the magnetic-loop effects and determine coefficient C_{ML} .

2 Low-energy Delbrück scattering and the contribution of “magnetic loop”

First we note that we need to study a vacuum polarization loop with the two lines of external virtual photons in the Coulomb field of a nucleus. One of these photons is related to an homogenous magnetic field and the other connects the electron loop and the atomic electron line. Because of the Furry theorem the leading effects of the electric field are related to the diagram with the two Coulomb lines. Then, we apply the block of the vacuum polarization when both external photon lines transfer momenta \mathbf{k}_1 and \mathbf{k}_2 significantly smaller than the electron mass, $|\mathbf{k}_2| \sim Z\alpha m_e$. The rigorous analysis shows that the contribution to g -factor of the region $|\mathbf{k}_2| \sim m_e$ is of order of $\alpha(Z\alpha)^6$. The kinematics $k_1, k_2 \ll m_e$ is similar to that for low-energy Delbrück scattering (see Fig. 3).

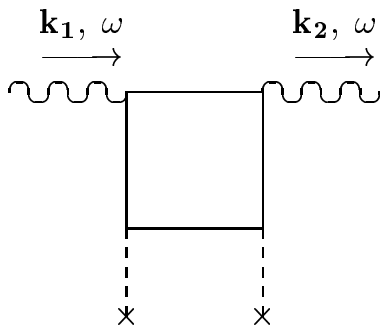


Fig. 3. A diagram for Delbrück scattering. The wavy line indicates here the incoming or outgoing photon.

Delbrück scattering (see [13,14]) is a process in which the initial photon turns into a virtual electron-positron pair that scatters in the electric field of an atom and then transforms into the final photon. The Feynman diagram corresponding to the amplitude in the lowest in $Z\alpha$ order is shown in Fig. 3. Let us consider the scattering of a virtual photon with the initial momentum $k_1 = (\omega, \mathbf{k}_1)$ and the final momentum $k_2 = (\omega, \mathbf{k}_2)$, with $\omega, |\mathbf{k}_{1,2}| \ll m_e$. Due to the gauge invariance, the Delbrück scattering amplitude reads

$$T^{\mu\nu} = \frac{\alpha(Z\alpha)^2}{m_e^3} \{ C_1 \cdot [g^{\mu\nu}(k_1 \cdot k_2) - k_2^\mu k_1^\nu] + C_2 \cdot [\omega^2 g^{\mu\nu} - \omega(n^\mu k_1^\nu + k_2^\mu n^\nu) + (k_1 \cdot k_2)n^\mu n^\nu] \}, \quad (4)$$

where $n^\mu = g^{\mu 0}$, C_1 and C_2 are some constants. This form of the amplitude follows from the relations $k_{1\mu}T^{\mu\nu} = T^{\nu\mu}k_{2\mu} = 0$, and from the linearity of $T^{\mu\nu}$ with respect to k_1 and k_2 . To calculate the magnetic loop contribution we need only the amplitude T^{ij} at $\omega = 0$. We can find it since the amplitude in Eq.(4) was derived for the real photons. For $\omega = |\mathbf{k}|_1 = |\mathbf{k}|_2$ the amplitude $T_D = e_\mu^{(1)}T^{\mu\nu}e_\nu^{(2)*}$ ($e_\mu^{(1,2)}$ are the polarization vectors) is of the form

$$T_D = \frac{\alpha(Z\alpha)^2}{m_e^3} \{ -(C_1 + C_2)\omega^2(\mathbf{e}_1 \cdot \mathbf{e}_2^*) + C_1[\mathbf{e}_1 \times \mathbf{k}_1][\mathbf{e}_2^* \times \mathbf{k}_2] \}. \quad (5)$$

The amplitude T_D (5) was obtained in Ref. [15] (see also [16]). Using the results of [15] and Eq.(5), we obtain

$$C_1 = \frac{7}{16 \cdot 72} \quad \text{and} \quad C_2 = -\frac{73}{32 \cdot 72}. \quad (6)$$

Let us consider now the amplitude T_M of interaction of the magnetic field with the spin part of the magnetic moment of the atomic electron. In the zero approximation it reads

$$\begin{aligned} T_M^{(0)} &= -\frac{ie}{m_e} \int \frac{d^3\mathbf{k}}{(2\pi)^3} \mathbf{A}_\mathbf{k} \cdot [\mathbf{k} \times \mathbf{s}] \rho_\mathbf{k} \\ &= \frac{e}{m_e} \int \frac{d^3\mathbf{k}}{(2\pi)^3} \mathbf{B}_\mathbf{k} \cdot \mathbf{s} \rho_\mathbf{k}, \end{aligned} \quad (7)$$

where $\mathbf{A}_\mathbf{k}$ is the vector potential, \mathbf{s} is the spin operator, and $\rho_\mathbf{k}$ is the Fourier transform of the electron density $|\psi(\mathbf{r})|^2$, $\psi(\mathbf{r})$ is the bound electron wave function. Note that a sign of T_M is opposite to that of Hamiltonian. In the case of the homogeneous magnetic field \mathbf{B} , we have

$$\mathbf{B}_\mathbf{k} = i[\mathbf{k} \times \mathbf{A}_\mathbf{k}] = (2\pi)^3 \delta(\mathbf{k}) \mathbf{B},$$

and we can replace in Eq. (7) $\rho_\mathbf{k}$ by $\rho_0 = 1$. Using (4) we can represent the correction $T_M^{(1)}$ as follows:

$$\begin{aligned} T_M^{(1)} &= -\frac{ie\alpha(Z\alpha)^2}{m_e^4} C_1 \int \frac{d^3\mathbf{k}}{(2\pi)^3} \int \frac{d^3\mathbf{q}}{(2\pi)^3} \frac{4\pi}{\mathbf{q}^2} \\ &\quad \times \left\{ (\mathbf{k} \cdot \mathbf{q})\mathbf{A}_\mathbf{k} - (\mathbf{A}_\mathbf{k} \cdot \mathbf{q})\mathbf{k} \right\} \cdot [\mathbf{q} \times \mathbf{s}] \rho_\mathbf{q} \\ &= -\frac{ie\alpha(Z\alpha)^2}{m_e^4} C_1 \int \frac{d^3\mathbf{k}}{(2\pi)^3} \mathbf{A}_\mathbf{k} \cdot [\mathbf{k} \times \mathbf{s}] \int \frac{d^3\mathbf{q}}{(2\pi)^3} \frac{8\pi}{3} \rho_\mathbf{q} \\ &= -\frac{ie\alpha(Z\alpha)^2}{m_e^4} C_1 \int \frac{d^3\mathbf{k}}{(2\pi)^3} \mathbf{A}_\mathbf{k} \cdot [\mathbf{k} \times \mathbf{s}] \cdot \frac{8\pi}{3} |\psi(0)|^2. \end{aligned} \quad (8)$$

Thus, our final result for the relative correction of the magnetic loop reads

$$\frac{\Delta g(\text{ML})}{2} = T_M^{(1)}/T_M^{(0)} = \frac{7\pi\alpha(Z\alpha)^2}{6 \cdot 72 m_e^3} |\psi(0)|^2. \quad (9)$$

Substituting $|\psi(0)|^2 = (Z\alpha m)^3/\pi$ for $1s$ state, we have

$$\Delta g(\text{ML}) = \frac{7}{216} \alpha (Z\alpha)^5, \quad (10)$$

For the interesting cases of hydrogen-like carbon ($Z = 6$) and oxygen ($Z = 8$) the numerical values are $0.4 \cdot 10^{-10}$ and $1.6 \cdot 10^{-10}$, respectively. The obtained correction has the same order of magnitude as results in ref. [3]. However, a quantitative comparison of our analytic result with numerical calculations there is not helpful because of lack of accurate numerical data for $Z \leq 10$.

3 Conclusions

If one applies Eq. (10) to the g -factor for hydrogen-like carbon and oxygen, then the result in some sense is controversial. First, it has lower order of magnitude than expected, i.e. $(\alpha(Z\alpha)^5)$. On the other side, the correction (10) is consistent with the preliminary estimate (see, e.g., [6]) because of its very small numerical coefficient. Next, it is not clear if the leading in $Z\alpha$ term gives a dominant contribution. E.g., in the case of recoil correction for carbon, the leading term is smaller than the next-to-leading term because of the small coefficients in it [8,9].

To estimate uncertainty related to the higher order terms, we note that the coefficients in the contribution of the free vacuum polarization [6]

$$\begin{aligned} \Delta g(\text{VP}) &= 2 \cdot \frac{\alpha}{\pi} \cdot \left[-\frac{8}{15} (Z\alpha)^4 + \frac{5\pi}{18} (Z\alpha)^5 \right] \\ &\simeq -0.34 \times \alpha (Z\alpha)^5 + 0.56 \times \alpha (Z\alpha)^6 \end{aligned} \quad (11)$$

are about unity in contrast to the light-by-light contributions (3) and (10),

$$\begin{aligned} \Delta g(\text{ML}) &\simeq 0.032 \times \alpha (Z\alpha)^5, \\ \Delta g(\text{EL}) &\simeq 0.072 \times \alpha (Z\alpha)^6. \end{aligned} \quad (12)$$

We consider an estimation $\pm \alpha (Z\alpha)^6$ for higher order magnetic-loop effects as a conservative one. It is below 10^{-10} at $Z < 6$, leads to $\Delta g \sim 1 \cdot 10^{-10}$ for carbon and $\Delta g \sim 6 \cdot 10^{-10}$ for oxygen. Our results are collected in the Table 1.

Ion	g	Ref.*
${}^4\text{He}^+$	2.002 177 406 7(1)	[17]
${}^{10}\text{Be}^{3+}$	2.001 751 574 5(4)	[17]
${}^{12}\text{C}^{5+}$	2.001 041 590 1(4)	[10]
${}^{16}\text{O}^{7+}$	2.000 047 020 1(8)	[10]

Table 1

The bound electron g factor in low- Z hydrogen-like ions with spinless nucleus. The uncertainty for the two-loop contribution is taken from [6]. Ref.* is related to the one-loop result for the self-energy contribution. For lighter atoms it is taken from [17] based on fitting data of [3], while for heavier isotopes we use the results of [10].

The experimental results for g are available for the ions of carbon and oxygen with a relative uncertainty of $2 \cdot 10^{-9}$ being limited by our knowledge of the electron mass [12]. However, their ratio is free of this uncertainty

$$g({}^{12}\text{C}^{5+})/g({}^{16}\text{O}^{7+}) = 1.000\,497\,273\,1(15), \quad (13)$$

and is in a fair agreement with the theoretical prediction

$$g({}^{12}\text{C}^{5+})/g({}^{16}\text{O}^{7+}) = 1.000\,497\,273\,3(3). \quad (14)$$

Calculation of the next-to-leading term of the magnetic-loop effects is in progress.

Acknowledgements

We are grateful to Peter Mohr, Günther Werth and Vladimir Ivanov for stimulating discussions. We thank the School of Physics at the University of New South Wales for their warm hospitality during the stay when this work has been done. The work of S.G.K. was supported in part by RFBR grant 00-02-16718, and the work of A.I.M. by UNSW.

References

- [1] H. Häffner, T. Beier, N. Hermanspahn, H.-J. Kluge, W. Quint, S. Stahl, J. Verdú, and G. Werth, Phys. Rev. Lett. **85**, 5308 (2000).
- [2] J. L. Verdú, S. Djekic, T. Valenzuela, H. Häffner, W. Quint, H. J. Kluge, and G. Werth, Can. J. Phys. to be published;
G. Werth, private communication.

- [3] Th. Beier, I. Lindgren, H. Persson, S. Salomonson, and P. Sunnergren, Phys. Rev. A **62**, 032510 (2000);
T. Beier, I. Lindgren, H. Persson, S. Salomonson, P. Sunnergren, Hyp. Int. **127**, 339 (2000).
- [4] S. G. Karshenboim, Phys. Lett. A **266**, 380 (2000).
- [5] S. G. Karshenboim, in *Hydrogen atom: Precision Physics of Simple Atomic System*, ed. S. G. Karshenboim et al., (Springer-Verlag, Berlin, Heidelberg, 2001) p. 651; E-print: hep-ph/0008227.
- [6] S. G. Karshenboim, V. G. Ivanov and V. M. Shabaev, JETP **93**, 477 (2001);
Can. J. Phys. **79**, 81 (2001).
- [7] T. Beier, H. Häffner, N. Hermanspahn, S. G. Karshenboim, H.-J. Kluge, W. Quint, S. Stahl, J. L. Verdú and G. Werth. Phys. Rev. Lett. **88**, 011603 (2002).
- [8] A. Yelkhovsky, E-print: hep-ph/0108091.
- [9] V. M. Shabaev and V. A. Yerokhin, E-print: physics/0110056.
- [10] V. A. Yerokhin, P. Indelicato and V. M. Shabaev, E-print: hep-ph/0205245.
- [11] P. J. Mohr and B. N. Taylor, Rev. Mod. Phys. **72**, 351 (2000).
- [12] D. L. Farnham, R. S. Van Dyck, Jr., and P. B. Schwinberg, Phys. Rev. Lett. **75**, 3598 (1995).
- [13] P. Papatzacos and K. Mork, Phys. Rep. **21**, 81 (1975).
- [14] A. I. Milstein and M. Schumacher, Phys. Rep. **243**, 183 (1994).
- [15] V. Costantini, B. De Tollis, and G. Pistoni, Nuovo Cimento **2A**, 733 (1971).
- [16] P. Papatzacos and K. Mork, Phys. Rev. **12**, 206 (1975).
- [17] S. G. Karshenboim and V. G. Ivanov, Can. J. Phys. to be published, hep-ph/0209145.