SOFTSUSY: a C++ program for calculating supersymmetric spectra

B.C. Allanach*,

* TH Division, CERN, CH 1211, Geneva, Switzerland

ABSTRACT: SOFTSUSY is a C++ program which accurately calculates the spectrum of superparticles in the Minimal Supersymmetric Standard Model (MSSM). The program solves the renormalisation group equations with theoretical constraints on soft supersymmetry breaking terms provided by the user. Weak-scale gauge coupling and fermion mass data (including one-loop finite MSSM corrections) are used as a boundary condition, as well as successful radiative electroweak symmetry breaking. The program can also calculate a measure of fine-tuning. The program structure has been designed to easily generalise to extensions of the MSSM. This article serves as a self-contained guide to prospective users, and indicates the conventions and approximations used. Sample results are compared with similar calculations in the literature.

KEYWORDS: Supersymmetric Standard Model, Beyond Standard Model.

Contents

1.	Introduction	2
	1.1 The Nature of the Physical Problem	2
	1.2 The Program	3
	1.3 Aims and Layout	3
2.	MSSM Parameters	4
	2.1 Supersymmetric Parameters	4
	2.2 SUSY Breaking Parameters	4
	2.3 Tree-Level Masses	5
3.	Calculation	6
	3.1 Below M_Z	7
	3.2 Initial Estimate	7
	3.3 Gauge and Yukawa Couplings	7
	3.4 MSSM Renormalisation	9
	3.5 Electroweak Symmetry Breaking	9
	3.6 SUSY Spectrum	10
	3.7 Fine Tuning	10
4.	Results	11
	4.1 Comparison with ISASUGRA	11
	4.2 mSUGRA Parameter Scan	12
A.	Sample Program	13
В.	Sample Output	16
C.	Switches and Constants	19
D.	Object Structure	20
	D.1 Linear Algebra	21
	D.2 General Structure	21
	D.3 RGE Class	22
	D.4 QedQcd Class	23
	D.5 MssmSusy Class	23
	D.6 MssmSoftsusy Class.	23

1. Introduction

The Minimal Supersymmetric Standard Model (MSSM) provides an attractive weakscale extension to the Standard Model. As well as solving the gauge hierarchy problem, it can be motivated by more fundamental models such as various string theories or supersymmetric grand unified theories. The MSSM provides a rich and complicated phenomenology. It predicts many states extra to the Standard Model (sparticles) and their indirect empirical effects and direct detection are vital for verification of the MSSM. Models that are more fundamental than the MSSM can provide stringent constraints upon the way supersymmetry (SUSY) is broken, with important implications for the spectrum which in turn affects the signatures available in experiments. It is therefore desirable to construct a calculational tool which may provide a spectrum and couplings of the MSSM sparticles so that studies of the capabilities of colliders, extraction of high scale parameters (if a signal is observed) and studies of constraints on the models are enabled. We present such a tool (SOFTSUSY) in this article.

1.1 The Nature of the Physical Problem

The determination of sparticle masses and couplings of SUSY particles in the Rparity conserving MSSM is the basic problem. Low energy data on Standard Model fermion masses, gauge couplings and electroweak boson masses are to be used as a constraint. SUSY radiative corrections from sparticle loops to these inputs depend upon the sparticle spectrum, and must be calculated. Theoretical constraints on the SUSY breaking parameters from a higher theory are often imposed at a high renormalisation scale, perhaps resulting from a supergravity or string theory. Often, the theoretical constraints drastically reduce the number of free parameters in the SUSY breaking sector (which numbers over 100 in the unconstrained case). These constraints then make phenomenological analysis tractable by reducing the dimensionality of parameter space sufficiently so that parameter scans over a significant volume of parameter space are possible. Finally, the MSSM parameters must also be consistent with a minimum in the Higgs potential which leads to the observed electroweak boson masses.

This problem has been addressed many times before in the literature (see for example [1, 2, 3, 4, 5]), with varying degrees of accuracy in each part of the calculation. It is our purpose here to provide a tool which will solve the problem with a high accuracy, including state-of-the-art corrections. Similar problems in the context of MSSM extensions¹ have also been studied. In anticipation of new forms of SUSY breaking constraints and new MSSM extensions, we designed the tool to be flexible and easily extended.

¹By MSSM extension, we mean an extension applicable near the weak scale.

1.2 The Program

SOFTSUSY has been written in object-oriented C++. Accuracy and generalisability have taken priority over running speed in the design. For example, full three family mass and Yukawa matrices are employed, rather than the more usual dominant third family approximation, as used in the other publicly released code ISASUGRA, which comprises part of the ISAJET package [5]. This choice slows the renormalisation group evolution significantly, but will facilitate studies of sparticle or quark mixing. The running time is not foreseen as a bottleneck because it is a matter of a couple of seconds on a modern PC, and will certainly be negligible compared to any Monte-Carlo simulation of sparticle production and decay in colliders. It is possible for the user to specify their own high scale boundary conditions for the soft SUSY breaking parameters without having to change the SOFTSUSY code.

The code can be freely obtained from the SOFTSUSY web-page, which, at the time of writing, resides at URL

http://allanach.home.cern.ch/allanach/softsusy.html.

SOFTSUSY is a tool whose output could be used for Monte-Carlo studies of MSSM sparticle searches [6] such as HERWIG [7]. It may also be used for more theoretical studies such as gauge or Yukawa unification, as was the case² in refs. [8, 9], quasi-fixed points [10, 11], or new patterns of SUSY breaking [12].

1.3 Aims and Layout

The main aims of this article are to provide a manual for the use of SOFTSUSY, to describe the approximations employed and the notation used (to allow for user generalisation), to display some SOFTSUSY results and to provide a comparison with the results of ISASUGRA, which solves the same physical problem.

The rest of this paper proceeds as follows: the relevant MSSM parameters are presented in sec. 2. The approximations employed are noted in sec. 3, but brevity requires that they are not explicit. However, a reference is given so that the precise formulae utilised may be obtained in each case. The algorithm of the calculation is also outlined. In sec. 4, we present some sample results of computations. We quantitatively compare the results from SOFTSUSY in a universal minimal SUGRA point to those obtained from ISASUGRA [5]. A parameter scan over a hyper-surface of universal minimal SUGRA is displayed to demonstrate a fine-tuning calculation. Technical information related to running and extending the program is placed in appendices. The sample program is listed in appendix A together with a brief explanation of its use and input file. The output of the program is displayed in appendix B and the use of switches and constants is explained in appendix C. Finally, in appendix D, a description of the relevant objects and their relation to each other is presented.

²The version of SOFTSUSY used was more approximate than the current version.

2. MSSM Parameters

In this section, we introduce the MSSM parameters in the SOFTSUSY conventions. Translations to the actual variable names used in the source code are shown in appendix D.

2.1 Supersymmetric Parameters

The chiral superfields of the MSSM have the following $G_{SM} = SU(3)_c \otimes SU(2)_L \otimes U(1)_Y$ quantum numbers

$$L: (1, 2, -\frac{1}{2}), \quad \bar{E}: (1, 1, 1), \qquad Q: (3, 2, \frac{1}{6}), \quad \bar{U}: (3, 1, \frac{2}{3}), \\ \bar{D}: (3, 1, -\frac{1}{3}), \quad H_1: (1, 2, -\frac{1}{2}), \quad H_2: (1, 2, \frac{1}{2}).$$

$$(2.1)$$

Then, the superpotential is written as

$$W = \epsilon_{ab} \left[(Y_E)_{ij} L_i^a H_1^b \bar{E}_j + (Y_D)_{ij} Q_i^{ax} H_1^b \bar{D}_{jx} + (Y_U)_{ij} Q_i^{ax} H_2^b \bar{U}_{jx} + \mu H_2^a H_1^b \right]$$
(2.2)

Throughout this section, we denote an SU(3) colour index of the fundamental representation by x, y, z = 1, 2, 3. The $SU(2)_L$ fundamental representation indices are denoted by a, b, c = 1, 2 and the generation indices by i, j, k = 1, 2, 3. ϵ_{ab} is the totally antisymmetric tensor, with $\epsilon_{12} = 1$. Note that the sign of μ is identical to the one in **ISASUGRA** [5], but is in the opposite convention to ref. [3]. Presently, real Yukawa couplings only are included. All MSSM running parameters are in the \overline{DR} scheme. The Higgs vacuum expectation values (VEVs) are $\langle H_i^0 \rangle = v_i$ and $\tan \beta = v_2/v_1$. g_i are the MSSM \overline{DR} gauge couplings and g_1 is defined in the Grand Unified normalisation $g_1 = \sqrt{5/3g'}$, where g' is the Standard Model hypercharge gauge coupling. Elements of fermion mass matrices are given by

$$(m_u)_{ij} = \frac{1}{\sqrt{2}} (Y_U)_{ij} v_2, \qquad (m_{d,e})_{ij} = \frac{1}{\sqrt{2}} (Y_{D,E})_{ij} v_1$$
 (2.3)

for the up quark, down quark and charged lepton matrices respectively.

2.2 SUSY Breaking Parameters

The soft SUSY breaking parameters are in the notation of Berger, Barger and Ohmann [2]. The trilinear scalar interaction potential is

$$V_{3} = \epsilon_{ab} \left[\tilde{u}_{ix_{R}}^{*}(U_{A})_{ij} \tilde{Q}_{j_{L}}^{xa} H_{2}^{b} + \tilde{d}_{ix_{R}}^{*}(D_{A})_{ij} \tilde{Q}_{j_{L}}^{xa} H_{2}^{b} + \tilde{e}_{i_{R}}^{*}(E_{A})_{ij} \tilde{L}_{j_{L}}^{a} H_{2}^{b} \right],$$
(2.4)

where fields with a tilde are the scalar components of the superfield with the identical capital letter. Note that

$$(A_{U,D,E})_{ij} = (U_A, D_A, E_A)_{ij} / (Y_{U,D,E})_{ij}$$
(2.5)

(no summation on i, j) are often referred to in the literature as soft A-parameters.

The scalar bilinear SUSY breaking terms are contained in the potential

$$V_{2} = m_{H_{1}}^{2} H_{1a}^{*} H_{1}^{a} + m_{H_{2}}^{2} H_{2a}^{*} H_{2}^{a} + \tilde{Q}_{ixa}^{*} (m_{\tilde{Q}}^{2})_{ij} \tilde{Q}_{j}^{xa} + \tilde{L}_{ia}^{*} (m_{\tilde{L}}^{2})_{ij} \tilde{L}_{j}^{a} + \tilde{u}_{i}^{x} (m_{\tilde{u}}^{2})_{ij} \tilde{u}_{jx}^{*} + \tilde{d}_{i}^{xa} (m_{\tilde{d}}^{2})_{ij} \tilde{d}_{jxa}^{*} + \tilde{e}_{i}^{xa} (m_{\tilde{e}}^{2})_{ij} \tilde{e}_{jxa}^{*} - \mu B \epsilon_{ab} H_{1}^{a} H_{2}^{b}.$$
(2.6)

Writing the bino as \tilde{b} , $\tilde{w}^{A=1,2,3}$ as the unbroken-SU(2)_L gauginos and $\tilde{g}^{X=1...8}$ as the gluinos, the gaugino mass terms are contained in the Lagrangian

$$\mathcal{L}_G = \frac{1}{2} \left(M_1 \tilde{b} \tilde{b} + M_2 \tilde{w}^A \tilde{w}^A + M_3 \tilde{g}^X \tilde{g}^X \right) + h.c.$$
(2.7)

2.3 Tree-Level Masses

Here we suppress any gauge indices and follow the notation of ref. [3] closely. The Lagrangian contains the neutralino mass matrix as $-\tilde{\psi}^{0T}\mathcal{M}_{\tilde{\psi}^0}\tilde{\psi}^0 + \text{h.c.}$, where $\tilde{\psi}^0 = (-i\tilde{b}, -i\tilde{w}^3, \tilde{h}_1, \tilde{h}_2)^T$ and

$$\mathcal{M}_{\tilde{\psi}^{0}} = \begin{pmatrix} M_{1} & 0 & -M_{Z}c_{\beta}s_{W} & M_{Z}s_{\beta}s_{W} \\ 0 & M_{2} & M_{Z}c_{\beta}c_{W} & -M_{Z}s_{\beta}c_{W} \\ -M_{Z}c_{\beta}s_{W} & M_{Z}c_{\beta}c_{W} & 0 & -\mu \\ M_{Z}s_{\beta}s_{W} & -M_{Z}s_{\beta}c_{W} & -\mu & 0 \end{pmatrix}.$$
 (2.8)

We use s and c for sine and cosine, so that $s_{\beta} \equiv \sin \beta$, $c_{\beta} \equiv \cos \beta$ and $s_W(c_W)$ is the sine (cosine) of the weak mixing angle. The 4 by 4 neutralino mixing matrix is an orthoganol matrix O with real entries, such that $O^T \mathcal{M}_{\tilde{\psi}^0} O$ is diagonal. The neutralinos χ_i^0 are defined such that their absolute masses increase with increasing *i*. Some of their mass values can be negative.

We make the identification $\tilde{w}^{\pm} = (\tilde{w}^1 \mp i\tilde{w}^2)/\sqrt{2}$ for the charged winos and $\tilde{h}_1^-, \tilde{h}_2^+$ for the charged higgsinos. The Lagrangian contains the chargino mass matrix as $-\tilde{\psi}^{-T}\mathcal{M}_{\tilde{\psi}^+}\tilde{\psi}^+ + h.c.$, where $\tilde{\psi}^+ = (-i\tilde{w}^+, \tilde{h}_2^+)^T$, $\tilde{\psi}^- = (-i\tilde{w}^-, \tilde{h}_1^-)^T$ and

$$\mathcal{M}_{\tilde{\psi}^+} = \begin{pmatrix} M_2 & \sqrt{2} M_W s_\beta \\ \sqrt{2} M_W c_\beta & \mu \end{pmatrix}.$$
(2.9)

This matrix is then diagonalised by 2 dimensional rotations through angles θ_L , θ_R in the following manner:

$$\begin{pmatrix} c_{\theta_L} & s_{\theta_L} \\ -s_{\theta_L} & c_{\theta_L} \end{pmatrix} \mathcal{M}_{\tilde{\psi}^+} \begin{pmatrix} c_{\theta_R} & -s_{\theta_R} \\ s_{\theta_R} & c_{\theta_R} \end{pmatrix} = \begin{pmatrix} m_{\chi_1}^+ & 0 \\ 0 & m_{\chi_2}^+ \end{pmatrix}$$
(2.10)

where $m_{\chi_i}^+$ could be negative, with the mass parameter of the lightest chargino being in the top left hand corner.

At tree level the gluino mass, $m_{\tilde{g}}$, is given by M_3 .

Strong upper bounds upon the intergenerational scalar mixing exist [13] and in the following we assume that such mixings are negligible. The tree-level squark and slepton masses for the family *i* are found by diagonalising the following mass matrices $\mathcal{M}_{\tilde{f}}$ defined in the $(\tilde{f}_{iL}, \tilde{f}_{iR})^T$ basis:

$$\begin{pmatrix} (m_{\tilde{Q}}^2)_{ii} + m_{ui}^2 + (\frac{1}{2} - \frac{2}{3}s_W^2)M_Z^2 c_{2\beta} & m_{u_i}\left((A_U)_{ii} - \mu \cot \beta\right) \\ m_{u_i}\left((A_U)_{ii} - \mu \cot \beta\right) & (m_{\tilde{u}}^2)_{ii} + m_{u_i}^2 + \frac{2}{3}s_W^2 M_Z^2 c_{2\beta} \end{pmatrix} , \qquad (2.11)$$

$$\begin{pmatrix} (m_{\tilde{Q}}^2)_{ii} + m_{d_i}^2 + (\frac{1}{2} - \frac{1}{3}s_W^2)M_Z^2 c_{2\beta} & m_{d_i} \left((A_D)_{ii} - \mu \tan \beta \right) \\ m_{d_i} \left((A_D)_{ii} - \mu \tan \beta \right) & (m_{\tilde{d}}^2)_{ii} + m_{d_i}^2 - \frac{1}{3}s_W^2 M_Z^2 c_{2\beta} \end{pmatrix} , \qquad (2.12)$$

$$\begin{pmatrix} (m_{\tilde{L}}^2)_{ii} + m_{e_i}^2 + (\frac{1}{2} - s_W^2) M_Z^2 c_{2\beta} & m_{e_i} \left((A_E)_{ii} - \mu \tan \beta \right) \\ m_{e_i} \left((A_E)_{ii} - \mu \tan \beta \right) & (m_{\tilde{e}}^2)_{ii} + m_{e_i}^2 - s_W^2 M_Z^2 c_{2\beta} \end{pmatrix} , \qquad (2.13)$$

 m_f, e_f are the mass and electric charge of fermion f respectively. The mixing of the first two families is suppressed by a small fermion mass, which we approximate to zero. The sfermion mass eigenstates are given by

$$\begin{pmatrix} m_{\tilde{f}_1} & 0\\ 0 & m_{\tilde{f}_2} \end{pmatrix} = \begin{pmatrix} c_f & s_f\\ -s_f & c_f \end{pmatrix} \mathcal{M}_{\tilde{f}} \begin{pmatrix} c_f & -s_f\\ s_f & c_f \end{pmatrix}$$
(2.14)

where c_f is the cosine of the sfermion mixing angle, $\cos \theta_f$, and s_f the sine. θ_f are set in the convention that the two mass eigenstates are in no particular order and $\theta_f \in [-\pi/4, \pi/4]$. The sneutrinos of one family are not mixed and their masses are given by

$$m_{\tilde{\nu}_i} = (m_{\tilde{L}}^2)_{ii} + \frac{1}{2} M_Z^2 c_{2\beta}.$$
 (2.15)

The CP-even gauge eigenstates (H_1^0, H_2^0) are rotated by the angle α into the mass eigenstates $(H^0 h^0)$ as follows,

$$\begin{pmatrix} H^0 \\ h^0 \end{pmatrix} = \begin{pmatrix} c_{\alpha} & s_{\alpha} \\ -s_{\alpha} & c_{\alpha} \end{pmatrix} \begin{pmatrix} H^0_1 \\ H^0_2 \end{pmatrix} .$$
(2.16)

 $m_{h^0} < m_{H^0}$ by definition, and $\alpha \in [-\pi/4, 3\pi/4]$. The CP-odd and charged Higgs masses are

$$m_{A^0}^2 = B\mu(\tan\beta + \cot\beta), \qquad m_{H^\pm}^2 = m_{A^0}^2 + M_W^2$$
 (2.17)

at tree level.

3. Calculation

We now show the algorithm used to perform the calculation. Standard Model parameters (fermion and gauge bosons masses, the fine structure constant α , the Fermi constant from muon decay G_F^{μ} and $\alpha_3(M_Z)$) are used as constraints. The soft SUSY breaking parameters and the superpotential parameter μ are then the free parameters. However, in what follows, $|\mu|$ is constrained by M_Z and $\tan \beta$ is traded for B as an input parameter. Therefore, the total list of unconstrained input parameters is: any fundamental soft SUSY breaking breaking parameters (except B), $\tan \beta$ and the sign of μ . First we describe the evolution of the low-energy Standard Model input parameters below M_Z , then detail the rest of the algorithm.

3.1 Below M_Z

 $\alpha(M_Z)$, $\alpha_s(M_Z)$ are first evolved to 1 GeV using 3 loop QCD and 1 loop QED [14, 15, 16] with step-function decoupling of fermions at their running masses. We have checked that the contribution from 2-loop matching [17] is negligible; the 3-loop contribution effect is an order of magnitude larger. Then, the two gauge couplings and all Standard Model fermion masses except the top mass are run to M_Z . The β functions of fermion masses are taken to be zero at renormalisation scales below their running masses. The parameters at M_Z are used as the low energy boundary condition in the rest of the evolution.

3.2 Initial Estimate

The algorithm proceeds via the iterative method, and therefore an approximate initial guess of MSSM parameters is required. For this, the third family \overline{DR} Yukawa couplings are approximated by

$$h_t(Q) = \frac{m_t(Q)\sqrt{2}}{v\sin\beta}, \qquad h_{b,\tau}(Q) = \frac{m_{b,\tau}(Q)\sqrt{2}}{v\cos\beta},$$
 (3.1)

where v = 246.22 GeV is the Standard Model Higgs VEV and $Q = m_t(m_t)$ is the renormalisation scale. The \overline{MS} values of fermion masses are used for this initial estimate. The fermion masses and α_s at the top mass are obtained by evolving the previously obtained fermion masses and gauge couplings from M_Z to m_t (with the same accuracy). The electroweak gauge couplings are estimated by $\alpha_1(M_Z) =$ $5\alpha(M_Z)/(3c_W^2)$, $\alpha_2(M_Z) = \alpha(M_Z)/s_W^2$. Here, s_W is taken to be the on-shell value. These two gauge couplings are then evolved to m_t with 1-loop Standard Model β functions, including the effect of a light higgs (without decoupling it). In this initial guess, no SUSY threshold effects are calculated. The gauge and Yukawa couplings are then evolved to the unification scale M_X with the one-loop MSSM β functions, where the user-supplied boundary condition on the soft terms is applied. Also, $\mu(M_X) = \operatorname{sgn}(\mu) \times 1$ GeV and $B(M_X) = 0$ are imposed. The whole system of MSSM soft parameters and SUSY couplings is then evolved to 1-loop order to M_Z . At M_Z , the tree-level electroweak symmetry breaking (EWSB) conditions are applied [6] to predict μ and B. The masses and mixings of MSSM superparticles are then calculated at tree-level order by using the SUSY parameters (and B) calculated at M_Z . The resulting set of MSSM parameters is then used as the initial guess for the iterative procedure described below.

3.3 Gauge and Yukawa Couplings

Figure 1 shows the iterative procedure, starting from the top. The whole calculation is currently performed in the dominant third family approximation, i.e. all Yukawa couplings are set to zero except for $h_{t,b,\tau}$. First of all, the one-loop radiative corrections are applied to the gauge and Yukawa couplings. For these, we

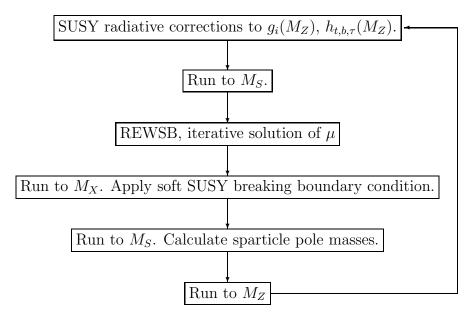


Figure 1: Iterative algorithm used to calculate the SUSY spectrum. Each step (represented by a box) is detailed in the text. The initial step is the uppermost one. M_S is the scale at which the EWSB conditions are imposed, as discussed in the text. M_X is the scale at which the high energy SUSY breaking boundary conditions are imposed.

rely heavily on ref. [3] by Bagger, Matchev, Pierce and Zhang $(BMPZ)^3$. The full one-loop supersymmetric contributions to $m_t(M_Z)$ including logarithmic and finite contributions (Eqs. (D.16)-(D.18) of BMPZ) are employed⁴. The full corrections are necessary because the region of valid EWSB is very sensitive to $m_t(m_t)$ [6]. The squark-gluino and squark-chargino contributions to $m_b(M_Z)$ that are enhanced by either μ or tan β are added using eqs. (13),(14),(15) of BMPZ. Chargino masses are set to M_2 and μ respectively in these corrections. Both finite and leading logarithmic corrections are included. The resulting chargino masses are valid to a few percent [3] and identical approximations are used to calculate $m_{\tau}(M_Z)$ (eq. (16) of BPMZ), which receives contributions from sneutrino-chargino loops. The one-loop \overline{DR} values for $m_t(M_Z), m_b(M_Z), m_{\tau}(M_Z)$ are then substituted with the one-loop \overline{DR} value of vinto eq. (2.3) to calculate the third family \overline{DR} Yukawa couplings at M_Z .

Full one-loop corrections to $g_i(M_Z)$ are included. The treatment of electroweak gauge couplings follows from appendix C of BMPZ, and includes: two-loop corrections from the top, electroweak boson and the lightest CP-even Higgs. $\alpha(M_Z)$ receives corrections from two-loop QED and QCD corrections. Because the EWSB constraints tend to depend sensitively upon $g_{1,2}(M_Z)$, accurate values for them are determined iteratively. An estimate of the \overline{DR} value of s_W^2 is used to yield a better

³Whenever a reference to an equation in BPMZ is made, it is understood that the sign of μ must be reversed.

⁴Following BMPZ, the two-loop \overline{MS} QCD contribution $\Delta m_t/m_t = -1.11\alpha_s^2$ is added, assuming it to be close to the \overline{DR} value.

estimate until the required accuracy is reached (usually within 3 or 4 iterations). The QCD coupling is modified by gluino, squark and top loops as in eqs. (2),(3) of BMPZ.

3.4 MSSM Renormalisation

All soft breaking and SUSY parameters are then evolved to the scale

$$M_S \equiv \sqrt{m_{\tilde{t}_1} m_{\tilde{t}_2}},\tag{3.2}$$

where [18] the scale dependence of the electroweak breaking conditions is smallest. Throughout the iteration described here, the renormalisation group evolution (RGE) employs three family, 2-loop MSSM β functions for the supersymmetric parameters [2], except for tan β , which is evolved to one-loop in the third family approximation [18]. The SUSY breaking parameters are evolved to one-loop order except for the gaugino masses, where two-loop corrections have been implemented. There is no step-function decoupling of sparticles: this is taken into account at leading logarithmic order in the radiative corrections previously calculated at M_Z and in the calculation of the physical sparticle spectrum at M_S , described below. All β functions are real and include 3 family (and mixing) contributions.

3.5 Electroweak Symmetry Breaking

The full one-loop EWSB conditions at this scale are then employed to calculate $B(M_S)$ and $\mu(M_S)$. $\mu(M_S)$ requires an iterative solution because the tadpoles depend upon the value of μ assumed. The symmetry breaking condition for μ can be phrased as [3]

$$\mu^{2} = \frac{1}{2} \left(\tan 2\beta \left[(m_{H_{2}}^{2} - t_{2}/v_{2}) \tan \beta - (m_{H_{1}}^{2} - t_{1}/v_{1}) \cot \beta \right] - M_{Z}^{2} - \Re \Pi_{ZZ}^{T}(M_{Z}^{2}) \right),$$
(3.3)

where t_i are the tadpole contributions, M_Z is the pole Z mass and Π_{ZZ}^T is the transverse Z self-energy. The value of μ coming from the tree-level EWSB condition (Eq. 3.3, with $\Re \Pi_{ZZ}^T = t_i = 0$) is utilised as an initial guess, then the one-loop contributions in the tadpoles and self-energy terms are added to provide a new value of $\mu(M_S)$. The tadpole corrections are then calculated using the new value of $\mu(M_S)$ and the procedure is repeated until it converges to a given accuracy. $B(M_S)$ is then determined by using the value of $\mu(M_S)$ in the EWSB

$$B = \frac{-s_{2\beta}}{2\mu} \left(m_{H_1}^2 + m_{H_2}^2 - t_1/v_1 - t_2/v_2 + 2\mu^2 \right)$$
(3.4)

The ensemble of MSSM parameters are then evolved using the β functions detailed above to the user supplied scale M_X . The user-supplied boundary conditions are then imposed upon the soft terms before the model is evolved back down to M_S . The superparticle mass spectrum is determined at this scale. Because μ and B are more scale independent at M_S , the Higgs, neutralino and chargino masses also ought to be more scale independent by determining them at this scale.

3.6 SUSY Spectrum

In the following description of the approximations involved in the calculation of the superparticle spectrum, it is implicit that where M_Z or M_W appear in the tree-level mass matrices, their full one-loop \overline{DR} values are employed as defined in BPMZ eqs. (D.2), (D.3). The running value of $s_W(\mu) = e(\mu)/q_2(\mu)$ is also employed. The neutralino and chargino masses are determined by an approximation to the full oneloop result. This consists of neglecting off-diagonal terms and setting their masses to $M_{1,2}$ or $|\mu|$ in the correction. All sparticle mixing is ignored in the correction term, g'/g is neglected, quark masses are set to zero, the squarks are approximated to be degenerate with mass squared $(m_{\tilde{Q}}^2)_{11}$ (the sleptons with mass squared $(m_{\tilde{L}}^2)_{11}$) and $m_{h^0} = M_Z, m_{H^0} = m_{H^+} = m_{A^0}.$ h_{τ} is neglected. These approximations induce errors of order $(\alpha/4\pi)M_Z^2/\mu^2$ and $(\alpha/4\pi)M_Z^2/m_{A^0}^2$, which could be large if μ gets close to zero, as is often the case close to the boundary of correct EWSB. Eqs. (25), (27), (31)of BPMZ are used, and the resulting chargino and neutralino masses are accurate to better than 2% [3]. The gluino mass is calculated to full one-loop order, as in BPMZ eqs. (D.43), (D.44). Quark masses are neglected in the one-loop corrections to the squark mass for the first two families and electroweak corrections are neglected for all squark masses, as in BPMZ eqs. (33),(34). For the third family of squarks, corrections enhanced by $m_{t,b}$ are included, the mixing of charginos and neutralinos is neglected and $m_{H^0} = m_{H^+} = m_{A^0}$ is assumed. BPMZ eqs. (35)-(40) then give the radiative corrections to the third family squark mass matrices.

The pseudoscalar Higgs mass m_{A^0} is determined to full one-loop order as in eq. (E.6) of BMPZ in order to reduce its scale dependence, which can be large [19]. All one-loop corrections except the charged Higgs self-energy are included in the determination of the charged Higgs pole mass (eq. (E.7) of BMPZ). The two CPeven Higgs masses are determined as in ref. [20], including one and two-loop finite and logarithmic terms in the top/stop sector. Non top-stop corrections were included to one-loop order, but the only mixing terms included are those of the sbottoms [21]. For slepton pole masses, the tree-level result is used.

Finally, the running MSSM parameters are evolved back down to M_Z . The whole process is iterated as shown in figure 1, until the parameters $\mu(M_Z)$, $B(M_Z)$, $m_{H_1}^2(M_Z)$, $m_{H_2}^2(M_Z)$ all converge to better than the desired accuracy.

3.7 Fine Tuning

We now detail the fine-tuning calculation. As lower bounds on superpartner masses are pushed up by colliders, m_{H_1} and m_{H_2} may be forced to be much larger than M_Z if they are related to the other superparticle masses, as is the case for example in the case of minimal supergravity. Then μ in eq. (3.3) is almost equal to the right hand side, the splitting being M_Z^2 . But μ has a different origin to the SUSY breaking parameters and the balancing appears unnatural. Various measures have been proposed in order to quantify the apparent cancellation, for example ref.s [22, 23]. The definition of naturalness c_a of a 'fundamental' parameter *a* employed here is [23]

$$c_a \equiv \left| \frac{\partial \ln M_Z^2}{\partial \ln a} \right|. \tag{3.5}$$

From a choice of a set of fundamental parameters defined at the scale M_X : $\{a_i\}$, the fine-tuning of a particular model is defined to be $c = \max(c_a)$. $\{a_i\}$ are any parameters in the user supplied boundary condition on the soft supersymmetry breaking parameters augmented by $h_t(M_X)$, $\mu(M_X)$ and $B(M_X)$. The derivatives in eq. (3.5) are calculated by numerically finding the derivative of $M_Z^{pole} = \hat{M}_Z + \Re \Pi_{ZZ}^T(M_Z^2)$ in eq. (3.3). The input parameters are changed slightly (one by one), then the MSSM parameter ensemble is run from M_X to M_S where the sparticle mass spectrum is determined along with the corresponding \overline{MS} Higgs VEV parameter $v^2 \equiv v_1^2 + v_2^2$. First of all, $\tan \beta(M_S)$ is determined by inverting eq. (3.4) and the resulting value is utilised in a version of eq. (3.3) inverted to give M_Z^{pole} in terms of the other parameters. The resulting value of M_Z^{pole} is the prediction for the new changed input parameters, and its derivative is determined by examining its behaviour as the initial changes in input parameters tend to zero.

4. Results

We now compare the output of the code with that of ISASUGRA to determine the level of agreement, then provide the spectra of a parameter scan.

4.1 Comparison with ISASUGRA

For the explicit comparison, we pick LHC universal (SUGRA) point II defined in the ATLAS TDR [24]:

$$m_0 = 400 \text{ GeV}, \ M_{1/2} = 400 \text{ GeV}, \ A_0 = 0, \ \tan \beta = 10, \ \mu > 0.$$
 (4.1)

We also use $m_t^{pole} = 174.3 \text{ GeV}$, $\alpha_s^{\overline{MS}}(M_Z) = 0.119$ and $M_X = 1.9 \times 10^{19} \text{ GeV}$ as the unification scale. These input parameters are the ones provided in the sample program code detailed in appendix A. The SUSY spectrum was determined and is displayed in table 1 together with the percentage difference to the **ISASUGRA** result. As can be seen from table 1, the masses agree to around 2%. The largest discrepancy lies in the weak gaugino sector where the masses are up to 3.4% different to the **ISASUGRA** value. We have checked that the other SUGRA points 1,3,4,5 provide similar levels of agreement. Note that the maximum fine-tuning parameter (often taken

M_g	m_{u_L}	$m_{u_R^c}$	m_{d_L}	$m_{d_R^c}$	m_{b_1}	m_{b_2}	m_{t_1}	m_{t_2}	m_{ν_e}	m_{e_L}	$m_{e_R^c}$	$m_{\nu_{\tau}}$
947	922	891	922	888	829	885	670	885	478	484	430	476
0.9	2.4	1.9	2.0	1.8	1.5	1.7	0.0	2.2	0.6	0.4	0.5	0.6
m_{τ_1}	$m_{ au_2}$	$m_{\chi^0_1}$	$m_{\chi^0_2}$	$m_{\chi^0_3}$	$m_{\chi^0_4}$	$m_{\chi_1^+}$	$m_{\chi_2^+}$	m_{h^0}	m_{H^0}	m_{A^0}	$m_{H^{\pm}}$	
425	484	164	307	496	514	305	515	119	693	675	683	
1.0	0.6	2.5	3.4	2.4	1.9	2.7	1.9	2.6	1.3	1.2	0.7	

Table 1: Comparison of SUSY spectra in ISASUGRA and SOFTSUSY at SUGRA point 2: $m_0 = M_{1/2} = 400 \text{ GeV}, A_0 = 0 \text{ GeV}, \tan \beta = 10, \mu > 0$. We also use $m_t^{pole} = 174.3 \text{ GeV}, \alpha_s^{\overline{MS}}(M_Z) = 0.119$ and $M_U = 1.9 \times 10^{19}$ GeV. The SOFTSUSY masses in GeV are shown in normal type-face, and the modulus of the percentage difference with the mass calculated by ISASUGRA is displayed in bold-face underneath.

to be the overall definition of fine-tuning) for this point is $c_{\mu} = 119.1$. At various stages of the calculation, there are accuracy choices which can produce differences in the calculation results. The number of loops used to perform the RGE is one obvious choice, but also there can be differences in input parameters, treatment of threshold effects (inclusion of finite terms or logarithmic re-summation), scale of imposition of EWSB etc. **ISASUGRA** is an independent calculation to **SOFTSUSY** and the level agreement between the two provides a verification of the validity of both programs. We also obtain rough ~10% level agreement with the **SUSPECT** [4] program, but we neglect to perform a detailed comparison because a new more accurate release is forthcoming.

4.2 mSUGRA Parameter Scan

We now show a scan over part of universal mSUGRA parameter space using SOFTSUSY. Setting $\mu > 0$, $\tan \beta = 10$, we scan over a range $m_0 = 100 - 4000$ GeV and $M_{1/2} = 100 - 1000$ GeV. The constraints and fine-tuning are displayed in figure 2. The area marked 'REWSB' is incompatible with radiative EWSB and is roughly consistent with other recent calculations (see for example figure 1a of ref. [25]). The black region to the left of the REWSB region is excluded from the LEP2 limit [26] $m_{\chi_1^{\pm}} > 83$ GeV. The small black region to the top-left of the plot is excluded by the requirement that the LSP be neutral. The dashed line displays the LHC SUSY search reach, as calculated in ref. [6]. The fine-tuning in the background shows that the LHC can exclude fine-tunings up to 210 for $\mu > 0$ and $\tan \beta = 10$. c_{h_t} has not been included in this fine-tuning calculation. The white curves display contours of equal lightest Higgs mass and are labelled in GeV. Thus, if m_h^0 is below⁵ 118 GeV, as suggested by the recent LEP2 signal [27, 28, 29], the LHC will discover SUSY

 $^{{}^{5}}$ We allow for a ± 3 GeV theoretical error in the determination of the MSSM Higgs mass

particles (this analysis applies for $\tan \beta = 10$ and $\mu > 0$, but the result is more general [30]). However, $m_{h^0} < 118$ GeV also implies that the fine-tuning parameter is less than 95 for $\tan \beta = 10$, $A_0 = 0$ and $\mu > 0$.

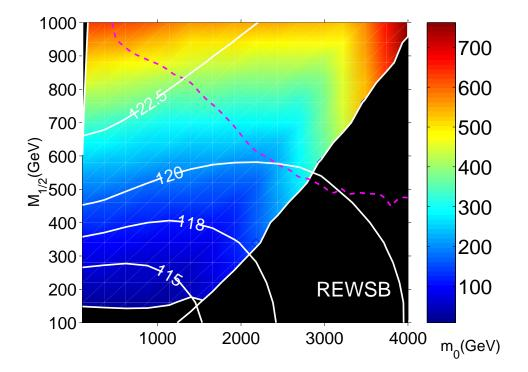


Figure 2: Fine-tuning and constraints on SUGRA parameter space for $\mu > 0$ and $\tan \beta = 10$. Blacked out regions are ruled out by lack of correct EWSB marked ('REWSB'), the LEP2 limit on the chargino mass (bottom left) and the requirement of a neutral lightest supersymmetric particle (top left). The background colour density records the fine-tuning parameter, as defined by the colour bar to the right. The white contours are of equal lightest Higgs mass, as labelled in GeV and the dotted line records the LHC search reach.

A. Sample Program

We now present the sample program from which it is possible to run SOFTSUSY in a simple fashion. The most important features of the objects are described in appendix D. The sample program has the following form:

// Test code for public release
// Ben Allanach 27.02.2001
#include "complex.h"
#include "def.h"
#include "linalg.h"

```
#include "lowe.h"
#include "rge.h"
#include "softsusy.h"
#include "susy.h"
#include "utils.h"
#include "numerics.h"
// User supplied routine. Inputs m at the unification scale, and uses
// inputParameters vector to output m with high energy soft boundary
// conditions.
void sugraBcs(MssmSoftsusy & m, const DoubleVector & inputParameters)
{
  double m0 = inputParameters.display(1);
  double m12 = inputParameters.display(2);
  double a0 = inputParameters.display(3);
  // Sets scalar soft masses equal to m0, fermion ones to m12 and sets the
  // trilinear scalar coupling to be a0
  m.standardSugra(m0, m12, a0);
  return;
}
// outputs vector for use in above routine given SUGRA parameters
// m0,m12,a0
void translateSugra(DoubleVector & pars, double m0, double m12,
    double a0)
{
  pars(1) = m0; pars(2) = m12; pars(3) = a0;
}
int main()
{
 // Sets format of output: 2 decimal places
  outputCharacteristics(4);
  cout << "\n\n\nSOFTSUSY test program, Ben Allanach 2001.\n";</pre>
  cout << "If you use SOFTSUSY, please refer to this article\n\n\n";</pre>
  // Parameters used
  double m0 = 400., m12 = 400., a0 = 0., mgut = 1.9e16, tanb = 10.;
  int sgnMu = 1, accuracy = 3; // accuracy = 3 implies all loop/finite
// corrections will be used
```

```
// initialise the data from the input file "massIn"
  cout << "Low energy data:\n";</pre>
  QedQcd oneset;
  readIn(oneset, "massIn");
  // run the quark masses and QED,QCD gauge couplings (to 1 and 3 loops
  // respectively) up to MZ
  oneset.toMz();
  cout << "\nWith masses run to MZ (except top):\n" << oneset;</pre>
  DoubleVector pars(3); translateSugra(pars, m0, m12, a0);
  // Return r as an MssmSoftsusy object consistent with unification
  // given by sugraBcs at mgut and the low energy data in oneset to
  // accuracy epsilon
  const double epsilon = 1.0e-5;
  MssmSoftsusy r(lowOrg(sugraBcs, mgut, pars, sgnMu, tanb, oneset,
 accuracy, epsilon));
  cout << "\nSoft SUSY object consistent with universal SUGRA and \nmO="
       << m0 << ", m12=" << m12 << ", a0=" << a0 << ":\n";
  cout << r;
  cout << "Problems with point: " << r.displayProblem();</pre>
  // Calculate fine tuning with respect to parameters given in pars (and
  // mu, B, ht)
  DoubleVector ft(6); ft = r.fineTune(sugraBcs, pars, mgut);
  cout << "\n\nFine tuning vector with respect to (in order):" << endl</pre>
       << "user defined parameters, mu, B, ht, ie (m0,m12,a0,mu,B,ht)";
  cout << ft;</pre>
}
```

The low energy data is encoded in the QedQcd object and must be provided. Above, the function readIn is employed to read in quark masses and mixings from an input file massIn. An example of this input file is:

```
m_u: 2.50000e-03 m_c: 1.25000e+00 m_t: ? m_t^pole: 1.74300e+02
m_d: 6.00000e-03 m_s: 1.22500e-01 m_b: 4.20000e+00
m_e: 5.10999e-04 m_M: 1.05638e-01 m_T: 1.77703e+00
a_e: 7.81965e-03 a_s: 1.190e-01 (Q): 9.11882e+01
lps: 3 thr: 1
```

The numbers supplied in this file are (respectively) $m_u(1 \text{ GeV})$, $m_c(m_c)$, $m_t(m_t)$ (irrelevant here), the pole top mass m_t^{pole} , $m_d(1 \text{ GeV})$, $m_s(1 \text{ GeV})$, $m_b(m_b)$, $m_e(m_e)$, $m_\mu(m_\mu)$, $m_\tau(m_\tau) \alpha(Q)$, $\alpha_s(Q)$, the renormalisation scale Q(GeV), the number of QCD loops utilised and finally the inclusion of step-function threshold effects in the QCD evolution (1), or not (0). The masses are given in units of GeV. The scale dependent quantities in this object are then evolved to M_Z by the method toMz, to provide the low-scale empirical boundary condition for the rest of the calculation. The user must supply a void function that sets the supersymmetry breaking parameters from an input DoubleVector. In the sample code given above, this function is sugraBcs and is applied to the MssmSoftsusy object at the user-supplied scale mgut. It calls the MssmSoftsusy method standardSugra(m0, m12, a0), which sets all scalar masses equal to m0, all gaugino masses to m12 and all trilinear scalar couplings to a0, in the standard universal fashion. Finally, fineTune performs the fine-tuning calculation on the same SUGRA point.

The spectrum produced by the test program is summarised in table 1 and compared to the calculation of ISASUGRA. The actual output is displayed in appendix B.

B. Sample Output

```
SOFTSUSY test program, Ben Allanach 2001.
If you use SOFTSUSY, please refer to this article
Low energy data:
mU: 2.5000e-03 mC: 1.2500e+00 mt: 1.6661e+02 mt^pole: 1.7430e+02
mD: 6.0000e-03 mS: 1.2250e-01 mB: 4.2000e+00
mE: 5.1100e-04 mM: 1.0564e-01 mT: 1.7770e+00
aE: 7.8196e-03 aS: 1.1900e-01 scale: 9.1188e+01
loops: 3
                  thresh: 1
With masses run to MZ (except top):
mU: 1.0393e-03 mC: 6.0043e-01 mt: 1.6661e+02 mt<sup>p</sup>ole: 1.7430e+02
mD: 2.5080e-03 mS: 5.1205e-02 mB: 2.8070e+00
mE: 5.0266e-04 mM: 1.0391e-01 mT: 1.7519e+00
aE: 7.8196e-03 aS: 1.1900e-01 scale: 9.1188e+01
loops: 3
                  thresh: 1
Soft SUSY object consistent with universal SUGRA and
```

```
m0=4.0000e+02, m12=4.0000e+02, a0=0.0000e+00:
```

```
SUSY breaking MSSM parameters
UA(3,3):
0.0000e+00 0.0000e+00 0.0000e+00
0.0000e+00 0.0000e+00 0.0000e+00
0.0000e+00 0.0000e+00 -7.3561e+02
UD(3,3):
0.0000e+00 0.0000e+00 0.0000e+00
0.0000e+00 0.0000e+00 0.0000e+00
0.0000e+00 0.0000e+00 -1.8249e+02
UE(3,3):
0.0000e+00 0.0000e+00 0.0000e+00
0.0000e+00 0.0000e+00 0.0000e+00
0.0000e+00 0.0000e+00 -2.5007e+01
mQLsq(3,3):
 1.0143e+06 0.0000e+00 0.0000e+00
0.0000e+00 1.0143e+06 0.0000e+00
0.0000e+00 0.0000e+00 8.1955e+05
mURsq(3,3):
9.5437e+05 0.0000e+00 0.0000e+00
0.0000e+00 9.5437e+05 0.0000e+00
0.0000e+00 0.0000e+00 5.7710e+05
mDRsq(3,3):
9.4651e+05 0.0000e+00 0.0000e+00
0.0000e+00 9.4651e+05 0.0000e+00
0.0000e+00 0.0000e+00 9.3426e+05
mLLsq(3,3):
2.3567e+05 0.0000e+00 0.0000e+00
0.0000e+00 2.3567e+05 0.0000e+00
0.0000e+00 0.0000e+00 2.3383e+05
mSEsq(3,3):
1.8360e+05 0.0000e+00 0.0000e+00
0.0000e+00 1.8360e+05 0.0000e+00
0.0000e+00 0.0000e+00 1.7992e+05
B: 1.3507e+02 mH1sq: 2.1547e+05 mH2sq: -3.3023e+05
Gaugino masses(1,3):
1.5777e+02 3.0632e+02 9.9429e+02
Gravitino mass M3/2: 0.0000e+00
_____
Physical MSSM parameters
mh^0: 1.1866e+02 mA^0: 6.7529e+02 mH^0: 6.9255e+02 mH^+-: 6.8264e+02
alpha: -1.0284e-01
sneutrinos(1,3):
```

```
4.7809e+02 4.7809e+02 4.7635e+02
mU<sup>~</sup>(2,3):
9.2213e+02 9.2213e+02 8.8463e+02
8.9148e+02 8.9148e+02 6.6952e+02
mD^{(2,3)}:
9.2179e+02 9.2179e+02 8.2889e+02
8.8818e+02 8.8818e+02 8.8497e+02
mE^{(2,3)}:
4.8425e+02 4.8425e+02 4.8419e+02
4.3024e+02 4.3024e+02 4.2451e+02
thetat: -4.5292e-01 thetab: 1.8111e-01 thetatau: -1.7239e-01
mGluino: 9.4699e+02
charginos(1,2):
3.0536e+02 5.1545e+02
thetaL: -3.7894e-01 thetaR: -2.5430e-01
neutralinos(1,4):
1.6366e+02 3.0653e+02 -4.9609e+02 5.1452e+02
neutralino mixing matrix (4,4):
9.9288e-01 6.0686e-02 -4.2075e-02 -9.3453e-02
-2.7030e-02 9.5072e-01 6.0766e-02 3.0284e-01
1.0705e-01 -2.5145e-01 7.0152e-01 6.5817e-01
-4.4690e-02 1.7096e-01 7.0881e-01 -6.8291e-01
Higgs VEV: 2.4376e+02
Data set:
mU: 1.0393e-03 mC: 6.0043e-01 mt: 1.6661e+02 mt^pole: 1.7430e+02
mD: 2.5080e-03 mS: 5.1205e-02 mB: 2.8070e+00
mE: 5.0266e-04 mM: 1.0391e-01 mT: 1.7519e+00
aE: 7.8196e-03 aS: 1.1900e-01 scale: 9.1188e+01
loops: 3
               thresh: 1
lsp is neutralino of mass 1.6366e+02 GeV
      _____
Supersymmetric parameters
Y^U(3,3):
0.0000e+00 0.0000e+00 0.0000e+00
0.0000e+00 0.0000e+00 0.0000e+00
0.0000e+00 0.0000e+00 8.9597e-01
Y^D(3,3):
0.0000e+00 0.0000e+00 0.0000e+00
0.0000e+00 0.0000e+00 0.0000e+00
0.0000e+00 0.0000e+00 1.4797e-01
Y^E(3,3):
0.0000e+00 0.0000e+00 0.0000e+00
0.0000e+00 0.0000e+00 0.0000e+00
```

1.0988e+02

After the output of the input QedQcd object and then the values it takes when evolved to M_Z , the result of the iteration algorithm in sec. 3 is output in the form of a MssmSoftsusy object. The soft SUSY breaking parameters were defined in sec. 2.2, and are listed in appendix D.6. First of all, the soft SUSY breaking parameters are displayed. In order, they are the up, down and charged lepton trilinear scalar matrices (in units of GeV). Next come the mass squared values of the left-handed squarks, right-handed up squarks, right-handed down squarks, left-handed sleptons, right-handed charged sleptons in GeV². B, $m_{H_1}^2$, $m_{H_2}^2$ and gaugino mass parameters follow. The parameter, $m_{3/2}$ (not used here) is the VEV of a compensator superfield in anomaly-mediation [12] and completes the SUSY breaking parameter list.

Physical MSSM parameters follow. The pole masses and mixing parameters are previously listed in sec. 2.3, and are detailed in appendix D.6. All masses are in units of GeV, and all mixing angles are given in radians. Respectively, there is: m_{h^0} , m_{A^0} , m_{H^0} , m_{H^0} and α . Scalar sparticle masses $m_{\tilde{\nu}}$, $m_{\tilde{u}}$, $m_{\tilde{d}}$, $m_{\tilde{e}}$ follow, as well as the mixing angles θ_t , θ_b , θ_{τ} . The gauginos are listed (in order): $m_{\tilde{g}}$, $m_{\chi^{\pm}}$, θ_L , θ_R , m_{χ^0} and O. The \overline{DR} Higgs VEV $v(M_S)$ is then listed, followed by the \overline{MS} low energy data used as a boundary condition at M_Z . Finally, the identity of the lightest supersymmetric particle is shown, together with its mass.

Supersymmetric parameters (see sections 2.1,D.5) are displayed next: Yukawa matrices Y^U, Y^D, Y^E , $\tan \beta, g_i$, the accuracy level of the calculation, bilinear superpotential μ parameter, renormalisation scale and maximum number of loops used for RGE.

Any associated problems such as negative mass-squared scalars or inconsistent EWSB are flagged next. None of these are printed because the SUGRA II point displayed has none of these problems. Finally, as calculated in sec. 3.7, the fine-tuning parameters c_{m_0} , $c_{M_{1/2}}$, c_{A_0} , c_{μ} , c_B , c_{h_t} are shown.

C. Switches and Constants

The file def.h contains the switches and constants. If they are changed, the code

must be recompiled in order to use the new values. Table 2 shows the most important parameters in def.h, detailing the default values that the constants have. All data on masses and couplings has been obtained using the latest particle data group numbers [31]. def.h also contains default values for un-initialised QedQcd objects, but we neglect these because they are not utilised here.

variable	default	description
PRINTOUT	0	Level of output during iteration [*]
EPS	10^{-5}	Accuracy of calculation [*]
EPSTOL	$10^{-14} \times \text{Eps}$	Underflow accuracy
GMU	$1.16637 \ 10^{-5}$	G_{μ} , Fermi constant from muon decay
MZ	91.1882	Z pole mass M_Z
MW	80.419	W pole mass M_W
ALPHAEMO	1/137.036	fine structure constant α

Table 2: Switches and constants. Starred entries have more explanation in the text. All masses are in units of GeV and G_{μ} is in units of GeV².

Setting PRINTOUT to a non-zero value gives additional information on each successive iteration. If PRINTOUT>0, a warning flag is produced when the overall iteration finishes. The predicted values of M_Z^{pole} and $\tan \beta(M_S)$ after iteration convergence are also output⁶. The level of convergence, $\mu(M_S)$, $B(M_S)$ and M_Z are output with each iteration, as well as a flag if the object becomes non-perturbative. PRINTOUT>1 produces output on the fine-tuning calculation. The predicted values of M_Z^{pole} and $\tan \beta(M_S)$ are output with each variation in the initial inputs. A warning flag is produced when a negative-mass squared scalar is present. PRINTOUT>2 prints output on the sub-iterations that determine $\mu(M_S)$ and $s_W(M_S)$.

EPS sets the accuracy of the whole calculation. The iteration of the MSSM EWSB parameters is required to converge to a fractional accuracy smaller than EPS. Sub-iterations are required to converge to a better accuracy than $10^{-2} \times \text{EPS}$ for s_W and $10^{-4} \times \text{EPS}$ for μ . The accuracy of the Runge-Kutta RGE changes from iteration to iteration but is proportional to the value of EPS.

D. Object Structure

We now go on to sketch the objects and their relationship. This is necessary information for generalisation beyond the MSSM. Only methods and data which are deemed important for prospective users are mentioned here, but there are many others within the code itself.

⁶Note that the input value of $\tan \beta$ is the value at M_Z .

D.1 Linear Algebra

The SOFTSUSY program comes with its own linear algebra classes: Complex, DoubleVector, DoubleMatrix, ComplexVector, ComplexMatrix. Constructors of the latter four objects involve the dimensions of the object, which start at 1. Complex objects are constructed with their real and imaginary parts respectively. For example, to define a vector $a_{i=1,2,3}$, a matrix $m_{i=1...3,j=1...4}$ of type double and a Complex number b = 1 - i:

DoubleVector a(3); DoubleMatrix m(3, 4); Complex b(1.0, -1.0);

Obvious algebraic operators between these classes (such as multiplication, addition, subtraction) are defined with overloaded operators *, +, - respectively. Elements of the vector and matrix classes are referred to with brackets (). DoubleVector and DoubleMatrix classes are contained within each of the higher level objects that we now describe.

D.2 General Structure

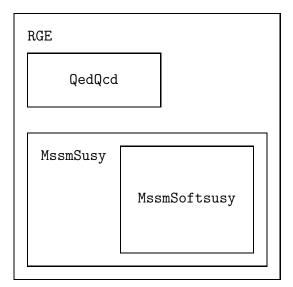


Figure 3: Heuristic high-level object structure of SOFTSUSY. Inheritance is displayed by enclosure.

From a RGE point of view, a particular quantum field theory model consists of a set of couplings and masses defined at some renormalisation scale μ . A set of β functions describes the evolution of the parameters and masses to a different scale μ' . This concept is embodied in an abstract RGE object, which contains the methods required to run objects of derived classes to different renormalisation scales. The other objects displayed in figure 3 are particular instances of RGE, and therefore inherit from it. QedQcd objects consist of data on the quark and lepton masses and gauge couplings. It contains the β functions for running in an effective QED \otimes QCD theory below m_t .

An object of class MssmSusy contains the Yukawa couplings, and the three gauge couplings of the MSSM. It also contains the superpotential μ term (not to be confused with the renormalisation scale) and tan β , the ratio of the two Higgs doublet VEVs. Its β functions are valid in the exact SUSY limit of the MSSM. The major part of the code resides within the MssmSoftsusy class. Objects of this type have all the functionality of MssmSusy, with soft SUSY breaking terms added. It also contains an object of type QedQcd which contains weak scale empirical data. Code in the MssmSoftsusy class organises and performs the main parts of the calculation.

$D.3\ \mbox{RGE}\ Class$

The data and important methods in RGE are presented in table 3. Each of the higher level objects described in this appendix have explicitly named display and set methods that are used to access or change the data contained within each object. In table 3 (as in the following tables in this section), these accessing methods are listed on the same row as the relevant data variable.

data variable		methods	
double mu= μ	renormalisation scale	setMu	
	(GeV)	displayMu	
int numpars	number of scale dependent	setPars	
	parameters	howMany	
int loops	accuracy of RGE	setLoops	
		displayLoops	
int thresholds	accuracy level of threshold	setThresholds	
	computation	displayThresholds	
method	function		
DoubleVector display()	displays all running parame	ters (*)	
<pre>void set(DoubleVector)</pre>	sets all running parameters $(*)$		
OoubleVector beta displays beta functions of all running parameters		ll running parameters (*)	
runs object to new value of mu		mu	

Table 3: Abstract RGE class. (*) indicates that derived objects must contain these methods (see text).

The RGE method runto(mup, eps) will automatically run any derived object to the scale mup with a fractional accuracy of evolution eps. In order to define this evolution, any object that inherits from an RGE must contain three methods: display, set, beta shown in table 3. DoubleVector display() const must return a vector containing all masses and couplings of the object, in some arbitrary user-defined order. void set(const DoubleVector & v) must set these couplings given a DoubleVector v defined in the same order as the display function. DoubleVector beta() const must then return the β functions in a DoubleVector defined as

$$\beta_i = \frac{da_i}{d\ln\mu},\tag{D.1}$$

where a_i denotes any mass or coupling of the model. The ordering of the a_i must be identical in each of the three methods.

D.4 QedQcd Class

data variable		methods	
DoubleVector a	\overline{MS} gauge couplings	setAlpha	
$\alpha(\mu), \alpha_s(\mu)$		displayAlpha	
DoubleVector m	running fermion masses	setMass	
$m_f(\mu)$	vector (19) (GeV)	displayMass	
double mtpole	pole top mass	setPoleMt	
m_t^{pole}	(GeV)	displayPoleMt	
method	function		
runGauge	runs gauge couplings <i>only</i>		
toMt, toMZ	toMZ runs fermion masses and gauge couplings		
	from Q' to m_t^{pole} or M_Z		

Table 4: QedQcd class. Q' is defined in the text.

The QedQcd class contains a DoubleVector of quark and lepton \overline{MS} masses $(m_f = m_{u,d,e,c,s,\mu,t,b,\tau}(\mu))$, as shown in table 4. Its contents may be printed to standard output or read from standard input (with the same format in each case) by using the operators << or >>, as can all the non-abstract objects mentioned in this section. The methods toMz(), toMt() act on an initial object defined with each fermion mass m_f defined at a scale

$$Q' = \max(1 \text{ GeV}, m_f(m_f)) \tag{D.2}$$

and gauge couplings at M_Z .

D.5 MssmSusy Class

The operators <<, >> have been overloaded to write or read a MssmSusy object to/from a file stream. Table 5 shows the data variables and important methods contained in the class. For the Yukawa and gauge couplings, methods exist to either set (or display) one element or a whole matrix or vector of them.

D.6 MssmSoftsusy Class.

MssmSoftSusy objects contain a structure sPhysical encapsulating the physical information on the superparticles, as shown in table 6. Another structure within MssmSoftsusy of type sProblem flags various potential problems with the object, for example the lack of radiative EWSB or negative mass squared scalars (excluding the Higgs mass squared parameters). This structure is shown in table 7. In addition, the method test prints out if any of the possible data variables flagging problems are true. The higgsUfb flag is true if

$$m_{H_1}^2 + 2\mu^2 + m_{H_2}^2 - 2|\mu B| < 0$$
(D.3)

data variable		methods
DoubleMatrix u, d, e	Yukawa couplings	setYukawaElement
$(Y_U)_{ij}, (Y_D)_{ij}, (Y_E)_{ij}$	(3 by 3 matrix)	setYukawaMatrix
		displayYukawaElement
		displayYukawaMatrix
DoubleVector g	MSSM gauge couplings	setAllGauge
g_i	$(1\ldots 3)$ vector	setGaugeCoupling
		displayGauge
		displayGaugeCoupling
smu	bilinear Higgs superpotential	setSusyMu
μ	parameter	displaySusyMu
tanb	ratio of Higgs VEVs (at	setTanb
aneta	current renormalisation scale)	displayTanb
method	function	
setDiagYukawas	calculates and sets all diagonal	Yukawa couplings
	given fermion masses and a Hig	ggs VEV
getMasses	calculates quark and lepton ma	asses from Yukawa
	couplings	
getQuarkMixing	mixes quark Yukawa couplings	from mass to weak basis
getQuarkMixedYukawas	s sets all entries of quark Yukawa couplings given fermion	
	masses, Higgs VEV and CKM	matrix

Table 5: MssmSusy class.

is not satisfied, implying that the desired electroweak minimum is either a maximum or a saddle-point of the tree-level Higgs potential [2]. The contents of sPhysical and sProblem can be output with overloaded << operators.

MssmSoftsusy data variables and accessors can be viewed in table 8 and the most important high-level methods are displayed in table 9. addAmsb() adds anomaly mediated supersymmetry breaking terms [32] to the model's soft parameters. Such terms are proportional to the VEV of a compensator superfield, so $m_{3/2}$ in table 8 must have been set before addAmsb is used.

The method mpzCharginos returns the 2 by 2 complex diagonalisation matrices U, V that result in positive chargino masses, as defined in ref. [3]. The method mpzNeutralinos is present in order to convert O to the complex matrix N defined in ref. [3] that would produce only positive neutralino masses. The operators <<, >> have been overloaded to write or read MssmSoftusy objects or sPhysical structures to/from a file stream.

The driver routine for the RGE evolution and unification calculation is

MssmSoftsusy lowOrg

data variable	description
DoubleVector mhiggs	$(1 \dots 4)$ vector of h^0, A^0, H^0, H^{\pm} masses
DoubleVector mnsu	vector of $m_{\tilde{\nu}_{i=13}}$ masses
DoubleVector mch,mneut	vectors of $m_{\chi^{\pm}_{i=12}}, m_{\chi^{0}_{i=14}}$ respectively
double mGluino	gluino mass $m_{\tilde{g}}$
DoubleMatrix mixNeut	4 by 4 orthoganol neutralino mixing matrix O
double thetaL, thetaR	$\theta_{L,R}$ chargino mixing angles
double thetat, thetab	$\theta_{t,b}$ sparticle mixing angles
double thetatau, thetaH	θ_{τ}, α sparticle and Higgs mixing angles
DoubleMatrix mu, md, me	(2 by 3) matrices of up squark, down squark and
	charged slepton masses
double t10V1Ms, t20V2Ms	tadpoles t_1/v_1 and t_2/v_2 evaluated at M_S

Table 6: sPhysical structure. Masses are pole masses, and stored in units of GeV. Mixing angles are in radian units.

data variable	flags
noConvergence	the main iteration routine doesn't converge
tachyon	a non-Higgs scalar has negative mass squared
muSqWrongSign	μ^2 from eq. (3.3) has opposite sign to that specified
b	B from eq. (3.4) has incorrect sign
higgsUfb	eq. $(D.3)$ is not satisfied
nonperturbative	a Landau pole was reached below the unification scale

Table 7: sProblem structure. All data variables are boolean values.

```
(void (*boundaryCondition)(MssmSoftsusy &, const DoubleVector &),
double mx, const DoubleVector & pars, int sgnMu, double tanb,
const QedQcd & oneset, int accuracy, double epsilon)
```

The user-supplied boundaryCondition function sets the soft parameters according to the elements of the supplied DoubleVector at mx, as discussed in appendix A. pars contains the actual DoubleVector of soft SUSY breaking parameters. sgnMu is the sign of the superpotential μ parameter, tanb is the value of $\tan \beta(M_Z)$ required and oneset contains the M_Z scale low energy data. accuracy gives the level of accuracy of the spectrum calculations (the recommended value is 3, which includes all available radiative corrections) and epsilon gives the fractional accuracy to which the EWSB parameters should converge (1.0e-2 to 1.0e-6 works fine).

The fine tuning (as defined in sec. 3) can be calculated with the method

data		methods
QedQcd dataset	M_Z boundary condition on	setData
	Standard Model couplings	displayDataSet
DoubleVector mGaugino	$(1 \dots 3)$ vector of gaugino	setGauginoMass
$M_{1,2,3}$	mass parameters	displayGaugino
DoubleMatrix ua,da,ea	(3 by 3) matrix of trilinear	setTrilinearElement
U_A, D_A, E_A	soft terms (GeV)	displayTrilinearElement
		displaySoftA
DoubleMatrix mQLsq	(3 by 3) matrices of soft	setSoftMassElement
mURsq,mDRsq,mLLsq	SUSY breaking masses	setSoftMassMatrix
mSEsq	(GeV^2)	displaySoftMassSquared
$(m^2_{\tilde{Q}_L}), (m^2_{\tilde{u}_R}), (m^2_{\tilde{d}_R}),$		
$(m_{\tilde{L}_L}^2), (m_{\tilde{e}_R}^2)$		
double m32	compensator VEV [*]	setM32
$m_{3/2}$	(GeV)	
double HiggsVevMs	Higgs VEV parameter	setHiggsVevMs
$v(M_S)$	(GeV)	displayHiggsVevMs
double b,mH1sq,mH2sq	Bilinear Higgs parameters	setB
$B, m_{H_1}^2, m_{H_2}^2$	(GeV, GeV^2, GeV^2)	setMh1Squared
		setMh2Squared
		displayB
		displayMh1Squared
		displayMh2Squared
sPhysical physpars	sparticle pole masses	setPhys
	and mixings	displayPhys
		overwriteTadpole1Ms
		overwriteTadpole2Ms
sProblem problem	flags potential problems	flagNonperturbative
		flagTachyon
		flagB
		flagMusqwrongsign
		flagHiggsUfb
		flagAllproblems

Table 8: MssmSoftsusy class data and accessor methods. An asterisk indicates that additional information can be found in the text.

This function should only be applied to an MssmSoftsusy object which has been output by lowOrg. mx is the unification scale and boundaryCondition is the function that sets the unification scale soft parameters, as discussed above. The method outputs the fine-tuning of a parameter $a_{i=1...n}$ in the bcPars(n+3) DoubleVector, with

name	function
lowOrg	Driver routine for whole calculation [*]
addAmsb	Adds AMSB soft terms to current object [*]
standardSugra	Sets all universal soft terms
universalScalars	Sets universal scalar masses
universalGauginos	Sets universal gaugino masses
universalTrilinears	Sets universal soft breaking trilinear couplings
itLowsoft	Performs the iteration between M_Z and
	unification scale
${\tt sparticleThresholdCorrections}$	\overline{DR} radiative corrections to Standard Model
	couplings at M_Z
physical	Calculates sparticle pole masses and mixings
rewsb	Sets μ , B from EWSB conditions
mpzNeutralino	Gives mixing matrices required to make
	neutralino masses positive [*]
mpzChargino	Gives mixing matrices required to make
	chargino masses positive [*]
fineTune	Calculates fine-tuning for soft parameters [*]
	and h_t
getVev	Calculates VEV v at current scale
calcSinthdrbar	Calculates s_W at current scale
calcMs	Calculates M_S
printShort	short list of important parameters printed out
	to standard output in columns
printLong	long list of important parameters printed out
	to standard output in columns

Table 9: MssmSoftsusy methods and related functions. Functions marked with an asterisk are mentioned in the text.

the $(n+1, n+2, n+3)^{th}$ element of **bcPars** being the fine-tuning with respect to the Higgs potential parameters (μ and B) and the top Yukawa coupling (h_t) respectively. **fineTune** is an optional feature.

Acknowledgments

We would like to thank J. Hetherington for valuable bug finding and coding suggestions, J. Holt and F. Krauss for suggestions on the draft, D. Ross for information on the Passarino-Veltman integrals and K. Matchev for other useful discussions.

References

- G. G. Ross and R. G. Roberts, Minimal supersymmetric unification predictions, Nucl. Phys. B377 (1992) 571–592.
- [2] V. Barger, M. S. Berger, and P. Ohmann, The supersymmetric particle spectrum, Phys. Rev. D49 (1994) 4908–4930, [hep-ph/9311269].
- [3] D. M. Pierce, J. A. Bagger, K. Matchev, and R. jie Zhang, Precision corrections in the minimal supersymmetric standard model, Nucl. Phys. B491 (1997) 3–67, [hep-ph/9606211].
- [4] MSSM Working Group Collaboration, J. K. A. Djouadi and G. Moultaka, Suspect: a program for the supersymmetric spectrum, hep-ph/9901246.
- [5] H. Baer, F. E. Paige, S. D. Protopopescu, and X. Tata, *Isajet 7.48: A monte carlo event generator for p p, anti-p p, and e+ e- reactions*, hep-ph/0001086.
- [6] B. C. Allanach, J. P. J. Hetherington, M. A. Parker, and B. R. Webber, Naturalness reach of the large hadron collider in minimal supergravity, JHEP 08 (2000) 017, [hep-ph/0005186].
- [7] G. Corcella et. al., Herwig 6: An event generator for hadron emission reactions with interfering gluons (including supersymmetric processes), JHEP 01 (2001) 010, [hep-ph/0011363].
- [8] S. A. Abel, B. C. Allanach, F. Quevedo, L. Ibanez, and M. Klein, Soft susy breaking, dilaton domination and intermediate scale string models, JHEP 12 (2000) 026, [hep-ph/0005260].
- B. C. Allanach, A. Dedes, and H. K. Dreiner, 2-loop supersymmetric renormalisation group equations including r-parity violation and aspects of unification, Phys. Rev. D60 (1999) 056002, [hep-ph/9902251].
- [10] S. A. Abel and B. C. Allanach, Quasi-fixed points and charge and colour breaking in low scale models, JHEP 07 (2000) 037, [hep-ph/9909448].
- [11] S. A. Abel and B. C. Allanach, Ruling out the mssm at the low tan(beta) fixed point, Phys. Lett. B431 (1998) 339–346, [hep-ph/9803476].
- [12] B. C. Allanach and A. Dedes, *R-parity violating anomaly mediated supersymmetry breaking*, JHEP 06 (2000) 017, [hep-ph/0003222].
- [13] F. Gabbiani, E. Gabrielli, A. Masiero, and L. Silvestrini, A complete analysis of fcnc and cp constraints in general susy extensions of the standard model, Nucl. Phys. B477 (1996) 321–352, [hep-ph/9604387].
- [14] S. G. Gorishnii, A. L. Kataev, S. A. Larin, and L. R. Surguladze, Corrected three loop qcd correction to the correlator of the quark scalar currents and gamma (tot) (h0 → hadrons), Mod. Phys. Lett. A5 (1990) 2703–2712.

- [15] O. V. Tarasov, A. A. Vladimirov, and A. Y. Zharkov, The gell-mann-low function of qcd in the three loop approximation, Phys. Lett. B93 (1980) 429–432.
- [16] S. G. Gorishnii, A. L. Kataev, and S. A. Larin, Next next-to-leading perturbative qcd corrections and light quark masses, Phys. Lett. B135 (1984) 457.
- [17] K. G. Chetyrkin, B. A. Kniehl, and M. Steinhauser, Strong coupling constant with flavour thresholds at four loops in the ms-bar scheme, Phys. Rev. Lett. 79 (1997) 2184–2187, [hep-ph/9706430].
- [18] J. A. Casas, J. R. Espinosa, and H. E. Haber, The higgs mass in the mssm infrared fixed point scenario, Nucl. Phys. B526 (1998) 3–20, [hep-ph/9801365].
- [19] A. Katsikatsou, A. B. Lahanas, D. V. Nanopoulos, and V. C. Spanos, On the radiative corrections to the pseudo-scalar higgs boson mass, Phys. Lett. B501 (2001) 69–77, [hep-ph/0011370].
- [20] S. Heinemeyer, W. Hollik, and G. Weiglein, The mass of the lightest mssm higgs boson: A compact analytical expression at the two-loop level, Phys. Lett. B455 (1999) 179–191, [hep-ph/9903404].
- [21] H. E. Haber, R. Hempfling, and A. H. Hoang, Approximating the radiatively corrected higgs mass in the minimal supersymmetric model, Z. Phys. C75 (1997) 539–554, [hep-ph/9609331].
- [22] R. Barbieri and A. Strumia, About the fine-tuning price of lep, Phys. Lett. B433 (1998) 63-66, [hep-ph/9801353].
- [23] B. de Carlos and J. A. Casas, One loop analysis of the electroweak breaking in supersymmetric models and the fine tuning problem, Phys. Lett. B309 (1993) 320–328, [hep-ph/9303291].
- [24] ATLAS Collaboration, H. Abramowicz et. al., Detector and physics performance tdr, volume ii, Technical Report CERN/LHCC 99-15 (1999).
- [25] H. Baer, C. Balazs, J. Ferrandis, and X. Tata, Impact of muon anomalous magnetic moment on supersymmetric models, hep-ph/0103280.
- [26] A. Dedes and A. E. Faraggi, *D-term spectroscopy in realistic heterotic-string models*, *Phys. Rev.* D62 (2000) 016010, [hep-ph/9907331].
- [27] ALEPH Collaboration, R. Barate et. al., Observation of an excess in the search for the standard model higgs boson at aleph, Phys. Lett. B495 (2000) 1–17, [hep-ex/0011045].
- [28] OPAL Collaboration, G. Abbiendi et. al., Search for the standard model higgs boson in e+ e- collisions at s**(1/2) = 192-gev - 209-gev, Phys. Lett. B499 (2001) 38-52, [hep-ex/0101014].

- [29] DELPHI Collaboration, P. Abreu et. al., Search for the standard model higgs boson at lep in the year 2000, Phys. Lett. B499 (2001) 23–37, [hep-ex/0102036].
- [30] J. Ellis, G. Ganis, D. V. Nanopoulos, and K. A. Olive, What if the higgs boson weighs 115-gev?, Phys. Lett. B502 (2001) 171–180, [hep-ph/0009355].
- [31] Particle Data Group Collaboration, D. E. Groom et. al., Review of particle physics, Eur. Phys. J. C15 (2000) 1.
- [32] L. Randall and R. Sundrum, Out of this world supersymmetry breaking, Nucl. Phys. B557 (1999) 79, [hep-th/9810155].