# Understanding Hadron Structure Using Lattice QCD<sup>\*</sup>

J. W. Negele<sup>a</sup>

<sup>a</sup>Center for Theoretical Physics, Massachusetts Institute of Technology, 77 Massachusetts Avenue, Cambridge, Massachusetts 02139, USA

Numerical evaluation of the path integral for QCD on a discrete space-time lattice has been used to calculate ground state matrix elements specifying moments of quark density and spin distributions. This talk will explain how these matrix elements have been calculated in full QCD using dynamical quarks, show how physical extrapolation to the chiral limit including the physics of the pion cloud resolves previous apparent conflicts with experiment, and describe the computational resources required for a definitive comparison with experiment.

### 1. INTRODUCTION

The structure of hadrons differs profoundly from that of other familiar many body systems. Unlike electrons in atoms or nucleons in nuclei, quarks are confined in the nucleon. Whereas photons can be subsumed into the Coulomb potential in atomic physics and pions can be subsumed into the nucleon-nucleon potential in nuclear physics, gluons are essential degrees of freedom in light hadrons that carry half the momentum and have important nonperturbative topological excitations. Since nonperturbative QCD is presently intractable analytically, the goal of this work is to use lattice field theory to solve QCD with controlled errors to provide a quantitative understanding of the rich quark and gluon structure of the nucleon and to obtain insight into how QCD actually works to produce this structure.

Decades of high energy scattering experiments have now provided detailed experimental knowledge of the light cone distributions of quarks and gluons in the nucleon, so this work addresses the use of lattice QCD to understand the observed distribution of the quark density and helicity. Using the operator product expansion, it is possible to calculate moments of quark distributions, and I will discuss here the first calculations in full QCD[1,2]. A major puzzle in the field has been the fact that quenched calculations of these moments, which ignore quark-antiquark excitations of the Dirac sea, disagree with experiment at the 20-50% level. I will show that contrary to some conjectures, at the quark masses accessible in practical calculations, including quark loops does not alter the results significantly. Rather, I will argue that the physical origin of the discrepancy with experiment has been incorrect extrapolation to the physical quark mass, and will show how extrapolation incorporating the leading non-analytic behavior required by chiral

<sup>\*</sup>Work supported in part by the U.S. Department of Energy (DOE) under cooperative research agreement #DE-FC02-94ER40818. MIT-CTP-3162

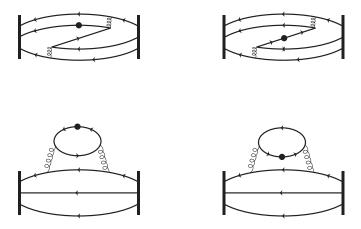


Figure 1. Connected (upper row) and disconnected (lower row) diagrams contributing to hadron matrix elements. The left column shows typical contributions of quarks and the right column shows contributions of antiquarks

symmetry produces consistent results for the moments of quark distributions. In addition, we have also compared full QCD results with configurations that have been cooled to remove all the gluon contributions except for those of instantons and shown that the qualitative behavior of the moments is reproduced by the instanton content of the gluon configurations.

# 2. MOMENTS OF QUARK DISTRIBUTIONS IN THE PROTON

By the operator product expansion, moments of the following linear combinations of quark and antiquark distributions in the proton

$$\langle x^n \rangle_q = \int_0^1 \mathrm{d}x \, x^n (q(x) + (-1)^{n+1} \bar{q}(x))$$

$$\langle x^n \rangle_{\Delta q} = \int_0^1 \mathrm{d}x \, x^n (\Delta q(x) + (-1)^n \Delta \bar{q}(x))$$

$$\langle x^n \rangle_{\delta q} = \int_0^1 \mathrm{d}x \, x^n (\delta q(x) + (-1)^{n+1} \delta \bar{q}(x))$$

$$(1)$$

are related to the following matrix elements of twist-2 operators

$$\langle PS|\bar{\psi}\gamma^{\{\mu_{1}}iD^{\mu_{2}}\cdots iD^{\mu_{n}\}}\psi|PS\rangle = 2\langle x^{n-1}\rangle_{q}P^{\{\mu_{1}}\cdots P^{\mu_{n}\}}$$
(2)  
$$\langle PS|\bar{\psi}\gamma^{\{\mu_{1}}\gamma_{5}iD^{\mu_{2}}\cdots iD^{\mu_{n}\}}\psi|PS\rangle = 2\langle x^{n-1}\rangle_{\Delta q}MS^{\{\mu_{1}}P^{\mu_{2}}\cdots P^{\mu_{n}\}}$$
(2)  
$$\langle PS|\bar{\psi}\sigma^{[\alpha\{\mu_{1}]}\gamma_{5}iD^{\mu_{2}}\cdots iD^{\mu_{n}\}}\psi|PS\rangle = 2\langle x^{n-1}\rangle_{\delta q}MS^{[\alpha}P^{\{\mu_{1}]}P^{\mu_{2}}\cdots P^{\mu_{n}\}}.$$

Here,  $q = q_{\uparrow} + q_{\downarrow}$ ,  $\Delta q = q_{\uparrow} - q_{\downarrow}$ ,  $\delta q = q_{\top} + q_{\perp}$ , x denotes the momentum fraction carried by the quark, and  $\{\}$  and [] denote symmetrization and antisymmetrization respectively. We note that odd moments  $\langle x^n \rangle_q$  are obtained from deep inelastic electron or muon scattering structure functions  $F_1$  or  $F_2$ , even moments of  $\langle x^n \rangle_{\Delta q}$  are determined from  $g_1$ , and these moments are proportional to the quantities  $v_{n+1}$  and  $a_n$  defined in ref.[3]. In addition,  $g_2$ also determines the quantity  $d_n$ 

$$\langle PS|\bar{\psi}\gamma^{[\sigma}\gamma_5 iD^{\{\mu_1\}}\cdots iD^{\mu_n\}}\psi|PS\rangle = \frac{1}{n}d_nS^{[\sigma}P^{\{\mu_1\}}\cdots P^{\mu_n\}}$$
(3)

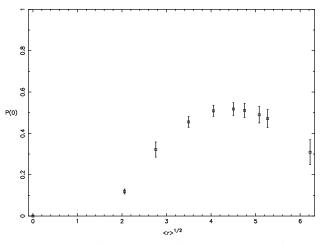


Figure 2. Overlap between smeared source and proton ground state as a function of the source RMS radius. The overlap for zero smearing is approximately  $10^{-4}$ 

Even moments  $\langle x^n \rangle_q$  are obtained from deep inelastic neutrino scattering, and in addition, a variety of other processes have contributed to what is now a detailed empirical knowledge of the quark and antiquark distributions in the nucleon. We will subsequently compare our results with moments calculated from the CTEQ, MRS, and GRV global fits to the world supply of data.

#### 3. CALCULATION OF MATRIX ELEMENTS

Proton matrix elements of the operators in Eq.2 are calculated by evaluating the connected and disconnected diagrams shown in Fig. 1. Note that both the connected and disconnected diagrams each receive contributions from quarks and antiquarks. Depending on the moment, by Eq.1, the sum of the diagrams yields either the sum or difference of the moments of the quark and antiquark distributions. In the past, there has been some confusion on this point: because the connected diagrams are called the valence quark distribution and experimentalists define the valence quark distribution as the difference between the quark and antiquark distributions, the connected contributions have erroneously been compared only with the difference between the empirical quark and antiquark distributions. Because it is technically much more difficult to evaluate the disconnected diagrams, our present calculations only include connected diagrams. Fortunately, the disconnected diagrams are flavor independent, so they cancel out of the difference between up and down quark distributions. Hence, in Table 3, we compare lattice calculation of the difference between connected diagrams for up and down quarks with the corresponding difference of moments of experimental data for the sum or difference of quark and antiquark distributions.

On the lattice, connected diagrams are evaluated by calculating a three point function in which a source creates a state with the quantum numbers of the proton, the operator acts on this state, and a sink finally annihilates the state. Because evolution in imaginary time filters out the ground state, when the operator is sufficiently far from both the source and sink, it acts in the ground state and produces the desired ground state matrix element. As the time at which it acts approaches either the source or sink, it sees excited state contaminants, yielding a central plateau corresponding to the physical matrix element

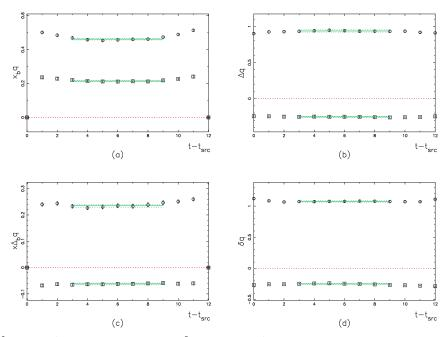


Figure 3. Plateaus in measurements of operators in a zero momentum ground state as a function of the euclidean time separation from the source.

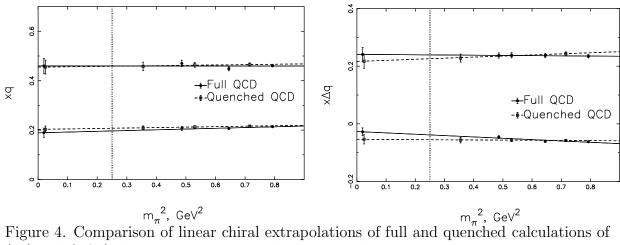
and exponential contaminants at the edges. Obviously, it is beneficial to optimize the overlap of the source with the ground state to maximize the plateau region and minimize the effect of the excited state contaminants at the edges.

In this work, connected diagrams were calculated using sequential propagators generated by the upper two components of the nucleon source  $J^{\alpha} = u_a^{\alpha} u_b^{\beta} (C\gamma_5)_{\beta,\beta'} d_c^{\beta'} \epsilon^{abc}$ . The overlap with the physical proton ground state was optimized using Wuppertal smearing [4] to maximize the overlap  $P(0) = |\langle J|0\rangle|^2$ . Figure 2 shows that varying the smearing reduced P by over 4 orders of magnitude, yielding an overlap with the physical ground state of approximately 50%. Dirichlet boundary conditions were used for quarks in the t-direction.

The resulting plateaus for four operators that could be measured in a proton with zero three-momentum are shown in Fig. 3. Here one observes both a statistically well determined central plateau region and the effectiveness with which the excited state contaminants have been reduced by the optimized source.

#### 4. OPERATORS AND PERTURBATIVE RENORMALIZATION

The continuum operators defined above are approximated on a discrete cartesian lattice using representations of the hypercubic group that have been chosen to eliminate operator mixing as much as possible and to minimize the number of non-zero components of the nucleon momentum. The operators we have used are shown in Table 1, where we have indicated whether the spatial momentum components are non-zero and whether mixing occurs. Note, no<sup>\*</sup> indicates a case in which mixing could exist in general but vanishes perturbatively for Wilson or overlap fermions and no<sup>\*\*</sup> indicates perturbative mixing with *lower* dimension operators for Wilson fermions but no mixing for overlap fermions. Because the statistical errors are much larger for sources projected to non-zero momentum, the moments corresponding to operators requiring non-zero momentum are presently not



 $\langle xq \rangle$  and  $\langle x\Delta q \rangle$  showing agreement within statistical errors

well determined.

To convert from lattice regularization at the scale of the inverse lattice spacing 1/ato the continuum  $\overline{MS}$  scheme at momentum scale Q, we use the one-loop perturbation theory result

$$O_{i}^{\overline{MS}}(Q^{2}) = \sum_{j} \left( \delta_{ij} + \frac{g_{0}^{2}}{16\pi^{2}} \frac{N_{c}^{2} - 1}{2N_{c}} \left( \gamma_{ij}^{\overline{MS}} \log(Q^{2}a^{2}) - (B_{ij}^{LATT} - B_{ij}^{\overline{MS}}) \right) \right) \cdot O_{j}^{LATT}(a^{2}).$$

The anomalous dimensions  $\gamma_{ij}$  and the finite constants  $B_{ij}$  we have calculated and used in this work are tabulated in Table 2 [5].

Table 1	Lattice Operators		Table 2	Per	Perturbative renormalization				
	H(4) mix	$\vec{p}$	lattice operator		con	stants			
$xq_c^{(a)}$	$6_3^+$ no	$\neq 0$	$\bar{q}\gamma_{\{1} \stackrel{\leftrightarrow}{D}_{4\}} q$		$\gamma$	$B^{LATT}$	$B^{\overline{MS}}$	Ź	Ζ
$xq_c^{(b)}$	$3_1^+$ no	0	$\bar{q}\gamma_4 \overset{\leftrightarrow}{D}_4 q$					$\beta {=} 6.0$	$\beta = 5.6$
-	T		$-\frac{1}{3}\sum_{\substack{i=1\\ \leftrightarrow\\ D}}^{3}\bar{q}\gamma_{i}\overset{\leftrightarrow}{D}_{i}q$	$xq^{(a)}$	$     \frac{\frac{8}{3}}{\frac{25}{325}}     \frac{157}{30} $	-3.16486	$-\frac{40}{9}$	0.989	0.988
$x^2 q_c$	<b>9</b> <sup>-</sup>	/ 0	$3 \xrightarrow{i=1}_{i \neq i} q_{i} p_{i} p_{i}$	$xq^{(b)}$	$\frac{8}{3}$	-1.88259	$-\frac{40}{9}$	0.978	0.977
$x^-q_c$	$8_1^-$ yes	$\neq 0$	$\bar{q}\gamma_{\{1}\tilde{D}_1\tilde{D}_4\}q \leftrightarrow \leftrightarrow$	$x^2q$	$\frac{25}{6}$	-19.57184	$-\frac{67}{9}$	1.102	1.110
		_	$\frac{1}{2}\sum_{i=2}^{3}\bar{q}\gamma_{\{i}\overset{\leftrightarrow}{D}_{i}\overset{\leftrightarrow}{D}_{4\}}q$	$x^3q$	$\frac{157}{30}$	-35.35192	$-\frac{\frac{40}{9}}{-\frac{67}{9}}$ $-\frac{2216}{225}$	1.215	1.231
$x^3q_c$	$2^+_1$ no*	$\neq 0$	$ar q \gamma_{\{1} \overset{ m v}{D}_1 \overset{ m v}{D}_4 \overset{ m v}{D}_{4\}} q$	$\Delta q$	0	15.79628	0	0.867	0.857
			$+ \bar{q}\gamma_{\{2}\overset{\leftrightarrow}{D}_2\overset{\leftrightarrow}{D}_3\overset{\leftrightarrow}{D}_3\}q$	$x\Delta q^{(a)}$	$\frac{8}{3}$	-4.09933	$-\frac{40}{9}$	0.997	0.997
			$-(3 \leftrightarrow 4)$	$x\Delta q^{(b)}$	$\frac{8}{38}$	-4.09933	$-\frac{40}{9}$ $-\frac{40}{9}$ $-\frac{67}{9}$	0.997	0.997
$\Delta q_c$	$4_4^+$ no	0	$\bar{q}\gamma^5\gamma_3q$	$x^2 \Delta q$	$\frac{25}{6}$	-19.56159	$-\frac{67}{9}$	1.102	1.110
$x\Delta q_c^{(a)}$	$6_{3}^{-}$ no	$\neq 0$	$\bar{q}\gamma^5\gamma_{\{1}\overset{\leftrightarrow}{D}_{3\}}q$	$\delta q$	1	16.01808	-1	0.856	0.846
$x \Delta q_c^{(b)}$ $x \Delta q_c^{(b)}$	-		$\leftrightarrow$	$x\delta q$	3	-4.47754	-5	0.996	0.995
	$6_3^-$ no	0	$\bar{q}\gamma^5\gamma_{\{3}\overset{D}{D}_{4\}}q$	$d_1$	0	0.36500	0	0.997	0.997
$x^2 \Delta q_c$	$4_2^+$ no	$\neq 0$	$\bar{q}\gamma^5\gamma_{\{1}\overleftrightarrow{D}_3\overleftrightarrow{D}_{4\}}q$	$d_2$	$\frac{7}{6}$	-15.67745	$-\frac{35}{18}$	1.116	1.124
$\delta q_c$	$6^+_1$ no	0	$\bar{q}\gamma^5\sigma_{34}q$						
$x\delta q_c$	$8^{-}_{1}$ no	$\neq 0$	$ar{q}\gamma^5\sigma_{3\{4}\overleftrightarrow{D}_{1\}}q$						
$d_1$	$6_1^+$ no <sup>**</sup>	0	$\bar{q}\gamma^5\gamma_{[3}\overleftrightarrow{D}_{4]}q$						
$d_2$	$8^{-}_{1}$ no <sup>**</sup>	$\neq 0$	$\bar{q}\gamma^5\gamma_{[1}\overleftrightarrow{D}_{\{3]}\overleftrightarrow{D}_{4\}}q$						

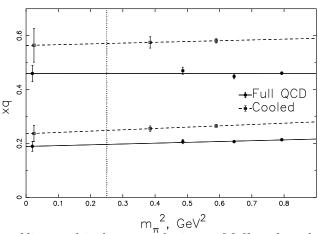


Figure 5. Comparison of linear chiral extrapolations of full and cooled calculations of  $\langle xq \rangle$  showing the extent to which instantons reproduce the full result.

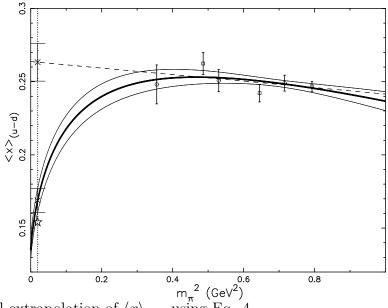


Figure 6. Chiral extrapolation of  $\langle x \rangle_{u-d}$  using Eq. 4

# 5. RESULTS

The moments listed in Table 1 were calculated [1] on  $16^3 \times 32$  lattices for Wilson fermions in full QCD at  $\beta = 5.6$  using 200 SESAM configurations at each of 4  $\kappa$ 's and at  $\beta = 5.5$  using 100 SCRI configurations at 3  $\kappa$ 's. They were also calculated with two sets of 100 full QCD configurations cooled with 50 cooling steps and in quenched QCD at  $\beta = 6.0$  using 200 configurations at each of 3  $\kappa$ 's. Typical linear chiral extrapolations for operators calculated with nucleon momentum equal to zero are shown in Figure 4 for full and quenched calculations of  $\langle x \rangle_q$  and  $\langle x \rangle_{\Delta q}$ , showing agreement within statistical errors. To avoid finite volume errors at the lightest quark mass, the SESAM [6] results were extrapolated using the three heaviest quark masses. Table 3 shows a major result of our work, that there is complete agreement within statistics between full and quenched results. Statistics with the SCRI configurations [7] are not yet adequate to present extrapolations in the coupling constant.

Typical chiral extrapolations for cooled configurations are compared with the corre-

Table	3

Comparison of linear extrapolations of our full QCD and quenched results with other lattice calculations and phenomenology at 4 GeV in  $\overline{MS}$ 

Connected	QCDSF	QCDSF	Wuppertal	Quenched	Full QCD	Phenomenology
M. E.		(a=0)			(3  pts)	$(q \pm \bar{q})$
$\langle x \rangle_u$	0.452(26)			0.454(29)	0.459(29)	
$\langle x \rangle_d$	0.189(12)			0.203(14)	0.190(17)	
$\langle x \rangle_{u-d}$	0.263(17)			0.251(18)	0.269(23)	0.154
$\langle x^2 \rangle_u$	0.104(20)			0.119(61)	0.176(63)	
$\langle x^2 \rangle_d$	0.037(10)			0.029(32)	0.031(30)	
$\langle x^2 \rangle_{u-d}$	0.067(22)			0.090(68)	0.145(69)	0.051
$\langle x^3 \rangle_u$	0.022(11)			0.037(36)	0.069(39)	
$\langle x^3 \rangle_d$	-0.001(7)			0.009(18)	-0.010(15)	
$\langle x^3 \rangle_{u-d}$	0.023(13)			0.028(49)	0.078(41)	0.02
$\langle 1 \rangle_{\Delta u}$	0.830(70)	0.889(29)	0.816(20)	0.888(80)	0.860(69)	
$\langle 1 \rangle_{\Delta d}$	-0.244(22)	-0.236(27)	-0.237(9)	-0.241(58)	-0.171(43)	
$\langle 1 \rangle_{\Delta u - \Delta d}$	1.074(90)	1.14(3)	1.053(27)	1.129(98)	1.031(81)	1.25
$\langle x \rangle_{\Delta u}$	0.198(8)			0.215(25)	0.242(22)	
$\langle x \rangle_{\Delta d}$	-0.048(3)			-0.054(16)	-0.029(13)	
$\langle x \rangle_{\Delta u - \Delta d}$	0.246(9)			0.269(29)	0.271(25)	0.19
$\langle x^2 \rangle_{\Delta u}$	0.087(14)			0.027(60)	0.116(42)	
$\langle x^2 \rangle_{\Delta d}$	-0.025(6)			-0.003(25)	0.001(25)	
$\langle x^2 \rangle_{\Delta u - \Delta d}$	0.112(15)			0.030(65)	0.115(49)	0.06
$\delta u_c$	0.93(3)	0.980(30)		1.01(8)	0.963(59)	
$\delta d_c$	-0.20(2)	-0.234(17)		-0.20(5)	-0.202(36)	
$d_2^u$	-0.206(18)			-0.233(86)	-0.228(81)	
$\begin{array}{c} d_2^u \\ d_2^d \end{array}$	-0.035(6)			0.040(31)	0.077(31)	

sponding uncooled full QCD calculations in Figure 5. This qualitative agreement between cooled and uncooled results occurs at light quark mass for all the twist-2 matrix elements we calculated and demonstrates the degree to which the instanton content of the configurations and their associated zero modes dominate light hadron structure [8].

A longstanding puzzle in this field has been the fact that when quenched lattice results are linearly extrapolated in  $m_q$ , results disagree at the 20-50% level. Our results show that inclusion of quark-antiquark excitation from the Dirac Sea does not resolve this discrepancy. Salient examples from Table 3 are  $\langle x \rangle_{u-d} \sim 0.25 - 0.27$  compared with the experimental result 0.15 and  $g_A = \langle 1 \rangle_{\Delta u - \Delta d} \sim 1.0 - 1.1$  compared with the experimental result 1.26.

There is strong evidence that the physical origin of these discrepancies is the inadequate treatment of the pion cloud in the nucleon that has been necessary because of limited computational resources. By necessity, present calculations are restricted to quark masses that are so heavy that the pion mass is above 600 MeV and the pion cloud surrounding the nucleon is strongly suppressed. Physical quantities like the nucleon magnetic moment and axial charge clearly depend strongly on the pion current, and should therefore be very sensitive to the absence of the full pion cloud. Furthermore, because of the rapid, nonlinear variation from the chiral logs arising from Goldstone boson loops, it is clear that a linear extrapolation is completely inadequate to describe the correct chiral physics.

In a recent work[10], also discussed by A. Thomas at this conference, we have shown that chiral extrapolation incorporating the leading non-analytic behavior from chiral perturbation theory can systematically resolve the discrepancies in the moments  $\langle x^n \rangle_{u-d}$  using the formula:

$$\langle x^n \rangle_u - \langle x^n \rangle_d \sim a_n \left[ 1 - \frac{(3g_A^2 + 1)m_\pi^2}{(4\pi f_\pi)^2} \ln\left(\frac{m_\pi^2}{m_\pi^2 + \mu^2}\right) \right] + b_n m_\pi^2$$
(4)

The coefficient of the leading non-analytic behavior  $m_{\pi}^2 ln(m_{\pi}^2)$  is determined from chiral perturbation theory. The parameter  $\mu$  specifies the scale above which pion loops no longer produce rapid variation. It corresponds to the upper limit of the momentum integration if one applies a sharp cutoff in the loop integral and physically corresponds to the inverse size of the quark core of the nucleon that serves as the source for the pion field. As shown in ref [10], the value  $\mu \sim 550$  MeV, which is consistent with the value required to extrapolate the nucleon magnetic moment and with chiral nucleon models, extrapolates the world's supply of lattice data to the experimental values of  $\langle x \rangle_{u-d}$ ,  $\langle x^2 \rangle_{u-d}$ , and  $\langle x^3 \rangle_{u-d}$ . In fig 6, we show the extrapolation of our lattice data for  $\langle x \rangle_{u-d}$ . From this figure, it is clear that 5% measurements down to  $m_{\pi}^2 = 0.05$  GeV<sup>2</sup>, would provide data for a definitive lattice calculation. This calculation will require 8 Teraflops-years and thus can be carried out on the next generation of 10-Teraflops computers.

#### ACKNOWLEDGMENTS

It is a pleasure to acknowledge the contributions of D. Dolgov, S. Capitani, D. Renner, A. Pochinsky, and R. Brower, to these lattice calculations, P. Dreher to the computer cluster infrastructure, N. Eicker, T. Lippert, and K. Schilling in providing the SESAM configurations, R. G. Edwards, and U. M. Heller in providing the SCRI configurations, W. Detmold, W. Melnitchouk, and A. W. Thomas in understanding the chiral extrapolation, and M. Stock to the LATEX manuscript.

#### REFERENCES

- 1. D. Dolgov, Ph.D. dissertation, MIT (2000).
- 2. D. Dolgov *et al.*, Nucl. Phys. Proc. Suppl. **94**, 303 (2001) [hep-lat/0011010].
- M. Göckeler *et al.*, Phys. Rev. D53 (1996) 2317; Phys. Lett. B414 (1997) 340; hep-ph/9711245; hep-ph/9909253; C. Best *et al.*, hep-ph/9706502; S. Capitani *et al.*, Nucl. Phys. (Proc. Suppl.) B79 (1999) 548.
- C. Alexandrou *et al.*, Phys. Lett. B256 (1991) 60; C. R. Allton *et al.*, Phys. Rev. D47 (1993) 5128.
- S. Capitani and G. Rossi, Nucl. Phys. B433 (1995) 351; G. Beccarini *et al.*, Nucl. Phys. B456 (1995) 271; M. Göckeler *et al.* Nucl. Phys. B472 (1996) 309; S. Capitani *et al.*, hep-lat/0007004; S. Capitani, hep-lat/0005008; hep-lat/0009018.
- N. Eicker *et al.*, Phys. Rev. D59 (1999) 014509; S. Güsken *et al.*, Phys. Rev. D59 (1999) 054504; hep-lat/9901009.
- 7. K. M. Bitar *et al.* Phys. Rev. D54, (1996) 3546.
- M. -C. Chu *et al.*, Phys. Rev. D49 (1994) 6039; T. L. Ivanenko and J. W. Negele, Nucl. Phys. (Proc. Suppl.) B63 (1998) 504; D. Dolgov *et al.*, Nucl. Phys. (Proc. Suppl.) B73 (1999) 300.
- 9. T. Gehrmann and W. J. Stirling, Phys. Rev. D53 (1996) 6100.
- 10. W. Detmold, W. Melnitchouk, J. W. Negele, D. B. Renner and A. W. Thomas, heplat/0103006; See also A. Thomas in these proceedings.