# Negative-Parity Baryon Masses using an $\mathcal{O}(a)$ -Improved Fermion Action

M. Göckeler<sup>1</sup>, R. Horsley<sup>2,3</sup>, D. Pleiter<sup>2</sup>, P.E.L. Rakow<sup>1</sup>, G. Schierholz<sup>2,4</sup> (QCDSF Collaboration)

C.M. Maynard<sup>5</sup> (UKQCD Collaboration)

D.G. Richards<sup>6,7</sup> (LHPC Collaboration)

<sup>1</sup>Institut für Theoretische Physik, Universität Regensburg, D-93040 Regensburg, Germany

<sup>2</sup>Deutsches Elektronen-Synchrotron DESY, John von Neumann Institute for Computing

NIC/Deutsches Elektronen-Synchrotron DESY,

D-15738 Zeuthen, Germany

<sup>3</sup>Institut für Physik, Humboldt-Universität zu Berlin, D-10115 Berlin, Germany

<sup>4</sup>Deutsches Elektronen-Synchrotron DESY, D-22603 Hamburg, Germany

<sup>5</sup>Department of Physics & Astronomy, University of Edinburgh, Edinburgh EH9 3JZ, Scotland,

UK

<sup>6</sup>Jefferson Laboratory, MS 12H2, 12000 Jefferson Avenue, Newport News, VA 23606, USA <sup>7</sup>Department of Physics, Old Dominion University, Norfolk, VA 23529, USA

# Abstract

We present a calculation of the mass of the lowest-lying negative-parity  $J = 1/2^-$  state in quenched QCD. Results are obtained using a non-perturbatively  $\mathcal{O}(a)$ -improved clover fermion action, and a splitting is found between the mass of the nucleon, and its parity partner. The calculation is performed on two lattice volumes and at three lattice spacings, enabling a study of both finite-volume and finite lattice-spacing uncertainties. A comparison is made with results obtained using the unimproved Wilson fermion action.

#### I. INTRODUCTION

The study of the excited nucleon spectrum can provide important clues to the dynamics of QCD and the nature of the interactions between its fundamental partons. The observed  $N^*$  spectrum raises many important questions, such as the nature of the Roper resonance, and whether the  $\Lambda(1405)$  is a true three-quark state or a molecular state. For these reasons, the study of the spectrum is an important element of the Jefferson Laboratory experimental programme. The phenomenological interest in the excited nucleon spectrum has been complemented by a flurry of activity in the lattice community. In particular, two calculations of the mass of the parity partner of the nucleon have appeared; the first employed the highlyimproved  $D_{234}$  fermion action [1,2], whilst the second employed domain-wall fermions [3,4]. Both calculations exhibited a clear splitting between the masses of the  $N^{1/2+}$  and  $N^{1/2-}$ states, and the importance of chiral symmetry breaking in obtaining a non-zero mass splitting has been stressed [3].

In this paper, we present a calculation of the lowest lying negative parity nucleon using an  $\mathcal{O}(a)$ -improved Sheikholeslami-Wohlert (SW), or clover, fermion action; preliminary results were presented in ref. [5]. By choosing the coefficient of the improvement term appropriately, all  $\mathcal{O}(a)$  discretisation uncertainties are removed, ensuring that the continuum limit is approached with a rate proportional to  $a^2$ .

The calculation of the excited nucleon spectrum places particularly heavy demands on lattice spectroscopy. The excited nucleon states are expected to be large; the size of a state is expected to double with each increase in orbital angular momentum. Thus a lattice study of the excited nucleon spectrum requires large lattice volumes, with correspondingly large computational requirements. Furthermore, the states are relatively massive, requiring a fine lattice spacing, at least in the temporal direction. These requirements could be satisfied with much greater economy using the clover fermion action than using the domain-wall or overlap formulation. Thus it is important to establish that the negative parity states are indeed accessible to calculations using the clover action. Finally, by comparing the masses obtained using the clover action with a calculation, at a single quark mass, using the Wilson fermion action, we also gain insight into the nature of the interaction responsible for the splitting in the parity doublet.

The rest of the paper is laid out as follows. In the next section, we introduce the hadronic operators and correlators measured in the calculation, describe the fermion action, and provide the simulation parameters. Section III contains our results for the masses of the lowest lying positive- and negative-parity nucleon states using the SW fermion action. Detailed discussion, including a comparison with the Wilson fermion case, and our conclusions, are presented in Section IV.

## **II. CALCULATIONAL DETAILS**

#### A. Baryon Operators

For a particle at rest, there are three local interpolating operators that that have an overlap with the nucleon:

$$N_1^{1/2+} = \epsilon_{ijk} (u_i^T C \gamma_5 d_j) u_k, \tag{1}$$

$$N_2^{1/2+} = \epsilon_{ijk} (u_i^T C d_j) \gamma_5 u_k, \tag{2}$$

$$N_3^{1/2+} = \epsilon_{ijk} (u_i^T C \gamma_4 \gamma_5 d_j) u_k.$$
(3)

The "diquark" part of both  $N_1$  and  $N_3$  couples upper spinor components, while that in  $N_2$  involves the lower components and thus vanishes in the non-relativistic limit [1]. For

some of the lattices in our calculation, the positive-parity nucleon mass is obtained using the non-relativistic quark operators [6], defined by

$$\psi \to \psi^{\mathrm{NR}} = \frac{1}{2}(1+\gamma_4)\psi, \ \overline{\psi}^{\mathrm{NR}} = \overline{\psi}\frac{1}{2}(1+\gamma_4).$$
 (4)

In practice, lattice calculations confirm the naive expectation that the operators  $N_1$  and  $N_3$  have a much greater overlap with the nucleon ground state than  $N_2$ , and therefore we do not use this operator in the fits.

The correlators constructed from these operators receive contributions from both the positive-parity nucleon, and from its (heavier) negative parity partner. However, we can achieve some delineation of the states into forward-propagating positive-parity states and backward-propagating negative-parity states, or the converse, through the use of the parity projection operator  $(1 \pm \gamma_4)$ . On a lattice periodic or anti-periodic in time, the resulting correlators may be written:

$$C_{N_{i}^{+/-}}(t) = \sum_{\vec{x}} \left( (1 \pm \gamma_{4})_{\alpha\beta} \langle N_{i,\alpha}(\vec{x}, t) \overline{N}_{i,\beta}(0) \rangle + (1 \mp \gamma_{4})_{\alpha\beta} \langle N_{i,\alpha}(\vec{x}, N_{t} - t) \overline{N}_{i,\beta}(0) \rangle \right),$$
(5)

where  $N_t$  is the temporal extent of the lattice. At large distances, when  $t \gg 1$  and  $N_t - t \gg 1$ , the correlators behave as

$$C_{N_i^+}(t) \to A_i^+ e^{-m_i^+ t} + A_i^- e^{-m_i^-(N_t - t)}$$
(6)

$$C_{N_i^-}(t) \to A_i^- e^{-m_i^- t} + A_i^+ e^{-m_i^+ (N_t - t)}$$
(7)

where  $m_i^+$  and  $m_i^-$  are the lightest positive- and negative-parity masses respectively in channel *i*.

#### **B.** Fermion Action

To leading order in a the Symanzik improvement programme amounts to adding the well-known Sheikholeslami-Wohlert term to the fermionic Wilson action [7]

$$\delta S = -c_{\rm sw} \frac{i\kappa}{2} \sum_{x,\mu,\nu} \overline{\psi}(x) \sigma_{\mu\nu} F_{\mu\nu}(x) \psi(x).$$
(8)

Provided that  $c_{sw}$  is chosen appropriately, spectral quantities such as hadron masses approach the continuum limit with a rate proportional to  $a^2$ . Non-perturbative determinations of  $c_{sw}$ have been made in the quenched approximation to QCD in refs. [8] and [9].

The Sheikholeslami-Wohlert term, eqn. (8), is of magnetic moment form, and it is well known that the use of the SW action results in hyperfine splittings that are closer to their experimental values than those obtained using the standard Wilson fermion action, see, for example, ref. [10]. The SW term also removes the leading chiral-symmetry-breaking effects at finite a. In view of these considerations, we compare the splitting between the positiveand negative-parity states obtained using the Wilson fermion action at a single light-quark mass with the results obtained using the SW fermion action.

#### C. Simulation Details

The calculation is performed in the quenched approximation to QCD using lattices generated by the UKQCD and QCDSF collaborations; calculations of the light hadron spectrum using these lattices have appeared in ref. [11] and [12,13] respectively. Propagators on the UKQCD lattices were computed from both local and fuzzed sources to both local and fuzzed sinks; the fuzzing procedure is described in ref. [14]. The parameters used in the calculation are listed in Table I. Propagators on the QCDSF lattices were computed using Jacobi smearing at both source and sink, described in ref. [15].

The errors on the fitted masses are computed using a bootstrap procedure. In the case of the UKQCD data, the same number of configurations are used for each of the quark masses for a given  $\beta \equiv 6/g^2$  and lattice volume. However, in the case of the QCDSF configurations, different numbers of configurations are used at different quark masses even at the same  $\beta$ and volume. This precludes the use of correlated fits in the chiral extrapolations, and thus a simple uncorrelated  $\chi^2$  fit is performed, with the uncertainties computed from the variation in the  $\chi^2$ .

### III. RESULTS

The masses of the lowest-lying  $N^{1/2+}$  and  $N^{1/2-}$  states are obtained from a simultaneous, four-parameter fit to the positive- and negative-parity correlators of eqn. (5), constructed using fuzzed sources and local sinks (UKQCD) or using smeared sources and smeared sinks (QCDSF), using the fit functions of eqns. (6) and (7). We see a clear signal for the mass of the negative-parity states, and the quality of a fit is illustrated in Figure 1; the contamination of the negative-parity correlator from the lighter, backward-propagating, positive-parity state is clear both in the fits and in the data. The masses of the lightest particle of positive and negative parity as a function of  $m_{\pi}^2$  on each ensemble are shown in Figures 2-4.

For the chiral extrapolations of the hadron masses, we adopt the ansatz

$$(am_X)^2 = (aM_X)^2 + b_2(am_\pi)^2 \tag{9}$$

where we use upper-case letters to denote masses obtained in the chiral limit, and X is either  $N^{1/2+}$  or  $N^{1/2-}$ . We include data at different volumes, but at the same  $\beta$ , in the chiral extrapolations, but treat the fuzzed and Jacobi-smeared data independently; we include only those masses which are less than of order one in lattice units. The parameters of the fit for the positive- and negative-parity states are given in Table II, and the chiral extrapolation, together with the extrapolated masses, shown in Figures 2-4. Note that the fit to  $m_X^2$ , rather than  $m_X$ , gives a sensible behaviour in the heavy-quark limit, whilst being formally the same at light pseudoscalar masses; a plot of  $m_X$  vs.  $m_{\pi}^2$  at  $\beta = 6.4$  exhibits clear curvature.

From quenched chiral perturbation theory one expects leading non-analytic terms which are linear in  $m_{\pi}$  [16]. The coefficient of the leading term is predicted to be negative. We therefore also attempted to fit our data at  $\beta = 6.4$  to the form

$$(am_X)^2 = (aM_X)^2 + b_1(am_\pi) + b_2(am_\pi)^2.$$
(10)

Fitting the  $N^{1/2+}$  state we found a positive value of  $b_1$ , though with a very large error that would still accommodate a negative value. Thus it is unclear whether eqn. 10 provides a reliable form with which to extrapolate data obtained with quark masses around that of the strange quark. Furthermore, the chirally extrapolated values thus obtained differ from those obtained using eqn. 9 by only around 5%. We therefore quote chirally extrapolated masses from the fit to eqn. 9 in the remainder of this letter. There has been considerable study of the contribution of non-analytic terms arising from pion-induced baryon self energies [17]. We do not investigate the effect of these contributions in this paper.

The ideal procedure for obtaining the chirally extrapolated masses would be to apply the forms of eqn. 9 and 10 to the infinite-volume limit of the baryon masses obtained at each pseudoscalar mass. Unfortunately, our data do not allow this procedure, but we try to gain some insight into the possible finite-volume uncertainties by comparing the masses otained at a value of the pseudoscalar mass for which we have data on both smaller and larger volumes. Specifically, we compare the masses obtained from the Jacobi-smeared data at  $\beta = 6.0$  and  $\beta = 6.2$  with a pseudoscalar mass given by

$$am_{\pi} = 4.8/(L/a),$$
 (11)

where L is the spatial extent of the smaller of the lattices at each  $\beta$ . The results of this analysis are provided in Table III; the mass of the negative-parity state on the larger lattices is higher than on the smaller lattices at both lattice spacings, by an amount of order 5%.

In order to look at the discretisation uncertainties in our data, we show in Figure 5 the masses in units of  $r_0$  against the  $a^2/r_0^2$ , where  $r_0 = 0.5$  fm is the hadronic scale [18,19]. For the lightest positive-parity state, we obtain entirely consistent results at the different lattice spacings. For the case of the negative-parity states, there is some trend towards decreasing mass at finer lattice spacings. In order to quantify the discretisation uncertainties, we perform uncorrelated  $\chi^2$  fits in  $a^2/r_0^2$ :

$$(M_X r_0)(a) = M_X r_0(a=0) + c \left(\frac{a}{r_0}\right)^2,$$
(12)

where X is either  $N^{1/2+}$  or  $N^{1/2-}$ , yielding

$$M_{N^{1/2+}}r_0 = 2.74(4)$$
  

$$M_{N^{1/2-}}r_0 = 4.1(1).$$
(13)

The fits and extrapolated masses are shown on the figure, together with the experimental values of the masses in units of  $r_0$ . We estimate the difference between the values obtained in the continuum limit and that obtained on our finest lattice,  $\beta = 6.4$ , as a measure of the discretisation uncertainties in our calculation; this is negligible for the positive-parity state, and 10% for the negative parity state.

Though there is a noticeable discrepancy between the lattice and physical values, a direct experimental measurement of  $r_0$  is unavailable, and  $r_0$  is a better scale for comparing data at different lattice spacings than for comparing data with experiment. Therefore we choose as our final result the mass ratio of the negative- and positive-parity masses in the quenched approximation

$$M_{N^{1/2-}}/M_{N^{1/2+}} = 1.50(3), \tag{14}$$

where the quoted error is purely statistical, and we estimate systematic uncertainties of order 10% due to finite volume effects, and due to chiral extrapolation and discretisation uncertainties. This ratio is to be compared with the physical ratio of 1.63.

## **IV. DISCUSSION AND CONCLUSIONS**

The calculation exhibits a clear mass splitting between the positive- and negative-parity states, in agreement with calculations using the highly-improved and domain-wall fermion actions. In view of the dearth of studies of negative-parity baryon masses using the Wilson fermion action, it is instructive to compare the mass splitting obtained with the clover fermion action with that obtained from the standard Wilson fermion action. A discrepancy in the splitting between the two actions would be indicative of lattice artifacts, that would presumably be more severe in the case of the Wilson fermion action. In order to study this, Wilson quark propagators were computed on the UKQCD  $24^3 \times 48$  lattices at  $\beta = 6.2$  at a quark mass corresponding to  $m_{\pi}/m_{\rho} = 0.7$ ; the smearing and fitting procedures were the same as those employed in the SW calculation.

The splitting between the masses of the positive- and negative-parity states obtained with the Wilson fermion action, together with that obtained with the SW fermion action is shown in Figure 6. The splittings obtained with the two actions are entirely consistent, which we will now argue is reasonable. Under the SU(6) spin-flavour symmetry, the lowlying negative-parity baryons, up to around 2GeV, can be assigned to a l = 1 <u>70</u>-plet. Similarly, the low-lying positive-parity baryons can be assigned to an l = 0 <u>56</u>-plet. Thus the splitting in the parity doublets is analogous to the P - S splitting in the meson sector, which we know is relatively faithfully reproduced using the Wilson fermion action. Indeed an earlier lattice calculation demonstrating that the *P*-wave baryons are accessible to lattice calculation is contained in ref. [20].

Within the l = 1 <u>70</u>-plet, calculations of the masses of these states both in the quark model [21], and in large  $N_C$  [22], suggest that the spin-orbit contribution is surprisingly small, whilst the hyperfine contribution is of normal size, and there is an effective interaction carrying the quantum numbers of pion exchange [23]. It is within a multiplet that we might expect the choice of action to play a rôle.

The continuation of the calculation to lighter quark masses will require careful consideration. A baryon can change parity through the emission of a  $\pi$  or  $\eta'$ ; the latter process is accessible even in the case of quenched QCD, where the  $\pi$  and  $\eta'$  are degenerate in mass, as illustrated in Figure 7.<sup>1</sup> The non-unitary behaviour associated with such processes has been observed in the scalar correlator [24–26], and the presence of such quenched oddities in the baryon sector discussed in ref. [16]. Whilst no evidence for non-unitary behaviour is observed in this calculation, the lightest quark mass is indeed close to the  $N^* \to N\pi$ threshold.

<sup>&</sup>lt;sup>1</sup>We are grateful to Robert Edwards and Chris Michael for this observation.

In this letter it has been shown that both the SW-clover and Wilson fermion actions are capable of resolving the splitting between the positive- and negative-parity baryon masses in the quenched approximation to QCD, and therefore that these are accessible to relatively economical calculation. We obtain a ratio for the masses of the negative- and positive-parity states of 1.50(3), where the error is purely statistical, compared with the experimental value of 1.63. A more extensive study of the spectrum including the case of non-degenerate quark masses, and for the lowest-lying  $I = \frac{3}{2}$  states will appear in a longer paper [27].

## ACKNOWLEDGEMENTS

This work was supported in part by DOE contract DE-AC05-84ER40150 under which the Southeastern Universities Research Association (SURA) operates the Thomas Jefferson National Accelerator Facility, by the European Community's Human Potential Program under Contract HPRN-CT-2000-00145 (Hadrons/Lattice QCD), by EPSRC grant GR/K41663, and PPARC grants GR/L29927 and GR/L56336. CMM acknowledges PPARC grant PPA/P/S/1998/00255. MG acknowledges financial support from the DFG (Schwerpunkt "Elektromagnetische Sonden"). Propagators were computed using the T3D at Edinburgh, the T3E at ZIB (Berlin) and NIC(Jülich), the APE100 at NIC (Zeuthen), and the *Calico* cluster at Jefferson Laboratory.

We are grateful for fruitful discussion with S. Dytman, R. Edwards, J. Goity, N. Isgur, R. Lebed, F. Lee, C. Michael, C. Schat, A. Thomas and S. Wallace.

# REFERENCES

- [1] F.X. Lee and D.B. Leinweber, Nucl. Phys. (Proc. Suppl.) 73, 258 (1999).
- [2] F.X. Lee, Nucl. Phys. (Proc. Suppl.) 94, 251 (2001).
- S. Sasaki (RIKEN-BNL-Columbia Collaboration), Nucl. Phys. (Proc. Suppl.) 83 (2000) 206; Invited talk at Jefferson Laboratory Workshop on Physics of Excited Nucleons, Newport News, Feb. 16-19, 2000, hep-ph/0004252.
- [4] S. Sasaki, T. Blum and S. Ohta, hep-lat/0102010.
- [5] D.G. Richards (LHPC and UKQCD Collaboration), Nucl. Phys. (Proc. Suppl.) 94, 269 (2001).
- [6] M. Göckeler *et al.*, Phys. Rev. D53, 2317 (1996).
- [7] B. Sheikholeslami and R. Wohlert, Nucl. Phys. B259, 572 (1985).
- [8] M. Lüscher, S. Sint, R. Sommer, P. Weisz and U. Wolff, Nucl. Phys. B491, 323 (1997).
- [9] R.G. Edwards, U.M. Heller and T.R. Klassen, Phys. Rev. Lett. 80, 3448 (1998).
- [10] UKQCD Collaboration (C.R. Allton et al.), Nucl. Phys. B407, 331 (1993).
- [11] UKQCD Collaboration (K.C. Bowler *et al.*), Phys. Rev. D62, 054506 (2000).
- [12] M. Göckeler et al., Phys. Lett. B391, 388 (1997); Phys. Rev. D57, 5562 (1998).
- [13] D. Pleiter, Thesis, Berlin (2000); QCDSF Collaboration, in preparation.
- [14] UKQCD Collaboration (P. Lacock et al.), Phys. Rev. D51, 6403 (1995).
- [15] C. Best *et al.* Phys. Rev. D56, 2743 (1997).
- [16] J.N. Labrenz and S.R. Sharpe, Phys. Rev. D54, 4595 (1996).
- [17] D. Leinweber, A.W. Thomas, K. Tsushima and S.V. Wright, Phys. Rev. D61, 074502 (2000).
- [18] R. Sommer, Nucl. Phys. B411, 839 (1994).
- [19] M. Guagnelli, R. Sommer and H. Wittig, Nucl. Phys. B535, 389 (1998).
- [20] T.A. DeGrand and H.W. Hecht, Phys. Rev. D46, 3937 (1992).
- [21] N. Isgur and G. Karl, Phys. Rev. D18, 4187 (1978).
- [22] C.E. Carlson *et al.*, Phys. Lett. B438, 327 (1998); Phys. Rev. D59, 114008 (1999).
- [23] J.L. Goity, Phys. Lett. B414, 140 (1997).
- [24] H.B. Thacker, Talk presented at DPF2000, hep-lat/0011016.
- [25] T. DeGrand, hep-lat/0106001.
- [26] W. Bardeen, A. Duncan, E. Eichten, N. Isgur and H. Thacker, hep-lat/0106008.
- [27] LHPC and UKQCD Collaborations, in preparation.

$\beta$	$c_{ m sw}$	$L^3 \cdot T$	$L[{\rm fm}]$	ĸ	Smearing
6.4	1.57	$32^3 \cdot 48$	1.6	0.1313, 0.1323, 0, 1330, 0.1338, 0.1346, 0.1350	J
6.2	1.61	$24^3 \cdot 48$	1.6	0.1346,  0.1351,  0.1353	F
		$24^3 \cdot 48$	1.6	$0.1333,\ 0.1339,\ 0.1344,\ 0.1349,\ 0.1352$	J
		$32^3 \cdot 64$	2.1	$0.1352,\ 0.1353,\ 0.13555$	J
6.0	1.76	$16^3 \cdot 48$	1.5	0.13344,  0.13417,  0.13455	F
		$16^3 \cdot 32$	1.5	0.1324,  0.1333,  0.1338,  0.1342	J
		$24^3 \cdot 32$	2.2	0.1342,  0.1346,  0.1348	J

TABLES

TABLE I. The parameters of the lattices used in the calculation. The labels J and F refer to use of Jacobi and "fuzzed" quark sources respectively. Lattice sizes in physical units are quoted using  $r_0$  to set the scale. [19]

β	6.4	6.2		6.0	
	Jacobi	Jacobi	Fuzzed	Jacobi	Fuzzed
$aM_{N^{1/2+}}$	0.285(4)	0.369(3)	0.37(2)	0.512(6)	0.53(2)
$b_2$	2.38(2)	2.40(2)	2.5(3)	2.42(3)	2.3(2)
$aM_{N^{1/2-}}$	0.46(1)	0.58(1)	0.62(2)	0.89(2)	0.91(5)
$b_2$	2.58(6)	2.67(7)	2.4(4)	2.1(2)	1.7(7)

TABLE II. The parameters of the fit of the lightest positive- and negative-parity states to eqn. (9).

$\beta$	$am_{\pi}$	$am_{N^{1/2-}}$ (small)	$am_{N^{1/2-}}$ (large)
6.0	0.3	0.97(1)	1.01(1)
6.2	0.2	0.664(9)	0.69(4)

TABLE III. A comparison of the masses of the lowest-lying negative-parity states on the small-volume and large-volume lattices at  $\beta = 6.0$  and  $\beta = 6.2$ , at a pseudoscalar mass  $am_{\pi} = 4.8/(L/a)$ .

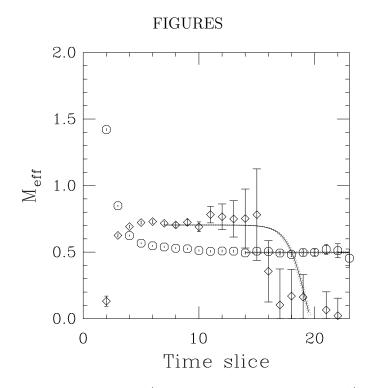


FIG. 1. The effective masses for the  $N^{1/2+}$  channel (circles) and the  $N^{1/2-}$  channel (diamonds) at  $\beta = 6.2$  with  $\kappa = 0.1351$ . The lines are from a simultaneous fit to both parities.

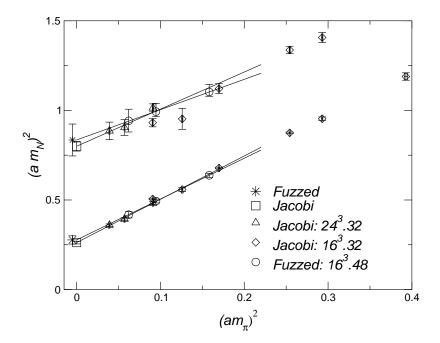


FIG. 2. The masses in lattice units of the lowest-lying positive- and negative- parity nucleons on the lattices at  $\beta = 6.0$ . The curves are from independent fits to the Jacobi-smeared and fuzzed data for  $m_X^2$  using eqn. (9), as described in the text.

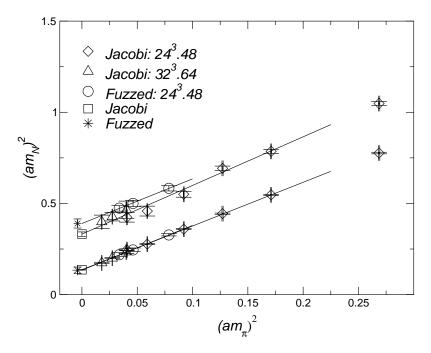


FIG. 3. The masses in lattice units of the lowest-lying positive- and negative-parity nucleons at  $\beta = 6.2$ . The curves are from independent fits to the Jacobi-smeared and fuzzed data for  $m_X^2$  using eqn. (9).

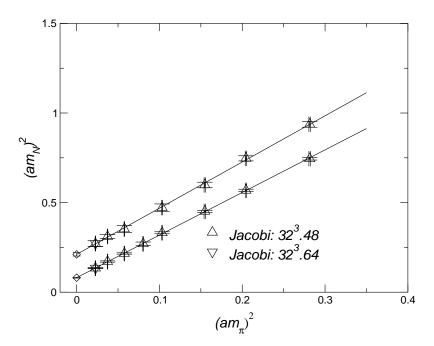


FIG. 4. The masses in lattice units of the lowest-lying positive- and negative-parity nucleons at  $\beta = 6.4$ . The curves are from fits to  $m_X^2$  using eqn. (9).

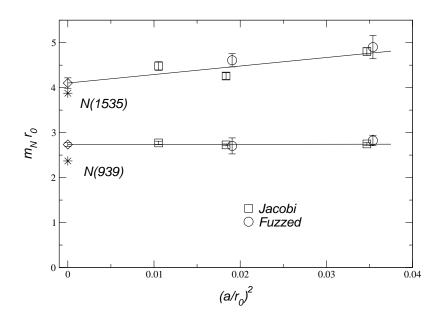


FIG. 5. The masses of the lowest-lying positive- and negative-parity baryons in units of  $r_0^{-1}$  [18,19] against  $a^2$  in units of  $r_0^2$ . The lines are linear fits in  $a^2/r_0^2$  to the positive- and negative-parity b

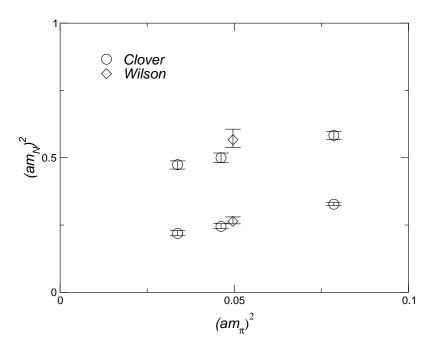


FIG. 6. The masses in lattice units of the lowest-lying positive- and negative-parity nucleons using the SW-clover action at  $\beta = 6.2$  on the  $24^3 \times 48$  lattices (circles). Also shown is the corresponding results obtained using the Wilson fermion action (diamonds) on the same ensemble of configurations.

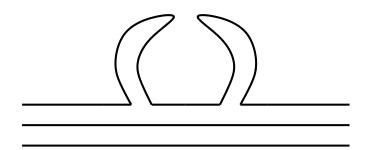


FIG. 7. Diagram contributing to the decay  $N^{1/2-} \longrightarrow N^{1/2+} \eta'$  in quenched QCD