## Exotic Meson Decay to $\omega \pi^0 \pi^-$

M. Lu, <sup>1,\*</sup> G. S. Adams, <sup>1</sup> T. Adams, <sup>2,†</sup> Z. Bar-Yam, <sup>3</sup> J. M. Bishop, <sup>2</sup> V. A. Bodyagin, <sup>4,‡</sup> D. S. Brown, <sup>5,§</sup> N. M. Cason, <sup>2</sup> S. U. Chung, <sup>6</sup> J. P. Cummings, <sup>1</sup> K. Danyo, <sup>6</sup> A. I. Demianov, <sup>4</sup> S. P. Denisov, <sup>7</sup> V. Dorofeev, <sup>7</sup> J. P. Dowd, <sup>3</sup> P. Eugenio, <sup>8</sup> X. L. Fan, <sup>5</sup> A. M. Gribushin, <sup>4</sup> R. W. Hackenburg, <sup>6</sup> M. Hayek, <sup>3,¶</sup> J. Hu, <sup>1,\*\*</sup> E. I. Ivanov, <sup>9</sup> D. Joffe, <sup>5</sup> I. Kachaev, <sup>7</sup> W. Kern, <sup>3</sup> E. King, <sup>3</sup> O. L. Kodolova, <sup>4</sup> V. L. Korotkikh, <sup>4</sup> M. A. Kostin, <sup>4</sup> J. Kuhn, <sup>1,††</sup> V. V. Lipaev, <sup>7</sup> J. M. LoSecco, <sup>2</sup> J. J. Manak, <sup>2</sup> J. Napolitano, <sup>1</sup> M. Nozar, <sup>1,‡‡</sup> C. Olchanski, <sup>6,\*\*</sup> A. I. Ostrovidov, <sup>8</sup> T. K. Pedlar, <sup>5,§§</sup> A. V. Popov, <sup>7</sup> D. I. Ryabchikov, <sup>7</sup> L. I. Sarycheva, <sup>4</sup> K. K. Seth, <sup>5</sup> N. Shenhav, <sup>3,¶</sup> X. Shen, <sup>5,10,¶</sup> W. D. Shephard, <sup>2</sup> N. B. Sinev, <sup>4</sup> D. L. Stienike, <sup>2</sup> J. S. Suh, <sup>6,\*\*\*</sup> S. A. Taegar, <sup>2</sup> A. Tomaradze, <sup>5</sup> I. N. Vardanyan, <sup>4</sup> D. P. Weygand, <sup>10</sup> D. B. White, <sup>1</sup> H. J. Willutzki, <sup>6,‡</sup> M. Witkowski, <sup>1</sup> and A. A. Yershov <sup>4</sup> (The E852 collaboration)

<sup>1</sup>Department of Physics, Rensselaer Polytechnic Institute, Troy, New York 12180
<sup>2</sup>Department of Physics, University of Notre Dame, Notre Dame, Indiana 46556

<sup>3</sup>Department of Physics, University of Massachusetts Dartmouth, North Dartmouth, Massachusetts 02747

<sup>4</sup>Nuclear Physics Institute, Moscow State University, Moscow, Russian Federation 119899

<sup>5</sup>Department of Physics, Northwestern University, Evanston, Illinois 60208

<sup>6</sup>Physics Department, Brookhaven National Laboratory, Upton, New York 11973

<sup>7</sup>Institute for High Energy Physics, Protvino, Russian Federation 142284

<sup>8</sup>Department of Physics, Florida State University, Tallahassee, FL 32306

<sup>9</sup>Department of Physics, Idaho State University, Pocatello, ID 83209

<sup>10</sup>Thomas Jefferson National Accelerator Facility, Newport News, Virginia 23606

(Dated: November 16, 2018)

A partial-wave analysis of the mesons from the reaction  $\pi^-p \to \pi^+\pi^-\pi^-\pi^0\pi^0 p$  has been performed. The data show  $b_1\pi$  decay of the spin-exotic states  $\pi_1(1600)$  and  $\pi_1(2000)$ . Three isovector  $2^{-+}$  states were seen in the  $\omega\rho^-$  decay channel. In addition to the well known  $\pi_2(1670)$ , signals were also observed for  $\pi_2(1880)$  and  $\pi_2(1970)$ .

PACS numbers: 13.25-k, 13.85.Hd, 14.40.Cs

Interest in exotic mesons predates the emergence of quantum chromodynamics (QCD) as the fundamental theory of the strong interaction [1]. With the widespread acceptance of QCD one may hope that a study of gluonic matter will yield insights into the nature of color confinement [2]. States with manifestly exotic quantum numbers are particularly vital to our understanding of hadron structure because they cannot have the quark-antiquark structure exhibited by most mesons. Lattice-gauge calculations show that the lightest of these should be  $J^{PC} = 1^{-+}$ states having a mass around 1.9 GeV/ $c^2$  [3].

Three isovector exotic mesons have recently been discovered. An isovector  $1^{-+}$ state at 1.4 GeV/ $c^2$  was reported in  $\eta\pi$  decay [4, 5], and another isovector 1<sup>-+</sup> meson,  $\pi_1(1600)$ , was observed in  $\rho\pi$  [6],  $\eta'\pi$  [7], and  $f_1\pi$  [8] decay. The latter experiment also revealed a higher state,  $\pi_1(2000)$  [8]. This rich spectrum of exotic mesons is somewhat puzzling; lattice [3] and flux-tube model [9, 10] calculations predict only one low-mass  $\pi_1$  meson. Glueballs, being pure glue states and hence isoscalar, do not affect the  $\pi_1$  spectrum [11]. Donnachie [12] and Szczepaniak [13] have proposed dynamical origins for  $\pi_1(1400)$ and/or  $\pi_1(1600)$ . Four-quark configurations may also contribute to spin-exotic mesons. Further progress in understanding these states, as well as gluonic mesons with conventional quantum numbers, depends on achieving a better understanding of their decay properties.

In the flux-tube model the lightest  $1^{-+}$  isovector hybrid is predicted to decay primarily to  $b_1\pi$  [9]. The  $f_1\pi$  branch is also expected to be large and many other decay modes are suppressed. This suppression is consistent with recent calculations showing  $1/N_c^2$  behavior for decays to spin-zero mesons in the large- $N_c$  limit of QCD [14]. Recent refinements in the flux-tube calculations cast some doubt on the previous estimates of small  $\pi_1$  branching-widths [15].

Few experiments have addressed the  $b_1\pi$  and  $f_1\pi$  decay channels. The VES collaboration reported a broad  $1^{-+}$  peak in  $b_1\pi$  decay [16], and Lee, et al. [17] observed significant  $1^{-+}$  strength in  $f_1\pi$  decay. In neither case was a definitive resonance interpretation of the  $1^{-+}$  waves possible. Preliminary results from a later VES analysis show excitation of  $\pi_1(1600)$  [18]. A recent experiment measured  $f_1\pi$  decay of  $\pi_1(1600)$  and  $\pi_1(2000)$  [8].

In this letter we report an analysis of the reaction  $\pi^- p \to \pi^+ \pi^- \pi^- \pi^0 \pi^0 p$ . Partial-wave fits of the mesons from this reaction show the exotic  $\pi_1(1600)$  and  $\pi_1(2000)$  states in  $b_1\pi$  waves. We also observe three isovector  $2^{-+}$  resonances, thus clarifying the spectroscopy of  $\pi_2$  mesons [19].

The data sample was collected during the 1995 run of experiment E852 at the Multi-Particle Spectrometer facility at Brookhaven National Laboratory (BNL). A  $\pi^-$  beam, with laboratory momentum 18 GeV/c, and a liq-

uid hydrogen target were used. A description of the experimental apparatus can be found in Ref. [4].

Data acquisition was triggered on three forward-going charged tracks, a charged recoil track, and a signal in a lead-glass electromagnetic calorimeter (LGD). A total of 165 million triggers of this type were recorded. After reconstruction, 1.37 million events satisfied the trigger topology and had four photon-clusters in the LGD. Fiducial cuts were then applied on the target and detector volumes, and a kinematic fit [20] was performed to select events that were consistent with the reaction  $\pi^- p \to \pi^+ \pi^- \pi^- \pi^0 \pi^0 p$ . Events with confidence level greater than five percent were retained. Further background suppression was achieved by rejecting events for which the measured proton azimuthal angle differed from that of the missing momentum by more than 20 degrees. Finally, events that were kinematically consistent with  $\eta \to \pi^+\pi^-\pi^0$  detection were rejected, so as to simplify the partial-wave analysis. Those events with  $\pi^+\pi^-\pi^0$ invariant mass near the  $\omega(782)$  mass were selected with a mass cut. If more than one mass combination fell in the cut region (26% of the sample) a random selection was made between the  $\omega(782)$  candidates. This process resulted in a final data sample of 145,148  $\omega \pi^- \pi^0$  events. Mass plots for those data are shown in Figure 1.

Figure 1(a) shows the  $\pi^0\pi^-\pi^+$  mass spectrum for a small sample of the data, before  $\omega(782)$  selection. A clear peak is evident at the  $\omega(782)$  mass. Based on a Monte Carlo simulation of the detector acceptance, we estimate that about 21% of the events that passed the  $\omega$  mass cut did not have an  $\omega$  in the final state. Figures 1(b), (c), and (d) show mass distributions after  $\omega$  selection. Evidence for the  $\omega\rho^-$  (Fig. 1(c)) and  $b_1\pi$  (Fig. 1(d)) final states is clear. The  $\omega\pi^-$  mass distribution (not shown) is similar to that for  $\omega\pi^0$ . For the final partial-wave fits a further selection was made on the four-momentum transfer to the five-pion system  $(0.1 < -t < 1.0 \text{ GeV}^2/c^2)$  and meson invariant mass (M  $\leq 2.2 \text{GeV}/c^2$ ). The data follow an  $e^{-4.5|t|}$  shape.

A partial wave analysis (PWA) of the present data was made in the isobar model, using the maximum likelihood method [21]. Full rank-2 fits were studied with waves in the range  $J \leq 4, L \leq 3$ , and  $m \leq 1$ , where J is total angular momentum, L is the decay orbital-angular momentum, and m is the magnitude of the beam-projection The mass of the  $\pi^+\pi^-\pi^-\pi^0\pi^0$  final state was binned in 80  $\mathrm{MeV}/c^2$  intervals and independent fits were performed on the data in each bin. The final state was represented as a sequence of interfering two-body intermediate states. An initial decay of a parent meson into an intermediate resonance (isobar) and an unpaired meson, or two isobars, followed by the subsequent decay of the isobars, populates the final state. The experimental acceptance was determined by means of a Monte Carlo simulation, which was then incorporated into the PWA normalization for each partial wave. The same data se-

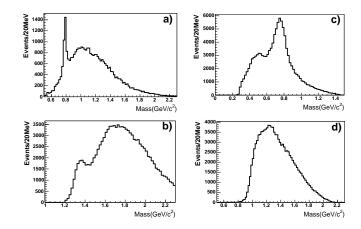


FIG. 1: Invariant mass of (a)  $\pi^+\pi^-\pi^0$  before the  $\omega$  mass cut (all combinations), (b)  $\omega\pi^0\pi^-$ , (c)  $\pi^-\pi^0$  using the  $\pi^-$  and  $\pi^0$  not from the  $\omega$ , showing  $\rho(770)$ , and (d)  $\omega\pi^0$ .

TABLE I: Waves in the final fit. Here positive  $\epsilon$  indicates natural parity exchange and s is the total spin of the initial decay products. An isotropic background wave was also included.

decay	$\mathbf{L}$	$\mathbf{J}^{pc}$	$\mathbf{s}$	$\mathbf{m}^{\epsilon}$	decay	$\mathbf{L}$	$\mathbf{J}^{pc}$	$\mathbf{s}$	$\mathbf{m}^{\epsilon}$
$\omega \rho$	S	1++	1	$0_{+}$	$b_1\pi$	S	1-+	1	1+
$\omega \rho$	S	$2^{++}$	2	0_	$b_1\pi$	S	$1^{-+}$	1	1-
$\omega \rho$	S	$2^{++}$	2	1+	$b_1\pi$	S	1-+	1	0_
$\omega \rho$	P	$0_{-+}$	1	$0_{+}$	$b_1\pi$	P	1++	1	$0_{+}$
$\omega \rho$	P	$2^{-+}$	1	$0_{+}$	$b_1\pi$	P	1++	1	1+
$\omega \rho$	P	$2^{-+}$	1	1-	$b_1\pi$	P	$2^{++}$	1	1+
$\omega \rho$	P	$2^{-+}$	2	$0_{+}$	$b_1\pi$	P	$2^{++}$	1	0_
$\omega \rho$	P	$2^{-+}$	2	1+	$b_1\pi$	D	$2^{-+}$	1	$0_{+}$
$\omega \rho$	D	1++	2	$0_{+}$	$b_1\pi$	D	$2^{-+}$	1	1-
$\omega \rho$	D	1++	2	1+	$b_1\pi$	D	$2^{-+}$	1	1+
$\omega \rho$	D	3++	2	$0_{+}$	$b_1\pi$	F	$2^{++}$	1	1+
$\omega \rho$	D	$4^{++}$	2	1+	$b_1\pi$	F	4++	1	1+
$\omega \rho$	F	$2^{-+}$	1	$0_{+}$	$\rho_3\pi$	S	3++	3	$0_{+}$

lection methods that were used for the experimental data were also applied to the simulated data. Published values were used for the isobar widths [22]. Decays containing more than one charge state for an isobar were constrained to form a single wave with total isospin equal to one.

Groups of waves were added to the fit in succession, starting with  $\omega \rho^-$  and  $(b_1\pi)^-$ , and small waves were removed at each stage. Isovector  $a_1\sigma, a_2\sigma$ , and  $\rho(1450)\pi$  waves were also tested and found to be negligible. The final set of waves is shown in Table I. Isovector  $\omega \rho, b_1\pi$  and  $\rho_3(1690)\pi$  waves are present.

In addition to these waves an isotropic non-interfering background wave was included at each stage to account for the small waves that were omitted from the fit, as well as the non- $\omega$  background. Lastly, a rank-1 fit with the same wave set was compared with the rank-2 result. The wave intensities were similar for the two fits, indicating that a rank-1 approximation was adequate to describe the data. The rank-1 results are discussed below. Mass dis-

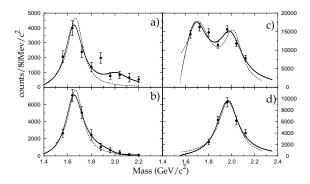


FIG. 2: Wave intensity for (a)  $1^{-+}(b_1\pi)_1^S 1^+$ , (b)  $1^{-+}(b_1\pi)_1^S 0^-$ , (c)  $2^{++}(\omega\rho)_2^S 1^+$ , and (d)  $4^{++}(\omega\rho)_2^D 1^+$ . The solid line is the Breit-Wigner result for two  $1^{-+}$  poles and the dashed line is for one.

tributions and angular distributions predicted from the fitted amplitudes are in good agreement with the measured data. In this letter we report the results for masses above the  $\omega \rho^-$  threshold. The data at lower masses are dominated by  $a_2(1320)$  decay (see Figure 1(b)). Further details of the analysis can be found in Ref. [23].

In the final phase of the analysis the PWA results for some of the largest waves were fitted to linear combinations of relativistic Breit-Wigner poles. Mass-dependent resonance widths and Blatt-Weisskopf barrier factors were used [8]. Two separate fits were performed. In the first fit, shown in Figures 2 and 3, the intensities and phases of the largest  $1^{-+}$ ,  $2^{++}$  and  $4^{++}$  waves were fitted, with common resonance parameters in both natural and unnatural parity  $1^{-+}$  waves. Two  $1^{-+}$  poles were included in the fit. The exotic  $\pi_1(1600)$  was observed in the  $b_1\pi$  channel, and  $\omega\rho$  decay was measured for the previously identified  $a_2(1700), a_2(2000), and a_4(2040)$ states [22]. The resulting resonance parameters are given in Table II, with statistical and systematic errors. The quoted resonance widths are the fitted values uncorrected for resolution. The systematic errors were determined by repeating the resonance fits for PWA results with different wave sets and different mass binning, and using an alternative prescription for the mass dependent Note that  $a_4(2040)$  was observed with a width [24]. smaller width than expected, and at a lower mass than previously indicated [22]. The width of  $\pi_1(1600)$  was measured with higher accuracy than previously and the value,  $185\pm25\pm28\,\mathrm{MeV}/c^2$ , is smaller than that observed in  $f_1\pi$  [8] and  $\eta'\pi$  [7] decay.

This fit also confirms the exotic  $\pi_1(2000)$ , a state previously discovered in  $f_1\pi$  decay [8]. In a fit without the  $\pi_1(2000)$  pole,  $\chi^2$  increased from 30.7 (for 25 degrees of freedom) to 965 (for 31 degrees of freedom). That result is depicted as the dashed curve in Figures 2 and 3. The mass of  $\pi_1(2000)$ ,  $M = 2014 \pm 20 \pm 16 \text{ MeV}/c^2$ , is in good agreement with lattice gauge [3] predictions for the lightest spin-exotic meson, as well as flux-tube model

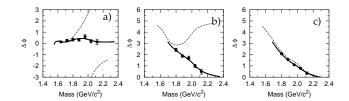


FIG. 3: Phase difference for (a)  $1^{-+}(b_1\pi)_1^S 1^+ - 2^{++}(\omega\rho)_2^S 1^+$ , (b)  $1^{-+}(b_1\pi)_1^S 1^+ - 4^{++}(\omega\rho)_2^D 1^+$  and (c)  $2^{++}(\omega\rho)_2^S 1^+ - 4^{++}(\omega\rho)_2^D 1^+$ . The solid line is the Breit-Wigner result for two  $1^{-+}$  poles and the dashed line is for one.

TABLE II: Resonance parameters. Here the subscript on the measured decay is the coupled intrinsic spin of the isobars.

resonance	decay	$\mathbf{mass}(\mathbf{MeV/c^2})$	$\mathbf{width}(\mathbf{MeV/c^2})$
$a_4(2040)$	$(\omega \rho)_2^D$	$1985 \pm 10 \pm 13$	$231 \pm 30 \pm 46$
$a_2(1700)$	$(\omega \rho)_2^S$	$1721{\pm}13\pm44$	$279 \pm 49 \pm 66$
$a_2(2000)$	$(\omega \rho)_2^S$	$2003\pm10\pm19$	$249\pm23\pm32$
$\pi_1(1600)$	$(b_1\pi)_1^S$	$1664 \pm 8 \pm 10$	$185 \pm 25 \pm 28$
$\pi_1(2000)$	$(b_1\pi)_1^S$	$2014\pm20\pm16$	$230 \pm 32 \pm 73$
$\pi_2(1670)$	$(\omega \rho)_{1,2}^P$	$1749\pm10\pm100$	$408\pm60\pm250$
$\pi_2(1880)$	$(\omega \rho)_{1,2}^P$	$1876\pm11\pm67$	$146 \pm 17 \pm 62$
$\pi_2(1970)$	$(\omega \rho)_{1,2}^P$	$1974 \pm 14 \pm 83$	$341\pm61\pm139$

estimates for a hybrid meson [9, 10].

The  $\pi_1(1600)$  was observed in both natural and unnatural parity exchange, with the largest strength in the unnatural parity wave. However  $\pi_1(2000)$  is excited primarily by natural parity exchange. Negligible  $\omega \rho^-$  resonance strength was observed for the exotic waves so they were not included in the final fit. A large ratio of  $b_1\pi$  to  $\omega\rho$ decay strength is expected for a hybrid meson [9]. Thus both  $\pi_1(1600)$  and  $\pi_1(2000)$  remain as hybrid meson candidates as far as decay rates are concerned. However  $b_1\pi$  decay is predicted to dominate for hybrid  $\pi_1$  decay, so one should expect primarily unnatural parity hybrid excitation with pion beams. Therefore the present data favor a hybrid interpretation for  $\pi_1(1600)$  based on the excitation mechanism. This result is at odds with the  $f_1\pi$  [8] and  $\eta'\pi$  [7] data since  $\pi_1(1600)$  was observed only in natural-parity exchange in those cases. Thus the data suggest that two different  $\pi_1$  states may have been observed at 1.6 GeV/ $c^2$  (see also Ref. [13]).

The second fit was to the intensities and relative phase of the two largest  $2^{-+}$  waves. Both waves are natural-parity  $\omega \rho P$  waves. Three resonance poles were used. The results of the fit are shown as the solid curve in Figure 4. This fit gave  $\chi^2=9.0$  for 7 degrees of freedom. Large  $\omega \rho$  decay widths were observed for  $\pi_2(1670)$  and for  $\pi_2(1880)$ , a state first observed by Anisovich, et al. [25]. Our value for the mass of  $\pi_2(1880)$ ,  $M=1876\pm11\pm67$  MeV/ $c^2$ , is in good agreement with the earlier measurement,  $M=1880\pm20$  MeV/ $c^2$  [25]. The isoscalar partner of this state,  $\eta_2(1870)$ , is well known [22]. The presence

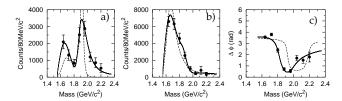


FIG. 4: Wave intensity for (a)  $2^{-+}(\omega\rho)_1^P 0^+$ , and (b)  $2^{-+}(\omega\rho)_2^P 0^+$ , and (c) phase difference for (a)–(b). The solid line is the Breit-Wigner result for three  $2^{-+}$  poles and the dashed line is for two.

of  $\pi_2(1880)$  in the spectrum prohibits the use of  $\pi_2(1670)$  decay as a simple test of hadronic decay models, as proposed by Page and Capstick [26], because there is significant mixing of  $\pi_2(1670)$  with  $\pi_2(1880)$ .

The  $\pi_2$  fit included a third pole above the  $\pi_2(1880)$ , yielding  $\pi_2(1970)$  with mass  $M=1974\pm14\pm83~{\rm MeV}/c^2$  and width  $\Gamma=341\pm61\pm139~{\rm MeV}/c^2$ . The  $\pi_2$  data are poorly described in a fit without this resonance, as shown by the dashed curve in Figure 4. High-lying  $\pi_2$  strength was reported in several previous experiments. Measurements of  $f_1\pi^-$  decay [8] revealed a resonance with mass  $M=2003\pm88\pm148~{\rm MeV}/c^2$  and width  $\Gamma=306\pm132\pm121~{\rm MeV}/c^2$ , in good agreement with the present values. A broad structure was also observed at  $2.1~{\rm GeV}/c^2$  in three-pion decay [27]. Those earlier measurements may include contributions from both  $\pi_2(1880)$  and  $\pi_2(1970)$ . Table II lists all of the resonance parameters from the present analysis.

One of the means by which unusual mesons can be identified is to measure a higher density of states than the quark model predicts. In the quark model the  $\pi_2(1670)$  is the ground-state  $2^-$  configuration and the first radial excitation is expected at about 2.1 GeV/ $c^2$  [28]. This suggests a conventional meson interpretation for the  $\pi_2(1970)$ , leaving the  $\pi_2(1880)$  as a hybrid meson candidate. The large  $a_2\eta$  decay strength measured for  $\pi_2(1880)$  also supports this assignment [8, 25]. Thorough knowledge of the decay properties of  $\pi_2(1880)$  and  $\pi_2(1970)$  will aid in their identification [9, 19]. Further analysis of the present data, including the unnatural-parity  $\pi_2$  waves listed in Table I, is now underway.

In summary, we observe strong excitation of the exotic  $\pi_1(1600)$  in the  $(b_1\pi)^-$  decay channel, and confirm  $\pi_1(2000)$ . Three  $\pi_2$  states were measured between 1.5 and 2.2 GeV/ $c^2$ . In addition to the well known  $\pi_2(1670)$  we observe  $\pi_2(1880)$  and  $\pi_2(1970)$  decaying to  $\omega \rho^-$ . The higher state,  $\pi_2(1970)$ , is probably a radial excitation while the  $\pi_2(1880)$  may have a large hybrid meson component.

This research was supported in part by the US Department of Energy, the US National Science Foundation, and the Russian State Committee for Science and Technology.

- \* Present address: Department of Physics, University of Oregon, Eugene, Oregon 97403
- $^\dagger$  Present address: Department of Physics, Florida State University, Tallahassee, FL 32306
- <sup>‡</sup> Deceased
- § Present address: Department of Physics, University of Maryland, College Park, MD 20742
- ¶ Permanent address: Rafael, Haifa, Israel
- \*\* Present address: TRIUMF, Vancouver, B.C., V6T 2A3, Canada
- †† Present address: Department of Physics, Carnegie Mellon University, Pittsburgh, Pennsylvania 15213
- ‡‡ Present address: Thomas Jefferson National Accelerator Facility, Newport News, Virginia 23606
- §§ Present address: Laboratory for Nuclear Studies, Cornell University, Ithaca, NY 14853
- Permanent address: Institute of High Energy Physics, Bejing, China
- \*\*\* Present address: Department of Physics, Kyungpook National University, Daegu, Korea
- For a recent review see T. Barnes, Acta Phys. Polon. B31, 2545 (2000).
- [2] Nathan Isgur, Phys. Rev. D, 60, 114016 (1999).
- [3] C. Bernard, et al., Nucl. Phys. B(Proc. Suppl.)73, 264 (1999); P. Lacock and K. Schilling, Nucl. Phys. B(Proc. Suppl.)73, 261 (1999).
- [4] S.U. Chung, et al., Phys. Rev. D60, 092001-1 (1999), and references therein.
- [5] A. Abele et al., Phys. Lett. B446, 349 (1999).
- [6] S.U. Chung, et al., Phys. Rev. D65, 072001-1 (2002), and references therein.
- [7] E.I. Ivanov, et al., Phys. Rev. Lett. 86, 3977 (2001).
- [8] J. Kuhn, et al., to appear in Phys. Lett. B; hep-ex/0401004.
- [9] N. Isgur and J. Paton, Phys. Rev. D31, 2910 (1985);
  F.E. Close and P.R. Page, Nucl. Phys. B443, 233 (1995);
  Philip R. Page, Eric S. Swanson, and Adam P. Szczepaniak, Phys. Rev. D59, 034016-1 (1999).
- [10] T. Barnes, F.E. Close, and E.S. Swanson, Phys. Rev. D52, 5242 (1995)
- [11] Colin J. Morningstar and Mike J. Peardon, Phys. Rev. D60, 034509 (1999).
- [12] Alexander Donnachie and Philip R. Page, Phys. Rev. D58, 114012 (1998).
- [13] A. Szczepaniak, et al., Phys. Rev. Lett. 91, 092002-1(2003).
- [14] Philip R. Page, hep-ph/0303170.
- [15] F.E. Close and J.J. Dudek, hep-ph/0308099.
- [16] D.V. Amelin, et al., Yad. Fiz. 62, 487 (1999); ibid Phys.Atom.Nucl.62, 445 (1999).
- [17] J.H. Lee, et al., Phys. Lett. B323, 227 (1994).
- [18] Valery Dorofeev, et al., AIP Conf. Proc. 619, 143 (2002).
- [19] T. Barnes, F.E. Close, P.R. Page, and E.S. Swanson, Phys. Rev. D55, 4157 (1997).
- [20] O.I. Dahl *et al.*, "SQUAW kinematic fitting program", Univ. of California, Note P-126, unpublished (1968).
- [21] J. Cummings and D. Weygand, submitted to Nucl. Inst. Meth. A; arXiv number physics/0309052.
- [22] Particle Data Group, Phys. Rev. D66, 1 (2002).
- [23] Minghui Lu, PhD thesis, Rensselaer Polytechnic Institute (2003), unpublished.

- [24] S.U. Chung, et al., Ann. Physik 4, 404 (1995).
- [25] A.V. Anisovich, et al., Phys. Lett. B**500**, 222 (2001).
- [26] Philip R. Page and Simon Capstick, Phys. Lett. B566, 108 (2003).
- [27] D.V. Amelin, et al., Phys. Lett. B356, 595 (1995); C. Daum, et al., Nucl. Phys. B182, 269 (1981).
- [28] S. Godfrey and N. Isgur, Phys. Rev. D32, 189 (1985).