# Study of the Process $e^+e^- \rightarrow \omega \pi^0 \rightarrow \pi^0 \pi^0 \gamma$ in c.m. Energy Range 920–1380 MeV at CMD-2

R.R. Akhmetshin<sup>a</sup>, V.M. Aulchenko<sup>a,c</sup>, V.Sh. Banzarov<sup>a</sup>, A. Baratt<sup>d</sup>, L.M. Barkov<sup>a,c</sup>, S.E. Baru<sup>a</sup>, N.S. Bashtovoy<sup>a</sup>, A.E. Bondar<sup>a,c</sup>, D.V. Bondarev<sup>a</sup>, A.V. Bragin<sup>a</sup>, S.I. Eidelman<sup>a,c</sup>, D.A. Epifanov<sup>a</sup>, G.V. Fedotovitch<sup>a,c</sup>, N.I. Gabyshev<sup>a</sup>, D.A. Gorbachev<sup>a</sup>, A.A. Grebeniuk<sup>a</sup>, D.N. Grigoriev<sup>a</sup>, V.W. Hughes<sup>e 1</sup>, F.V. Ignatov<sup>a</sup>, S.V. Karpov<sup>a</sup>, V.F. Kazanin<sup>a</sup>, B.I. Khazin<sup>a,c</sup>, I.A. Koop<sup>a,c</sup>, P.P. Krokovny<sup>a</sup>, A.S. Kuzmin<sup>a,c</sup>, I.B. Logashenko<sup>a</sup>, P.A. Lukin<sup>a</sup>, A.P. Lysenko<sup>a</sup>, K.Yu. Mikhailov<sup>a</sup>, A.I. Milstein<sup>a,c</sup>, I.N. Nesterenko<sup>a</sup>, V.S. Okhapkin<sup>a</sup> A.V. Otboev<sup>a</sup>, A.V. Pak<sup>a,c</sup>, E.A. Perevedentsev<sup>a,c</sup>, A.A. Polunin<sup>a</sup>, A.S. Popov<sup>a</sup>, S.I. Redin<sup>a</sup>, B.L. Roberts<sup>b</sup> N.I. Root<sup>a</sup>, A.A. Ruban<sup>a</sup>, N.M. Ryskulov<sup>a</sup>, A.G. Shamov<sup>a</sup>, Yu.M. Shatunov<sup>a</sup>, B.A. Shwartz<sup>a,c</sup>, A.L. Sibidanov<sup>a,c</sup>, V.A. Sidorov<sup>a</sup>, A.N. Skrinsky<sup>a</sup>, I.G. Snopkov<sup>a</sup>, E.P. Solodov<sup>a,c</sup>, P.Yu. Stepanov<sup>a</sup>, J.A. Thompson<sup>d</sup>, A.A. Valishev<sup>a</sup>, Yu.V. Yudin<sup>a</sup>, A.S. Zaitsev<sup>a,c</sup>, S.G. Zverev<sup>a</sup> <sup>a</sup>Budker Institute of Nuclear Physics, Novosibirsk, 630090, Russia <sup>b</sup>Boston University, Boston, MA 02215, USA <sup>c</sup>Novosibirsk State University, Novosibirsk, 630090, Russia

<sup>d</sup>University of Pittsburgh, Pittsburgh, PA 15260, USA

<sup>e</sup>Yale University, New Haven, CT 06511, USA

#### Abstract

The cross section of the process  $e^+e^- \rightarrow \omega \pi^0 \rightarrow \pi^0 \pi^0 \gamma$  has been measured in the c.m. energy range 920–1380 MeV with the CMD-2 detector. Its energy dependence is well described by the interference of the  $\rho(770)$  and  $\rho(1450)$  mesons decaying to  $\omega \pi^0$ . Upper limits for the cross sections of the direct processes  $e^+e^- \rightarrow \pi^0 \pi^0 \gamma, \eta \pi^0 \gamma$  have been set.

 $<sup>^{1}</sup>$  deceased

# 1 Introduction

The process  $e^+e^- \rightarrow \omega \pi^0$  is one of the dominant hadronic processes contributing to the total hadronic cross section at the c.m. energy between 1 and 2 GeV. The precise measurement of its cross section will help to improve the accuracy of the calculation of the hadronic contribution to the muon anomalous magnetic moment [1] as well as check the relations between the values of the cross section of the process  $e^+e^- \rightarrow \omega \pi^0$  and the differential rate of the  $\tau^- \rightarrow \omega \pi^- \nu_{\tau}$  decay following from the conservation of the vector current and isospin symmetry [2]. As one of the important decay modes of the isovector vector states, it can provide information on the properties of the  $\rho$  excitations as well as clarify the existence of light exotic states (hybrids) between 1 and 2 GeV [3,4].

The dominant decay mode of the  $\omega$  meson is that to  $\pi^+\pi^-\pi^0$  and it is this mode that has been used for the observation of the process  $e^+e^- \to \omega\pi^0$  with the complete event reconstruction by the DM2 [5], CMD-2 [6] and SND [7] detectors. However, a less probable decay mode  $\omega \to \pi^0 \gamma$  is also convenient for the study of the  $\omega\pi^0$  final state since it is easier to select than the process  $e^+e^- \to \pi^+\pi^-\pi^0\pi^0$  because of the single contributing intermediate mechanism. The purely neutral decay mode of this process has been first studied by ND [8] and recently with much higher statistics by SND [9].

In this work we report on the measurement of the cross section of the process  $e^+e^- \rightarrow \omega \pi^0 \rightarrow \pi^0 \pi^0 \gamma$  in the c.m. energy range 920–1380 MeV using the CMD-2 detector at the VEPP-2M  $e^+e^-$  collider. The preliminary results of this work were published in [10]. We also perform the first search for the direct processes  $e^+e^- \rightarrow \pi^0\pi^0\gamma$  and  $e^+e^- \rightarrow \eta\pi^0\gamma$  and set upper limits for the corresponding cross sections.

# 2 Experiment

The general purpose detector CMD-2 has been described in detail elsewhere [11]. Its tracking system consists of a cylindrical drift chamber (DC) and doublelayer multiwire proportional Z-chamber, both also used for the trigger, and both inside a thin (0.38  $X_0$ ) superconducting solenoid with a field of 1 T. The barrel CsI calorimeter with a thickness of 8.1  $X_0$  placed outside the solenoid has energy resolution for photons of about 9% in the energy range from 100 to 700 MeV. The angular resolution is of the order of 0.02 radians. The end-cap BGO calorimeter with a thickness of 13.4  $X_0$  placed inside the solenoid has energy and angular resolution varying from 9% to 4% and from 0.03 to 0.02 radians respectively for the photon energy in the range 100 to 700 MeV. The barrel and end-cap calorimeter systems cover a solid angle of  $0.92 \times 4\pi$  radians.

The experiment was performed in the c.m. energy range 360–1380 MeV. This analysis is based on the data sample corresponding to integrated luminosity of 10.7 pb<sup>-1</sup> collected in 1997–2000 in the energy range above the  $\omega \pi^0$  threshold, in c.m. energy steps of about 5 MeV. The beam energy spread is about 400 keV at 1000 MeV. The luminosity is measured using events of Bhabha scattering at large angles [12].

# 3 Data analysis

Since the decay mode  $\omega \to \pi^0 \gamma$  has been chosen for analysis, at the initial stage events are selected which have no tracks in the DC, five or six photons, the total energy deposition  $E_{tot} > 1.5 E_{beam}$ , the total momentum  $P_{tot} < 0.4 E_{beam}$ and at least three photons detected in the CsI calorimeter. The minimum photon energy is 30 MeV for the CsI and 40 MeV for the BGO calorimeter. We select 3045 events after these requirements.

Then a kinematic fit requiring energy-momentum conservation is performed with the additional reconstruction of two  $\pi^0$ . The reconstruction procedure assumes five photons, i.e. if more than five photons are found in the event, a combination of five photons with the minimum  $\chi^2$  is chosen. We require good reconstruction quality ( $\chi^2 < 6$ ) and the ratio of the reconstructed to measured energy to be  $0.7 < \omega_i / E_i < 1.9$  for each photon. 2598 events remain at this stage.

Since the background from the  $\phi$  meson decays is large in the energy range  $1010 < \sqrt{s} < 1028$  MeV, we exclude this energy range from our analysis. At other energies there are no sources of multiphoton events with a significant cross section. The background from QED processes  $(e^+e^- \rightarrow 3\gamma, 4\gamma)$  [13] is efficiently suppressed by the cut on the minimum number of photons. Another possible source of background is the process  $e^+e^- \rightarrow K_S^0 K_L^0$ ,  $K_S^0 \rightarrow \pi^0 \pi^0$ . However, except for the  $\phi$  meson energy range its cross section is small [14] and is efficiently rejected by the total energy deposition and momentum cuts. The processes  $e^+e^- \rightarrow \eta\gamma$ ,  $\eta \rightarrow \pi^0\pi^0\pi^0$  and  $e^+e^- \rightarrow \omega\pi^0\pi^0$ ,  $\omega \rightarrow \pi^0\gamma$ , can contribute to the  $\pi^0\pi^0\gamma$  final state if the two soft photons are not reconstructed. For both of them the values of the cross section beyond the  $\phi$  meson energy range are also small [15,16]. From the Monte Carlo (MC) study we expect that all above listed processes give negligible background to the final state studied ( $\leq 1\%$ ).

All events meeting the selection criteria are considered to be from the process  $e^+e^- \rightarrow \pi^0\pi^0\gamma$ . They are subdivided into two classes: those from the  $\omega\pi^0$ 

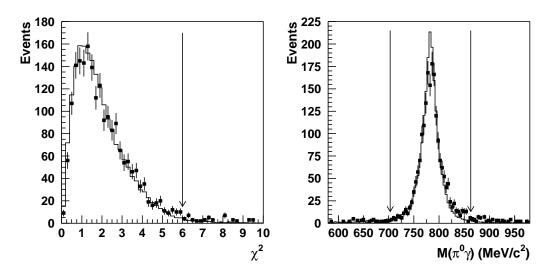


Fig. 1. The  $\chi^2$  distribution (left) and  $\pi^0 \gamma$  invariant mass spectrum (right). The points with errors represent experimental events and the histograms show MC simulation. The arrows indicate the cuts imposed.

intermediate state are selected with a cut  $|M(\pi^0\gamma) - M_{\omega}| < 80 \text{ MeV}/c^2$  (2382 events) and those from the non- $\omega \pi^0$  are obtained by inverting the cut above (216 events). The  $\pi^0 \pi^0 \gamma$  final state can also arise from the process  $e^+e^- \rightarrow \rho^0 \pi^0$  followed by the  $\rho^0 \rightarrow \pi^0 \gamma$  decay. This contribution estimated from the measured cross section of the process  $e^+e^- \rightarrow \rho\pi \rightarrow \pi^+\pi^-\pi^0$  [17] and  $\mathcal{B}(\rho^0 \rightarrow \pi^0\gamma)$  [18] appears to be about  $10^{-3}$  of the total one and can be neglected.

Figure 1 shows the  $\chi^2$  distribution for the events with  $|M(\pi^0\gamma) - M_{\omega}| < 80 \text{ MeV}/c^2$  and the  $\pi^0\gamma$  invariant mass distribution for the events with  $\chi^2 < 6$ .

For a search of events of the process  $e^+e^- \rightarrow \eta \pi^0 \gamma$  we first apply the same criteria as for the process  $e^+e^- \rightarrow \pi^0\pi^0\gamma$  at the initial stage. After that a kinematic fit requiring energy-momentum conservation is performed with the additional reconstruction of one soft  $\pi^0$ . We require good reconstruction quality,  $\chi^2 < 6$ . To reject the dominant background from the process  $e^+e^- \rightarrow \omega\pi^0 \rightarrow \pi^0\pi^0\gamma$ , we perform an additional kinematic fit with the  $\pi^0\pi^0\gamma$  hypothesis and reject events that are consistent with it,  $\chi^2_{\pi^0\pi^0\gamma} < 6$ . Then we look for a possible  $\eta$ signal in the invariant mass of any two photons of the remaining three,  $M_{\gamma\gamma}$ . The  $M_{\gamma\gamma}$  distribution is approximated with a Gaussian for the signal and polynomial function for the background. The Gaussian mean value and width are fixed from the MC simulation of the signal events. The background shape is obtained using the  $\omega\pi^0 \rightarrow \pi^0\pi^0\gamma$  MC. In all energy ranges the resulting  $\eta\pi^0\gamma$ signal is consistent with zero. Figure 2 shows the  $M_{\gamma\gamma}$  distribution for all the selected events.

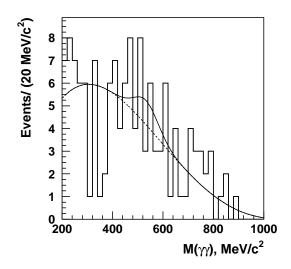


Fig. 2. The  $M_{\gamma\gamma}$  distribution for the  $\eta\pi^0\gamma$  candidates. The histogram represents experimental events and the solid curve shows the fit result. The dashed curve corresponds to the background contribution.

## 4 Results

#### 4.1 Approximation of the cross sections

At each energy point the cross section of the process  $\sigma$  is calculated from the observed number of events  $N_{\omega\pi^0}$  by using the following formula:

$$\sigma(\sqrt{s}) = \frac{N_{\omega\pi^0}(\sqrt{s})}{L(\sqrt{s}) \cdot \varepsilon(\sqrt{s}) \cdot (1 + \delta(\sqrt{s}))} \tag{1}$$

where L is the integrated luminosity at the c.m. energy  $\sqrt{s} = 2E_{beam}$ ,  $\varepsilon$  is the detection efficiency and  $(1+\delta)$  is the radiative correction at the corresponding energy.

To calculate the detection efficiency we use Monte Carlo simulation taking into account the neutral trigger (NT) efficiency. NT is based on the information from the CsI calorimeter and its efficiency depends on the number of clusters and total energy deposition. The NT efficiency is estimated using events of the processes  $e^+e^- \rightarrow \pi^+\pi^-\pi^0$  and  $e^+e^- \rightarrow \pi^+\pi^-\pi^0\pi^0$ . We require the charged trigger signal and three or more clusters in the CsI calorimeter, and study the NT efficiency as a function of the energy deposition in CsI. The NT efficiency varies from 92% at 920 MeV to about 98% at 1380 MeV [10].

The obtained Born cross section of the process  $e^+e^- \rightarrow \omega \pi^0 \rightarrow \pi^0 \pi^0 \gamma$  is shown in Fig. 3 while Table 1 lists detailed information on the analysis of

Table 1

$\sqrt{s}$ , MeV	$L,  \mathrm{nb}^{-1}$	$\varepsilon, \%$	$N_{\omega\pi^0}$	$1 + \delta$	$\sigma$ , nb	$ 1 - \Pi(s) ^2$	$\hat{\sigma}$ , nb
920	458	13.2	3	0.857	$0.06\pm0.03$	0.964	$0.06\pm0.03$
940	328	18.0	6	0.833	$0.12\pm0.04$	0.966	$0.12\pm0.04$
950	226	18.7	13	0.840	$0.37\pm0.09$	0.968	$0.35\pm0.08$
960	250	18.9	17	0.849	$0.42\pm0.09$	0.970	$0.41\pm0.08$
970	250	19.2	22	0.857	$0.54\pm0.10$	0.972	$0.52\pm0.10$
984	430	19.5	43	0.867	$0.59\pm0.08$	0.977	$0.58\pm0.08$
1004	476	20.0	53	0.879	$0.63\pm0.08$	0.995	$0.63\pm0.08$
1034	406	20.6	82	0.893	$1.10\pm0.11$	0.931	$1.02\pm0.10$
1044	1000	20.8	172	0.897	$0.92\pm0.06$	0.944	$0.87\pm0.06$
1061	543	21.2	86	0.902	$0.83\pm0.08$	0.953	$0.79\pm0.08$
1083	320	21.6	77	0.906	$1.23\pm0.13$	0.958	$1.18\pm0.12$
1103	290	22.0	50	0.910	$0.86\pm0.11$	0.960	$0.83\pm0.11$
1123	308	22.3	80	0.913	$1.27\pm0.13$	0.962	$1.23\pm0.13$
1142	302	22.6	74	0.916	$1.18\pm0.13$	0.963	$1.14\pm0.12$
1163	293	23.0	88	0.917	$1.43\pm0.14$	0.964	$1.37\pm0.13$
1183	485	23.3	131	0.918	$1.26\pm0.10$	0.965	$1.22\pm0.10$
1204	301	23.6	85	0.919	$1.30\pm0.13$	0.965	$1.26\pm0.13$
1226	249	23.9	71	0.920	$1.30\pm0.14$	0.966	$1.25\pm0.14$
1246	348	24.1	121	0.920	$1.57\pm0.13$	0.966	$1.52\pm0.13$
1266	417	24.4	138	0.920	$1.47\pm0.12$	0.967	$1.43\pm0.11$
1286	497	24.6	152	0.921	$1.35\pm0.10$	0.967	$1.31\pm0.10$
1304	499	24.7	159	0.921	$1.40\pm0.10$	0.967	$1.35\pm0.10$
1326	541	24.9	176	0.924	$1.41\pm0.10$	0.968	$1.37\pm0.10$
1345	428	25.1	140	0.926	$1.41\pm0.11$	0.968	$1.36\pm0.11$
1364	499	25.2	177	0.930	$1.51\pm0.11$	0.968	$1.46\pm0.10$
1380	536	25.3	166	0.935	$1.31\pm0.10$	0.969	$1.27\pm0.09$

The energy, integrated luminosity, detection efficiency, number of selected events, radiative correction, Born cross section, vacuum polarization correction and "bare" cross section of the process  $e^+e^- \rightarrow \omega \pi^0 \rightarrow \pi^0 \pi^0 \gamma$ .

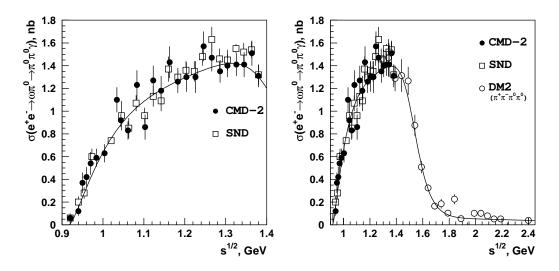


Fig. 3. The cross section of the process  $e^+e^- \rightarrow \omega \pi^0 \rightarrow \pi^0 \pi^0 \gamma$ . The results of CMD-2 (this work), SND [9] and DM2 [5] are shown. The curves are the results: a fit to the CMD-2 data only (Fit I, left) and a combined fit to the CMD-2 and DM2 data (Fit II, right).

this reaction. It is this cross section (the "dressed" one from the column VI) that should be used in the approximation of the energy dependence with resonances. For applications to various dispersion integrals like that for the leading order hadronic contribution to the muon anomalous magnetic moment, one should use the "bare" cross section. Following the procedure in Ref. [19], the latter is obtained from the "dressed" one by multiplying it by the vacuum polarization correction  $|1 - \Pi(s)|^2$ , where  $\Pi(s)$  is the photon polarization operator calculated taking into account the effects of both leptonic and hadronic vacuum polarization. The value of the correction and the "bare" cross section  $\hat{\sigma}$  are presented in two last columns of Table 1.

The maximum likelihood method is applied to fit the experimental data to the relation (1) with the parameterization of the cross section described below. The radiative corrections are calculated during the fit according to [20]. The dependence of the detection efficiency on the energy of the emitted photon is determined from simulation.

The Born cross section of the process can be written as:

$$\sigma_0(s) = \frac{4\pi\alpha^2}{s^{3/2}} \left(\frac{g_{\rho\omega\pi}}{f_{\rho}}\right)^2 \left|\frac{m_{\rho}^2}{D_{\rho}} + A_1 \frac{m_{\rho\prime\prime}^2}{D_{\rho\prime\prime}} + A_2 \frac{m_{\rho\prime\prime\prime}^2}{D_{\rho\prime\prime\prime}}\right|^2 \cdot P_f(s) .$$
(2)

Here  $g_{\rho\omega\pi}$  is the coupling constant of the transition  $\rho \to \omega\pi$ ; the coupling constant  $f_{\rho}$  is calculated from the  $\rho \to e^+e^-$  decay width:  $\Gamma_{\rho e e} = 4\pi m_{\rho} \alpha^2/(3f_{\rho}^2)$ ;  $m_V$  is the mass and  $D_V$  is the propagator of the vector meson V given by  $D_V(s) = s - m_V^2 + i\sqrt{s}\Gamma_V(s)$ ,  $\Gamma_V$  is the corresponding width. The real param-

eter  $A_1 = g_{\rho\prime\omega\pi}/g_{\rho\omega\pi} \cdot f_{\rho}/f_{\rho\prime}$  is the ratio of the coupling constants for the  $\rho$ and  $\rho\prime$  mesons while  $A_2$  is similarly defined for the  $\rho\prime\prime$  meson. The factor  $P_f(s)$ describes the energy dependence of the decay width into the  $\omega\pi^0$  final state. For the infinitely narrow  $\omega$  resonance  $P_f(s) = 1/3 \cdot p_{\omega}^3 \cdot \mathcal{B}_{\omega \to \pi^0 \gamma}$ , where  $p_{\omega}$  is the  $\omega$  meson momentum. However, this expression is not valid in the narrow region near the  $\omega\pi^0$  threshold where we take into account the finite width of the  $\omega$  meson.

# 4.2 Results of the fits

In all the following fits  $g_{\rho\omega\pi}$  and  $A_1$  are free parameters. We perform three main fits: to CMD-2 data only (Fit I) and two combined fits to our data and those of the DM2 measurement [5]. A free correction factor for the DM2 data has been included in the combined fits to take into account systematic uncertainties of both DM2 and our measurements.

For the  $\rho$  resonance the energy dependence of the total width is described by the  $\pi^+\pi^-$  and  $\omega\pi^0$  decay modes:

$$\Gamma_{\rho}(s) = \Gamma_{\rho}(m_{\rho}^2) \frac{m_{\rho}^2}{s} \left(\frac{p_{\pi}(s)}{p_{\pi}(m_{\rho}^2)}\right)^3 + \frac{g_{\rho\omega\pi}^2}{12\pi} p_{\omega}^3(s) \ .$$

In the first fit we fix the  $\rho'$  meson mass and width at their world average values [18] since our data cover the energy range below 1380 MeV or the left slope of the  $\rho'$  only. We also neglect the contribution of the  $\rho''$  so that the corresponding coupling constant  $A_2 = 0$ . In the second fit the DM2 data above 1400 MeV allow a determination of the  $\rho'$  parameters directly from the fit. For the  $\rho'$  resonance  $\Gamma(s)$  is also described by two decay channels:  $\pi^+\pi^-$  and  $\omega\pi^0$ . We checked that possible contributions of the  $K\bar{K}$ ,  $\eta\pi\pi$  and  $a_1(1260)\pi$ channels to the  $\rho'$  width only slightly affect the results of the fits. That is clear since the contribution of the two former is numerically small whereas the latter has energy dependence proportional to the first power of momentum and produces no effect compared to the fast growing term corresponding to the  $\omega\pi^0$  state. In contrast to the previous case, the relative probabilities of the  $\pi^+\pi^-$  and  $\omega\pi^0$  modes are unknown so that the expression for the width is written as

$$\Gamma_{\rho\prime}(s) = \Gamma_{\rho\prime}(m_{\rho\prime}^2) \Big[ \mathcal{B}_{\rho\prime \to \omega\pi^0} \Big( \frac{p_\omega(s)}{p_\omega(m_{\rho\prime}^2)} \Big)^3 + (1 - \mathcal{B}_{\rho\prime \to \omega\pi^0}) \frac{m_{\rho\prime}^2}{s} \Big( \frac{p_\pi(s)}{p_\pi(m_{\rho\prime}^2)} \Big)^3 \Big]$$

where  $\mathcal{B}_{\rho'\to\omega\pi^0}$  is the branching ratio of the  $\rho'\to\omega\pi^0$  decay. Its value was varied from zero to unity to estimate the model uncertainty. As in the Fit I,  $A_2 = 0$ . In the third fit both  $\rho'$  and  $\rho''$  can decay into  $\omega\pi^0$  with the  $\rho'$  parameters free and the  $\rho''$  mass and width fixed [18].

Fit parameters	Fit I	Fit II	Fit III
$g_{\rho\omega\pi},  \mathrm{GeV}^{-1}$	$16.7\pm0.4\pm0.6$	$17.0\pm0.4\pm0.6$	$16.7\pm0.4\pm0.6$
$A_1,  10^{-2}$	$-8.0 \pm 0.8 \pm 1.0$	$-8.5\pm0.9\pm1.0$	$-10.0 \pm 1.6 \pm 1.0$
$M_{\rho\prime},  {\rm GeV}$	$\equiv 1450$	$1564\pm9\pm25$	$1582\pm17\pm25$
$\Gamma_{\rho\prime},  {\rm GeV}$	$\equiv 310$	$390\pm36\pm10$	$429\pm42\pm10$
$A_2, 10^{-2}$	$\equiv 0$	$\equiv 0$	$0.7\pm0.6$
$M_{\rho\prime\prime},{ m GeV}$		_	$\equiv 1700$
$\Gamma_{\rho\prime\prime},  {\rm GeV}$			$\equiv 240$
Correction factor		$1.18\pm0.07$	$1.20\pm0.07$
$\chi^2$ /n.d.f.	23 / 23	62 / 40	60 / 39

Table 2The fit results in various models

Results of the fits are shown in Table 2 and in Fig. 3 by the curves. All the fits describe data of CMD-2 well. A large increase of  $\chi^2/n.d.f.$  for the Fits II and III comes from two DM2 points at 1.84 and 1.94 GeV only. Without these points  $\chi^2/n.d.f. = 43/38$  for the second fit and 42/37 for the third one. The values of the correction factor for the DM2 data obtained from the fits agree with their estimated systematic uncertainty of 15%.

The value of  $g_{\rho\omega\pi}$  is consistent within errors with the experimental values from 12 to 17 GeV<sup>-1</sup> following from the  $\omega \to \pi^0 \gamma$ ,  $\rho \to \pi^0 \gamma$  and  $\omega \to \rho \pi \to \pi^+ \pi^- \pi^0$  decays. It is also consistent with the theoretical estimates based on the QCD sum rules predicting the broad range from 9 to 16 GeV<sup>-2</sup> [21]. The measured cross section agrees with the previous measurement of the SND group [9].

It is interesting to note that the value of  $A_1$ , the relative weight of the  $\rho'$  amplitude, within the errors is consistent with the corresponding value obtained in the CMD-2 analysis of the reaction  $e^+e^- \rightarrow \pi^+\pi^-$  in the vicinity of the  $\rho$ meson [19]. This is a natural consequence of the fact that the isovector component of the electromagnetic current is the same in all reactions independently of the specific final state.

From Fig. 3 it is clear that the DM2 data above 1600 MeV do not require another ( $\rho(1700)$ ) resonance. As follows from the Fit III, an attempt to add such a state to the cross section parameterization does not improve the fit and its contribution is compatible with zero. This is consistent with the conclusion of the DM2 group [5].

from $\omega \pi^0$ MC and 90% CL UL for the cross section of the non $\omega \pi^0$ cross section					
$\sqrt{s}$ , MeV	$L,  \mathrm{nb}^{-1}$	$\varepsilon, \%$	$N_{\pi^0\pi^0\gamma}$	$N_{MC}$	$\sigma,\mathrm{nb}~(90\%~\mathrm{CL})$
920 - 1004	2418	9.0	33	28.1	0.07
1034 - 1200	3947	7.9	88	70.4	0.11
1200 - 1300	1812	9.5	40	34.8	0.09
1300 - 1380	2503	10.5	55	49.7	0.07

Table 3 The energy, integrated luminosity, efficiency, number of observed events, expectation from  $\omega \pi^0$  MC and 90% CL UL for the cross section of the non  $\omega \pi^0$  cross section

Table 4

The energy, integrated luminosity, efficiency, 90% CL UL for  $\eta \pi^0 \gamma$  events and 90% CL UL for the cross section of the  $\eta \pi^0 \gamma$  cross section

$\sqrt{s}$ , MeV	$L,  \mathrm{nb}^{-1}$	arepsilon,%	$N_{\eta\pi^0\gamma}$	$\sigma$ , nb (90% CL)
920-1004	2418	2.2	6.9	0.13
1034 - 1200	3947	3.2	7.7	0.06
1200 - 1300	1812	3.3	8.7	0.14
1300-1380	2503	3.1	7.6	0.10

4.3 Search for direct processes

To estimate a possible contribution to the cross section of the process  $\pi^0 \pi^0 \gamma$ from the non  $\omega \pi^0$  intermediate state, we used the following procedure. We compare the observed number of the non  $\omega \pi^0$  events  $(|M(\pi^0 \gamma) - M_\omega| > 80 \text{ MeV}/c^2)$ with the MC expectation for the  $\omega \pi^0$  final state. The results of this analysis are shown in Table 3. The observed number of events somewhat exceeds the expectation, but doesn't contradict it within errors. All distributions for these events are compatible with those expected for the  $\omega \pi^0$ , so the observed excess of events can be due to the imperfect Monte Carlo simulation. From the difference between the observed and expected number of events we set the 90% CL upper limits for the non  $\omega \pi^0$  cross section in various energy ranges. To calculate the detection efficiency, an  $f_0(600)\gamma$  intermediate mechanism interfering with the  $\omega \pi^0$  was assumed. The contribution of the non  $\omega \pi^0$  process to the  $\omega$  selection criteria averaged over the whole energy range is estimated to be less than 3% of the  $e^+e^- \rightarrow \omega \pi^0 \rightarrow \pi^0 \pi^0 \gamma$  cross section.

As noted earlier, we do not observe an  $\eta \pi^0 \gamma$  signal and assuming an  $a_0(980)\gamma$  intermediate mechanism can set upper limits for the cross section of the process  $e^+e^- \rightarrow \eta \pi^0 \gamma$ . Table 4 shows results of this study. The listed efficiencies include the  $\eta \rightarrow \gamma \gamma$  branching fraction [18].

Table 5Main sources of systematic errors

Source	Contribution, %
Selection criteria	5
Non $\omega \pi^0$ contribution	3
Luminosity	2
Trigger efficiency	2
Radiative corrections	1
Total	6.6

4.4 Systematic errors

The main sources of systematic uncertainties in the cross section determination are listed in Table 5. The systematic error due to selection criteria is obtained by varying the photon energy threshold, total energy deposition, total momentum,  $\chi^2$  and  $M(\pi^0\gamma)$  cuts. The uncertainty in the determination of the integrated luminosity comes from the selection criteria of Bhabha events, radiative corrections and calibrations of DC and CsI. The error of the NT efficiency was estimated by trying various fitting functions of the energy dependence and variations of the cluster threshold. The uncertainty of the radiative corrections from the dependence on the emitted photon energy and the accuracy of the theoretical formulae. The resulting systematic uncertainty of the cross section quoted in Table 5 is 6.6%.

## 5 Discussion

As can be seen from Fig. 3, the cross section of the process  $e^+e^- \rightarrow \omega \pi^0 \rightarrow \pi^0 \pi^0 \gamma$  grows fast with energy in the whole energy range covered by the CMD-2 and reaches its maximum at 1.35–1.40 GeV. If we divide the value of the cross section by the branching ratio  $\omega \rightarrow \pi^0 \gamma$ , the resulting cross section is consistent with that from the  $\omega \rightarrow \pi^+ \pi^- \pi^0$  channel within the experimental uncertainties [6,7]. At higher energy, the cross section starts falling rapidly as the DM2 results show. The whole pattern of the energy dependence is well described by the interference of the  $\rho$  and  $\rho'$  resonances and, as noted above, hardly requires a third resonance,  $\rho''$ .

We do not perform here a detailed CVC test by comparing our results on the cross section with the values of the spectral functions of the  $\omega \pi$  final state in  $\tau$  lepton decays measured by ALEPH [22] and CLEO [23]. As noted re-

cently [2], significant disagreement between the spectral functions of the  $4\pi$ final state observed now requires a serious analysis of both data sets as well as of the necessary SU(2) breaking corrections. However, from various mass distributions in  $e^+e^- \to 4\pi$  and  $\tau^- \to 4\pi\nu_{\tau}$  it is clear that qualitatively the mechanisms of the  $4\pi$  decay of the  $\tau$  lepton and corresponding process in  $e^+e^$ annihilation are very close [24]. Therefore, it is interesting to note that high statistics analysis of the  $\omega\pi$  component in  $\tau$  decays performed by CLEO confirms our conclusion that only one  $\rho$ -like resonance is needed for an acceptable description of the data. Its mass ranging between 1520 and 1630 MeV and large width of 400–650 MeV strongly depend on the parameterization of the energy dependence of the width and are consistent with our results in Table 2. Recently CLEO observed a strong  $\omega\pi$  component in the  $4\pi$  state produced together with  $D^{(*)}$  in B decays [25]. Its spin parity analysis shows a preference for a wide  $1^{--}$  resonance with a mass of  $1349 \pm 27$  MeV and width of  $547 \pm 98$  MeV identified as the  $\rho(1450)$ . Their data do not require a higher,  $\rho(1700)$  resonance decaying into the  $\omega \pi^0$  final state.

It is well known that the energy range under study can not be described now from the first principles and one has to use the predictions of specific models. In the popular relativized quark model with chromodynamics it is predicted that if the  $\rho(1450)$  and  $\rho(1700)$  are the  $2^3S_1$  and  $1^3D_1 q\bar{q}$  states respectively, only the former has large probability of decay into  $\omega \pi^0$  [26]. This is consistent with our observation as well as with the data of CLEO on  $\tau$  and B decays described above. However, the mentioned above model also predicts strong suppression of the  $a_1(1260)\pi$  mode and dominance of the  $h_1\pi$  mode for the  $4\pi$  decays of the  $2^{3}S_{1}$  quarkonium. This is in strong contrast with the observations of CMD-2 [6] and CLEO [23] that support the  $a_1(1260)\pi$ dominance<sup>2</sup>. Therefore, it was argued in Ref. [3] that to reconcile the data, a hybrid component is needed. The model calculations of various decay modes of the hybrids show that the  $a_1(1260)\pi$  is the dominant mode, and the  $\omega\pi$  is also significant [28]. Thus, one can not exclude that the observed picture is in fact more complicated and one or several vector hybrids exist in the energy range between 1 and 2 GeV in addition to the  $\rho', \omega', \phi'$ . If masses of the hybrid states are close to those of quarkonia and they have common decay channels, their interference could produce a peculiar energy dependence of the cross sections.

Our results can be also used to set upper limits for various radiative decays of the higher vector mesons to scalar and tensor mesons predicted in some models [29]. In Table 6 we present the upper limits for the corresponding cross section in the highest energy range accessible to our experiment — from 1300 to 1380 MeV. The choice of this energy range is clear if one takes into account that the masses of the majority of the considered scalar and tensor

<sup>&</sup>lt;sup>2</sup> An  $a_1(1260)\pi$  component of the  $4\pi$  final state, although not as significant, has also been observed by Crystal Barrel in  $\bar{p}n$  annihilation at rest [27].

Final state	Meson X	$\sigma$ , nb (90% CL)
$\eta\pi^0\gamma$	$a_0(980)$	0.05
	$a_2(1320)$	0.70
$\pi^0\pi^0\gamma$	$f_0(600)$	0.19
	$f_0(980)$	0.05
	$f_2(1270)$	0.23

Table 6Upper limits for the cross section of the radiative transition to the meson X

mesons are rather high so that the available phase space is limited. To obtain the quoted limits we used the results from Tables 3 and 4 corrected for the branching ratio to the  $\pi^0\pi^0$  ( $\eta\pi^0$ ) and the width of the meson. Interference with the  $\omega\pi^0$  intermediate mechanism was taken into account while calculating the detection efficiency.

Finally, we can use our results on the search for the  $\eta \pi^0 \gamma$  events to look for the  $\omega(1650) \rightarrow \omega \eta$  decay that was observed before in  $\pi^- p$  collisions [30]. In our case the decay  $\omega \rightarrow \pi^0 \gamma$  leads to the  $\eta \pi^0 \gamma$  final state. The fit of the observed events between 1300 and 1380 MeV to the expected energy dependence gives:

$$\mathcal{B}(\omega(1650) \to e^+e^-) \cdot \mathcal{B}(\omega(1650) \to \omega\eta) < 6 \times 10^{-6}$$

at 90% confidence level.

One can expect further significant improvements in our understanding of the light quark resonance spectroscopy in the vector meson sector when experiments at the upgraded collider VEPP-2000 begin in Novosibirsk [31].

From the obtained upper limits for the cross section of the radiative processes  $e^+e^- \to X\gamma$ ,  $X \to \pi^0\pi^0, \eta\pi^0$  one can estimate a possible contribution of the previously unstudied radiative processes to the leading order hadronic correction to the muon anomalous magnetic moment. Taking into account that a possible contribution from the process  $e^+e^- \to \pi^+\pi^-\gamma$  is twice that of  $e^+e^- \to \pi^0\pi^0\gamma$ , one obtains

$$a_{\mu}^{LO,rad} < 0.45 \cdot 10^{-10}$$
 at 90% CL.

This limit is negligible (less than 7%) compared to the current uncertainty of  $a_{\mu}^{LO,had}$  [2].

# 6 Conclusions

The following results are obtained in this work:

- Using a data sample corresponding to integrated luminosity of 10.7 pb<sup>-1</sup>, the cross section of the process  $e^+e^- \rightarrow \omega \pi^0 \rightarrow \pi^0 \pi^0 \gamma$  has been measured in the c.m. energy range 920–1380 MeV. The values of the cross section are consistent with those obtained by the SND detector [9].
- The combined fit of the CMD-2 data and those from DM2 at higher energies confirms the existence of the  $\rho(1450) \rightarrow \omega \pi^0$  decay mode while a significant  $\rho(1700) \rightarrow \omega \pi^0$  decay is not needed to describe the data.
- The 90% CL upper limits for the cross sections of the direct  $e^+e^- \rightarrow \pi^0 \pi^0 \gamma$ ,  $\eta \pi^0 \gamma$  processes have been set for the studied energy range. It is shown that a possible contribution of such processes to  $a_{\mu}^{LO,had}$  is negligible.

The authors are grateful to the staff of VEPP-2M for the excellent performance of the collider, and to all engineers and technicians who participated in the design, commissioning and operation of CMD-2. We acknowledge useful and stimulating discussions with Yu.S. Kalashnikova and E.S. Swanson. This work is supported in part by the US Department of Energy, US National Science Foundation and the Russian Foundation for Basic Research.

# References

- [1] T. Kinoshita, B. Nižić and Y. Okamoto, Phys. Rev. D 31 (1985) 2108.
- [2] M. Davier *et al.*, Eur. Phys. J. C 27 (2003) 497.
- [3] T. Barnes *et al.*, Phys. Rev. D 55 (1997) 4157.
- [4] A. Donnachie and Yu.S. Kalashnikova, Phys. Rev. D 60 (1999) 114001.
- [5] D. Bisello *et al.*, Nucl. Phys. Proc. Suppl. 21 (1991) 111.
- [6] R. R. Akhmetshin *et al.*, Phys. Lett. B 466 (1999) 392.
- [7] M. N. Achasov *et al.*, Preprint Budker INP 2001-34, Novosibirsk, 2001.
- [8] V. P. Druzhinin et al., Phys. Lett. B 174 (1986) 115.
- [9] M. N. Achasov *et al.*, Phys. Lett. B 486 (2000) 29.
- [10] P. P. Krokovny, Master's Thesis, Novosibirsk State University, 2000.
- [11] G. A. Aksenov *et al.*, Preprint Budker INP 85-118, Novosibirsk, 1985;
   E. V. Anashkin *et al.*, ICFA Instr. Bulletin 5 (1988) 18.
- [12] R. R. Akhmetshin et al., Preprint Budker INP 99-11, Novosibirsk, 1999.

- [13] E.L. Bratkovskaya *et al.*, Phys. Atom. Nucl. 58 (1995) 1569;
   E.A. Kuraev and Z.K. Silagadze, Phys. Atom. Nucl. 58 (1995) 1741.
- [14] R.R. Akhmetshin et al., Phys. Lett. B 551 (2003) 27.
- [15] R.R. Akhmetshin et al., Phys. Lett. B 509 (2001) 217.
- [16] R.R. Akhmetshin et al., Phys. Lett. B 489 (2000) 125.
- [17] S.I. Dolinsky *et al.*, Phys. Rep. C 202 (1991) 99;
   M.N. Achasov *et al.*, Phys. Rev. D 66 (2002) 032001.
- [18] K. Hagiwara *et al.*, Phys. Rev. D 66 (2002) 010001.
- [19] R.R. Akhmetshin et al., Phys. Lett. B 527 (2002) 161.
- [20] E. A. Kuraev and V.S. Fadin, Sov. J. Nucl. Phys., 41 (1985) 466.
- [21] V.L. Eletsky, B.L. Ioffe and Ya.I. Kogan, Phys. Lett. B 122 (1983) 423;
  S. Narison and N. Paver, Z. Phys. C 22 (1984) 69;
  V.M. Khatsymovsky, Sov. J. Nucl. Phys. 41 (1985) 519;
  M. Lublinsky, Phys. Rev. D 55 (1997) 249.
- [22] D. Buskulic et al., Z. Phys. C 74 (1997) 263.
- [23] K.W. Edwards et al., Phys. Rev. D 61 (2000) 072003.
- [24] A.E. Bondar *et al.*, Phys. Lett. B 466 (1999) 403.
- [25] J.P. Alexander *et al.*, Phys. Rev. D 64 (2001) 092001.
- [26] S. Godfrey and N. Isgur, Phys. Rev. D 32 (1985) 189.
- [27] A. Abele *et al.*, Eur. Phys. J. C 21 (2001) 261.
- [28] P.R. Page, E.S. Swanson, and A.P. Szczepaniak, Phys. Rev. D 59 (1999) 034016.
- [29] F.E. Close, A. Donnachie and Yu.S. Kalashnikova, Phys. Rev. D 65 (2002) 092003;
   F.E. Close, A. Donnachie and Yu.S. Kalashnikova, hep-ph/0210293.
- [30] P. Eugenio *et al.*, Phys. Lett. B 497 (2001) 190.
- [31] Yu.M. Shatunov, Proc. of EPAC 2000, Vienna, Austria, 2000, p.439.