Non-binary Hybrid LDPC Codes: structure, decoding and optimization

Lucile Sassatelli and David Declercq ETIS - ENSEA/UCP/CNRS UMR-8051 95014 Cergy-Pontoise, France {sassatelli, declercq}@ensea.fr

Abstract — In this paper, we propose to study and optimize a very general class of LDPC codes whose variable nodes belong to finite sets with different orders. We named this class of codes hybrid LDPC codes. Although efficient optimization techniques exist for binary LDPC codes and more recently for non-binary LDPC codes, they both exhibit drawbacks due to different reasons. Our goal is to capitalize on the advantages of both families by building codes with binary (or small finite set order) and nonbinary parts in their factor graph representation. The class of hybrid LDPC codes is obviously larger than existing types of codes, which gives more degrees of freedom to find good codes where the existing codes show their limits. We give two examples where hybrid LDPC codes show their interest.

I. INTRODUCTION

Binary LDPC codes are now well recognized as capacity approaching codes for various types of channels when the size of the codeword tends to infinity, and various methods have been proposed to optimize their irregularity profile with the help of Density Evolution under Gaussian Approximation (DE-GA) [2]. Other techniques based on EXIT charts [6] are also related to DE-GA and lead to the same analysis and optimization algorithms. However, there are several issues for which the binary LDPC codes show their limits: we can cite for example coded modulations and/or coding for small or moderate block lenghts. For these contexts, it has been shown recently that non-binary LDPC codes can be a good alternative. They exhibit better performance than their binary counterparts for coded modulations [3] and for code length typically in the range $N \in [500, 2000]$ information bits [7, 8]. The main interest of non-binary LDPC codes actually lies in the decoder: good non-binary LDPC codes have much sparser factor graphs (or Tanner graphs) than binary LDPC codes [10], and the Belief Propagation (BP) decoder is closer to optimum decoding since the small cycles can be avoided with a proper graph construction, as proposed in [7]. In this paper, we propose to study a class of hybrid LDPC codes which aims at combining the advantages of binary and non-binary LDPC codes in the same coding scheme. The class of hybrid LDPC codes is a generalization of existing classes of LDPC codes. For hybrid LDPC codes, we allow the connectivity profile of the factor graph to be irregular, but also the order of the symbols in a codeword can be irregular, that is to say, the symbols can

belong to finite sets with different orders. We depict in section II the structure of hybrid LDPC codes and briefly describe the decoding algorithm. In section III, we recall the existing work on optimization of non-binary LDPC codes with DE-GA, and introduce a specific modelization of the messages in the factor graph which allow an efficient optimization of nonbinary LDPC codes on the binary input Gaussian channel (BI-AWGN). In section IV, the DE-GA equations for hybrid LDPC codes are derived and the optimization procedure is presented. The analysis of hybrid LDPC codes is based on a detailed representation of the factor graph of the code [1], together with the introduction of extra parameters to describe the proportion of irregular set orders in the codeword. The parameterization of hybrid LDPC codes is therefore very rich. We have then decided to optimize sub-classes of hybrid LDPC codes, and we give two different examples that show their interest when compared to the best known existing LDPC codes. The examples and the simulation results are shown in section V.

II. THE CLASS OF HYBRID LDPC CODES

We define a non-binary hybrid LDPC code as an LDPC code whose variable nodes belong to finite sets of different orders. To be specific, this class of codes is not defined in a finite field, but in finite groups. We will only consider groups whose cardinality q_k is a power of 2, that says groups of the type $G(q_k) = \left(\frac{\mathbb{Z}}{2\mathbb{Z}}\right)^{p_k}$ with $p_k = \log_2(q_k)$. Thus each element of $G(q_k)$ has a binary map of p_k bits. Let us call the minimum order of codeword symbols q_{min} , and the maximum order of codeword symbols q_{max} . The class of hybrid LDPC codes is defined on the product group $\left(\frac{\mathbb{Z}}{2\mathbb{Z}}\right)^{p_{min}} \times \ldots \times \left(\frac{\mathbb{Z}}{2\mathbb{Z}}\right)^{p_{max}}$. Note that this type of LDPC codes built on product groups has already been proposed in the literature [11], but no optimization of the code structure has been proposed and its application was restricted to the mapping of the codeword symbols to different modulation orders. Parity check codes defined on $(G(q_{min}) \times \ldots \times G(q_{max}))$ are particular since they are linear in $\frac{\mathbb{Z}}{2\mathbb{Z}}$, but could be non-linear in the product group. Although it is a loss of generality, we have decided to restrict ourselves to hybrid LDPC codes that are linear in their product group, in order to bypass the encoding problem. We will therefore only consider upper-triangular parity check matrices and a specific ordering of the symbol orders in the codeword, which ensures the linearity of the hybrid codes. The structure of the codeword and the associated parity check matrix is depicted in Figure 1. We hierarchically sort the different group orders in the rows of the parity-check matrix, and also in the codeword, such that $q_{min} < \ldots < q_k < \ldots < q_{max}$. To

¹This work was supported by the French Armament Procurement Agency (DGA).

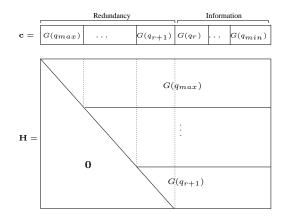


Figure 1: Hybrid codeword and parity-check matrix.

encode a redundancy symbol, we consider each symbol that participates in the parity check as an element of the highest group, which is only possible if the groups are sorted as in Figure 1. This clearly shows that encoding is feasible in linear time by backward computation of the check symbols.

In order to explain the decoding algorithm for hybrid LDPC codes, it is usefull to interpret a parity check the hybrid code as a special case of a parity check built on the highest order group of the symbols of the row, denoted $G(q_l)$ and have a look at the binary image of the equivalent code [8]. For codes defined over Galois fields, the nonzero values of H correspond to the companion matrices of the finite field elements and are typically rotation matrices (because of the cyclic property of the Galois fields). In the case of hybrid LDPC codes, the nonzero values have no linear representation and are indeed nonlinear maps that have rectangular matrix equivalents. To be more specific, the function that connects a row in $G(q_l)$ and a column in $G(q_k)$ is a nonlinear function that maps the q_k symbols of $G(q_k)$ into a subset of q_k symbols that belongs to $G(q_l)$. This function has an equivalent binary representation by a matrix of dimension $(p_l \times p_k)$. Note that with the above mentioned constraints, we have necessarily $p_k < p_l$. It is not very difficult to generalize the Belief propagation decoder to hybrid codes, and it has been shown that even for those very particular structures, it is possible to derive a fast version of the decoder using FFTs [9]. For lack of space reason, we do not present in this paper the BP decoder for hybrid codes, and we refer to the general algorithm described in [9] for which the decoder for hybrid LDPC codes is a special case. In the rest of the paper, we will call the message passing step through h_{ii} *extension* when it is from $G(q_k)$ to $G(q_l)$ and *truncation* when it is from $G(q_l)$ to $G(q_k)$ since the sizes for the messages in the factor graph differ. The BP decoder steps can be followed in the factor graph representation of a single parity check as depicted in Figure 2. Let us now introduce parameters that describes the irregularity of group orders in the codeword. Let $\tilde{\gamma}_k$ be the proportion of symbol nodes in the hybrid graph which belong to $G(q_k)$ and by definition, we take $q_{min} = 2$. The code rate of an hybrid code with the specific structure presented in Figure 1 can be expressed as:

$$R = \frac{\sum_{k=min}^{r} \tilde{\gamma}_k log_2(q_k)}{\sum_{k=min}^{max} \tilde{\gamma}_k log_2(q_k)}$$

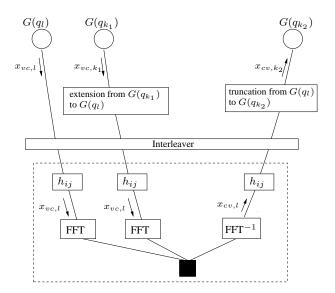


Figure 2: A $G(q_l)$ check node of a hybrid decoder.

Note that this expression is completely general since if we fix $q_r = q_{r+1}$, then both information and redundancy can share the same group order q_r . In order to optimize hybrid LDPC codes, following the strategies used to optimize binary or nonbinary LDPC codes, we need to express the density evolution of the messages under Gaussian approximation along one decoding iteration, with respect to the parameters to be optimized. In our case, the parameters are the proportions of irregular group orders $\tilde{\gamma}_k$. In the next section, we recall some required properties of DE-GA for non-binary LDPC codes, that we will use to make the generalization to hybrid codes.

III. Analysis of Non-binary LDPC Codes over $\mathbf{GF}(q)$

Let us first present how one analyses non-binary LDPC codes on the BI-AWGN channel using a gaussian approximation. We must quote three works from which this approach is highly inspired. In [3], Bennatan et al. have proposed a density evolution for LDPC codes on GF(q) on memoryless q-ary channels. They have derived a gaussian approximation of the densities of messages, which leads to a quite easy optimization of these codes, using EXIT charts [6]. Although very general, their approach can be improved if the channel is BI-AWGN, by choosing a more accurate initialization of the densities of the LLR messages. In our work, we took a different initialization of the decoder, which describes more precisely the BI-AWGN output messages. The model for the LLRs is the same as the one proposed in [4], where the authors analyse nonbinary LDPC codes on the BI-AWGN channel. Following well known ideas, we will track the information content of the messages (here vector messages) under Gaussian approximation, that is the mutual information of a discrete input channel with additive Gaussian noise whose output is the message in the graph. In [5], Li. et al. have also proposed a DE-GA approach for non-binary LDPC codes, but the quantity they used to follow the evolution of densities was the mean of the messages

$$x_{vc}^{(t+1)} = \sum_{i} \lambda_{i} J_{v} \left(\mathbf{m}_{sc} + (i-1) J_{c}^{-1} \left(1 - \sum_{j} \rho_{j} J_{c} \left((j-1) J_{c}^{-1} (1-x_{vc}^{(t)}) \right) \right) \mathbf{1}_{q-1} \right)$$
(1)

$$x_{cv,k}^{(j,l')(t)} = J_c \left(J_c^{-1} \left(1 - J_c \left((j-1)J_c^{-1} (1 - \sum_{i',k'} \pi(i',k'|j,l') x_{vc,l'}^{(i',k')(t)}, q_{l'}), q_{l'} \right), q_k \right)$$
(2)

$$x_{vc,l}^{(i,k)(t)} = 1 - \frac{\log(q_k)}{\log(q_l)} \left(1 - J_v \left(\mathbf{m}_{sc}^{q_k} + (i-1)J_c^{-1} (\sum_{j,l'} \pi(j,l'|i,k) x_{cv,k}^{(j,l')(t-1)}, q_k) \mathbf{1}_{q-1}, q_k \right) \right)$$
(3)

instead of the mutual information. The first necessary property that must be fulfilled is a symmetry property for the vector messages. The symmetry of q-ary log density ratio (LDR) vector **W** is defined in [3]. Let v be the corresponding symbol sent and W_a the a-th component of **W**. An LDR-vector is symmetric if and only if **W** satisfies

$$p(\mathbf{W}|v=a) = e^{-W_a} p(\mathbf{W}|v=0), \qquad \forall a \in GF(q) \quad (4)$$

In [3], the symmetry was defined for codes defined on fields, but this definition clearly applies for finite Abelian groups. For the BI-AWGN channel, the bitwise log likelihood ratios (LLR) are symmetric in the sense defined in [2], which in turn, induces the symbolwise symmetry of the LLR-vector. Moreover, the symmetry property (4) is kept during the non-binary BP decoder operations [5]. In the next section, we discuss the compatibility of the symmetry property with the specific operations used in the hybrid decoder, that is the truncations and extensions. We now define some useful notations, in concordance with the previous quoted works, to express information transfer functions. LLR_b denotes the bitwise LLR of a received BPSK modulated bit and m_{bc} is the mean of LLR_b . LLR_s denotes a symbolwise LLR vector of a GF(q) symbol and \mathbf{m}_{sc} its vector mean. If \mathbf{B} is the $(q-1) \times p$ (with $p = log_2(q)$) mapping matrix from vectors of p bits to GF(q)symbols and $\mathbf{1}_p$ is the all-one column vector of size p, then we have $\mathbf{m}_{sc} = m_{bc} \mathbf{B} \mathbf{1}_p$. If we call σ^2 the variance of the BI-AWGN channel, thanks to the symmetry of the channel, we know from [2] that $m_{bc} = \frac{2}{\sigma^2}$ and $LLR_b \sim \mathcal{N}(m_{bc}, 2m_{bc})$. As said previously, the symbolwise LLRs are then symmetric. According to [5], if the messages are symmetric and gaussian distributed as $\mathcal{N}(\mathbf{m}, \boldsymbol{\Sigma})$, the covariance matrix $\boldsymbol{\Sigma}$ can be uniquely determined by the mean vector m such that

$$\Sigma_{i,j} = \mathbf{m}_i + \mathbf{m}_j - \mathbf{m}_{i \oplus j}, \qquad i, j \in GF(q)$$
(5)

Again, this property is defined in a Galois field, but remains the same in a group of order q since it only requires the use of the proper addition \oplus in the Abelian group. The symmetry allows to make the all-zero codeword assumption. If we make the approximation that all the vector messages on the graph are gaussian, then we can see on Equation (5) that we need to track only the (q - 1) components of the mean vector to get full-description of the densities. If the nonzeros values in the parity matrix H are choosen uniformly, it follows that the components of the mean vector of any check node outcoming message are equal to the same scalar m_{cv} . The mean vector of LDR-vectors going out from data nodes is entirely determined by the variance of the BI-AWGN channel, the mapping **B**, and the mean of check node outgoing LDR-vectors. Combining all these results, one can show [3, 5] that only two scalar parameters entirely define the gaussian approximation of densities of messages on the graph: σ^2 and m_{cv} . Since the channel is known at each step of the optimization process, only one scalar parameter remains to track: m_{cv} . Using the one-to-one relation between the scalar mean of a vector and its mutual information given in equation 6, we can express the EXIT transfer function of one iteration of the non-binary BP decoder.

$$I_{\mathbf{v}} = 1 - \mathbb{E}_{\mathbf{v}} \left(log_q \left(1 + \sum_{i=1}^{q-1} e^{-v_i} \right) \right)$$
(6)

Let us denote the two useful functions J_v and J_c (for variable node decoder and check node decoder, respectively), determined as in [4]:

$$J_{v}(\mathbf{m}) = 1 - \mathbb{E}_{\mathbf{v}} \left(log_{q} (1 + \sum_{i=1}^{q-1} e^{-v_{i}}) \right), \quad (7)$$

with $\mathbf{v} \sim \mathcal{N}(\mathbf{m}, \mathbf{\Sigma})$

$$J_{c}(m) = 1 - \mathbb{E}_{\mathbf{v}} \left(log_{q}(1 + \sum_{i=1}^{q-1} e^{-v_{i}}) \right), \quad (8)$$

with $\mathbf{v} \sim \mathcal{N}(m\mathbf{1}_{q-1}, \mathbf{\Sigma})$

where Σ is computed from m by the symmetry relation of Equation (5). Note that J_c is a particular case of J_v where all components of the vector m are equal to m. Finally, we get Equation (1) that expresses the extrinsic transfer function of the non-binary BP decoder used on a BI-AWGN channel from iteration number t to iteration number t+1. (λ, ρ) are the usual parameters that define the connectivity profile of a family of GF(q) LDPC codes, and $x_{vc}^{(t)}$ is the mutual information of any check node incoming vector messages at the t-th iteration. For more details about the derivation of these equations and the associated proofs, please refer to the cited papers.

IV. ANALYSIS OF HYBRID LDPC CODES

In this section, we now explain how we can generalize the equations of DE-GA of non-binary LDPC codes to hybrid LDPC codes and how to introduce the extra parameters that describe the irregularity in the group orders. To properly define a family of hybrid codes, it is usefull to adopt a detailed representation of the factor graph, directly inspired from the one introduced by Kasai et al. in [1]. We define a hybrid LDPC code family by $\pi(i, j, k, l)$. It is the joint probability that an edge of the hybrid Tanner graph is linked to a data node of connectivity degree i in $G(q_k)$ and to a check node of connectivity degree j in $G(q_l)$. We also define the following marginal and conditionnal probabilities

$$\gamma_k = \sum_{l=min}^{max} \sum_{i,j} \pi(i,j,k,l) \quad , \quad \lambda_i = \sum_{k,l=min}^{max} \sum_j \pi(i,j,k,l)$$
$$\lambda_{(i,k)} = \frac{\sum_{l=min}^{max} \sum_j \pi(i,j,k,l)}{\gamma_k} \quad , \quad \gamma_{(i,k)} = \frac{\sum_{l=min}^{max} \sum_j \pi(i,j,k,l)}{\lambda_i}$$

 $\lambda(i, k)$ is the proportion of edges linked to a symbol node of degree *i*, given that this symbol node is in $G(q_k)$, and $\gamma(i, k)$ is the proportion of edges linked to a symbol node in $G(q_k)$, given that this symbol node is of degree *i*. The analysis of hybrid non-binary LDPC codes is completely based on the previous approach that assumes the densities of vector messages to be gaussian distributed, when transmitting on BI-AWGN channel. We add two steps to the non-binary analysis described in the last section, that correspond to truncation and extension of messages when passing from a data node to a check node in a higher order group, and vice versa. Thanks to Equation (6), we easily obtain the expression between the mutual information x_{q_l} , of an extended LDR message in $G(q_l)$, built from a message in $G(q_k)$ whose mutual information is x_{q_k} :

$$(1 - x_{q_k})log_2(q_k) = (1 - x_{q_l})log_2(q_l)$$

To get the relation giving the mutual information of a message in $G(q_k)$ built by the truncation of an LDR message in $G(q_l)$, we need to redefine the functions $J_v(\mathbf{m})$ and $J_c(m)$. $J_v(\mathbf{m}, q)$ and $J_c(m, q)$ are defined in the same way as before, with q that represents the order of the group of the vector messages whose mean is \mathbf{m} or $m\mathbf{1}_{q-1}$. With these new definitions of functions J_v and J_c , if x_{q_k} is the mutual information of the truncated vector, we have:

$$x_{q_k} = J_c(J_c^{-1}(x_{q_l}, q_l), q_k)$$

which corresponds to the conservation of the mean of each component after truncation. We also re-define \mathbf{m}_{sc} by \mathbf{m}_{sc}^q where q is the order of the group of the symbol node whose LLR vector of size q-1 has mean \mathbf{m}_{sc}^q . We have also shown that the symmetry property of the messages holds for the specific transformations of truncation and extension. We do not present the proofs here and they will be reported in future publication. Following the different steps of one decoding iteration, we can derive the EXIT function of one iteration of the hybrid decoder. This EXIT function is expressed in equations (2) and (3). This function expresses $x_{vc,l}^{(i,k)(t)}$ (resp. $x_{cv,k}^{(j,l)(t)}$) which is the mutual information at the *t*-th iteration of a vector message going out of a data (resp. check) node of degree *i* (resp. *j*) in $G(q_k)$ (resp. $G(q_l)$) extended (resp. truncated) to become input of a check (resp. data) node in $G(q_l)$ (resp. $G(q_k)$).

V. OPTIMIZATION AND RESULTS

As for the optimization of usual LDPC codes, we want to find the parameters of a hybrid family for a given code rate that minimize the convergence threshold. In all the simulations presented in this paper, we have considered all the check nodes of same degree and in the same group. And hence the number of parameters to be optimized is reduced from four to two (distribution $\pi(i, k)$ of degrees and groups of variable nodes). The ideal optimization procedure would be to jointly optimize γ and λ , i.e., the 2-variable function $\pi(i, k)$. In order to simplify the optimization, we chose to fix one of these parameters, and to optimize the other one. That says we tested two directions of optimizing hybrid LDPC codes: either we look for the optimal proportions γ_k of different finite sets given a fixed connectivity of the graph λ_i , or we look for the optimal proportions λ_i given a fixed repartition γ_k of the group orders in the codeword. For both approaches, we choose to map all the redundancy bits into symbols in the highest order group $G(q_{max})$, and to prohibit information symbol nodes that are in G(2) to be of degree 2 in order to mitigate the influence of catastrophic cycles. First, we consider the optimization of λ , when $\gamma(i, k)$ is fixed. From the above remarks, it follows that we fix as a priori constraints $\gamma(2,2) = 0, \gamma(i \neq 2,2) = 1$. The other parameters $\gamma(2, q)$ for $q \neq 2$ are determined by the proportions of information symbols in the different groups. For this simplified model, the code rate is defined by:

$$R = 1 - \frac{\sum_{j} \frac{\rho_{j}}{j} log_{2}(q_{max})}{\sum_{i} \frac{\lambda_{i}}{i} \sum_{k=min}^{max} \gamma(i,k) log_{2}(q_{k})}$$

According to this expression, the code rate maximization is equivalent to the maximization of the denominator of the second term. Moreover, since $\pi(i,k) = \lambda_i \gamma(i,k)$, equation (3) corresponds to the convergence criterion equivalent to a strictly increasing information content $x_{vc,q_{max}}^{(t+1)} > x_{vc,q_{max}}^{(t)}$. Thus the cost function and all constraints are linear with respect to λ and the optimization problem can be efficiently solved using linear programming.

The hybrid code solution of the optimization problem is relatively dense since it has an average row weight of 14.3 ones, but it comes from the fact that a rate 1/2 hybrid code is obtained with a graph with higher rate. Indeed, the hybrid LDPC codes are adapted for rather low rates. In Figure 3, we give the simulation results for a code with target rate R = 1/2. The hybrid code is compared to existing good codes. The irregular binary code has been chosen from the distributions in [2] and the distribution of the irregularity for the GF(8) code has been optimized with the equations of section III. All graphs have been designed with the PEG algorithm that has been widely accepted as a good finite length code construction. First, we can see that the error floor is lowered by going from GF(2) to GF(8), and that the regular (3, 6) code in GF(8) has a worse convergence than the irregular codes, but a much lower error floor. Those results are in accordance with the usual observations on binary LDPC codes. Our hybrid LDPC code with 2 group orders G(8) - G(2) is as expected a good compromise of the joint problem convergence/error floor. The convergence region has been slightly degraded compared to irregular LDPC

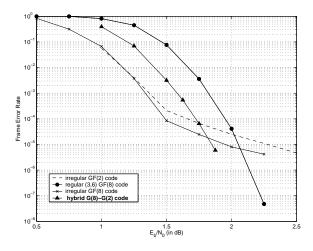


Figure 3: Frame Error Rate comparison of hybrid LDPC codes with other good codes, R = 1/2, $N_{bit} = 3008$, the maximum number of iterations has been fixed to 500.

codes, but with the effect of no observed error floor up to a $FER=5.10^{-6}$. We expect even better results by allowing more degrees of freedom in the optimization procedure.

In the second example, we optimized γ_k , with $\lambda(i, k)$ fixed. In this case, we look for the best proportion of group orders for a regular hybrid graph defined by the connectivity of data nodes and check nodes ($d_v = 2, d_c = 3$). According to the code rate expression

$$R = 1 - \frac{\frac{1}{d_c} log_2(q_{max})}{\frac{1}{d_v} \sum_{k=min}^{max} \tilde{\gamma}_k log_2(q_k)}$$

the cost function is still the denominator of the second term. We aimed with this example at designing good codes for a rather low rate of R=1/6. We obtained the optimized hybrid code with three different group orders G(256) - G(16) - G(8), and we have compared our hybrid code with various good codes presented in the literature. In Figure 4, we can see that the irregular binary LDPC code is not a good solution for such low rate and moderate block length, as it is the worst code simulated. The regular code over GF(256) designed with the methods presented in [8] is better with 0.5dB gain, but is outperformed by a very specific construction of binary quasicyclic LDPC codes especially designed for low rates found in [12]. Our hybrid code shows the best performance and is to our knwoledge the best performance observed at this rate and codelengths. This confirms the fact that hybrid LDPC codes appear to be a good solution for low rate applications. Note that the error floor of our hybrid code is likely to be lowered with similar techniques as presented in [8]. We plan to address this issue in a future work.

VI. CONCLUSION

This paper aims at combining advantages of having variable nodes in different order finite sets, in a bipartite graph, to build non-binary hybrid LDPC codes. First, we have presented the structure and the decoding of the class of hybrid codes.

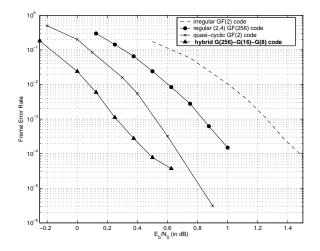


Figure 4: Frame Error Rate comparison of hybrid LDPC codes with other good codes, R = 1/6, $N_{bit} = 6144$, the maximum number of iterations has been fixed to 500.

We have then explained how to optimize irregular non-binary LDPC codes over GF(q) for the BI-AWGN channel, and we have described how to generalize this technique for the optimization of hybrid codes. Finally, the most interesting results are obtained for quite low target code rates (R = 1/6): our hybrid code outperforms the best known codes for this code rate. Future work will address the problem of the finite-length optimization for this class of codes.

REFERENCES

- K. Kasai, T. Shibuya and K.Sakaniwa, "Detailedly Represented Irregular LDPC Codes," *IEICE Trans. Fundamentals*, vol. E86-A(10) pp. 2435-2443, Oct. 2003.
- [2] S.Y. Chung, T. Richardson and R. Urbanke, "Analysis of Sum-Product Decoding LDPC Codes using a Gaussian Approximation," *IEEE Trans.* on Inform. Theory, vol. 47, no. 2, pp. 657-670, Feb. 2001.
- [3] A. Bennatan and David Burshtein, "Design and Analysis of Nonbinary LDPC Codes for Arbitrary Discrete-Memoryless Channels," *IEEE Trans.* on Inform. Theory, vol. 52, no. 2, pp. 549-583, Feb. 2006.
- [4] G. Byers and F. Takawira, "EXIT Charts for Non-binary LDPC Codes," Proc. IEEE ICC 2005, vol. 1, pp. 652-657, May 2005.
- [5] G. Li, I. Fair and W. Krzymien, "Analysis of Nonbinary LDPC Codes Using Gaussian Approximation," *Proc. IEEE ISIT 2003*, p. 234, July 2003.
- [6] S. ten Brink, "Convergence Behavior of Iteratively Decoded Parallel Concatenated Codes," *IEEE Trans. on Comm.*, vol. 49, no. 10, pp. 1727-1737, Oct. 2001.
- [7] X.-Y. Hu and E. Eleftheriou, "Binary Representation of Cycle Tanner-Graph GF(2^q) Codes," *The Proc. IEEE Intern. Conf. on Comm.*, Paris, France, pp. 528-532, June 2004.
- [8] C. Poulliat, M. Fossorier and D. Declercq, "Using Binary Image of Nonbinary LDPC Codes to Improve Overall Performance," *in IEEE Intern. Symp. on Turbo Codes*, Munich, April 2006.
- [9] A. Goupil, M. Colas, G. Gelle and D. Declercq, "FFT-based BP Decoding of General LDPC Codes over Abelian Groups," to appear in IEEE Trans. on Comm., 2006.
- [10] M. Davey and D.J.C. MacKay, "Low Density Parity Check Codes over GF(q)," *IEEE Comm. Lett.*, vol. 2, pp. 165-167, June 1998.
- [11] D. Sridhara and T.E. Fuja, "Low Density parity Check Codes over Groups and Rings," *in proc. of ITW'02*, Bangladore, India, Oct. 2002.
- [12] G. Liva, W.E. Ryan and M. Chiani, "Design of quasi-cyclic Tanner Codes with Low Error Floors," *in IEEE Intern. Symp. on Turbo Codes*, Munich, April 2006.