Exact Quantization of Even-Denominator Fractional Quantum Hall State at $\nu = 5/2$ Landau Level Filling Factor

W. Pan^{1,2}, J.-S. Xia^{2,3}, V. Shvarts^{2,3}, E.D. Adams^{2,3}, H.L. Stormer^{4,5}, D.C. Tsui¹, L.N. Pfeiffer⁵, K.W. Baldwin⁵,

and K.W. West⁵

¹Princeton University, New Jersey 08544

²NHMFL, Tallahassee, Florida 32310

³University of Florida, Gainesville, Florida 32611

⁴Columbia University, New York, New York 10027

5Bell Laboratories, Lucent Technologies, Murray Hill, New Jersey 07974

(October 19, 2018)

We report ultra-low temperature experiments on the obscure fractional quantum Hall effect (FQHE) at Landau level filling factor $\nu = 5/2$ in a very high mobility specimen of $\mu = 1.7 \times 10^7 \text{ cm}^2/\text{Vs}$. We achieve an electron temperature as low as ~ 4 mK, where we observe vanishing R_{xx} and, for the first time, a quantized Hall resistance, $R_{xy} = h/(5/2e^2)$ to within 2 ppm. R_{xy} at the neighboring odd-denominator states $\nu = 7/3$ and 8/3 is also quantized. The temperature dependences of the R_{xx} -minima at these fractional fillings yield activation energy gaps $\Delta_{5/2} = 0.11 \text{ K}$, $\Delta_{7/3} = 0.10 \text{ K}$, and $\Delta_{8/3} = 0.055 \text{ K}$.

PACS Numbers: 73.40Hm

Electrons in two-dimensional systems at low temperatures and in the presence of an intense magnetic field condense into a sequence of incompressible quantum fluids with finite energy gaps for quasiparticle excitation, termed collectively the fractional quantum Hall effect (FQHE) [1]. These highly correlated electronic states occur at rational fractional filling $\nu = p/q$ of Landau levels. Their characteristic features in electronic transport experiments are vanishing resistance, R_{xx} , and exact quantization of the concomitant Hall resistance, R_{xy} , to $h/(p/qe^2)$. Over the years, a multitude of FQHE states have been discovered – all q's being odd numbers. The only known exceptions are the states at half-filling of the second Landau level $\nu = 5/2$ (=2+1/2) and $\nu = 7/2$ (=3+1/2) [2-4]. Half-filled states in the lowest Landau level show no FQHE, whereas half-filled states in still higher Landau levels exhibit yet unresolved anisotropies [5]. Recent experiments in tilted magnetic field even seem to hint at a connection between the $\nu = 9/2$ state and the state at $\nu = 5/2$ [6].

The origin of the $\nu = 5/2$ and 7/2 states remains mysterious. Observation of odd-denominator FQHE states is intimately connected to the anti-symmetry requirement for the electronic wave function. An early, socalled hollow-core model [7] for the FQHE at $\nu = 5/2$ and 7/2, which takes explicitly into account aspects of the modified single-particle wave functions of the second Landau level, arrived at a trial wave function. However, for a Coulomb Hamiltonian its applicability is problematic [8,9].

With the advent of the composite fermion (CF) model [10] the existence of exclusively odd-denominator FQHE states is traced back to the formation of Landau levels of CFs emanating from even-denominator fillings, such as the sequence $\nu = p/(2p \pm 1)$ from $\nu = 1/2$. Even-

denominator fillings themselves represent Fermi-liquid like states, resulting from the attachment of an even number of magnetic flux quanta to each electron. The obvious conflict between this theory and experiment at $\nu = 5/2$ is resolved by invoking a CF-pairing mechanism [11–14]. In loose analogy to the formation of Cooper pairs in superconductivity such pairing creates a gapped, BCS-like ground state at $\nu = 5/2$, called a "Pfaffian" state, which displays a FQHE. Indeed, an exact numerical diagonalization calculation by Morf [9] favors the Pfaffian state.

The experimental situation remains poor. Study of the $\nu = 5/2$ state requires ultra-high mobility specimens and its small energy gap necessitates ultra-low temperatures. Previous experiments [2–4] indicated the existence of a local minimum in R_{xx} and a slope-change in R_{xy} at $\nu = 5/2$. However, we still lack the observation of the unmitigated, well-developed hallmarks of a FQHE at $\nu = 5/2$, namely vanishing of the magnetoresistance, R_{xx} , and quantization of the Hall resistance to $R_{xy} = h/(5/2e^2)$. Furthermore, the absence of vanishing R_{xx} so far prohibited the determination of a true activation energy at $\nu = 5/2$ and neighboring fractions. Instead, one had to rely on ad-hoc approximations, such as employing the ratio of R_{xx} at the minimum to R_{xx} at adjacent peaks, to extract a measure for the size of the energy gap.

In this letter, we present ultra-low temperature data on the even-denominator FQHE state $\nu = 5/2$ and its vicinity. For the first time, we observe a wide Hall plateau, precisely quantized to $R_{xy} = 2h/5e^2$ to an accuracy better than 2×10^{-6} . Concomitantly, the longitudinal resistance assumes vanishing values $R_{xx} = 1.7 \pm 1.7 \Omega$ at a bath temperature, $T_b = 8$ mK. True activation energy measurements, performed between 8 mK and 50 mK, yield an energy gap of $\Delta_{5/2} = 0.11$ K. The energy gaps of neighboring FQHE states at $\nu = 7/3$ and $\nu = 8/3$ are $\Delta_{7/3} = 0.10$ K and $\Delta_{8/3} = 0.055$ K respectively.

We used a standard 4mm \times 4mm geometry for our samples with eight indium contacts diffused symmetrically around the perimeter. An electron density of $2.3 \times 10^{11} \text{ cm}^{-2}$ was established by illuminating the sample with light from a red light-emitting diode at 4.2 K. The sample mobility is $\mu = 1.7 \times 10^7 \text{ cm}^2/\text{Vs}$ at $\sim 1 \text{ K}$ and below. Cooling the electron system to ultra-low temperatures is a formidable task, since the electron-phonon coupling between the 2DES and its host lattice decreases precipitously with decreasing temperature [4,15]. An earlier experiment on $\nu = 5/2$ [4] reached an electron temperature, T_e , of only 9 mK in spite of a bath temperature of $T_b \sim 0.5$ mK. In fact, at very low temperatures cooling of the electrons proceeds largely via the electrical contacts. Electrons diffuse to the contacts, where they cool in the highly disordered region formed by the "dirty" alloy of GaAs and Indium. Therefore, cooling of the contacts is of paramount importance in low-temperature transport experiments and our cooling system was designed to cool specifically the contact areas of the 2DES specimen. Eight sintered silver heat exchangers each having an estimated surface area of $\sim 0.5 \text{ m}^2$ and formed around a 10 mil silver wire were soldered directly to the indium contacts of the sample using indium as a solder. They provide electrical contact and simultaneously function as large area cooling surfaces. The backside of the sample was glued with gallium to yet another large surface area heat exchanger for efficient cooling of the lattice of the specimen. The inset of Fig. 1 shows a sketch of this arrangement. Sample and heat exchangers were immersed into a cell made from polycarbonate, equipped with electrical feed-throughs and filled with liquid ³He. The liquid is cooled by the $PrNi_5$ nuclear demagnetization stage of a dilution refrigerator via well-annealed silver rods that enter the ³He-cell. This brings the system's base temperature to 0.5 mK, well below the 8 mK of the dilution unit.

A CMN thermometer, a ³He melting curve thermometer, and/or a Pt-NMR thermometer, are mounted in the low-field region, at the top of the nuclear stage. The accuracy of the thermometry is estimated to be better than 0.05 mK. All measurements were performed in an ultraquiet environment, shielded from electro-magnetic noise. RC filters with cut-off frequencies of 10 kHz were employed to reduce RF heating. The data were collected using a PAR-124A analog lock-in with an excitation current of 1 nA at typically 5 Hz. At this current level electron heating was undetectable for temperature greater than 8 mK. This was deduced from a series of heating experiments, in which Rxx was measured at different currents from 0.5 nA to 100 nA at $T_b = 8.0$ mK. The resistance of the strongly T-dependent R_{xx} peak at 3.75 T in Fig.1 was used as an internal thermometer for the electron temperature, T_e , assuming $T_e = T_b$ at higher T_b and in the limit of low current. The T_e vs I data fit the expected T^5 relationship [4,15], $\ln(I^2) = \text{const} + \ln(T_e^5 - T_b^5)$, where I

is in nA, T in mK and const = -7.5. At $T_b = 8.0$ mK and 1 nA current it yields $T_e = 8.05$ mK, sufficiently close to T_b for the difference to be negligible.

Fig. 1 shows the Hall resistance R_{xy} and the longitudinal resistance R_{xx} between Landau level filling factors $\nu = 3$ and $\nu = 2$ at $T_b = 2$ mK. Using the above equation for an excitation current of 1nA, the deduced electron temperature, T_e , is ~ 4 mK. Ultimately it is unclear, whether the T^5 -law continues to hold. However, if anything, we would expect $T_e \sim 4$ mK to be a conservative estimate, since electron cooling via the well heat-sunk contacts should lower T_e below the limit set by lattice cooling. Strong minima emerge in R_{xx} in the vicinity of filling factors $\nu = 5/2$, $\nu = 7/3$ and $\nu = 8/3$. Satellite features can be made out, that are probably associated with filling factors $\nu = 19/7, 13/5, 12/5$ and 16/7. If this identification is correct, apart from the $\nu = 5/2$ state, the successive development of FQHE states is not unlike the one observed in the lowest Landau level. However, we need to caution, that as long as such minima do not show concomitant Hall plateaus, one cannot be certain as to their quantum numbers. Strikingly different from the R_{xx} pattern around $\nu = 1/2$ is not only the existence of the central $\nu = 5/2$ state, but also the emergence of very strong maxima flanking this minimum.

The primary minima at $\nu = 5/2$, $\nu = 7/3$, and $\nu = 8/3$ show well developed Hall plateaus. In particular the 5/2plateau is extensive, allowing its value to be measured to high precision. This was performed with a current of 20 nA, which raises T_e to ~ 15 mK, but increases the signal to noise, while keeping the plateau largely intact. The lock-in operated at 23 Hz and its output was averaged for 20 min. The neighboring integral quantum Hall effect (IQHE) plateaus at $\nu = 2$ and $\nu = 3$ were used as standard resistors to which the value at $\nu = 5/2$ was compared. R_{xy} was found to be quantized to $h/(5/2)e^2$ to better than 2×10^{-6} . It unambiguously establishes the state at $\nu = 5/2$ as a true FQHE state. The plateau values around filling factor $\nu = 7/3$ and $\nu = 8/3$ were derived in a similar fashion. They are quantized to their respective R_{xy} values to better than 3.5×10^{-4} .

An unusual set of features of the Hall trace are pronounced maxima and minima between plateaus. Ultimately we do not know their origin. The simplest interpretation is a mixing of R_{xx} into R_{xy} . Indeed, two of the peaks in R_{xy} ($B \sim 3.8$ T and $B \sim 4.0$ T) become dips on field reversal, although of smaller amplitude than the peaks. The minimum in R_{xy} at $B \sim 3.5$ T does not invert on field reversal but remains a dip of similar strengths. In any case, these pronounced features in R_{xy} do not line up with the strong maxima in R_{xx} , but seem to be shifted further away from the central $\nu = 5/2$ state. It is also remarkable, that R_{xy} of these maxima and minima approaches the Hall resistance of the IQHE at $\nu = 2$ and $\nu = 3$, respectively. The situation is somewhat reminiscent of data taken in the regime of the anisotropic phase around $\nu = 9/2$ and 11/2 [5], but it is premature to invoke similar mechanisms.

Having established the existence of correctly quantized FQHE states at $\nu = 5/2$, as well as at $\nu = 7/3$ and 8/3, we turn to the measurement of their energy gaps. Fig.2 gives an overview over the temperature dependence of R_{xx} between $\nu = 2$ and $\nu = 3$ at four different temperatures. These data were recorded during a separate cool down than the data of Fig.1. Comparison of both provides some measure for their reproducibility. The predominant fractions at $\nu = 7/3$, 5/2 and 8/3 reproduce very well, whereas the secondary features, assigned in Fig. 1 to $\nu = 19/7, 13/5, 12/5, \text{ and } 16/7$ are considerably weaker than there. Accordingly, only the gaps of the primary fractions are accessible. However, the approach of vanishing R_{xx} in these three cases, for the first time enables us to perform true activation energy measurements on these states.

Fig. 3 shows on a semilog graph the value of R_{xx} at the position of the $\nu = 7/3$, 5/2 and 8/3 minima as a function of inverse temperature for 8 mK $< (T_e = T_b)$ < 50 mK. The characteristic S-shape of such data is observed [16]. The high-temperature (low 1/T) roll-off is a result of the temperature approaching the energy gap. The low-temperature (high 1/T) saturation is also a standard feature of such data. Its origin has never unambiguously been identified, but is most likely associated with a transition to hopping conduction. The $\nu = 5/2$ data show an anomalous feature at low temperature. The kink at $T\sim 15~\mathrm{mK}$ has been observed in all three activation measurements, that we performed during a half year span, while the sample had been kept below 4.2 K. We do not know its origin. In any case, for all three fractions there exists a central region of data points, that follow an exponential dependence for almost one order of magnitude. We use a straight line approximation to this region to determine the activation energy of each fraction and deduce an energy gap Δ_{ν} from $R_{xx}(T) = const \times$ $\exp(-\Delta_{\nu}/2kT)$. Their values are included in Fig. 3.

The energy gap $\Delta_{5/2} = 0.11$ K is very close to the value deduced earlier from the temperature dependence of the depth of the 5/2 minimum with respect to the height of the two adjacent peaks [3]. Since these peaks have themselves a strong temperature dependence it must be concluded that the rise in peak height is comparable to the drop of the 5/2 minimum. It relates the two features in a yet unexplained fashion. The energy gaps of the two p/3 states are $\Delta_{7/3} = 0.10$ K and $\Delta_{8/3} = 0.055$ K. This implies $\Delta_{7/3} \approx \Delta_{5/2}$ and $\Delta_{8/3} \approx \Delta_{5/2}/2$. At first glance such a relationship between gaps in the second Landau level is very satisfying, since it closely reproduces the relationship between the calculated energy gaps [9], assuming the 5/2 state to be of the Pfaffian type. However, with $\Delta_{5/2}^{theo} \approx 0.02 \ e^2 / \varepsilon \lambda_0 \approx 1.9 \text{ K}$ at 3.67 T, the absolute values in theory and in experiment differ by more than an order of magnitude. This is a common observation for small energy gaps in the FQHE regime. It is most likely attributable to residual disorder in the specimen, which leads to a smearing out of the energy gap. For FQHE states around $\nu = 1/2$ an approximately *B*-independent gap reduction has been deduced from activation energy measurements on the primary $\nu = p/(2p \pm 1)$ FQHE sequence and was rationalized as a broadening of the associated CF Landau level [17]. Even for such very highmobility samples the value of the gap reduction is ~ 2 K. This value also agrees with scattering rates determined at $\nu = 1/2$. We must assume that a similar gap reduction mechanism is at work in the second Landau level and that its magnitude is not unlike the magnitude around $\nu = 1/2$. Accepting such a rationale, we are lead to conclude that, in fact, $\Delta_{5/2} \approx \Delta_{7/3} \approx \Delta_{8/3}$ and all three gaps are on the order of ~ 2 K. This brings the value of experiment in the range of theory, but the result is at variance with the theoretically derived ratios between the gaps [9]. The above line of thought has a more general implication. Accepting in general a gap reduction of ~ 2 K for FQHE gaps due to remnant disorder even in the highest mobility samples, one would have to conclude that presently measurements of activation energies much less than ~ 2 K only establish the existence of true gaps of ~ 2 K. Comparison between measured activation energies of different fraction becomes less meaningful, although it should remain an acceptable indicator for whether a specific gap increases or decreases in response to a perturbation.

In summary, we have conducted ultra-low temperature experiments on the FQHE states in the second Landau level, at $\nu = 5/2$ and its vicinity. For the first time, the longitudinal resistance assumes vanishingly low values at this ominous even-denominator filling factor and the concomitant Hall plateau is quantized to $2h/5e^2$ to an accuracy better than 2×10^{-6} . Neighboring minima at $\nu = 7/3$ and $\nu = 8/3$ also show vanishing resistance and Hall quantization to their respective quantum number. Activation energy measurement on all three fractions yield $\Delta_{5/2} = 0.11$ K, $\Delta_{7/3} = 0.10$ K, and $\Delta_{8/3} = 0.055$ K, yet we deduce, that the underlying, true energy gaps for all three FQHE states are very similar and of magnitude $\Delta \sim 2$ K.

We would like to thank N. Bonesteel and R. R. Du for useful discussions. A portion of this work was performed at the NHMFL which is supported by NSF Cooperative Agreement No. DMR-9527035 and by the state of Florida. D.C.T. and W.P. are supported by NSF and the DOE.

- See, for a review, *The Quantum Hall Effect*, edited by R.E. Prange and S.M. Girvin (Springer-Verlag, New York, 1990); *The Quantum Hall Effects*, T. Chakraborty and P.Pietilainen, 85 Springer Series in Solid State Sciences, 1995.
- [2] R.L. Willett, J.P. Eisenstein, H.L. Stormer, D.C. Tsui,

A.C. Gossard, and J.H. English, Phys. Rev. Lett. **59**, 1779 (1987).

- [3] J.P. Eisenstein, R.L. Willett, H.L. Stormer, D.C. Tsui, A.C. Gossard, and J.H. English, Phys. Rev. Lett. **61**, 997 (1988); J.P. Eisenstein, R. L. Willett, H.L. Stormer, L.N. Pfeiffer, and K.W. West, Surface Science **229**, 31 (1990).
- [4] P.L. Gammel, D.J. Bishop, J.P. Eisenstein, J.H. English, A.C. Gossard, R. Ruel, and H.L. Stormer, Phys. Rev. B 38, 10128 (1988).
- [5] M.P. Lilly, K.B. Cooper, J.P. Eisenstein, L.N. Pfeiffer, and K.W. West, Phys. Rev. Lett. 82, 394 (1999); R.R. Du, D.C. Tsui, H.L. Stormer, L.N. Pfeiffer, K.W. Baldwin, and K.W. West, Solid State Communications 109, 389 (1999).
- [6] W. Pan, R.R. Du, H.L. Stormer, D.C. Tsui, L.N. Pfeiffer, K.W. Baldwin, and K.W. West, Phys. Rev. Lett. 83, 820 (1999); M.P. Lilly, K.B. Cooper, J.P. Eisenstein, L.N. Pfeiffer, and K.W. West, Phys. Rev. Lett. 83, 824 (1999).
- [7] F.D.M. Haldane and E.H. Rezayi, Phys. Rev. Lett. 60, 956 (1988); 60, 1886 (1988).
- [8] A.H. MacDonald, D. Yoshioka, and S.M. Girvin, Phys. Rev. B 39, 8044 (1989).
- [9] R. Morf, Phys. Rev. Lett. 80, 1505 (1998).
- [10] See, for a review, Perspectives in Quantum Hall Effects, edited by S. Das Sarma and A. Pinczuk (Wiley, New York, 1996); Composite Fermion: A Unified View of the Quantum Hall Regime, edited by O. Heinonen (World Scientific, Singapore, 1998).
- [11] M. Greiter, X.G. Wen, and F. Wilczek, Phys. Rev. Lett. 66, 3205 (1991).
- [12] G. Moore and N. Read, Nucl. Phys. **B360**, 362 (1991).
- [13] K. Park, V. Melik-Alaverdian, N.E. Bonesteel, and J.K. Jain, Phys. Rev. B 58, 10167 (1998).
- [14] N.E. Bonesteel, Phys. Rev. Lett. 82, 984 (1999).
- [15] A.K.M. Wennberg, S.N. Ytterboe, C.M. Gould, H.M. Bozler, J. Klem, and H. Morkoc, Phys. Rev. B 34, 4409 (1986).
- [16] G.S. Boebinger, A.M. Chang, H.L. Stormer, and D.C. Tsui, Phys. Rev. Lett. 55, 1606 (1985).
- [17] R.R. Du, H.L. Stormer, D.C. Tsui, A.S. Yeh, L.N. Pfeiffer, and K.W. West, Phys. Rev. Lett. **73**, 3274 (1994).

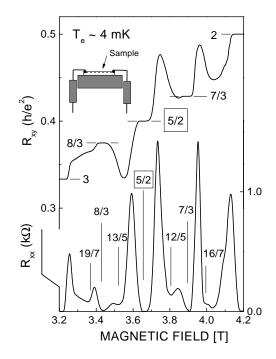


FIG. 1. Hall resistance Rxy and longitudinal resistance Rxx at an electron temperature $T_e \approx 4.0$ mK. Vertical lines mark the Landau level filling factors. The inset shows a schematic of the sample with attached sintered silver heat exchangers (gray) to cool the 2DES.

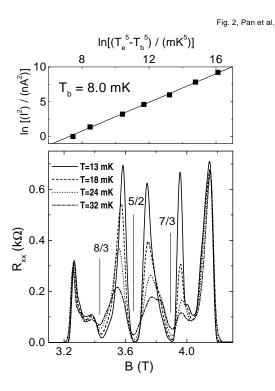


FIG. 2. Lower panel: the temperature evolution of R_{xx} between $\nu = 2$ and $\nu = 3$. Upper Panel: $\ln(I^2)$ vs. $\ln(T_e^5 - T_b^5)$. *I* is current in nA. T_e is electron temperature and T_b is bath temperature, in mK.



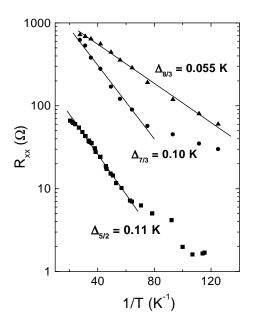


FIG. 3. Activation energy plots for R_{xx} at the $\nu = 5/2$, 7/3, and 8/3 minima for 8.0 mK < T_b < 50.0 mK. The data for $\nu = 7/3$ and $\nu = 8/3$ are multiplied by 10 for clarity. Activation energy gaps, Δ_{ν} , are determined from the slope of the extended linear regions.