

A Simple Model for Anisotropic Step Growth

J. Heinonen¹, I. Bukharev², T. Ala-Nissila^{1-3,*}, and J. M. Kosterlitz²

¹*Helsinki Institute of Physics, P.O. Box 9, FIN-00014 University of Helsinki, Helsinki, Finland*

²*Brown University, Department of Physics, Box 1843, Providence R.I. 02912-1843*

³*Laboratory of Physics, P.O. Box 1100, Helsinki University of Technology, FIN-02150 HUT,
Espoo, Finland*

(February 11, 1998)

Abstract

We consider a simple model for the growth of isolated steps on a vicinal crystal surface. It incorporates diffusion and drift of adatoms on the terrace, and strong step and kink edge barriers. Using a combination of analytic methods and Monte Carlo simulations, we study the morphology of growing steps in detail. In particular, under typical Molecular Beam Epitaxy conditions the step morphology is linearly unstable in the model and develops fingers separated by deep cracks. The vertical roughness of the step grows linearly in time, while horizontally the fingers coarsen proportional to $t^{0.33}$. We develop scaling arguments to study the saturation of the ledge morphology for a finite width and length of the terrace.

PACS numbers: 68.55.Bd, 68.35.Fx, 82.20.Wt

I. INTRODUCTION

Atomistically controlled growth of metal and semiconductor crystal surfaces constitutes an important field of research both from technological [1] and fundamental theoretical [2] points of view. Among all the different growth techniques, Molecular Beam Epitaxy (MBE) has a special status since it can be very efficiently used to produce growth in well defined layer-by-layer growth mode. Experiments using the reflection high-energy electron diffraction technique [3] indicate two main mechanisms of growth in such cases: layer growth by nucleation and spreading of 2D islands on a nominally flat substrate, and step-flow growth of a substrate with steps. In the latter case, it is crucial to be in the regime where the flux of adatoms is small enough, and their diffusion fast enough to avoid island nucleation on terraces. Such a window of the relevant physical parameters may be found experimentally for many materials [1].

An important practical realization of the step-flow situation is epitaxial growth on a *vicinal* surface that is cut in a direction slightly off from a high-symmetry one. Such surfaces often consist of broad terraces of size separated by monoatomic steps at distance ℓ from each other. By changing the miscut angle, the density of the steps and thus ℓ may be controlled. The physics of MBE growth on such surfaces can be in the simplest terms described by the following schematic model (see Fig. 1). There is a flux F of adatoms that impinges upon the terraces. Particles on terraces then diffuse around with an associated diffusion constant D , and may be desorbed after a time τ . Upon approaching step edges, particles can either cross them from above or below, be reflected from them, or be incorporated into the growing ledge. Attachment is usually characterized by Arrhenius type rate constants k_+ and k_- which refer to the average rates of particles arriving at the ledge from below or above, respectively.

This simplified picture of step flow growth was first introduced by Burton *et al.* [4]. More recently, attention has been drawn to the fact that in many real systems, k_+ and k_- need not be equal [5] because of the existence of *step edge barriers* [6]. These barriers may often be

present at step edges due to reduced coordination of atoms. Recent theoretical work shows that the step barriers play an important role in controlling growth under MBE situations [7,8]. In particular, if these barriers are high adatoms cannot cross steps, and the particle current will be in the direction of ascending steps. For vicinal surfaces, this stabilizes the step flow growth mode when nucleation on terraces is neglected. If the average distance between nucleation centers is ℓ_N , step flow growth requires that $\ell/\ell_N \ll 1$.

Most of the recent work dealing with step growth has concentrated on the global properties and kinetic roughening of growing surfaces with steps under MBE conditions [1,2,9]. However, attention has also been paid on the properties of individual steps under growth [10–14]. It is a well known property of ideal, isolated 1D steps that they are thermally rough above zero temperature due to kinks. Using linear stability analysis, Bales and Zangwill [11] have shown that in a system with unequal attachment rates $k_+ \neq k_-$, a straight terrace ledge can become unstable when $k_+ > k_-$. This kind of growth-driven instability is particularly interesting since it may lead to the appearance of “wavy” patterns of the ledges. More recently, Salditt and Spohn [12] have argued that in addition to the instability, there is a regime for isolated steps (in the case of strong step edge barriers) where the Kardar-Parisi-Zhang (KPZ) [15] theory of kinetic roughening is valid. In this regime, the width of the ledge eventually roughens as $t^{1/3}$ in analogy to many 1D surface deposition models [2].

In this work, we study the nature of ledge or step edge morphologies, and the question of their roughening behavior in a simple but nontrivial model of isolated steps. This model is in part motivated by the energetics of adatoms on Si(001) surfaces with widely separated steps. In the model, we assume infinitely strong step edge barriers, and biased diffusion both on the terrace and at the ledge. As expected [11], the ledge always becomes morphologically linearly unstable due to the dominance of the one-sided diffusion field. Through a combination of analytic arguments and computer simulations we show that the ledge develops finger-like structures and its roughness grows linearly in time, in contrast to the KPZ type of roughening predicted by Salditt and Spohn [12] in the stable regime. In addition, we study the lateral coarsening of these fingers and show that it follows a $t^{0.33}$ behavior. We develop scaling

arguments to study the influence of the finite width and finite length of the terrace on the growth. Finally, we discuss the relevance of these results with respect to experiments on ledge roughening under MBE growth [16].

II. ANISOTROPIC STEP GROWTH MODEL

A. Definition of the Model

The model is defined on a two dimensional square lattice where there is a single growing step. The average direction of the ledge is along the x axis where the width is L_x with periodic boundary conditions. Initially at time $t = 0$ the step at $y = 0$ is completely straight with no thermal fluctuations present. Growth of the ledge is initiated by depositing a single particle randomly on an empty, randomly chosen terrace site in front of the ledge at $y > 0$. After this, the particle performs random walk and drifts towards the ledge by jumping ℓ_d lattice sites in the $-y$ direction at every random walk step on the average. This means that during each step, the particle moves in the $-y$ direction with a probability $(1/4 + \ell_d)/(1 + \ell_d)$, while for the other three directions the probability is $(1/4)/(1 + \ell_d)$.

The ledge acts as an absorbing boundary to the particle with the following rules (see Fig. 2): (i) if the particle arrives at the “top” (a section along the x direction of the step), it is incorporated into it and becomes immobile; (ii) if the particle arrives at the “side” (a section along the y direction of the step), it will instantaneously slide down along the ledge to the $-y$ direction until it reaches the corner site where it is permanently incorporated into the step. These rules guarantee that the set of step heights $\{h(x, t)\}$ as measured from $y = 0$ obey the solid-on-solid restriction, and the step forms a compact structure.

After the particle has been incorporated into the step, a new particle is deposited and the process is repeated. Time in the model is measured in terms of the average height of the growing step edge. We note that the size of the terrace in the y direction is not fixed, but is chosen in such a way that the distance from the highest point of the step

$H(t) \equiv \max\{h(x,t)\}$ is kept at a constant value. The corresponding boundary above $y = H + L_y + 1$ is completely reflecting and remains straight. This means that a particle at $y = H + L_y$ that takes a step in the y direction, is immediately reflected back.

An important feature of the growth model is the deposition of adatoms on the lower terrace only. This is tantamount to assuming that the step barriers are infinitely high with $k_- = 0$ so that adatoms are reflected from a downward step leading to an average particle current in the $-y$ direction towards the up steps. The drift term ℓ_d is defined only in an average macroscopic sense and will depend on the deposition flux and the concentration of adatoms on the terrace in front of the step. Also, since we assume that there is no desorption of adatoms ($\tau = \infty$), ℓ_d also depends on the velocity of the step which in turn depends on the terrace length L_y . Thus ℓ_d is, in principle, determined self-consistently by the other parameters of the model but we regard it as an independent parameter which may be varied externally [17].

Finally, we would like to mention that the growth rules of the model are in part motivated by adatom dynamics on Si(001) surfaces with widely separated steps [18–21] under typical MBE conditions. Namely, on Si(001) diffusion is spatially anisotropic both on the terrace [22,18–20] and at the step edges [18,19]. However, at least for the case of single-height steps on Si(001), microscopic calculations [18,19] and experiments [16,20] indicate that there is no significant step edge barrier. Thus, we make no attempt to realistically model the complicated adatom dynamics in this system, since the main motivation here is to study the generic features of the unstable regime for isolated steps.

B. Simulation Algorithm for the Model

A straightforward Monte Carlo simulation of the growth model proposed here is in principle possible, but very difficult for large values of L_y and small drifts. This is because particles landing on the terrace may wander arbitrarily far from the step edge, and thus the time for a particle to become incorporated into a growing step may become very large.

This problem can be solved by considering the properties of 2D random walkers on a finite or semi-infinite plane. For such cases, it is possible to calculate analytically the spatial and temporal probability distributions for the walkers. The idea then is that for particles that initially land on the terrace with $y > H + 1$ (which is always the case if $L_y = \infty$), the simulation can be started by releasing them from an imaginary line that runs along the x direction just one lattice site above the highest step, *i.e.* at $y = H + 1$ (see Fig. 2). If the particle crosses the line again in the $+y$ direction while performing random walk, it is immediately returned to it with a new x coordinate chosen from the appropriate spatial distribution which will be derived below. In the Appendix we also calculate the mean arrival (first passage) time of a walker and indeed show that this time becomes very large for small values of ℓ_d and large L_y .

More specifically, to implement the simulation algorithm described above, we need to calculate the spatial probability distribution function $P_{Lx, Ly}(x)$ which is used to obtain the new position for a walker that crosses the line $y = H + 1$ at any point. In other words, a walker crossing the line being at $(x_0, H + 2)$ with any x_0 , is put back to the new site $(x - x_0, H + 1)$ with the probability $P_{Ly}(x)$ where we assume for simplicity that $L_x = \infty$ (see Fig. 2). For a discrete walker, this function satisfies the recursion relation

$$P_{Ly}(x) = \frac{1}{2a}[b\delta_{x,0} + P_{Ly}(x-1) + P_{Ly}(x+1) + \sum_{y=-\infty}^{\infty} P_{Ly}(x-y)P_{Ly-1}(y)], \quad (1)$$

where $a = 2 + 2\ell_d$ and $b = 1 + 4\ell_d$. Using the standard Fourier transformation

$$\tilde{P}_{Ly}(k) = \sum_{x=-\infty}^{\infty} e^{ikx} P_{Ly}(x), \quad (2)$$

we obtain

$$\tilde{P}_{Ly}(k) = \frac{1}{2a}[b + e^{ik}\tilde{P}_{Ly}(k) + e^{-ik}\tilde{P}_{Ly}(k) + \tilde{P}_{Ly-1}(k)\tilde{P}_{Ly}(k)]. \quad (3)$$

This gives

$$\tilde{P}_{Ly}(k) = \frac{b}{2a - 2 \cos k - \tilde{P}_{Ly-1}(k)}, \quad (4)$$

which must be solved with the initial condition $\tilde{P}_0(k) = 1$ for any k . For $L_y < \infty$, the continued fraction expansion of Eq. (4) must be solved numerically in general. Even in the zero drift case the expansion converges rapidly, as discussed in the Appendix. In the special case of an infinitely long terrace $L_y = \infty$, $\tilde{P}_{Ly}(k) = \tilde{P}_{Ly-1}(k)$, and Eq. (4) gives

$$\tilde{P}_\infty(k) = a - \cos k - \sqrt{(a - \cos k)^2 - b}. \quad (5)$$

In Fig. 3 we show the behavior of $P_{Ly}(x)$ for various values of L_y and ℓ_d . In the continuum limit, the tail of this function goes as x^{-2} for the case of zero drift.

In practice, we also need the propagator for a periodic system with a finite width L_x . This is most easily obtained in the Fourier space by

$$\begin{aligned} P_{Lx,Ly}(x) &= \sum_{r=-\infty}^{\infty} P_{Ly}(x + rL_x) \\ &= \sum_{r=-\infty}^{\infty} \frac{1}{2\pi} \int_0^{2\pi} dk e^{-ik(x+rL_x)} \tilde{P}_{Ly}(k) \\ &= \int_0^{2\pi} dk e^{-ikx} \tilde{P}_{Ly}(k) \frac{1}{2\pi} \sum_{r=-\infty}^{\infty} e^{-ikrL_x} \\ &= \int_0^{2\pi} dk e^{-ikx} \tilde{P}_{Ly}(k) \frac{1}{L_x} \sum_{n=-\infty}^{\infty} \delta(k - \frac{2\pi n}{L_x}) \\ &= \frac{1}{L_x} \sum_{n=0}^{Lx-1} e^{-i\frac{2\pi nk}{L_x}} \tilde{P}_{Ly}(\frac{2\pi n}{L_x}). \end{aligned} \quad (6)$$

Numerically, Eq. (6) is easy to implement using the Fast Fourier Transform algorithm.

C. Continuum Limit of the Model

It is relatively straightforward to write down a continuum description by using the diffusion equation (an electrostatic analogy [23] can also be employed). The probability density of a random walker $u(\vec{r}, t)$ obeys the biased diffusion equation with a source term $\rho(\vec{r}, t)$:

$$-\nabla \cdot \mathbf{D} \cdot \nabla u(\vec{r}, t) + \vec{v} \cdot \nabla u(\vec{r}, t) = \rho(\vec{r}, t). \quad (7)$$

Using the distribution of the biased random walk, we can derive expressions for the drift term $\vec{v} = (0, v_d)$ and the diagonal elements of the diffusion tensor $\mathbf{D} = D_{\mu\nu}$ ($\mu, \nu = x, y$) to be $v_d = -\ell_d/(1 + \ell_d)$, and $D_{xx} = 1/(4 + 4\ell_d)$ and $D_{yy} = 1/(4 + 4\ell_d) + 8\ell_d/(4 + 4\ell_d)^2$. We note that in the model, diffusion is always only slightly anisotropic for $\ell_d > 0$, and $D_{xx}/D_{yy} = 1/3$ for $\ell_d \rightarrow \infty$ [24]. The source term ρ in Eq. (7) is constant over the whole terrace. The boundary conditions are that for the step edge $u = 0$, and for the reflecting boundary $\partial u/\partial y = 0$. Also, the arrival probability of a random walker at the step edge is proportional to the normal derivative of the probability field u . With zero drift ($\ell_d = 0$), Eq. (7) reduces to the Poisson equation obeyed by many growth models (see *e.g.* Refs. [23,25,26]). The present sticking rules guarantee that the growing step forms a compact structure, in contrast to the typical Diffusion Limited Aggregation models [23]. It is also evident from the stability analysis of Salditt and Spohn [12] (see also Ref. [11]) that the one-sided diffusion field is highly destabilizing, and the step edge morphology is always controlled by the instability rather than described by the nonlinear KPZ equation [12].

III. NUMERICAL RESULTS

A. Ledge Roughness

We have performed extensive Monte Carlo simulations of the model with the algorithm described in Sec. II. In this work, we consider the case of finite ℓ_d only [27]. First, we discuss results for the roughness of the growing ledge on an infinitely long terrace ($L_y = \infty$) with a large value of $L_x = 10^4$. In this case, after a short initial transient the undulations of the ledge grow and finger-like structures emerge, separated by deep cracks. The cracks deepen and the fingers themselves coarsen at the expense of other fingers. In Fig. 4, we show a sequence of typical successive configurations for different values of ℓ_d . We find that the width $w(t)$ of the interface associated with the ledge follows power law behavior

$$w(t) \equiv \overline{[h(x, t) - \bar{h}(t)]^2}^{1/2} = At^{\beta_1}, \quad (8)$$

where the brackets and the overbar denote an average over the configurations and over each finite system, respectively. The height variable $h(x, t)$ is the column height of the ledge as measured from $y = 0$. Numerically, we find that the width $w(t)$ grows linearly with $\beta_1 = 1.0 \pm 0.01$ and its slope $A(\ell_d)$ depends on the drift ℓ_d (Fig. 5). Linear growth can be understood qualitatively, since particles arriving at the vertical section of the ledge do not contribute significantly to the ledge roughness. The increase in the roughness is mainly due to particles that stick on top of the columns, and thus the width grows proportional to the total particle number, *i.e.* time. The change in the growth rate is also easy to explain qualitatively. With small drifts, only the top of the finger grows and very few particles reach the bottom of the cracks. With larger drifts, the probability of reaching the bottom increases, and thus w increases more slowly (see also Fig. 4).

The value of $\beta_1 = 1$ is consistent with the theory of Elkinani and Villain [28] for a simple 1D Zeno model of MBE growth with step edge barriers. Instead of ledges, they consider deposition of adatoms on a stepped surface with diffusion. They show that with strong step edge barriers, deep cracks are formed on the surface whose depth grows linearly in time. In this case, the deposition noise is not relevant and this result can be obtained from a deterministic model.

To study the effect of a finite terrace length $L_y < \infty$, we have simulated the model with $\ell_d = 1/4$, $L_x = 10^4$, and $L_y = 50, 70, 100, 140, 200$, and 500. Due to the fact that in such finite systems the relative proportion of the flux deposited in between the fingers increases with time, the width $w(t)$ eventually saturates to an L_y dependent value, but does *not* saturate as a function of L_x . We find that the width satisfies the scaling *ansatz* of Family-Vicsek [2,29]:

$$w(L_y, t) = t^{\chi_1/z_1} f_1(L_y/t^{1/z_1}), \quad (9)$$

where the scaling function $f_1(x)$ behaves as

$$f_1(x) \sim \begin{cases} \text{const.} & x \gg 1; \\ x^{\chi_1} & x \ll 1. \end{cases} \quad (10)$$

The exponent χ_1 characterizes the surface morphology in the saturated regime $w(L_y) \sim L_y^{\chi_1}$, and the crossover time $t_{\text{sat}} \sim L_y^{z_1}$ determines where the saturation takes over. The growth exponent for $t \ll t_{\text{sat}}$ is $\beta_1 = \chi_1/z_1$. We find that setting $\beta_1 = 1$, $z_1 = 1.00 \pm 0.03$ collapses our data best to a single scaling function shown in Fig. 6. We have also obtained the exponent χ_1 by fitting to the saturated width $w(L_y)$ and find that $\chi_1 = 0.96 \pm 0.02$.

B. Finger Coarsening

In our model diffusion along the ledge is limited by infinitely strong barriers, since the particles can never go around corners. This is basically the same effect as step barriers along the surface of the 1D Zeno model. However, since in our model there is a real diffusion field surrounding the fingers on the terrace, additional *finger coarsening* [30] takes place as is evident in the configurations of Fig. 4. For a finite system with $L_x < \infty$, this eventually leads to a configuration where there is only one finger present. To investigate the temporal scaling of the thickness of the fingers, we have studied how the first zero of the Green's function at $r = r_0(t)$

$$G(r, t) = \left\langle \frac{1}{N} \sum_x h(x+r, t) h(x, t) - \bar{h}(t)^2 \right\rangle \quad (11)$$

behaves as a function of time. The behavior of $r_0(t)$ should indicate the existence of a characteristic, time-dependent correlation length in the direction perpendicular to the direction of growth. In Fig. 7 we show $r_0(t)$ for several values of ℓ_d when $L_x = 10^4$ and $L_y = \infty$. To a good degree of accuracy, we find that $r_0(t) \sim t^{\beta_r}$, with the value $\beta_r = 0.32 \pm 0.01$ for drifts varying from 1/8 to 32. There is, however, a long crossover regime at the beginning of the growth that depends on the drift, being longer for larger drift values.

It is also interesting to study the scaling of the Green's function. Asymptotically, we expect $G(r, t)$ to scale as [31]

$$G(r, t) = t^{-2\beta_1} g_{\ell_d}(t^{-\beta_r} r), \quad (12)$$

where $g_{\ell_d}(x)$ is a new scaling function associated with the coarsening process. In Fig. 8 we show scaling of the data for $G(r, t)$, with a very good data collapse obtained with $\beta_1 = 1$ and $\beta_r = 1/3$ [32]. It is interesting to note that the finger coarsening in the present model follows the same power law of $1/3$ as Model B, which describes domain coarsening due to long range diffusion [31,33]. However, although qualitatively similar, the present scaling function depicted in Fig. 8 is quantitatively different from that of Model B [33]. The exponent $1/3$ also appears in models of noise-driven coarsening of mounds in 1D surface growth where slope selection occurs because of step edge barriers [7,26].

The finite-size scaling of r_0 is different from that of the width w , since for a system with a finite terrace width $L_x < \infty$ but with $L_y = \infty$, the late-time configuration consist of one finger only, whose vertical roughness w keeps on growing linearly but whose r_0 saturates. This introduces a new exponent z_2 that controls the saturation of r_0 in the x direction. On the other hand, for $L_x = \infty$ and $L_y < \infty$, *both* w and r_0 saturate, and their saturation must be characterized by the same exponent z_1 in Eq. (9). Thus, for the general case of both $L_x, L_y < \infty$, we expect the following scaling form to hold:

$$r_0(L_x, L_y, t) = t^{\beta_r} f_r\left(\frac{L_x}{t^{1/z_2}}, \frac{L_y}{t^{1/z_1}}\right). \quad (13)$$

We will not study the whole scaling function $f_r(x, y)$ here but consider the effects of a finite L_x and L_y separately [34]. For $L_y = \infty$, we can again write down the Family-Viscek form as

$$r_0(L_x, t) = t^{\chi_2/z_2} f_2(L_x/t^{1/z_2}), \quad (14)$$

where now $\beta_r \equiv \chi_2/z_2$, and the scaling function f_2 has the same limits as f_1 , but now with a new roughness exponent χ_2 . We have simulated the model with $L_x = 20, 50, 100$, and 200 using the drift $\ell_d = 1$. Because of the single finger final configuration, there are large fluctuations in the data and thus we have determined the saturation exponent χ_2 by estimating the saturated width $r_0(L_x)$ directly for various values of L_x . From the data, our best estimate is $\chi_2 = 1.02 \pm 0.01$, *i.e.* the width of the final finger grows as the horizontal system size. Together with $\beta_r = 0.33$ this implies that $z_2 = 3.0$.

In the case of a finite L_y , we expect that the scaling form satisfies

$$r_0(L_y, t) = t^{\chi_3/z_1} f_3(L_y/t^{1/z_1}), \quad (15)$$

where β_r must now satisfy the relation $\beta_r = \chi_3/z_1$, with χ_3 being another new roughness exponent. The limits of f_3 and f_1 are again of the same form. By using system sizes $L_y = 50, 70, 100, 140, 200$, and 500 with the drift $\ell_d = 1/4$, our data collapses to the scaling form shown in Fig. 9 with $\chi_3 = 0.33 \pm 0.01$ and $z_1 = 1.00 \pm 0.03$. Moreover, we have obtained another estimate of the new saturation exponent χ_3 by estimating the saturated width $r_0(L_y)$ and indeed verify that $\chi_3 = 0.34 \pm 0.02$.

IV. SUMMARY AND CONCLUSIONS

In summary, we have in this work introduced and examined a very simple model for the growth of an isolated step with infinitely strong step edge barriers. The destabilizing effect of the one-sided biased diffusion field coupled with strongly anisotropic adatom dynamics makes the ledge morphologically unstable, with finger-like structures developing separated by deep cracks. After an initial early-time transient the fingers coarsen as $t^{0.33}$ and the width of the ledge grows linearly. For an infinitely wide and long terrace, the fingers eventually become needle-like. We have also studied the finite-size scaling of both the coarsening and the width of the ledge in detail, and determined the corresponding scaling exponents.

Recently, Pierre-Louis *et al.* [14] have considered in detail a more realistic model of step train growth in the case of weak desorption, and one-side attachment. As in the present case, they find that the step morphology is linearly unstable, but now the individual step widths grow $\propto t^{1/2}$, with the steps “locked in” together. In this regime, there is no step coarsening, either. Thus, we expect our model to be relevant only for the case where the steps are well isolated, and detachment from step edges can be neglected.

Experimentally, growth of steps on slightly miscut Si(001) surfaces has been studied, with the claimed result that the step roughening is consistent with the KPZ prediction [35].

However, at least superficially the steps depicted in Ref. [35] appear to develop finger-like structures separated by deep grooves characteristic of the unstable regime studied here and in Ref. [14]. It would be interesting to carry out more systematic studies of roughening of widely spaced steps on semiconductor surfaces to characterize the nature of the instability.

Acknowledgements: T. A-N. wishes to thank J. Krug and M. Rost for useful discussions. This work has in part been supported by the Academy of Finland, and by NSF grant No. DMR - 9222812.

*Corresponding author. E-mail address: `alanissi@csc.fi`.

APPENDIX:

In this Appendix, we calculate explicitly the average arrival time t_{arr} of a walker to demonstrate the need to use the present algorithm. We will also discuss the convergence of the probability distribution for finite terraces with $L_y < \infty$. To begin with, the distribution for the number of steps or the distribution of the first passage time $P_{L_y}(t)$, can be calculated similarly to the spatial distribution of Eq. (1) by the recursion

$$P_{L_y}(t) = \frac{1}{2a} \sum_{s=1}^{\infty} \delta_{t-s,1} [b\delta_{s,0} + 2P_{L_y}(s) + \sum_{u=1}^{\infty} P_{L_y}(s-u)P_{L_y-1}(u)]. \quad (\text{A1})$$

Using the temporal Fourier transform

$$\tilde{P}_{L_y}(\omega) = \sum_{t=-\infty}^{\infty} e^{-i\omega t} P_{L_y}(t) \quad (\text{A2})$$

we obtain the characteristic function as

$$\tilde{P}_{L_y}(\omega) = \frac{b}{2ae^{i\omega} - 2 - \tilde{P}_{L_y-1}(\omega)}, \quad (\text{A3})$$

which can be solved with the initial value $\tilde{P}_0(\omega) = 1$. Again, $\tilde{P}_{L_y}(\omega) = \tilde{P}_{L_y-1}(\omega)$ when $L_y \rightarrow \infty$ and $\tilde{P}_{\infty}(\omega)$ can be obtained. The average arrival time is proportional to the first derivative of the characteristic function at $\omega = 0$ by

$$\begin{aligned}
t_{\text{arr}} &= \sum_{t=1}^{\infty} tP(t) = i \frac{d\tilde{P}(\omega)}{d\omega} \Big|_{\omega=0} \\
&= -\frac{\tilde{P}_{L_y}^2(0)}{b} \left[2ia - \frac{d\tilde{P}_{L_y-1}(\omega)}{d\omega} \Big|_{\omega=0} \right] \\
&= \frac{d\tilde{P}_{L_y}(\omega)}{d\omega} \Big|_{\omega=0} = -2ia \sum_{n=1}^{L_y} \left(\frac{1}{b}\right)^n \\
&= \left(1 + \frac{1}{\ell_d}\right) \left[1 - \frac{1}{(1 + 4\ell_d)^{L_y}} \right]
\end{aligned} \tag{A4}$$

when $\ell_d > 0$. In the infinite terrace limit ($L_y \rightarrow \infty$), $t_{\text{arr}} = 1 + 1/\ell_d$, while for $\ell_d = 0$ it is easy to show that $t_{\text{arr}} = 4L_y$. Thus, the return time quickly becomes prohibitively large for large systems and small values of the drift, making brute-force Monte Carlo simulations difficult. On the other hand, for drifts larger than unity, no significant reduction in computer time can be obtained with the new algorithm.

Finally, to estimate the convergence of the probability distribution $P_{L_y}(x)$ towards its asymptotic limit as a function of the terrace length L_y for any L_x , we can define the deviation d by

$$\begin{aligned}
&d^2(L_x, L_y, \ell_d) \\
&= \frac{1}{L_x} \sum_{n=0}^{L_x-1} \left[\tilde{P}_{L_y}\left(\frac{n}{2\pi L_x}\right) - \tilde{P}_{\infty}\left(\frac{n}{2\pi L_x}\right) \right]^2,
\end{aligned} \tag{A5}$$

assuming a periodic system in the x direction. In Fig. 10, we show the deviation for various values of the drift as a function of L_y .

REFERENCES

- [1] D. J. Eaglesham, J. Appl. Phys. **77**, 3597 (1995).
- [2] A.-L. Barabási and H. E. Stanley, *Fractal Concepts in Surface Growth*, (Cambridge University Press, 1995).
- [3] *Reflection High Energy Electron Diffraction and Reflection Electron Imaging of Surfaces*, ed. by P. K. Larsen and P. J. Dobson (Plenum Press, New York, 1988)
- [4] W. K. Burton, N. Cabrera, and F. C. Frank, Phil. Trans. R. Soc. London Ser. A **243**, 299 (1951).
- [5] R. Ghez and S. S. Iyer, IBM J. Res. Develop. **32**, 804 (1988).
- [6] R. L. Schwoebel, J. Appl. Phys. **44**, 614 (1969).
- [7] J. Krug, M. Plischke, and M. Siegert, Phys. Rev. Lett. **70**, 3271 (1993); J. Krug and H. Dobbs, *ibid.* **73**, 1947 (1994); M. Siegert and M. Plischke, Phys. Rev. E **50**, 917 (1994).
- [8] M. Siegert and M. Plischke, Phys. Rev. Lett. **73**, 1517 (1994).
- [9] M. Kotrla and P. Šmilauer, Acta Phys. Slovaca **44**, 237 (1994); F. Liu and H. Metiu, Phys. Rev. B **49**, 2601 (1994); C. J. Lanczycki and S. Das Sarma, Phys. Rev. E **50**, 213 (1994); S. A. Chalmers, J. Y. Tsao, and A. C. Gossard, J. Appl. Phys. **73**, 7351 (1993); D. E. Wolf, Phys. Rev. Lett. **67**, 1783 (1991); L.-H. Tang and T. Nattermann, Phys. Rev. Lett. **66**, 2899 (1991); A. K. Myers-Beaghton and D. D. Vvedensky, Phys. Rev. B **42**, 9720 (1990).
- [10] I. Bena, C. Misbah, and A. Valence, Phys. Rev. B **47**, 7408 (1993); A. Karma and C. Misbah, Phys. Rev. Lett. **71**, 3810 (1993).
- [11] G. S. Bales and A. Zangwill, Phys. Rev. B **41**, 5500 (1990).
- [12] T. Salditt and H. Spohn, Phys. Rev. E **47**, 3524 (1993).

- [13] O. Pierre-Louis and C. Misbah, Phys. Rev. Lett. **76**, 4761 (1996).
- [14] O. Pierre-Louis, C. Misbah, Y. Saito, J. Krug, and P. Politi, unpublished (1997).
- [15] M. Kardar, G. Parisi, and Y.-C. Zhang, Phys. Rev. Lett. **56**, 889 (1986).
- [16] H. J. W. Zandvliet and H. B. Elswijk, Phys. Rev. B **48**, 14269 (1993).
- [17] In the case of one-particle diffusion, the drift term is not strictly speaking present since the step does not move. In our model ℓ_d may be considered as a finite-density correction to this limit.
- [18] C. Roland and G. H. Gilmer, Phys. Rev. Lett. **67**, 3188 (1991); Phys. Rev. B **46**, 13428 (1992); D. Srivastava and B. Garrison, Phys. Rev. B **47**, 4464 (1993); C. P. Toh, S. H. Seow, and C. K. Ong, Surf. Sci. **292**, 114 (1993).
- [19] Q.-M. Zhang, C. Roland, P. Boguslawski, and J. Bernhole, Phys. Rev. Lett. **75**, 101 (1995).
- [20] J. Hoeven, J. M. Lenssinck, D. Dijkkamp, E. J. van Loenen, and J. Dieleman, Phys. Rev. Lett. **63**, 1830 (1989); Y.-W. Mo, B. S. Swartzentruber, R. Kariotis, M. B. Webb, and M. G. Lagally, Phys. Rev. Lett. **63**, 2393 (1989); Y. W. Mo, J. Kleiner, M. B. Webb, and M. G. Lagally, Phys. Rev. Lett. **66**, 1998 (1991); Y.-W. Mo and M. G. Lagally, Surf. Sci. **248**, 313 (1991); Y.-W. Mo, J. Kleiner, M. B. Webb, and M. G. Lagally, Surf. Sci. **268**, 275 (1992); B. Voigtländer, T. Weber, P. Šmilauer, and D. E. Wolf, Phys. Rev. Lett. **78**, 2164 (1997).
- [21] J. E. Griffith, G. P. Kochanski, J. A. Gubby, and P. E. Wierenga, J. Vac. Sci. Technol. A **7**, 1914 (1989).
- [22] G. Brocks, P. J. Kelly, and R. Car, Phys. Rev. Lett. **66**, 1729 (1991); C. P. Toh and C. K. Ong, Phys. Rev. B **45**, 11120 (1992).
- [23] T. A. Witten and L. M. Sander, Phys. Rev. Lett. **47**, 1400 (1981).

- [24] On a Si(001) terrace diffusion along the dimer rows is much faster than across them. For $\ell_d > 0$, however, the step morphology is controlled by the drift term, and thus the exact value of the ratio D_{xx}/D_{yy} is not important.
- [25] J. Krug, K. Kassner, P. Meakin, and F. Family, Europhys. Lett. **24**, 527 (1993).
- [26] J. Krug, Adv. Phys. **46**, 139 (1997).
- [27] The zero drift limit $\ell_d \rightarrow 0$ is rather subtle in the present model. For systems with finite L_x , we find that asymptotically $w(t) \sim t$. However, the behavior of the finger coarsening is somewhat different from the case of $\ell_d > 0$. We do find an intermediate time regime where $r_0(t) \sim t^{0.33}$, but for larger systems there seems to be a late-time crossover to a larger effective coarsening exponent. In this regime, our model becomes equivalent to the “Laplacian needle model A” of Krug *et al.* [25]. In the needle model, the average distance between the needles grows like $h_a/\log(h_a)$, where h_a is the height of “active” needles [26]. This would mean that $r_0(t) \sim t/\log(t)$, which is qualitatively supported by our simulation results for $\ell_d = 0$.
- [28] I. Elkinani and J. Villain, J. Phys. I France **4**, 949 (1994).
- [29] F. Family and T. Vicsek, J. Phys. A **18**, L75 (1985).
- [30] P. Politi and J. Villain, Phys. Rev. B **54**, 5114 (1996).
- [31] A. J. Bray, Adv. Phys. **43**, 357 (1994).
- [32] As defined in Eq. (13), the scaling function $g_{\ell_d}(x)$ depends on the drift ℓ_d . We can also write the scaling form as $G(r, t) = w^2(\ell_d, t)g(r/r_0(\ell_d, t))$, in which case the scaling plots for the new function $g(x)$ collapse within the accuracy of our data for the values of the drift studied, namely $\ell_d = 1/8, 1/4, 1/2$, and 1.
- [33] T. M. Rogers, K. R. Elder, and R. C. Desai, Phys. Rev. B **37**, 9638 (1988).
- [34] In the long-time limit, for an infinite system ($L_x = L_y = \infty$) the aspect ratio

r_0/w approaches zero, and the fingers become needle-like even for finite values of ℓ_d . In the needle model, the penetration probability of the diffusing particles between needles decays exponentially as $\exp(-\pi r/\xi)$ [25], where the distance r is measured from the top of the needles and ξ is the distance between two needles. In our model with a finite drift parameter ℓ_d , the corresponding result can be shown to be $\exp\{-\frac{1}{2D_{yy}}[\sqrt{\frac{4D_{xx}D_{yy}\pi^2}{\xi^2} + v_d^2(\ell_d)} + v_d(\ell_d)]r\}$, where $v_d(\ell)$, D_{xx} , and D_{yy} are defined in the text. For zero drift (where $v_d = 0$, and $D_{yy} = D_{xx}$), this correctly reduces to the previous result.

- [35] F. Wu, S. G. Jaloviar, D. E. Savage, and M. G. Lagally, Phys. Rev. Lett. **71**, 4190 (1993).

FIGURES

FIG. 1. A schematic view on adatom dynamics on a vicinal surface. The local adatom concentration is denoted by n and the other symbols are explained in text.

FIG. 2. Adatom dynamics in the growth model. For $L_y < \infty$, deposition occurs uniformly randomly at all available (unoccupied) sites, while for $L_y = \infty$, the particles are released from the line at $y = H + 1$. Particles then diffuse on the lower terrace, and drift in the $-y$ direction. They become incorporated into the step when they either land on a top section of the step (along the x axis), or slide down along the $-y$ direction to the nearest kink site, as shown schematically in the figure. If a particle attempts to cross the line at $(x_0, H + 1)$ in the y direction, it is immediately returned from $(x_0, H + 2)$ to the line with new coordinates $(x_0 + x, H + 1)$ chosen from the spatial distribution $P_{Ly}(x)$. The boundary above $y = H + L_y + 1$ (not shown) is completely reflecting.

FIG. 3. Probability distribution $P_\infty(x)$ for the return position with $L_x = 10^4$ and $L_y = \infty$. The drift parameter $\ell_d = 1, 1/2, 1/4, 1/8, 1/16$, and 0 (from top to bottom at $x = 0$). In the limit $\ell_d \rightarrow \infty$ the distribution approaches a delta function.

FIG. 4. Ten consecutive step profiles from the growth model with $L_x = 10^4$ and $L_y = \infty$ at $t = 1000, 2000, \dots, 10^4$ with the drift (a) $\ell_d = 1/4$, (b) $\ell_d = 1$, and (c) $\ell_d = 4$. Only part of the system is shown.

FIG. 5. The step width $w(t)$ for $\ell_d = 1/8, 1/4, 1/2, 1, 2, 4, 8, 16$, and 32 (from top to bottom) with $L_x = 10^4$ and $L_y = \infty$. The slope A as a function of the drift ℓ_d is shown in the inset.

FIG. 6. Scaling function f_1 of Eq. (10) for the step width $w(L_y, t)$ with $L_y = 50, 70, 100, 140, 200$, and 500 . Good scaling is obtained with $\beta_1 = 1$ and $z_1 = 1$. The drift $\ell_d = 1/4$ and the lateral lattice size $L_x = 10^4$.

FIG. 7. The finger width $r_0(t)$ for $\ell_d = 1/8, 1/4, 1/2, 1, 2, 4, 8, 16$, and 32 (from top to bottom) with $L_x = 10^4$ and $L_y = \infty$. The dashed line indicates a slope of $1/3$.

FIG. 8. Scaling function g_{ℓ_d} of Eq. (13) for $G(r, t)$ with $L_x = 10^4$ and $\ell_d = 1$ at ten different times $t = 1000, 2000, \dots, 10^4$, with $\beta_1 = 1$ and $\beta_r = 1/3$.

FIG. 9. Scaling function f_3 of Eq. (16) for the finger width r_0 with the terrace length $L_y = 50, 70, 100, 140, 200$, and 500 . The drift $\ell_d = 1/4$ and the lateral lattice size $L_x = 10^4$, and $\beta_r = 1/3$ and $z_1 = 1$.

FIG. 10. Root mean square deviation d of the propagator P_{L_y} from P_∞ with $L_x = 10^4$ for $\ell_d = 0, 1/16, 1/8, 1/4$, and 4 (from top to bottom), shown as a function of the distance L_y to the reflecting boundary.

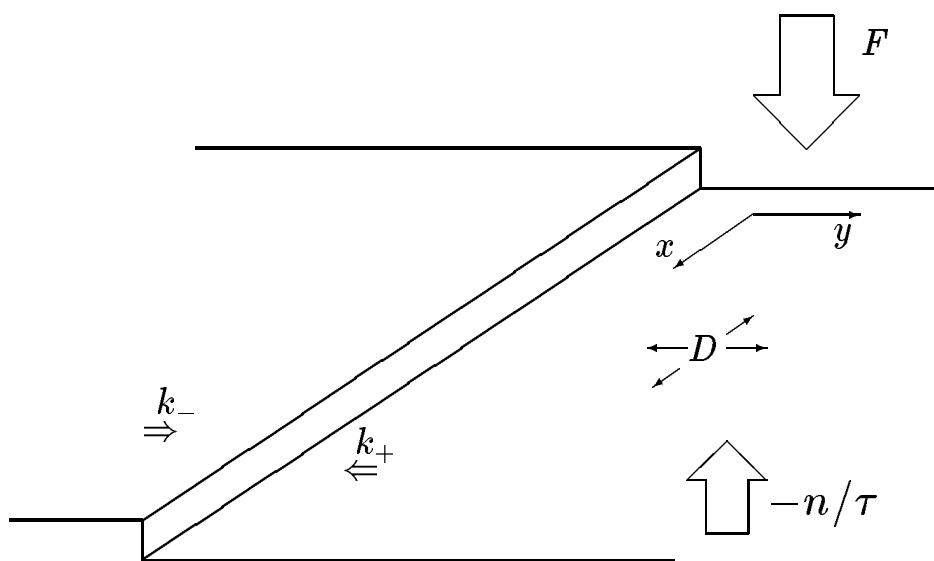


Fig. 1 (Heinonen et al.)

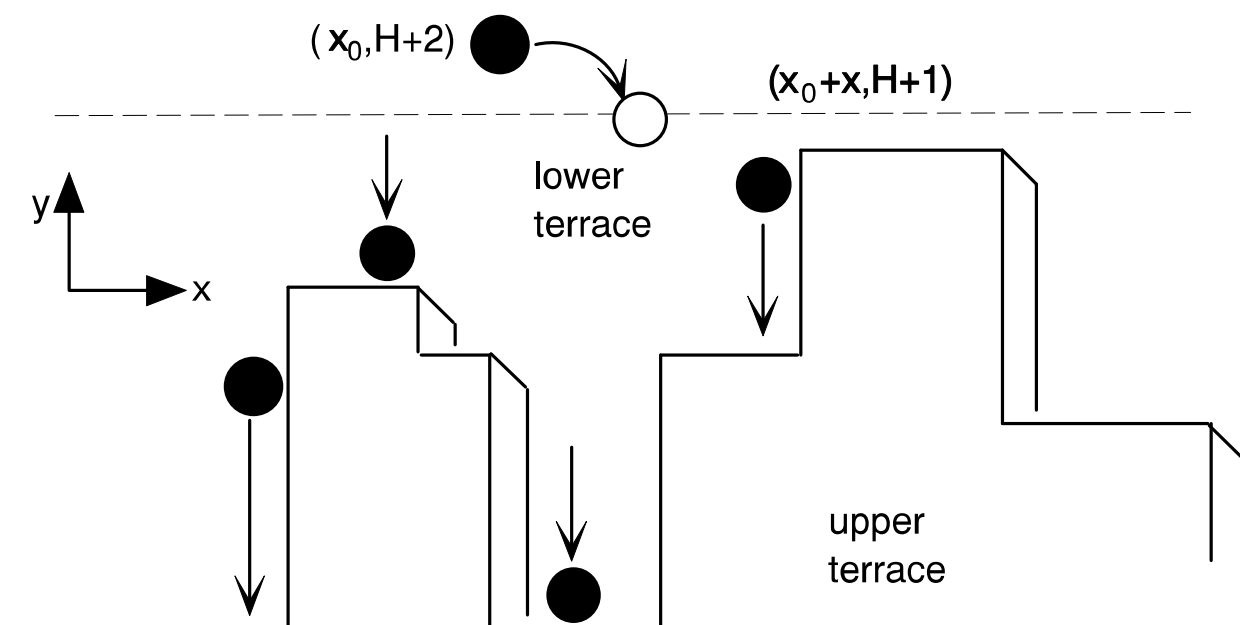


Fig. 2 (Heinonen et al.)

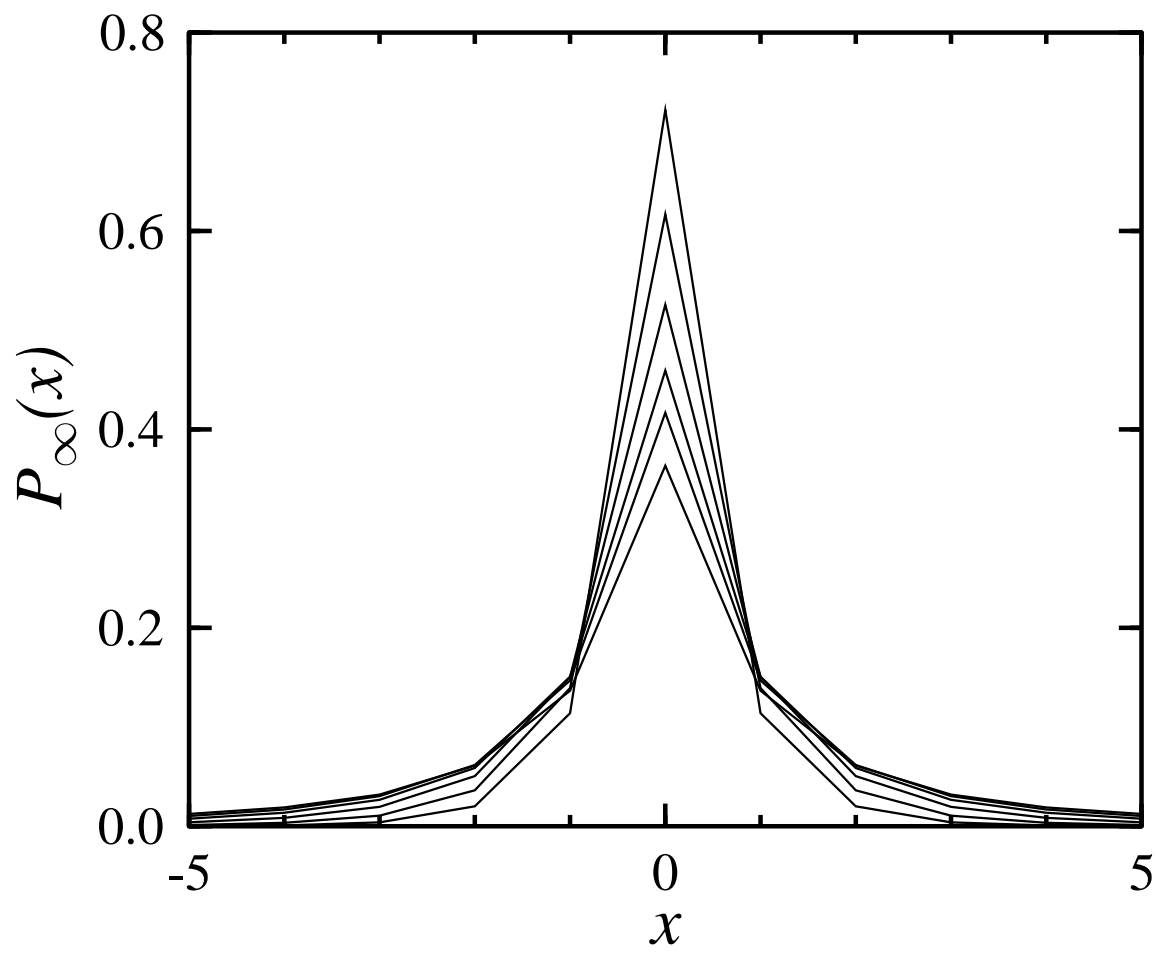


Fig. 3 (Heinonen et al.)

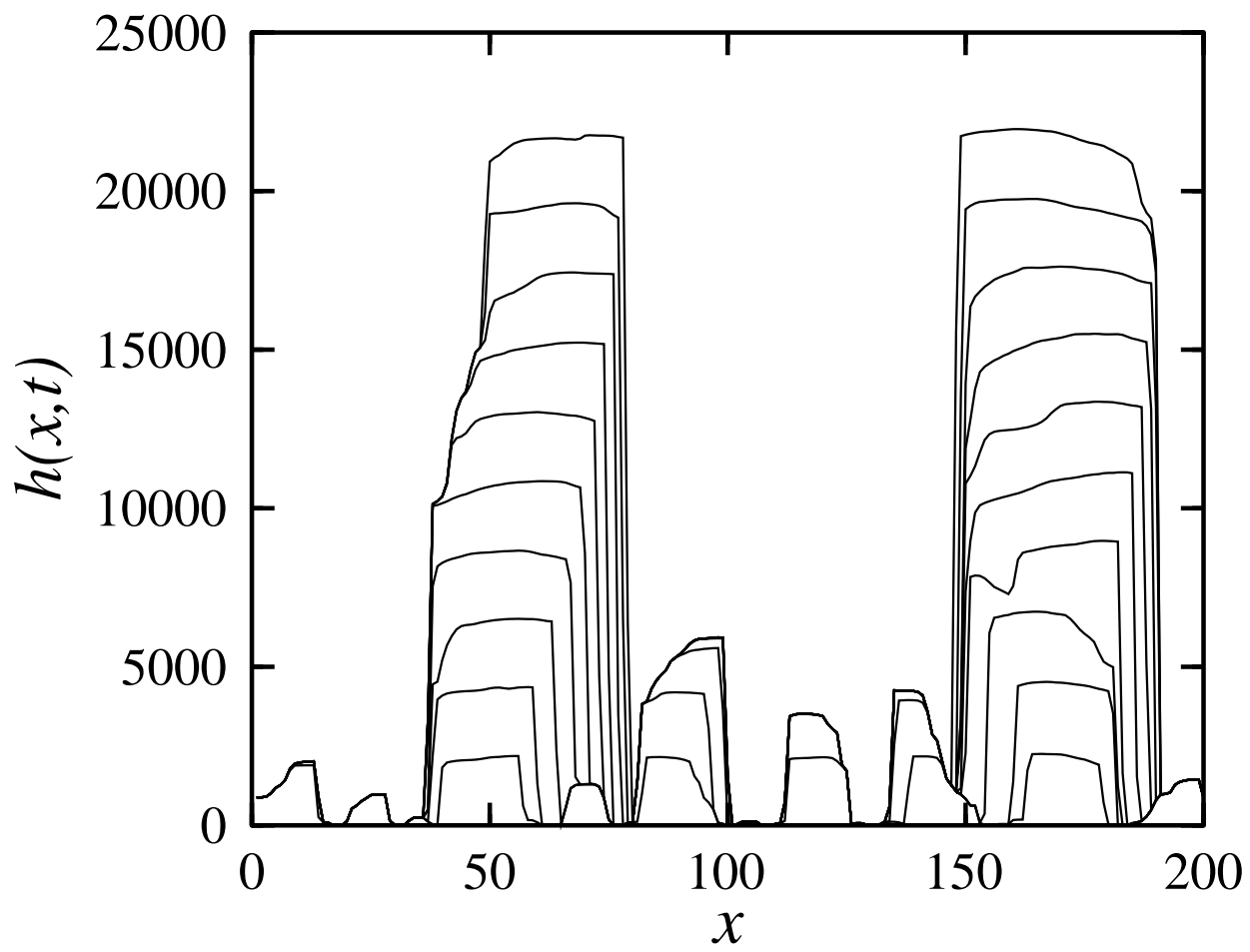


Fig. 4a (Heinonen et al.)

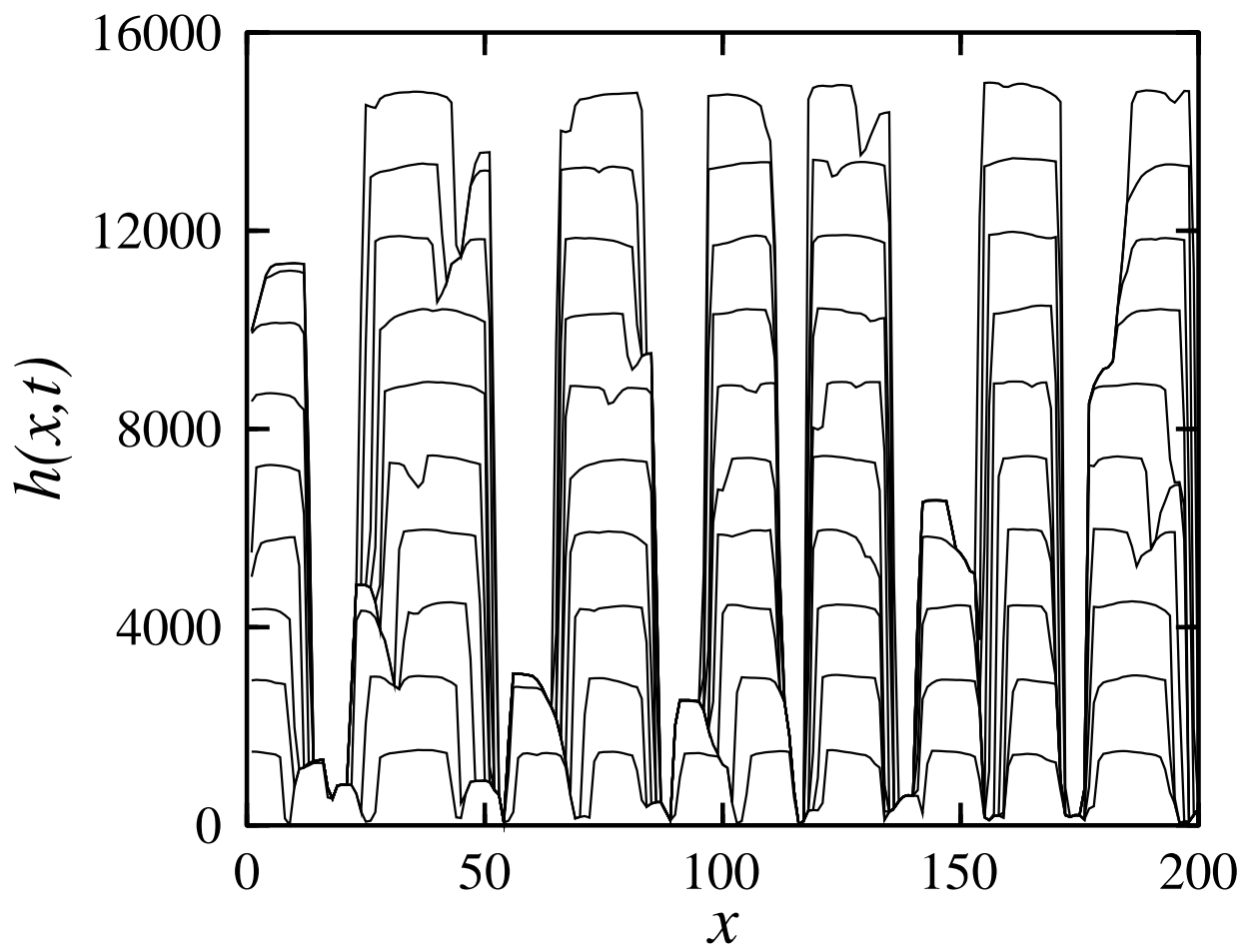


Fig. 4b (Heinonen et al.)

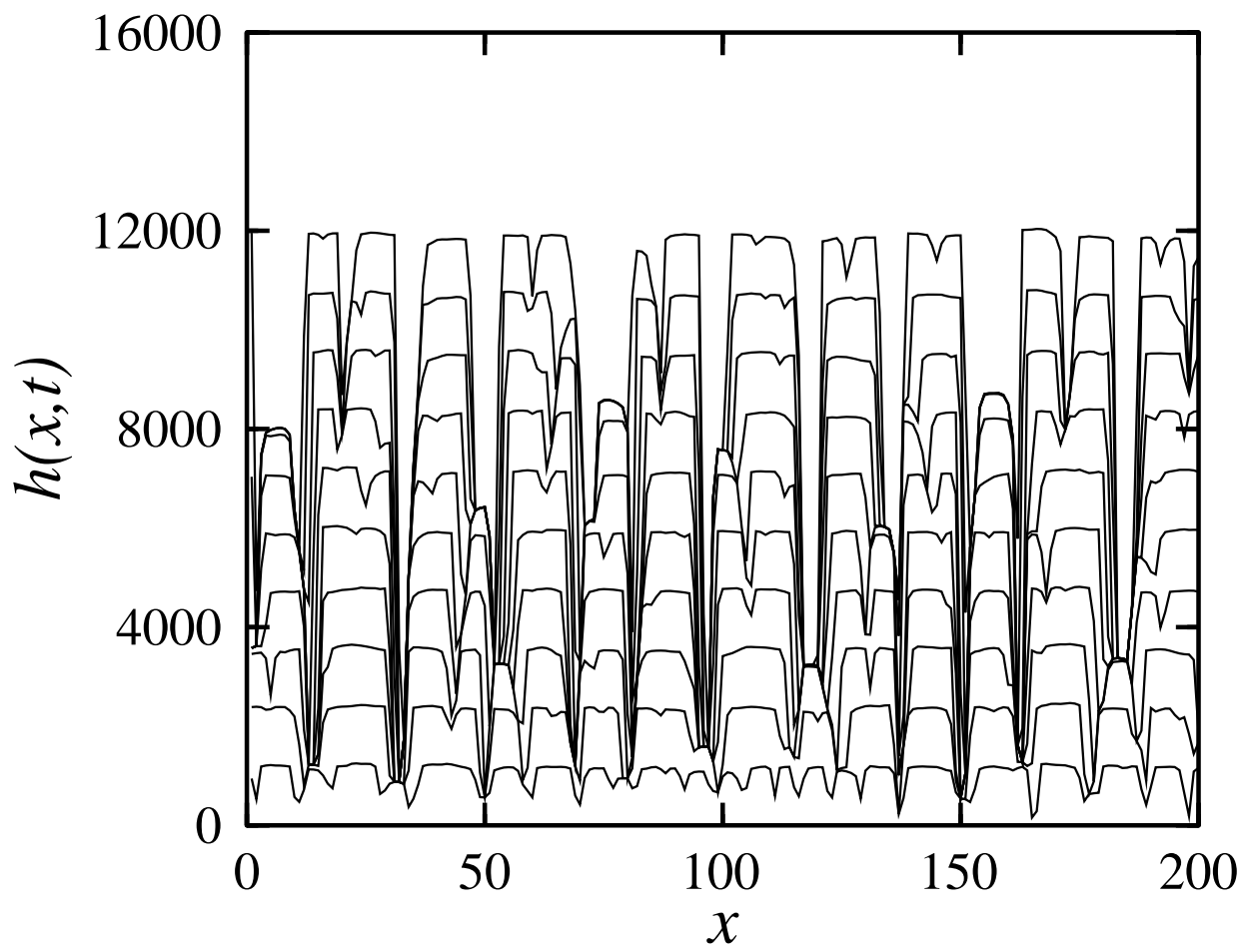


Fig. 4c (Heinonen et al.)

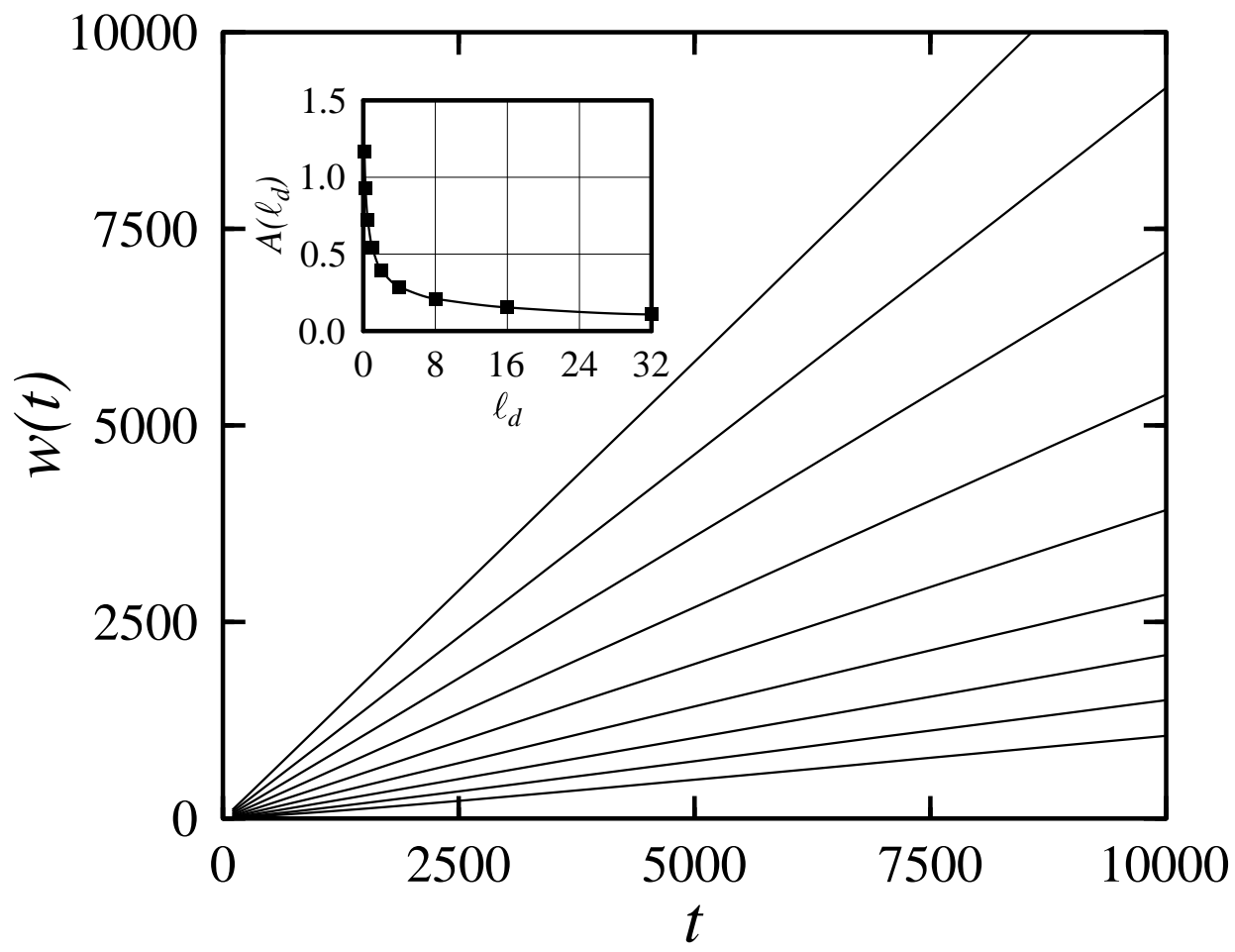


Fig. 5 (Heinonen et al.)

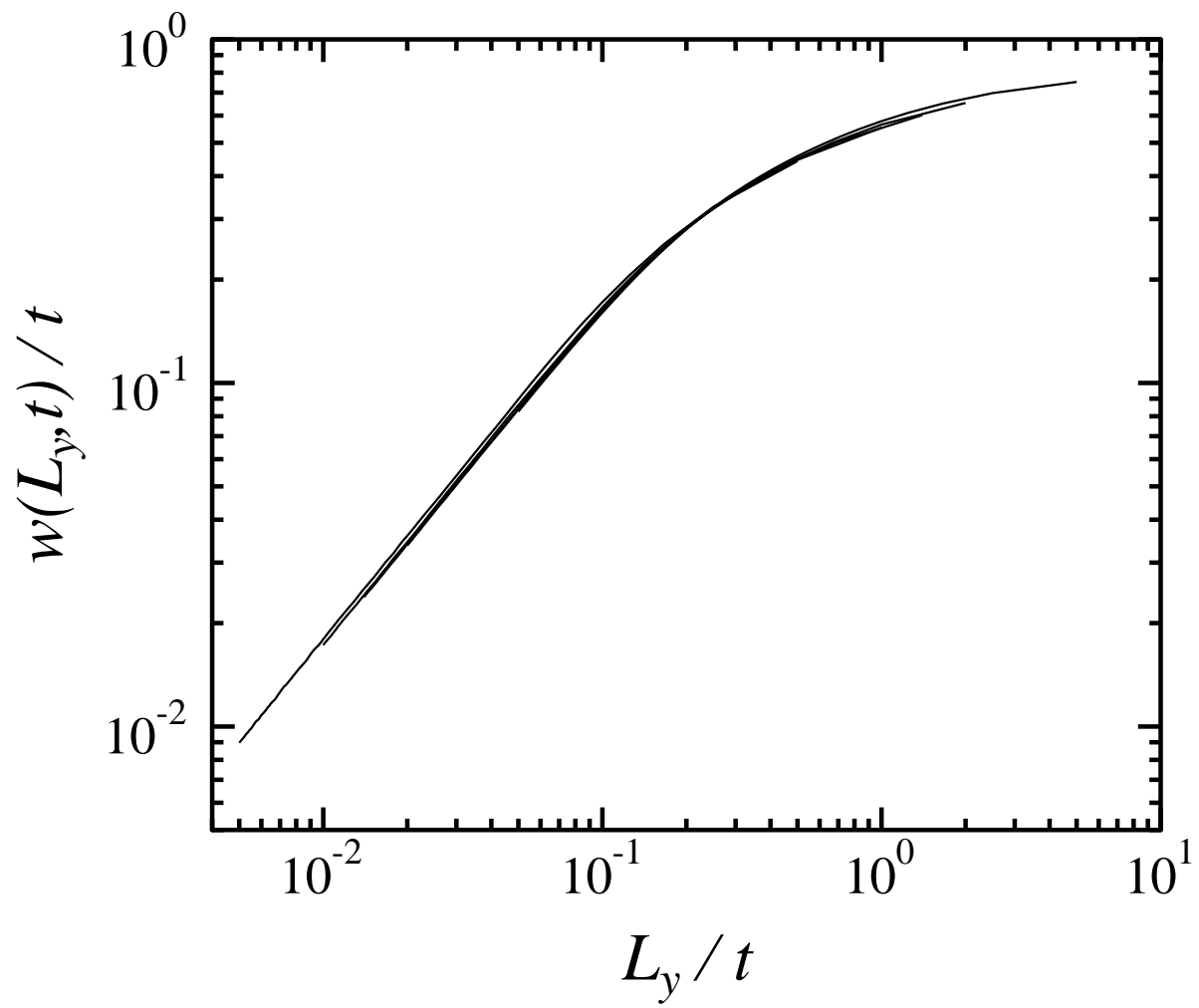


Fig. 6 (Heinonen et al.)

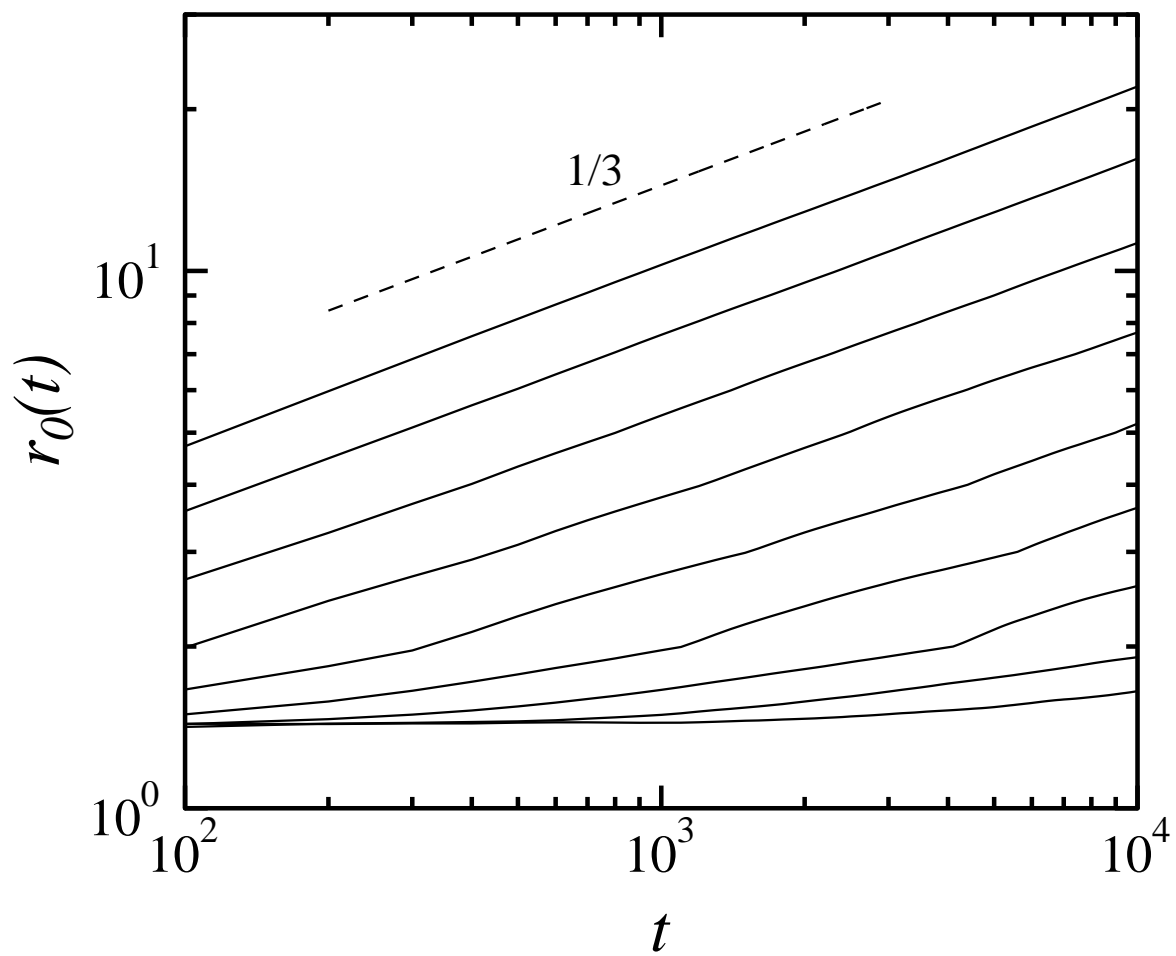


Fig. 7 (Heinonen et al.)

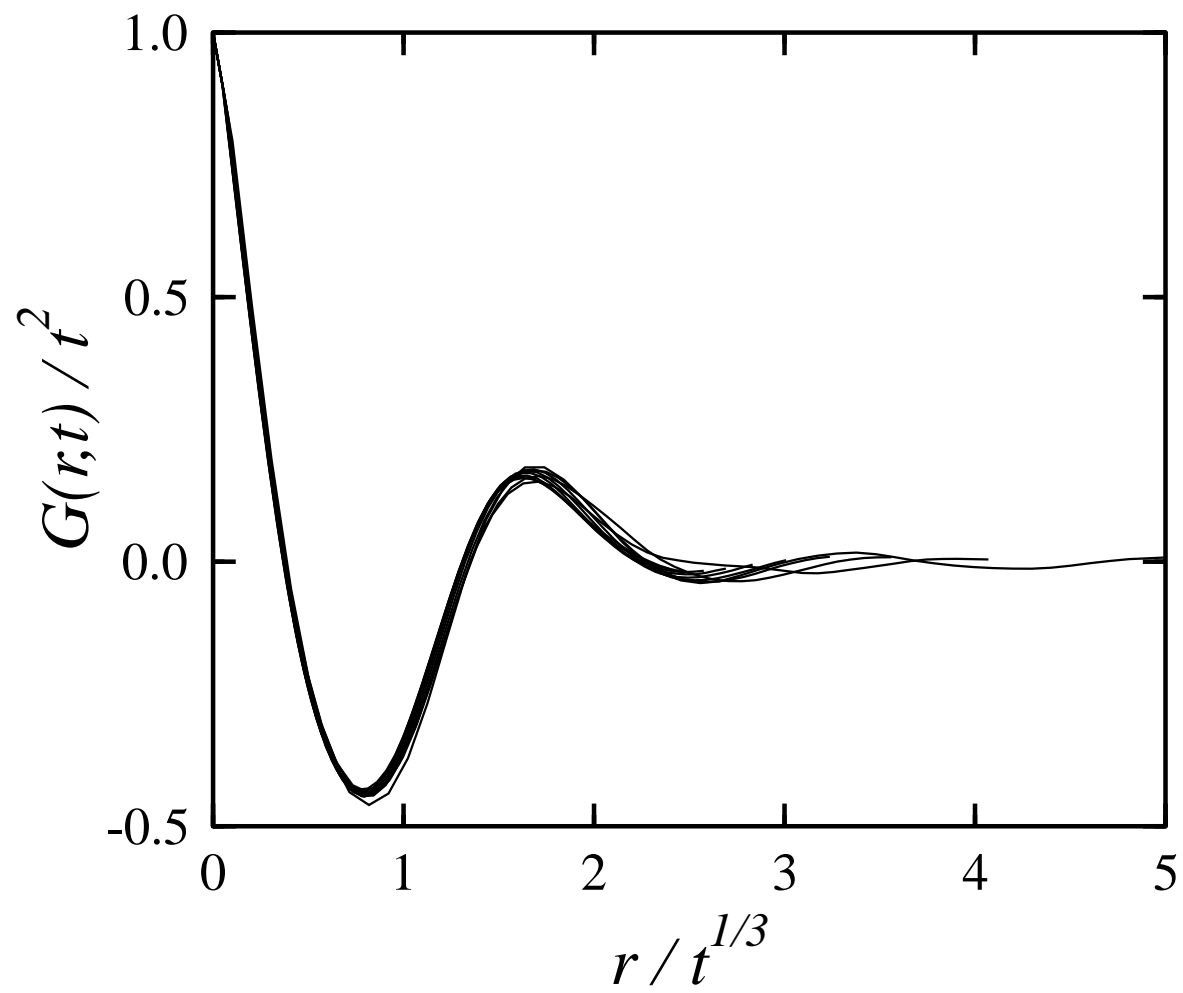


Fig. 8 (Heinonen et al.)

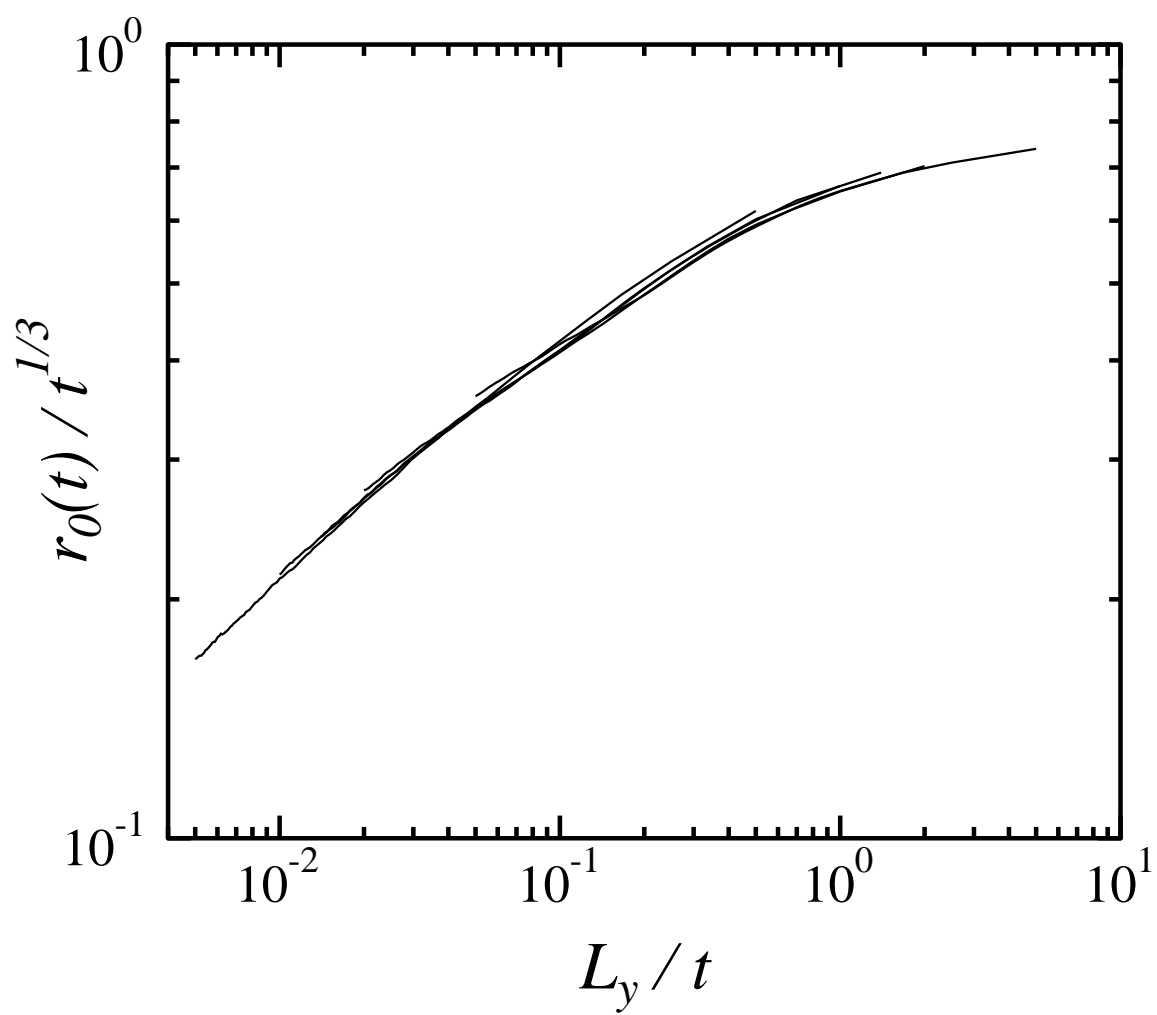


Fig. 9 (Heinonen et al.)

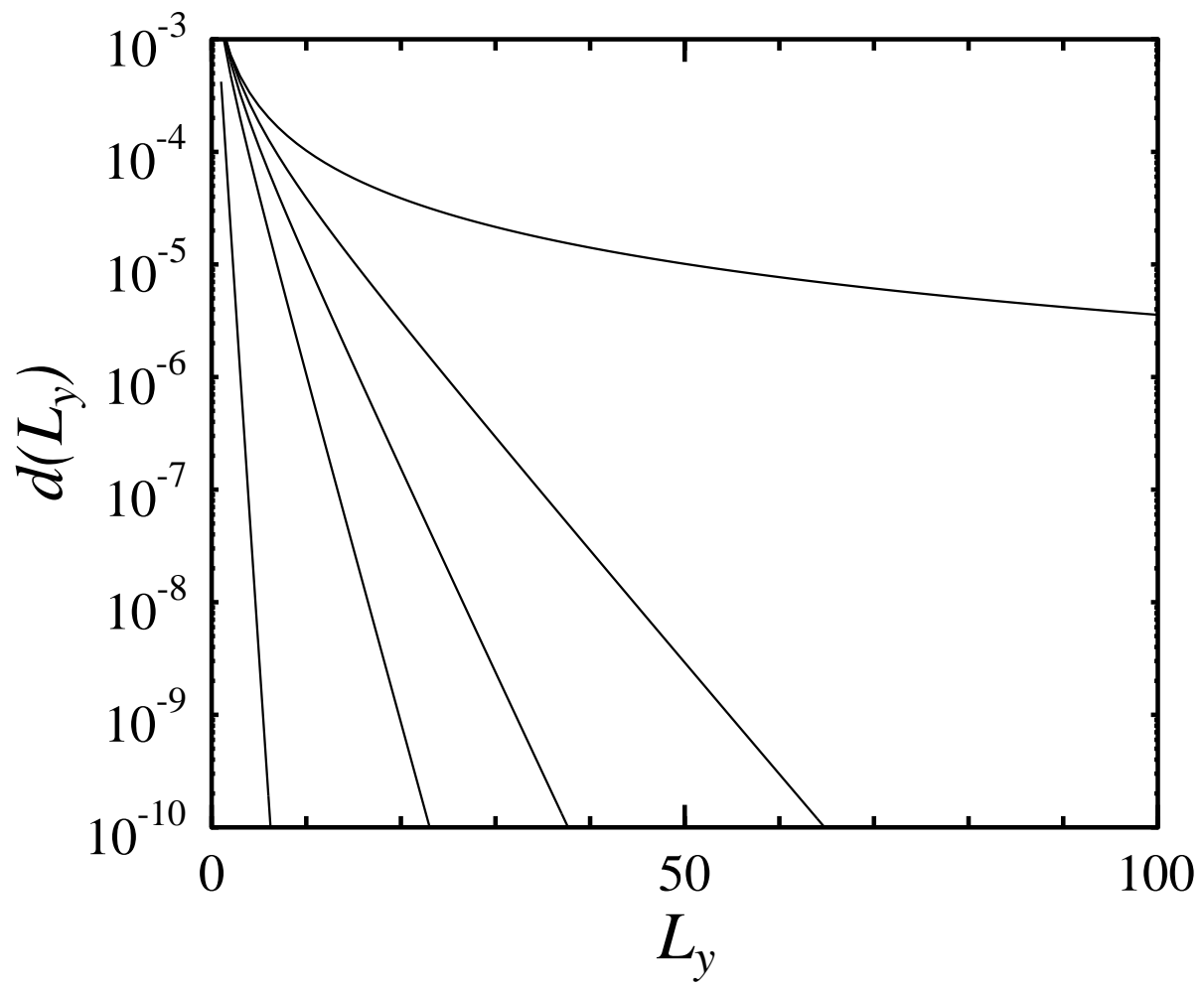


Fig. 10 (Heinonen et al.)