Thermal and Dynamical Properties of the Two-band Hubbard Model Compared with FeSi

Kentaro Urasaki[†] and Tetsuro Saso[‡]

Physics Department, Saitama University Urawa, Saitama 338-0825, Japan

(October 15, 2018)

We study the two-band Hubbard model introduced by Fu and Doniach as a model for FeSi which is suggested to be a Kondo insulator. Using the self-consistent second-order perturbation theory combined with the local approximation which becomes exact in the limit of infinite dimensions, we calculate the specific heat, the spin susceptibility and the dynamical conductivity and point out that the reduction of the energy gap due to correlation is not significant in contrast to the previous calculation. It is also demonstrated that the gap at low temperatures in the optical conductivity is filled up at a rather low temperature than the gap size, which is consistent with the experiment.

I. INTRODUCTION

For long time. FeSi has attracted interests of many researchers. At low temperatures, FeSi is a nonmagnetic semiconductor with a narrow band gap of about 700K, and becomes magnetic and metallic when the temperature rises. Jaccarino, et al. [1] reported an anomalous decrease of magnetic susceptibility at low temperatures, which could not be explained from conventional band theories, unless the vanishingly small band width was assumed. Moreover, it was found by experiments that there was no magnetic ordering at low temperatures. [2] Takahashi and Moriya [3] applied the spin-fluctuation theory to the nearly ferromagnetic semiconductor model, and explained the temperature variation of the specific heat and the susceptibility. Their idea of thermally induced local moment was confirmed later by the neutron scattering experiment. [4]

On the other hand, several materials with strongly correlated f-band were found to exhibit an energy gap and become insulators at low temperatures. They are called Kondo insulators and have been studied intensively. Typical examples are YbB_{12} , [5] $Ce_3Bi_4Pt_3$ [6] and many others. Aeppli and Fisk [7] suggested that FeSi may be viewed as a Kondo insulator in d-electron systems, a band insulator with moderate electron correlation. Schlesinger, et al. [8] measured the optical conductivity and found that the gap (~ 700 K) at low temperatures is filled up at a temperature (~ 250 K) lower than the gap size. Therefore, they concluded that FeSi could not be understood with simple band models without correlation effect. Low temperature properties were elucidated further, [9,10] and the importance of the correlation effects was underlined. [11]

The band calculation by Mattheis and Hamann [12] gave the indirect gap of about 0.11eV, which is slightly larger than the observed one. Fu, et al. [13] also calculated the indirect gap of about 0.1eV. The band width, however, was much larger than that assumed in the analysis of ref. [1].

Recent *ab initio* band calculation with spin-orbit inter-

action, [14,15] however, has given a rather small gap size (indirect gap ~ 0.02 -0.03eV, direct gap ~ 0.046 -0.08eV). It is well known that the local density approximation underestimates the gap of insulators, [16] and the precise estimate of the small gap size is a difficult task. Therefore, it seems reasonable to consider that the gap size obtained by the band calculations *are* of the order of the observed value and no large reduction of the gap due to correlation seems necessary.

Some of the low temperature properties were calculated from the band calculations [17], and the agreement with experiments were obtained. Temperature dependence of the optical conductivity was calculated from the band calculations also, [13,14] but the experimentally observed behavior [8] was not reproduced.

On the other hand, high-resolution photoemission measurement was done by Saitoh *et al.* [18] They estimated the self-energy of the d-electrons from the difference between the photoemission spectra and the previous band calculation, [12] and demonstrated a possible existence of the strong renormalization of the electronic states at low energies.

In the above band calculations, minimum gap is given by the indirect gap, but it is close to a direct gap, and the states near the Fermi level mainly consist of the d electrons. Based on these, Fu and Doniach [19] proposed a two-band Hubbard model. In a non-interacting case, it has a simple direct gap originating from a hybridization between the two bands, and the Coulomb repulsion was assumed to act only within each band. The interband Coulomb repulsion and the exchange interaction were simply neglected. Therefore, this is the simplest model for FeSi, but may keep essential features near the Fermi level. They studied many body effects using the perturbation theory with respect to the Coulomb interaction between d-electrons. But their calculations seem to include some errors in the treatment of the proper symmetry of the self-energies.

The purpose of the present paper is to investigate their model correctly and to study the effects of correlation on the electronic structures and the physical properties. The correlation effects are not included in the spin fluctuation theory [3] at low temperatures. We calculate the temperature dependence of the density of states, magnetic susceptibility, the specific heat and the dynamical conductivity using the self-consistent second order perturbation theory (SCSOPT) [20] together with the local approximation, which becomes exact in the limit of large spatial dimensions. [21] Our basic formulation is the same as the previous one [19], but the obtained results are much different. Our main conclusions are: (1) the gap is not much renormalized by the correlation, and (2) the strong temperature dependence of the density of states due to correlation results in the rapid collapse of the gap in the optical conductivity. Although the model used here is a simplified one, these results can explain the experiments semi-quantitatively. Similar calculations were performed on the periodic Anderson model, [22,23] and the rapid gap-filling was found. Comparison of the present results with these calculations are also of interest.

II. MODEL AND FORMULATION

The two-band Hubbard model introduced by Fu and Doniach [19] is written as

$$H = \sum_{ij\sigma} t_{ij} (c^{\dagger}_{i1\sigma} c_{j1\sigma} - c^{\dagger}_{2i\sigma} c_{2j\sigma}) + v \sum_{i\sigma} (c^{\dagger}_{i2\sigma} c_{i1\sigma} + c^{\dagger}_{i1\sigma} c_{i2\sigma}) + U \sum_{i\sigma} (n_{i1\uparrow} n_{i1\downarrow} + n_{i2\uparrow} n_{i2\downarrow}) - \frac{1}{2} g \mu_B h \sum_{ia} (n_{ia\uparrow} - n_{ia\downarrow}), \qquad (1)$$

where $c_{ia\sigma}^{\dagger}(c_{ia\sigma})$ creates (destroys) an electron on site *i* in band a = 1, 2 with spin σ . The opposite signs in the hopping terms of the two bands provide a simple direct gap when they are hybridized via *v*. The magnetic field is denoted by *h*. Green's functions in the k-space can be represented in the matrix form:

$$\mathbf{G}_{\sigma}(\mathbf{k},\omega) \equiv \begin{pmatrix} G_{11}^{\sigma}(\mathbf{k},\omega) & G_{12}^{\sigma}(\mathbf{k},\omega) \\ G_{21}^{\sigma}(\mathbf{k},\omega) & G_{22}^{\sigma}(\mathbf{k},\omega) \end{pmatrix}$$
$$= \begin{pmatrix} \omega - \varepsilon_{\mathbf{k}} - \Sigma_{11}^{\sigma}(\mathbf{k},\omega) & -v - \Sigma_{12}^{\sigma}(\mathbf{k},\omega) \\ -v - \Sigma_{12}^{\sigma}(\mathbf{k},\omega) & \omega + \varepsilon_{\mathbf{k}} - \Sigma_{22}^{\sigma}(\mathbf{k},\omega) \end{pmatrix}^{-1}.$$
(2)

where $\varepsilon_{\mathbf{k}}$ denotes the Fourier transformation of t_{ij} . We choose $t_{ii} = 0$.

To investigate the effects of electron correlation in this model, we adopt SCSOPT combined with the local approximation. [20] The self-energy consists of the first and the second order terms, $\Sigma_{ab}^{\sigma}(\omega) = \Sigma_{a}^{(1)\sigma} \delta_{ab} + \Sigma_{ab}^{(2)\sigma}(\omega)$, where $\Sigma_{a}^{(1)\sigma} = U(n_{a\uparrow} + n_{a\downarrow})/2 + U\sigma(n_{a\uparrow} - n_{a\downarrow})/2$, and $n_{a\sigma}$ denotes the number of electrons in band a with spin σ . We implicitly introduce d-level energy $E_d = -U/2$ to keep particle-hole symmetry. Then the first term $U(n_{a\uparrow} + n_{a\downarrow})/2$ in $\Sigma_a^{(1)\sigma}$ cancels with the E_d term. In the case of a finite magnetic field, we must calculate $n_{a\sigma}$ self-consistently.

In SCSOPT, $\Sigma_{ab}^{(2)\sigma}(\omega)$ is calculated as

$$\Sigma_{ab}^{(2)\sigma}(\omega) = U^2 \iiint_{-\infty}^{\infty} d\varepsilon_1 d\varepsilon_2 d\varepsilon_3 \rho_{ab}^{-\sigma}(\varepsilon_1) \rho_{ab}^{\sigma}(\varepsilon_2) \rho_{ab}^{-\sigma}(\varepsilon_3) \\ \times \frac{f(-\varepsilon_1)f(\varepsilon_2)f(\varepsilon_3) + f(\varepsilon_1)f(-\varepsilon_2)f(-\varepsilon_3)}{\omega + \varepsilon_1 - \varepsilon_2 - \varepsilon_3 + \mathrm{i}\delta}, \tag{3}$$

where

$$\rho_{ab}^{\sigma}(\omega) = -\frac{1}{\pi} \text{Im} G_{ab}^{\sigma}(\omega + i\delta)$$
(4)

and

$$G_{ab}^{\sigma}(\omega) = \frac{1}{N} \sum_{\mathbf{k}} G_{ab}^{\sigma}(\mathbf{k}, \omega).$$
 (5)

Here, N is the number of sites. These equations are converted into [20,19]

$$\Sigma_{ab}^{(2)\sigma}(\omega) = -\mathrm{i}U^2 \int_0^\infty d\tau e^{\mathrm{i}\omega\tau} \left[B_{ab}^{-\sigma}(-\tau) A_{ab}^{\sigma}(\tau) A_{ab}^{-\sigma}(\tau) + A_{ab}^{-\sigma}(-\tau) B_{ab}^{\sigma}(\tau) B_{ab}^{-\sigma}(\tau) \right], \tag{6}$$

where

$$\begin{split} A^{\sigma}_{ab}(\tau) &= \int_{-\infty}^{\infty} d\epsilon e^{-i\tau\varepsilon} \rho^{\sigma}_{ab}(\varepsilon) f(\varepsilon), \\ B^{\sigma}_{ab}(\tau) &= \int_{-\infty}^{\infty} d\epsilon e^{-i\tau\varepsilon} \rho^{\sigma}_{ab}(\varepsilon) f(-\varepsilon). \end{split}$$
(7)

The basic formulation mentioned above is the same as in ref. [19], but further analysis seems different from ours indicated below.

In the particle-hole symmetric case, each element of the Green's functions is calculated as follows:

$$G_{11}^{\sigma}(\omega) = G_{22}^{\sigma}(\omega) = \frac{\omega - \Sigma_{11}^{\sigma}(\omega)}{\zeta_{\sigma}(\omega)} F(\zeta_{\sigma}(\omega)), \qquad (8)$$

$$G_{12}^{\sigma}(\omega) = G_{21}^{\sigma}(\omega) = \frac{v + \Sigma_{12}^{\sigma}(\omega)}{\zeta_{\sigma}(\omega)} F(\zeta_{\sigma}(\omega)), \qquad (9)$$

$$\Sigma_{11}^{\sigma}(\omega) = \Sigma_{22}^{\sigma}(\omega) \quad \text{and} \quad \Sigma_{12}^{\sigma}(\omega) = \Sigma_{21}^{\sigma}(\omega), \quad (10)$$

where

$$F(\zeta_{\sigma}(\omega)) \equiv \frac{1}{N} \sum_{\mathbf{k}} \frac{1}{\zeta_{\sigma}(\omega) - \varepsilon_{\mathbf{k}}},$$

$$\zeta_{\sigma}(\omega) \equiv \sqrt{(\omega - \Sigma_{11}^{\sigma}(\omega))^2 - (v + \Sigma_{12}^{\sigma}(\omega))^2}.$$
 (11)

To carry out **k**-summation, we assume the semicircular shape of the density of states ($D(\varepsilon) = (2/\pi W)\sqrt{1-\varepsilon^2/W^2}$) for the unperturbed band without hybridization. Then we obtain

$$F(z) = \frac{2}{W^2} (z - \sqrt{z^2 - W^2}).$$
(12)

Though Fu and Doniach assumed the Gaussian form to the density of states, the difference in the shape of $D(\varepsilon)$ is not essential for the purpose of our calculation.

In the non-interacting case, the self-energy vanishes, so that we obtain the density of states as

$$\rho_{11}^{0}(\omega) = \rho_{22}^{0}(\omega)$$

$$= \frac{|\omega|}{\sqrt{\omega^{2} - v^{2}}} D(\sqrt{\omega^{2} - v^{2}})\theta(|\omega| - v),$$

$$\rho_{12}^{0}(\omega) = \rho_{21}^{0}(\omega)$$

$$= \frac{v \operatorname{sgn}(\omega)}{\sqrt{\omega^{2} - v^{2}}} D(\sqrt{\omega^{2} - v^{2}})\theta(|\omega| - v). \quad (13)$$

Note that $\rho_{12}^0(\omega)$ is an odd function.

III. CALCULATION OF PHYSICAL QUANTITIES

Starting from the equation of motion, [24] we obtain the following expression for the total energy per site:

$$\epsilon = \frac{1}{2} \sum_{\sigma} \int_{-\infty}^{\infty} d\omega f(\omega) \left[\omega \{ \rho_{11}^{\sigma}(\omega) + \rho_{22}^{\sigma}(\omega) \} + v \{ \rho_{12}^{\sigma}(\omega) + \rho_{21}^{\sigma}(\omega) \} + \frac{1}{N} \sum_{\mathbf{k}} \left\{ \varepsilon_{\mathbf{k}} \rho_{11}^{\sigma}(\mathbf{k}, \omega) + (-\varepsilon_{\mathbf{k}}) \rho_{22}^{\sigma}(\mathbf{k}, \omega) \} \right], \qquad (14)$$

where

$$\rho_{ab}^{\sigma}(\mathbf{k},\omega) = -\frac{1}{\pi} \text{Im} G_{ab}^{\sigma}(\mathbf{k},\omega+i\delta).$$
(15)

For U = 0, the above equation reduces to the trivial form,

$$\epsilon_0 = \sum_{\sigma} \int_{-\infty}^{\infty} d\omega f(\omega) \omega \left[\rho_{11}^{\sigma}(\omega) + \rho_{22}^{\sigma}(\omega) \right].$$
(16)

The **k**-sums in the brackets in eq.(14) are calculated as follows:

$$\frac{1}{N}\sum_{\mathbf{k}}\varepsilon_{\mathbf{k}}G_{11}^{\sigma}(\mathbf{k},\omega) = \frac{1}{N}\sum_{\mathbf{k}}(-\varepsilon_{\mathbf{k}})G_{22}^{\sigma}(\mathbf{k},\omega)$$
$$= -1 + \zeta_{\sigma}(\omega)F(\zeta_{\sigma}(\omega)).$$
(17)

The specific heat is given by

$$C_{\rm V} = \left(\frac{\partial \epsilon}{\partial T}\right)_{\rm V}.\tag{18}$$

This differentiation is carried out numerically.

The magnetic moment per site is given by

$$m(T,h) = \frac{g\mu_B}{2} \int_{-\infty}^{\infty} d\omega f(\omega) \left[\rho_{11}^{\uparrow}(\omega) - \rho_{11}^{\downarrow}(\omega) + \rho_{22}^{\uparrow}(\omega) - \rho_{22}^{\downarrow}(\omega) \right].$$
(19)

The magnetic susceptibility is calculated by $\chi(T) = m(T, h)/h$ at sufficiently small h. Furthermore, using the fact that the vertex correction in the dynamical conductivity drops out in $d = \infty$ theory, [21] we also obtain the expression for the dynamical conductivity in Fu-Doniach model as

$$\operatorname{Re}\sigma(\omega,T) = 2\pi \sum_{\sigma} \int_{-\infty}^{\infty} d\varepsilon d\nu D(\varepsilon) \frac{f(\nu) - f(\nu+\omega)}{\omega} \times [\rho_{11}^{\sigma}(\varepsilon,\nu)\rho_{11}^{\sigma}(\varepsilon,\nu+\omega) - \rho_{12}^{\sigma}(\varepsilon,\nu)\rho_{12}^{\sigma}(\varepsilon,\nu+\omega)], \quad (20)$$

where

$$\rho_{ab}^{\sigma}(\varepsilon,\omega) = \frac{1}{N} \sum_{\mathbf{k}} \delta(\varepsilon_{\mathbf{k}} - \varepsilon) \rho_{ab}^{\sigma}(\mathbf{k},\omega).$$
(21)

For U = 0, h = 0 this equation becomes

$$\pi \rho_{11}(\omega/2) \frac{v^2}{(\omega/2)^3} (1 - 2f(\omega/2)) + 4\pi \delta(\omega) \int_{-\infty}^{\infty} d\nu D(\sqrt{\nu^2 - v^2}) \sqrt{\nu^2 - v^2} \frac{-f'(\nu)}{|\nu|}.$$
 (22)

The first and second terms describe the interband and intraband (Drude) contributions, respectively.

IV. RESULTS

We take the unit of energy as W = 1 and choose v = 0.125, which yields the gap of 2v = 0.25 for U = 0.

In Figs. 1(a) and 1(b), we show the self-energies. Though the diagonal parts have rather similar shapes to those of the single-band Hubbard model, the off-diagonal parts have the opposite parity compared to the diagonal one. This can be understood from the odd parity of $\rho_{12}^0(\omega)$ in eq.(13), since $\text{Im}\Sigma_{ab}^{\sigma}$ has the same parity as $\rho_{ab}(\omega)$ (see eq.(3)). In ref. [19], both $\text{Im}\Sigma_{11}$ and $\text{Im}\Sigma_{12}$ are treated as even functions, which implies that both $\text{Re}\Sigma_{11}$ and $\text{Re}\Sigma_{12}$ have odd parity and vanish at $\varepsilon = 0$ in their calculation. In our proper treatment, $\text{Re}\Sigma_{12}$ is an even function and has a positive value at low energies and is added to the mixing v in G_{ab} , so that the reduction of the gap due to the renormalization factor $z = (1 - \partial \Sigma_{aa}(\omega)/\partial \omega|_{\omega=0})^{-1}$ is almost compensated by this increase of the effective mixing (see below).

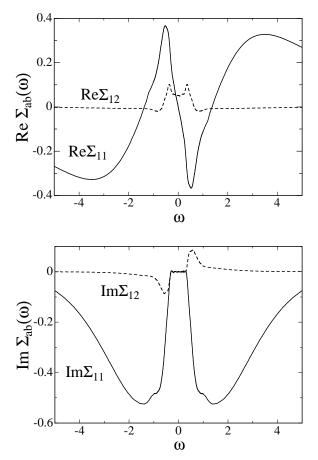
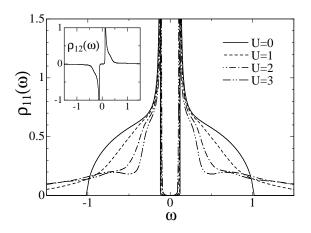


FIG. 1. The real and imaginary parts of the self-energies $\Sigma_{ab}(\omega)$ are shown for U = 2, v = 0.125 and T = 0. The full and the broken lines indicate the diagonal (Σ_{11}) and the off-diagonal (Σ_{12}) parts, respectively.



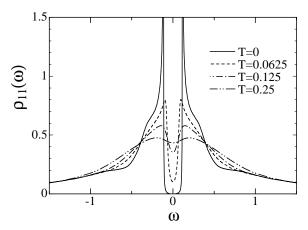


FIG. 2. (a) The quasi-particle density of states $\rho_{11}(\omega)$ at T = 0 is shown for U = 0, 1, 2 and 3. The insert indicates $\rho_{12}(\omega)$ for T = 0 and U = 2. (b) $\rho_{11}(\omega)$ for U = 2 at various temperatures are shown.

In Fig. 2(a) and 2(b), the quasi-particle density of states obtained with the above self-energies are shown. In the present model, the density of states for U = 0 has a gap of width 2v that has sharp edges and diverges at $|\omega| = v$. So we take δ finite ($\delta = 10^{-4}$ except in $\sigma(\omega)$) in $\omega + i\delta$ in order to make numerical calculation easy. It is seen in Fig.2(a) that the gap size is not significantly reduced when U increases. The reason is mentioned above. This result is in strong contrast with the periodic Anderson model, in which the gap is strongly reduced by the Coulomb repulsion between f-electrons. [22,25]

We have also investigated a variation of the present model, where the band energies $\varepsilon_{\mathbf{k}}$ and $-\varepsilon_{\mathbf{k}}$ in the band 1 and 2 are replaced with $\varepsilon_{\mathbf{k}}$ and $-b\varepsilon_{\mathbf{k}}$, respectively, and the Coulomb repulsion U in band 1 is replaced with bU. If we set b = 0, the band 2 becomes dispersionless and the band b becomes free, so we obtain the periodic Anderson model, in which the gap is known to be reduced due to the correlation. We confirmed that the gap is continuously reduced when we change from b = 1 to 0.

The density of states varies with temperature when U is finite. In Fig.2(b), we show the density of states for U = 2 at various temperatures. The gap is almost filled up at the temperature of the order of the gap. It is filled up faster for larger U.

Figure 3 shows the temperature dependence of the electronic specific heat per site. The peak in the U = 0 curve splits into lower and higher temperature regions due to correlation effect at finite U. This tendency becomes less remarkable if we use the density of states at T = 0 to calculate $C_V(T)$ at finite temperatures. It indicates the importance of the temperature dependence of the density of states itself in the calculation of the physical quantities.

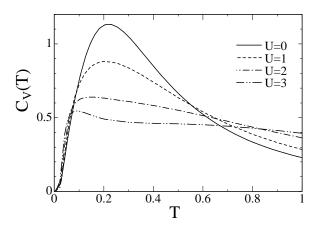


FIG. 3. Temperature dependence of the specific heat is displayed for U = 0, 1, 2 and 3.

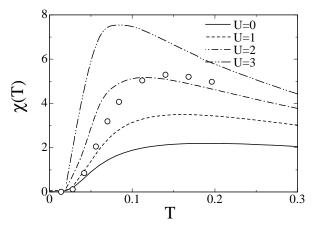


FIG. 4. Temperature dependence of the spin susceptibility in unit of $(g\mu_B)^2/W$ is displayed for U = 0, 1, 2 and 3. The circles indicate the experimental result[1] (see the text in V).

The temperature dependence of the spin susceptibility per site for different magnitude of U are displayed in Fig. 4. As U increases, $\chi(T)$ is largely enhanced in the intermediate temperature region, and the peak positions shift to lower temperatures, similar to the specific heat.

In Fig. 5, the dynamical conductivity for U = 2 at various temperatures is shown. At T = 0, $\sigma(\omega)$ has a gap of about 0.23, although the gap edge is rounded due to the finite $\delta = 2 \times 10^{-3}$. The sharp peak at the gap edge reflects the peaks in the density of states. $\sigma(\omega)$ varies with temperature faster than the density of states because it consists of the convolution of the two spectral functions and the Fermi distribution function. As a result, the gap is filled up almost completely at the temperature which is about a third of the gap size. If we take a smaller value of U, e.g. U = 1, the gap is filled up more slowly, at a temperature which is a half of the gap.

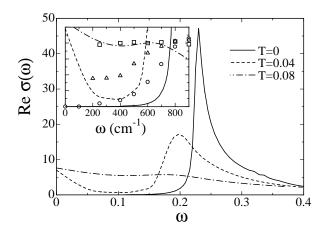


FIG. 5. The dynamical conductivity for U = 2 is shown for T=0, 0.04 and 0.08. The insert shows the comparison of the calculation with the experiments at T=20K(circles), 150K(triangles) and 250K(squares).[8]

V. DISCUSSIONS

Although the model used in the present study is oversimplified as a model for FeSi, we try to compare the obtained results with the experiments. The gap size of FeSi is estimated from the activation energy of the magnetic susceptibility and the resistivity. Both yield the gap size of about 650-700K. [8] In the measurement of $\sigma(\omega)$ at T = 20K, there is a threshold at about 500cm⁻¹ ~ 700K. [8] Therefore, we first take 700K as the gap at T = 0.

If we regard the gap size 0.23 for U = 2 in $\sigma(\omega)$ to be corresponding to the gap of 700K, the peak position in $\chi(T)$ ($T \sim 0.11$) corresponds to about 340K, which is too low compared the experiment (500K [1]). If we take U = 1 with the gap ~ 0.24 in $\sigma(\omega)$, the peak position in $\chi(T)$ becomes $\sim 0.11 \sim 470$ K, which is closer to the observed one. Recent experiment at a lower temperature (T = 4K), [26] however, reported a little larger gap size ~ 570 cm⁻¹ ~ 820 K. Use of this value results in the peak position of $\chi(T)$ with U = 2 at 400K, which is not much different from the experiment (see the circles in Fig.4). The absolute value is fitted by adjusting the value of the effective g-factor (g = 2.53), which represents the effects of the multi-band and the electron number in the real system.

As we have shown in the previous section, the density of states in Kondo insulators depend on temperature. As a result, the activation energy analysis from $\chi(T)$ or resistivity may underestimate the gap size at T = 0. We therefore conclude that U = 2 is more appropriate to fit both $\sigma(\omega, T)$ and $\chi(T)$ within the present model, although refinement of the model and the calculation method is definitely needed.

There is a large ambiguity in the experimental determination of the electronic part of the specific heat, [1] so that we did not compare the peak position of $C_{\rm V}(T)$ with experiments.

In the present paper, we carefully investigated the twoband Hubbard model proposed by Fu and Doniach as a simplest model for FeSi. The electron correlation was taken into account by use of the self-consistent secondorder perturbation theory. We calculated the temperature dependence of spin susceptibility, electronic specific heat and the dynamical conductivity. The observed temperature dependence of $\chi(T)$ and $\sigma(\omega, T)$ were semiquantitatively explained by the present model if we fit the optical gap size to the recent experimental one and choose U/W = 2. However, $\sigma(\omega)$ in the present calculation has a sharp peak at the gap edge, which is not observed in experiments. This peak originates from the large peaks in the density of states, and would be suppressed if we use the density of states obtained from band calculations [12]- [15], or if we introduce disorder [23]. Secondly, the filling up of the gap of the measured $\sigma(\omega)$ with increasing temperature does not seem to be compensated by the sufficient decrease in the region right above the gap. A possible solution for the case of the periodic Anderson model was discussed in [23]. Thirdly, the observed $\sigma(\omega)$ has a large tail in the high frequency region, irrespective of temperature. To consider these features correctly, one needs to start from a more realistic energy band model. We like to perform such calculations in our next studies.

ACKNOWLEDGEMENTS

One of the authors (T.S.) thanks to Professor H. Yamada for informing them the paper on recent band calculation [15].

- [9] M. B. Hunt, M. A. Chernikov, E. Felder, H. R. Ott, Z. Fisk and P. Canfield, Phys. Rev. B 50, 14933 (1994).
- [10] S. Paschen, E. Felder, M. A. Chernikov, L. Degiorgi, H. Schwer, H. R. Ott, D. P. Young, J. L. Sarrao and Z. Fisk, Phys. Rev. B 56, 12916 (1997).
- [11] D. Mandrus, J. L. Sarrao, A. Migliori, J. D. Thompson and Z. Fisk, Phys. Rev. B 51, 4763 (1995).
- [12] L. F. Mattheiss and D. R. Hamann, Phys. Rev. B 47, 13114 (1993).
- [13] C. Fu, M. P. C. M. Krijn and S. Doniach, Phys. Rev. B 49, 2219 (1994).
- [14] H. Ohta, S. Kimura, E. Kulatov, S. V. Halilov, T. Namba, M. Motokawa, M. Sato and K. Nagasawa, J. Phys. Soc. Jpn. 63, 4206 (1994).
- [15] E. Kulatov and H. Ohta, J. Phys. Soc. Jpn. 66, 2386 (1997).
- [16] P. Fulde, Electron Correlations in Molecules and Solids (Springer Verlag, 1991).
- [17] T. Jarlborg, Phys. Rev. B **51**, 11106 (1995).
- [18] T. Saitoh, A. Sekiyama, T. Mizokawa, A. Fujimori, K. Ito, H. Nakayama and M. Shiga, Solid State Commun. 95, 307 (1995).
- [19] C. Fu and S. Doniach, Phys. Rev. B 51, 17439 (1995).
- [20] E. Müller-Hartmann, Z. Phys. **76**, 211 (1989).
- [21] A. Georges, G. Kotliar, W. Krauth and M. J. Rozenberg, Rev. Mod. Phys. 68, 13 (1996).
- [22] T. Mutou and D. Hirashima, J. Phys. Soc. Jpn. 63, 4475 (1994).
- [23] M. J. Rozenberg, G. Kotliar and H. Kajueter, Phys. Rev. B 54, 8452 (1996).
- [24] A. L. Fetter and J. D. Walecka, Quantum Theory of Many-Particle Systems (McGraw Hill, 1971).
- [25] T. Saso, J. Phys. Soc. Jpn. 66, 1171 (1997).
- [26] A. Damascelli, K. Schulte, D. van der Marel, M. Fäth and A. A. Menovsky, Physica B 230-232, 787 (1997).

- [†] E-mail: kentaro@th.phy.saitama-u.ac.jp.
- [‡] E-mail: saso@phy.saitama-u.ac.jp.
- V. Jaccarino, J. H. Wernick, L. R. Walker and S. Arajs, Phy. Rev. 160, 476 (1967).
- [2] H. Watanabe, H. Yamamoto and K. Ito, J. Phys. Soc. Jpn. 18, 995 (1963).
- [3] Y. Takahashi and T. Moriya, J. Phys. Soc. Jpn. 46, 1451 (1979);
 Y. Takahashi: J. Phys. Cond. Matter 9, 2593 (1997).
- [4] G. Shirane, J. E. Fisher, Y. Endoh and K. Tajima, Phys. Rev. Lett. **59**, 351 (1987); K. Tajima, Y. Endoh, J. E. Fisher and G. Shirane, Phys. Rev. B **38**, 6954. (1988).
- [5] M. Kasaya, J. Mag. Magn. Mater. 47 & 48, 429 (1985).
- [6] M. F. Hundley, P. C. Canfield, J. D. Thompson, Z. Fisk and J. M. Laurence, Phys. Rev. B 42, 4862 (1990).
- [7] G. Aeppli and Z. Fisk, Comments Condens. Matter Phys. 16, 155 (1992).
- [8] Z. Schlesinger, Z. Fisk, Hai-Tao Zhang, M. B. Maple, J. F. DiTusa and G. Aeppli, Phys. Rev. Lett. 71, 1748 (1993).