Why polymer chains in a melt are not random walks

J. P. WITTMER¹ * P. BECKRICH¹, A. JOHNER¹, A. N. SEMENOV¹, S. P. OBUKHOV^{1,2}, H. MEYER¹ and

Institut Charles Sadron, 6 Rue Boussingault, 67083 Strasbourg Cedex, France Department of Physics, University of Florida, Gainesville FL 32611, USA

PACS 61.25.Hq – Macromolecular and polymer solutions; polymer melts; swelling

Abstract. - A cornerstone of modern polymer physics is the 'Flory ideality hypothesis' which states that a chain in a polymer melt adopts 'ideal' random-walk-like conformations. Here we revisit theoretically and numerically this pivotal assumption and demonstrate that there are noticeable deviations from ideality. The deviations come from the interplay of chain connectivity and the incompressibility of the melt, leading to an effective repulsion between chain segments of all sizes s. The amplitude of this repulsion increases with decreasing s where chain segments become more and more swollen. We illustrate this swelling by an analysis of the form factor F(q), i.e. the scattered intensity at wavevector q resulting from intramolecular interferences of a chain. A 'Kratky plot' of $q^2 F(q)$ vs. q does not exhibit the plateau for intermediate wavevectors characteristic of ideal chains. One rather finds a conspicuous depression of the plateau, $\delta(F^{-1}(q)) = |q|^3/32\rho$, which increases with q and only depends on the monomer density ρ .

J. P. WITTMER¹ * P. BECKRICH¹, A. JOHNER¹, A. J. BASCHNAGEL¹ ¹ Institut Charles Sadron, 6 Rue Boussingault, 67083 Strate ² Department of Physics, University of Florida, Gainesville PACS 61.25.Hq – Macromolecular and polymer soluting PACS 61.25.Hq – Macromolecular and polymer soluting PACS 61.0.Ak – Renormalization-group, fractal PACS 05.10.Ln – Monte Carlo methods **Abstract.** - A cornerstone of modern polymer physistates that a chain in a polymer melt adopts 'ideal' revisit theoretically and numerically this pivotal assus ticeable deviations from ideality. The deviations come the incompressibility of the melt, leading to an effect sizes s. The amplitude of this repulsion increases with more and more swollen. We illustrate this swelling I the scattered intensity at wavevector q resulting from 'Kratky plot' of $q^2F(q)$ vs. q does not exhibit the plate tic of ideal chains. One rather finds a conspicuous depu-which increases with q and only depends on the mone which increases with q and only depends on the mone ally start from the 'Flory ideality hypothesis' [1]. The hypothesis states that polymer conformations correspond to those of 'ideal' random walks on length scales much larger than the monomer diameter [1–3]. The commonly accepted justification is that *intra*chain and *inter*chain excluded volume forces compensate each other in dense systems [2, 3]. This compensation has several important Ξ excluded volume forces compensate each other in dense systems [2,3]. This compensation has several important consequences. For instance, the radius of gyration R(s) of chain segments of curvilinear length $s \leq N$ scales as $\sim R^2(s) = a^2 s$, where N denotes the number of monomers \rightarrow per chain and *a* the statistical segment length of the chain. This result holds provided s is sufficiently large for all \sim local correlations to be neglected. For s = N, it im-Eplies that the radius of gyration of the total chain obeys $R_{\rm g} = R(s = N) = a\sqrt{N}$ [3]. A further consequence of chain ideality is that the intrachain scattering function, the 'form factor' F(q), is given by the Debye formula, $F^{(0)}(q) = 2N \left(\exp(-(qR_{\rm g})^2) - 1 + (qR_{\rm g})^2 \right) / (qR_{\rm g})^4$ [3]. For intermediate wavevectors, $1/R_{\rm g} \ll q \ll 1/a$, $F^{(0)}(q)$ reduces to the power law $F^{(0)}(q) \approx 2/(qa)^2$. Due to this power-law behavior, we refer to the latter q-regime as 'scale-free regime' in the following.

Neutron scattering experiments have been extensively used to test Flory's hypothesis [4]. This technique allows one to extract F(q) from the total scattered intensity of a mixture of deuterated and hydrogenated polymers. One

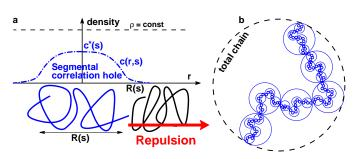


Fig. 1: Role of incompressibility and chain connectivity in dense polymer solutions. (a) Sketch of the segmental correlation hole of a marked chain segment of curvilinear length s. Density fluctuations of chain segments are correlated, since the total density (dashed line) cannot fluctuate in dense polymer solutions. (b) Self-similar pattern of nested segmental correlation holes aligned along the backbone of a reference chain. The large dashed circle represents the classical correlation hole of the total chain (s = N) [2]. Here we argue that incompressibility and chain connectivity lead to a repulsion of the segmental correlation holes, which increases with decreasing s. The ensuing swelling of chain segments manifests itself by deviations of the form factor from Debye's formula.

usually plots $q^2 F(q)$ versus q ('Kratky plot') to reveal the existence of a 'Kratky plateau' in the scale-free regime. In applications, however, the Kratky plateau appears to be elusive [4]. Possible causes for deviations are effects of chain stiffness and finite chain thickness. In special cases, the scattering signals from chain stiffness and thickness may compensate one another, leading fortuitously to an

^{*}E-mail: jwittmer@ics.u-strasbg.fr

extended Kratky plateau [5,6]. Apparently, 'Kratky plots have to be interpreted with care' [4].

It is generally believed that if all possible obscuring factors are avoided and 'thin' flexible polymers are examined, no deviations from the Kratky plateau should occur. Here we show that this is not true because long-range correlations along the chain backbone are induced by repulsive interactions of chain segments in dense polymer systems [7,8]. This effect is related to the well-known correlation hole [2]. For chain segments of length $1 \ll s < N$, the correlation hole leads to non-Gaussian deviations of the form factor. Our key claim is that for asymptotically long chains $(N \to \infty)$ the deviations are given in the scale-free regime by

$$\delta\left(\frac{1}{F(q)}\right) \equiv \frac{1}{F(q)} - \frac{1}{F^{(0)}(q)} = \frac{1}{32} \frac{|q|^3}{\rho} \tag{1}$$

with ρ being the monomer number density. In the following, we first outline the theory (sketched in fig. 1) and provide a scaling argument for eq. (1). Computer simulations of two well-studied coarse-grained polymer models, both described in detail in Ref. [9], are then utilized to carry out a critical test of our predictions (figs. 2, 3 and 4).

The general physical idea of our theory and the longrange intrachain correlations it predicts is related to the 'segmental correlation hole' of a chain segment of length sin d dimensions (fig. 1). Polymer melts are essentially incompressible (on length scales large compared to the monomer diameter), and the density ρ of all monomers does not fluctuate. On the other hand, composition fluctuations of marked chains or subchains may occur, subject to the constraint of constant density. Figure 1 shows a marked chain segment of curvilinear length s within a much larger chain of length $N \gg s$. The monomer density distribution c(r, s) of the segment (dash-dotted line) becomes $c^* = c(r \approx 0, s) \approx s/R(s)^d$ close to the center of mass (r = 0) and decays rapidly at distances of order R(s). Since composition fluctuations are coupled by the density constraint, a second chain segment (of the same or another chain) feels an *entropic* penalty $U^*(s) \approx c^*(s)/\rho$ when both correlation holes approach each other [7]. (The scaling of $U^*(s)$ is demonstrated below, fig. 2.) This repulsion when considered between two half-segments swells the segment. In d = 3, the effect is weak, $U^*(s) \equiv s/\rho R(s)^3 \sim 1/\sqrt{s}$, and a standard perturbation calculation can be performed [3, 10]. This calculation considers quantities which are defined such that they vanish if the perturbation potential U^* is switched off, and are then shown to depend, in leading order, linearly on U^* (which may be directly checked numerically). For instance, one finds that [8]

$$1 - \frac{R^2(s)}{a^2 s} \approx U^*(s) \tag{2}$$

describes the swelling of chain segments in real space. Note that a is the renormalized statistical segment char-

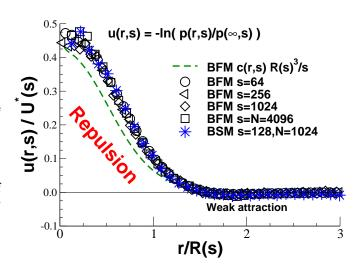


Fig. 2: Pair-distribution function p(r, s) of the centers of mass of chain segments of length s. Data for different chain and segment lengths are successfully scaled by plotting $u(r, s)/U^*(s)$ as a function of r/R(s) with $U^*(s) \equiv s/\rho R(s)^3$. The figure compares different s for BFM chains of length N = 4096 and one BSM data set for N = 1024 (stars). The function is positive for small r/R(s) where segments repel each other. It is weakly attractive for larger distances. For comparison we also indicate the self-density $c(r, s)R(s)^3/s$ for one BFM example with s = 256 (dashed line) which is similar — albeit not identical — to $u(r, s)/U^*(s)$.

acterizing infinite chains in the melt. In reciprocal space, this swelling appears in the form factor. As the segment length is related to the wavevector q and the ideal form factor $F^{(0)}(q)$ by $s(q) \sim 1/|q|^2 \sim F^{(0)}$, we find for the deviations of the measured and ideal form factors

$$\delta\left(\frac{1}{F(q)}\right) = \frac{1}{F^{(0)}} \times \left(\frac{F^{(0)}}{F} - 1\right) \approx \frac{1}{s} \times U^*(s) \approx \frac{q^d}{\rho} \quad (3)$$

which agrees with eq. (1). The important feature of this $|q|^3$ -correction is that it depends neither on the strength of the excluded volume interaction nor on the statistical segment length. Hence, it must be generally valid, even for semidilute solutions. We checked explicitly that the result from the renormalization group theory for semidilute solutions [11, 12] takes the same form as eq. (1) with the amplitude 0.03124... that is within 0.03% of our 1/32 [10].

The scaling of the effective interaction between two chain segments can be tested numerically by computing the correlation hole function $u(r,s) \equiv$ $-\ln(p(r,s)/p(\infty,s))$ where p(r,s) denotes the pairdistribution function of the centers of mass of all segments of length s. Since the correlation hole is shallow for large s, expansion leads to $u(r,s) \approx 1 - p(r,s)/p(\infty,s) \approx c(r,s)/\rho$ [7]. Hence the interaction strength at $r/R(s) \ll 1$ should be given by $U^*(s) \sim u(0,s) \sim c^*(s)/\rho$. Figure 2 shows that a scaling in terms of the measured radius of gyration R(s) and $U^*(s)$ is indeed possible. This finding confirms that segments repel each other for small r/R(s) with an

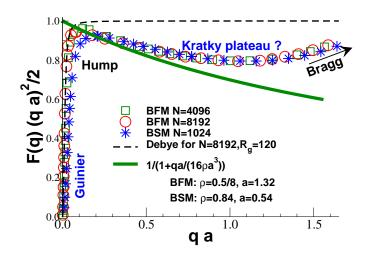


Fig. 3: Kratky representation of the form factor $F(q)(qa)^2/2$ vs. rescaled wavevector qa. The axes are rescaled by the statistical segment length a for the BFM and BSM (as indicated in the figure) to make both data sets readily comparable. The values of a for asymptotically long chains were obtained by a fit to eq. (2). Note that $\rho a^3 \approx 0.13$ is similar for both models which explains the collapse for small q. (The agreement for large qa is fortuitous.) The Debye formula (dashed line), computed here for N = 8192 using the measured radius of gyration $(R_{\rm g} \approx 120)$, overestimates the dip of the form factor at $qa \approx 1$ by about 20%. The bold line indicates the deviation from the Kratky plateau, eq. (1), with the choice $F^{(0)}(q) (qa)^2/2 = 1$, valid for ideal chains in the scale-free q-regime. The increase of F(q) for the largest wavevectors shown is due to non-universal correlations on the monomer scale. Such microstructure effects are not captured by the theory.

entropic penalty $U^*(s) \sim 1/\sqrt{s}$ for large $s \gg 10^{1}$

Here, as in the subsequent figures, the body of our data comes from the bond fluctuation model (BFM) a lattice model which we study by Monte Carlo (MC) simulations. Using a mixture of local, slithering snake, and double-bridging MC moves [9] we were able to equilibrate dense systems ($\rho = 0.5/8$) with chain lengths up to N = 8192 contained in periodic simulation boxes of linear size L = 256. Additionally, molecular dynamics simulations of a bead-spring model (BSM) [9] were performed to dispel concerns that our results are influenced by the underlying lattice structure of the BFM. For clarity, we show only one BSM data set $(N = 1024, \rho \approx 0.84, L \approx 62)$. All length scales are given in units of the lattice constant or the bead diameter for the BFM or BSM, respectively. Compared to standard experimental polymers both models have in common that the chains are very flexible and the units (beads) are point-like. They thus represent an ideal tool for testing the theory.

Figure 3 presents a Kratky plot of F(q) obtained for

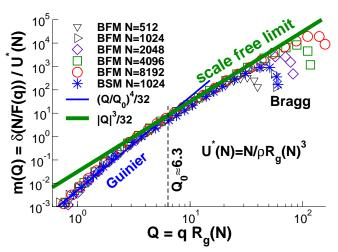


Fig. 4: Scaling of the form factor deviations $\delta(N/F(q))/U^*(N)$ plotted versus $Q = qR_g(N)$ as suggested by eq. (4). Here $U^*(N) = N/\rho R_g^3(N)$ and $\delta(1/F(q)) = 1/F(q) - 1/F^{(0)}(q)$, where F(q) is the measured form factor and $F^{(0)}$ denotes the Debye function. For each data set the scaling of the axes and the calculation of the Debye function are done with the measured radius of gyration $R_{\rm g}(N)$. Without free parameter perfect data collapse is obtained for all systems. Deviations from data collapse are expected for large Q due to finite persistence length and microstructure effects ('Bragg' regime). In the Guinier regime $(Q \ll Q_0), \, \delta(1/F(q))$ increases rapidly as Q^4 (thin line). Most importantly, the non-analytic $|Q|^3$ -power law slope (bold line) can be seen over an order of magnitude in Q — a striking confirmation of the theory. Obviously, the larger the chains, the better the agreement with eq. (1) which is valid for asymptotically long chains only.

the longest chains currently available for both models. It reveals clear deviations from the ideal form factor (dashed line). Instead of reaching a plateau, the simulated F(q)continuously decreases with increasing q in the scale-free regime. This difference is expected from our theory. The result for infinitely long chains — eq. (1) with $1/F^{(0)}(q) =$ $(qa)^2/2$ (bold line) — enables us to understand the initial depression below the Kratky plateau. The prediction for infinite N cannot capture the decrease of the form factor for $qa \leq 0.1$ leading to the Guinier regime [4] where F(q)is determined by the finite size of the simulated chains. A clearer evidence for the theory should thus be obtained by a different comparison between theory and simulation, which accounts for finite-N effects.

This is achieved in fig. 4 which focuses on deviations $\delta(1/F(q)) = 1/F - 1/F^{(0)}$ from the Debye formula $F^{(0)}$. If the axes are rescaled according to

$$m(Q) \equiv \delta(N/F(q))/U^*(N) \tag{4}$$

with $Q \equiv qR_{\rm g}(N)$, a perfect collapse of the simulation data for all N and both polymer models is obtained by using only one length scale, the (independently) measured $R_{\rm g}(N)$. Eq. (4) is suggested by the fact that F(q) is proportional to the number of scatterers, N, and is a function of $qR_{\rm g}(N)$ only [3]. The master curve m(Q) thus

¹Strictly speaking, u(r, s) coincides with the effective interaction potential $U^*(r, s)$ of two *independent* segments of length s only if s = N. More generally, u(r, s) reflects also the interactions of their neighbors along the chains. However, this does not affect the scaling on short distances, $r \leq R(s)$, which matters here.

generalizes eq. (1) to finite N. In the Guinier regime $(Q \ll Q_0 \approx 6.3)$ we find $m(Q) \sim Q^4$, as expected from a standard *analytic* expansion in Q^2 . (The first two terms in Q^0 and Q^2 must vanish by construction.) The scale-free regime is observed for $Q > Q_0$. Since $\delta(1/F) \sim N^0$ in this regime, it follows from eq. (4) that $m(Q) \sim |Q|^3$, which provides an additional scaling argument for eq. (1). Fig. 4 demonstrates for the largest chains available over more than an order of magnitude in Q a good quantitative agreement (bold line). We therefore suggest that an analysis of experimental data should employ this scaling plot as a diagnostic for the effects discussed here.

In summary, we have identified a general mechanism that gives rise to deviations from ideal chain behavior in polymer melts, even if the chains are very flexible and thin. This mechanism rests upon the interplay of chain connectivity and the incompressibility of the system, which generates an effective repulsion between chain segments of curvilinear length s (fig. 1). A polymer in dense solutions may not be viewed as *one* soft sphere (or ellipsoid) [13,14], but as a hierarchy of nested segmental correlation holes of all sizes aligned and correlated along the chain backbone. The repulsion scales like $U^*(s) \sim 1/\sqrt{s}$ for $s \gg 1$ (fig. 2); it is strong for small s, but becomes weak for $s \to N$ in the large-N limit.² The overall size of a long chain thus remains almost 'ideal', whereas subchains are swollen (eqs. (1,2)). This swelling manifests itself in the form factor. In the Kratky representation, F(q) displays a hump followed by a decrease in the q-regime where the Debye function would exhibit a plateau (fig. 3). It should be stressed that eq. (1) does not predict an *analytic* expansion in terms of q^2 as one might naively anticipate. The intriguing $|q|^3$ -asymptote for infinite chains (fig. 4) formally arises from dilation invariance of the calculated diagrams [10]. Established theoretical methods [15,16] assuming implicitly analytical properties of scattering functions must therefore overlook these non-analytical terms.

These deviations from ideality should be measurable by neutron scattering experiments of *flexible* polymers. Unfortunately, finite persistence length effects may mask the predicted behavior if the chains are not sufficiently long. An experimental verification — e.g. following the lines of a promising recent study [6] — would be of great fundamental interest; it could also delineate the conditions where the predicted corrections to ideality can be observed in real polymer systems and must be considered in understanding their structure, phase behavior, and dynamics. Such an impact on structure and dynamics is expected theoretically, for the bulk [8,17,18] and also for thin polymer films [7]. Quantitative applications of classical theories, such as the Rouse or reptation models [3], may be plagued by systematic errors due to the neglect of these effective repulsive interactions. They could, for instance, be responsible for observed deviations from Rouse behavior [19]. Moreover, for thin polymer films the repulsive interactions are known to be stronger than in the bulk [7] providing, hence, a mechanism to explain the systematic trend towards chain swelling observed experimentally for film thicknesses below the bulk radius of gyration [20].

* * *

We thank M. Müller (Göttingen), M. Rawiso, H.C. Benoît (Strasbourg), and M.D. Dadmun (Knoxville) for numerous discussions. Computer time by the IDRIS (Orsay) is also gratefully acknowledged. S.P.O. is indebted to Petroleum Research Grant PRF# 43923-AC 7 and the LEA "Macromolecules in Finely Divided Media" for financial support. J.B. acknowledges financial support by the IUF and from the European Community's "Marie-Curie Actions" under contract MRTN-CT-2004-504052 (POLY-FILM).

REFERENCES

- FLORY P.J., Statistical Mechanics of Chain Molecules (Oxford University Press, New York) 1988.
- [2] DE GENNES P.-G., Scaling Concepts in Polymer Physics (Cornell University, Ithaca, N.Y.) 1979.
- [3] DOI M. and EDWARDS S.F., The Theory of Polymer Dynamics (Clarendon Press, Oxford) 1986.
- [4] HIGGINS J.S. and BENOÎT H.C., Polymers and Neutron Scattering (Oxford University Press, London) 1996.
- [5] RAWISO M., DUPLESSIX R. and PICOT C., Macromolecules, 20 (1987) 630.
- [6] GAGLIARDI S., et al., J. Chem. Phys., 122 (2005) 064904/1-8.
- [7] SEMENOV A.N. and JOHNER A., Eur. Phys. J. E, 12 (2003) 469.
- [8] WITTMER J.P. et al., Phys. Rev. Lett., 93 (2004) 147801.
- [9] BASCHNAGEL J., WITTMER J.P. and MEYER H., Computational Soft Matter: From Synthetic Polymers to Proteins, edited by N. ATTIG et al., Vol. 9 (NIC Series Jülich) 2004, p. 83.
- [10] BECKRICH P. et al., Macromolecules, 2006 (submitted).
- [11] SCHÄFER L., Excluded Volume Effects in Polymer Solutions (Springer-Verlag, New York) 1999.
- [12] SCHÄFER L., MÜLLER M. and BINDER K., Macromolecules, 33 (2000) 4568.
- [13] LIKOS C.N., Physics Reports, **348** (2001) 267.
- [14] YATSENKO G., SAMBRISKI E.J., NEMIROVSKAYA M.A. and GUENZA M., Phys. Rev. Lett., 93 (2004) 257803.
- [15] CURRO J.G., SCHWEIZER K.S., GREST G.S and KREMER K., J. Chem. Phys., 91 (1991) 1359.
- [16] FUCHS M., Z. Phys. B, 5 (1997) 521.
- [17] OBUKHOV S.P. and SEMENOV A.N., Phys. Rev. Lett., 95 (2005) 038305.
- [18] SEMENOV A.N. and RUBINSTEIN M., Eur. Phys. J. B, 1 (1998) 87.
- [19] PAUL W. and SMITH G.D., Rep. Progr. Phys., 67 (2004) 1117.
- [20] JONES R.L. et al., Nature, 400 (1999) 146.

²Consequently, a contribution $U^*(N) \sim 1/\sqrt{N}$ to the free energy of a polymer chain in the melt exists scaling *non-linearly* with molecular weight. This may be demonstrated computationally from the size-distribution in systems of linear self-assembled equilibrium polymers.