Fulde-Ferrell-Larkin-Ovchinnikov Superconducting State in CeCoIn₅

A. Bianchi, R. Movshovich, C. Capan, A. Lacerda, P. G. Pagliuso, and J. L. Sarrao Los Alamos National Laboratory, Los Alamos, New Mexico 87545 (Dated: October 30, 2018)

We report specific heat measurements of the heavy fermion superconductor CeCoIn₅ in the vicinity of the superconducting critical field H_{c2} , with magnetic field in the [110], [100], and [001] directions, and at temperatures down to 50 mK. The superconducting phase transition changes from second to first order for field above 10 T for $H \parallel [110]$ and $H \parallel [100]$. In the same range of magnetic field we observe a second specific heat anomaly within the superconducting state. We interpret this anomaly as a signature of a Fulde-Ferrell-Larkin-Ovchinnikov (FFLO) inhomogeneous superconducting state. We obtain similar results for $H \parallel [001]$, with FFLO state occupying a smaller part of the phase diagram.

PACS numbers: 74.70.Tx, 71.27.+a, 74.25.Fy, 75.40.Cx

In the early 1960's, following the success of the BCS theory of superconductivity. Fulde and Ferrell [1] and Larkin and Ovchinnikov [2] developed theories of inhomogeneous superconducting states. At the core of FFLO theory lie competing interactions of a very basic nature. One is the interaction of the spin of the electron with magnetic field and the other is the energy of the superconducting coupling of electrons into Cooper pairs, or the condensation energy. In the normal state the electrons are free to lower their total energy by preferentially aligning their spins along the magnetic field, leading to a temperature-independent Pauli susceptibility. For spinsinglet superconductors (both s- and d-wave), the condensate contains an equal number of spin-up and spindown electrons. Therefore, Pauli paramagnetism will always favor the normal state over the spin-singlet superconducting state, and will reduce the superconducting critical field H_{c2} which suppresses superconductivity. This effect is called Pauli limiting, with the characteristic Pauli field H_P determining the upper bound of H_{c2} [3]. Another effect of magnetic field that leads to the suppression of superconductivity is orbital limiting, or suppression of superconductivity when the kinetic energy of the supercurrent around the normal cores of the superconducting vortices in Type II superconductors becomes greater than the superconducting condensation energy. The orbital limiting field H_{c2}^0 defines H_{c2} in the absence of Pauli limiting. The relative strength of Pauli and orbital limiting, the so called Maki parameter $\alpha = H_{c2}^0/H_P$, determines the behavior of the system in high magnetic field. The prediction of FFLO theory is that for a clean Type II superconductor with sufficiently large α (for $\alpha > 1.8$ in the calculations of Ref. 4), a new inhomogeneous superconducting FFLO state will appear between the normal and the mixed, or vortex, state below the critical temperature T_{FFLO} [4]. Within the particular realization of Larkin and Ovchinnikov [2], this state is characterized by the appearance of a periodic array of planes of normal electrons that can take advantage of the Pauli susceptibility.

A number of conventional superconductors were proposed as candidates for observation of the FFLO state,

due to their high orbital critical field H_{c20} and, therefore, relatively strong Pauli limiting effect, in the early and mid-sixties. Experimental searches, however, yielded null results [5, 6, 7, 8]. The failure to observe the FFLO state was attributed to high spin-orbit scattering rate in these compounds [9]. In the last decade the FFLO state was suggested to exist in heavy fermion UPd_2Al_3 (Ref. [10] and $CeRu_2$ (Ref. [11]), based on thermal expansion and magnetization data, respectively. Subsequent research identified the magnetization feature in $CeRu_2$ as due to flux motion [12], and the region of the suggested FFLO state in UPd_2Al_3 was shown to be inconsistent with theoretical models [13]. Most notably, multiple phase transitions that can be associated with the FFLO state have not been observed with a single measurement technique.

Heavy-fermion superconductor CeCoIn₅ satisfies all requirements of theory for the formation of the FFLO state. It is very clean, with an electronic mean free path on the order of microns in the superconducting state, which significantly exceeds the superconducting correlation length[14]. Its Maki parameter $\alpha \approx 3.5$ is twice the minimum required for the formation of the FFLO state [15]. It was recently discovered that the superconducting phase transition changes from second to first order at $T_0 \approx 0.3T_c$ for field $H \parallel [001]$, which was taken as an indication that Pauli limiting drives the physics of CeCoIn₅ at low temperature and high magnetic field [15, 16]. The critical point T_0 was found to be in very good agreement with the one predicted by FFLO theory for a compound with $\alpha = 3.5$ [4]. Magnetization measurements of Tavama et al. [17] showed that the superconducting transition in CeCoIn₅ becomes first order at a critical temperature $T_0 = 0.7$ K for both $H \parallel [001]$ and $H \parallel [100]$. Magnetization measurements of Murphy et al. [18] with $H \parallel$ [110] indicated the presence of a second temperature-independent, $H \approx 8$ T, anomaly below 1.4 K, and the authors suggested that these results were consistent with FFLO state.

Materials with quasi-two-dimensional Fermi surfaces, which are likely to exhibit Fermi surface nesting, are expected to have more stable FFLO phases when magnetic field lies within the 2D-like planes [19]. De Haas-van

Alphen studies of $CeCoIn_5$ revealed that a part of its Fermi surface is an undulating cylinder with the axis along the (001) direction, characteristic of the quasitwo-dimensional systems with planes perpendicular to [001] [20]. These theoretical [19] and experimental observations motivated us to perform specific heat investigation of $CeCoIn_5$ with magnetic field $H \perp [001]$.

Specific heat data were collected by employing two techniques: the standard quasi-adiabatic method and the temperature decay method, where a complete specific heat data set for a given field was obtained by differentiating a single temperature versus time curve, generated as the sample was coming into equilibrium with the bath starting from high temperature (above 1 K). This technique was employed previously to resolve a sharp specific heat anomaly associated with the first order superconducting phase transition in CeCoIn₅ for $H \parallel [001]$ [15], and was demonstrated to give high resolution data consistent with the quasi-adiabatic method.

Figure 1 shows specific heat data of CeCoIn₅ collected with the quasi-adiabatic method, as Sommerfeld coefficient $\gamma = C/T$ after subtraction of the Schottky anomaly tail at low temperature, due to In and Co nuclear levels [14], for magnetic field $H \parallel [110]$ (panel (a)), and specific heat for $H \parallel [100]$ (panel (b)), as a function of temperature. The superconducting anomaly at lower fields $H \leq 10$ T is mean-field-like, with a step in the specific heat at T_c , similar to the case of $H \parallel [001]$ when the field is far from H_{c2} [15]. In this range increasing magnetic field simply reduces the magnitude of anomaly, without changing the character of the transition. As the field is increased further, the trend changes dramatically: the magnitude of the anomaly in the specific heat starts to increase, and the anomaly itself sharpens up and acquires symmetric character, characteristic of first order phase transitions. The specific heat data indicate that the change from second to first order occurs at a critical magnetic field $H_0 \approx 10$ T and a critical temperature $T_0 \approx 1$ K. As the superconducting transition temperature is suppressed by the magnetic field below ≈ 500 mK, the transition becomes hysteretic (the data for 11.2 T and 11.4 T in Fig. 1(b)), proving unambiguously that the superconducting transition in CeCoIn₅ at high fields close to the critical field H_{c2} is indeed first order. At a temperature of about 300 mK the specific heat data displays an additional anomaly within the superconducting state for $H \geq 10$ T, which we call a T_{FFLO} anomaly. The low temperature region, in the vicinity of the T_{FFLO} anomaly, is shown in the insets of Figures 1(a) and (b), where T_{FFLO} 's for different fields are indicated by the arrows. The T_{FFLO} anomaly can be described as a step followed by a gradual decrease of the specific heat as with decreasing temperature, a behavior characteristic of the second order phase transition. The T_{FFLO} anomaly is observed only in the superconducting state, and disappears when the superconducting phase transition is suppressed by magnetic field below T_{FFLO} , as illustrated by the data for H = 11.4 T in Fig. 1(a), or when $H \leq 10 \text{ T}$.

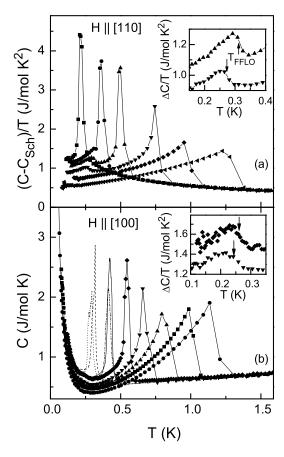


FIG. 1: Specific heat of CeCoIn₅ with $H \perp$ [001]. (a) $H \parallel$ [110] data for fields of 9 T, 10 T, 10.6 T, 11 T, 11.2 T, and 11.4 T from right to left, collected with heat pulse method. Inset: Low temperature region for 10.6 T and 11 T (same symbols) emphasizing the T_{FFLO} anomaly. Arrows indicate phase transition temperatures from equal area construction. (b) $H \parallel$ [100] Solid symbols: heat pulse data for fields of 9.5 T, 10 T, 10.5 T, 10.8 T, and 11 T from right to left. Solid (dash-dotted) curve is for 11.2 T data collected with the decay method with temperature swept up (down). Dashed (dotted) curve is for 11.4 T with temperature swept up (down). Inset: T_{FFLO} anomalies for 10.8 T and 11 T.

The specific heat data collected with the decay method for $H \parallel [110]$ is displayed in Fig. 2(a) as a surface contour plot in the H-T plane. We can see a clear evolution of the character of the specific heat anomaly with increasing magnetic field from a mean-field-like step to a very sharp peak at higher magnetic field, as well as the development of the second low temperature T_{FFLO} anomaly (a red ridge) in the low temperature/high field corner of the H-T plane. By plotting the data as color contour plot in Fig. 2(b) we can immediately obtain the low temperature/high field part of the phase diagram of CeCoIn₅ with $H \parallel [110]$, where both superconducting normal phase boundary T_c and the T_{FFLO} anomalies are indicated by gray curves.

The complete H-T phase diagram of CeCoIn₅ based

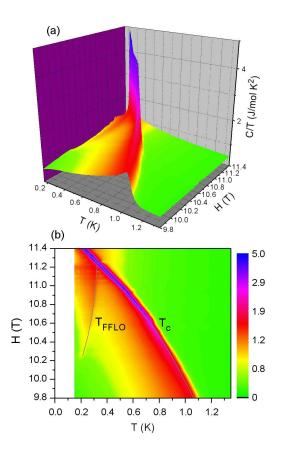


FIG. 2: (a) Electronic specific heat of $CeCoIn_5$ divided by temperature with $H \parallel [110]$ collected with the temperature decay method, as a function of field and temperature. (b) Contour plot of the data in (a) in the H-T plane. Grey lines indicate the superconducting phase transition T_c and the FFLO-mixed state T_{FFLO} anomaly. Color scale is the same in (a) and (b).

on our specific heat measurements is displayed in Fig. 3 for three orientations of the magnetic field, $H \parallel [110]$, $H \parallel [100]$ (closed and open symbols in panel (a), respectively), and $H \parallel [001]$ (panel (b)). The second-tofirst order change is indicated by $T_0 = 1.1 \pm 0.1$ K for $H \parallel$ [110], which is about 10% higher than T_0 for $H \parallel$ [100]. The T_0 is obtained from the evolution of the specific heat anomaly and the magneto-caloric data (not shown), with analysis similar to the one performed for $H \parallel [001] \parallel [15]$. There is anisotropy for the field in the a-b plane of CeCoIn₅ [18, 21]. This anisotropy is manifested in = 1.1% higher critical field in the [100] direction which develops above H = 10 T, the region of the first order superconducting transition. The inset (c) of Fig. 3(a) shows the evolution of the entropy with magnetic field $H \parallel [100]$ spanning the region of fields from well into the first order (11.4 T) to well into the second order (8.6 T) regions of the superconducting phase transition. The entropy is clearly conserved (all curves collapse on a single curve in the normal state $(T \approx 1.5 \text{ K})$, proving that in

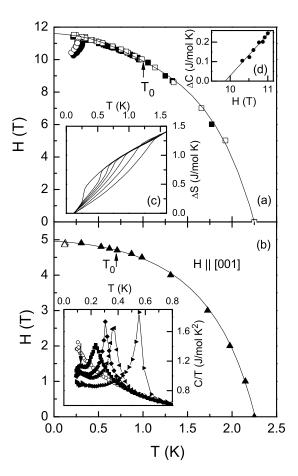


FIG. 3: (a): H-T phase diagram of CeCoIn₅ with both $H\parallel$ [110] (filled symbols) $H\parallel$ [100] (open symbols). (\circ) and (\bullet) indicate the T_FFLO anomaly for $H\parallel$ [100] and $H\parallel$ [110], respectively. Inset (c): Entropy gain from T=0.13 K for fields of 11.4 T, 11 T, 10.8 T, 10.6 T, 10.22 T, 9.5 T, and 8.6 T from left to right. Inset (d): Specific heat jump at the T_{FFLO} anomaly obtained from equal area construction. (b): H-T phase diagram for $H\parallel$ [001]. (\triangle) indicate T_{FFLO} anomaly. Inset: Sommerfeld coefficient; (\circ) 5T, solid symbols: 4.9 T, 4.875 T, 4.85 T, and 4.8 T from left to right. Arrow indicates T_{FFLO} anomaly at 4.9 T. Solid lines in (a) and (b) are guides to eye for superconducting phase boundaries.

both regimes the specific heat anomalies are due to the same electrons (and no other degrees of freedom) participating in superconducting phase transitions. The inset (d) of Fig. 3(a) shows the magnitude of the step of the T_{FFLO} anomaly, obtained via the equal entropy construction, as a function of magnetic field $H \parallel [110]$. The data are rather linear in field, indicating the tendency of the anomaly to disappear for fields less then ≈ 9.9 T. The T_{FFLO} anomaly, indicated by solid circles for $H \parallel [110]$, also appears to extrapolate towards field close to 10 T on the H-axis. The inset in Fig. 3(b) shows low temperature electronic specific heat (Schottky contribution was subtracted) for magnetic field close to $H_{c2} = 4.95$ T with $H \parallel [001]$. The low temperature anomaly T_{FFLO}

can also be resolved at 4.9 T, 4.875 T, and 4.85 T. This anomaly was not observed for $H \leq 4.8$ T. $T_{FFLO} = 130$ mK is about half of the value for $H \parallel [100]$. This indicates that FFLO state is more stable when magnetic field is in the a-b plane of this quasi-2D compound, as expected. The tiny high-field/low-temperature corner of the H-T phase diagram occupied by the FFLO phase for $H \parallel [001]$ is indicated by open triangles in Fig. 3(b). The emerging picture therefore is that of a single T_{FFLO} phase boundary carving out a high field/low temperature part of the superconducting state of CeCoIn₅.

A number of theoretical approaches were taken to explore the FFLO state, which resulted in a variety of possible phase diagrams [22, 23, 24]. Our data is consistent with some of these expectations. The first order superconducting phase transition for $T_c < T_0$ was predicted by K. Maki [16] for Type II superconductor with strong Pauli limiting. Under these conditions the FFLO state was calculated to occur below the same temperature T_0 for pure superconductors [4]. Introduction of impurities modifies this picture: the first order normal-tosuperconducting phase transition is expected to be rather insensitive to the impurity scattering, while the FFLO state is suppressed to lower temperatures both for the s-wave [25] and d-wave [22] pairing. CeCoIn₅ has been shown to be a d-wave superconductor in a clean limit [14], with impurity scattering most likely close to the unitary limit, based on low temperature thermal conductivity

measurements. In such case, a Larkin-Ovchinnikov state is most likely stabilized in the low temperature/high field corner of the superconducting state of the H-T phase diagram [22], in accord with our data. Recent Monte Carlo calculations of the phase diagram of the $d_{x^2-y^2}$ superconductor in magnetic field [26] indicate that the superconducting fluctuations modify the first order phase transition below T_0 into the nearly discontinuous crossover (broadened first order phase transition), observed experimentally in CeCoIn₅. These theoretical considerations lead us to conclude that the T_{FFLO} anomaly is indeed the vortex state - FFLO state phase boundary.

In summary, we have observed the low temperature specific heat anomaly within the superconducting state of $CeCoIn_5$ in a region of the phase diagram where the normal to superconducting phase transition is first order, as also demonstrated by the specific heat measurements. This transition is conclusively identified as due to the formation of the spatially inhomogeneous superconducting FFLO state, predicted first theoretically about 40 years ago.

We thank L. Boulaevskii, D. Agterberg, K. Maki, Y. Ikeda, and I. Vekhter for stimulating discussions. Work at Los Alamos National Laboratory was performed under the auspices of the U.S. Department of Energy. Work at the NHMFL was performed under the auspices of the National Science Foundation, the State of Florida and the US Department of Energy.

- P. Fulde and R. A. Ferrell, Physical Review 135, A550 (1964).
- [2] A. I. Larkin and Y. N. Ovchinnikov, J. Exptl. Theoret. Phys. (USSR) 47, 1136 (1964), [Sov. Phys. JETP 20, 762, (1965).].
- [3] A. M. Clogston, Phys. Rev. Lett. 2, 9 (1962).
- [4] L. W. Gruenberg and L. Gunther, Phys. Rev. Lett. **16**, 996 (1966).
- [5] T. G. Berlincourt and R. R. Hake, Phys. Rev. **131**, 140 (1963).
- [6] Y. B. Kim, C. F. Hempstead, and A. R. Strnad, Phys. Rev. 139, A1163 (1965).
- [7] Y. Shapira and L. J. Neuringer, Phys. Rev. 140, A1638 (1965).
- [8] R. R. Hake, Phys. Rev. Lett. 22, 865 (1965).
- [9] K. Maki, Phys. Rev. 148, 362 (1966).
- [10] K. Gloos, R. Modler, H. Schimanski, C. Bredl, C. Geibel, F. Steglich, A. Buzdin, N. Sato, and T. Komatsubara, Physical Review Letters 70, 501 (1993).
- [11] A. Huxley, C. Paulson, O. Laborde, J. Tholence, D. Sanchez, A. Junod, and R. Calemczuk, Journal of Physics: Condensed Matter 5, 7709 (1993).
- [12] K. Tenya, S. Yasunami, T. Tayama, H. Amitsuka, T. Sakakibara, M. Hedo, Y. Inada, Y. Haga, E. Yamamoto, and Y. Onuki, Physica B 259-261, 692 (1999).
- [13] M. R. Norman, Phys. Rev. Lett. **71**, 3391 (1993).
- [14] R. Movshovich, M. Jaime, J. D. Thompson, C. Petrovic, Z. Fisk, P. G. Pagliuso, and J. L. Sarrao, Phys. Rev. Lett. 86, 5152 (2001).
- [15] A. Bianchi, R. Movshovich, N. Oeschler, P. Gegenwart,

- F. Steglich, J. D. Thompson, P. G. Pagliuso, and J. L. Sarrao, Phys. Rev. Lett. **89**, 137002 (2002).
- [16] K. Maki and T. Tsuneto, Progress of Theretical Physics 31, 945 (1964).
- [17] T. Tayama, A. Harita, T. Sakakibara, Y. Haga, H. Shishido, R. Settai, and Y. Onuki, Phys. Rev. Lett. 65, 180504 (2002).
- [18] T. P. Murphy, D. Hall, E. C. Palm, S. W. Tozer, C. Petrovic, Z. Fisk, R. G. Goodrich, P. Pagliuso, J. L. Sarrao, and J. D. Thompson, Phys. Rev. B 65, 100514 (2002).
- [19] H. Shimahara, Phys. Rev. B 50, 12760 (1994).
- [20] D. Hall, E. C. P. T. P. Murphy, S. W. Tozer, Z. Fisk, U. Alver, R. G. Goodrich, J. L. Sarrao, P. G. Pagliuso, and T. Ebihara, Phys. Rev. B 64, 212508 (2001).
- [21] K. Izawa, H. Yamaguchi, Y. Matsuda, H. Shishido, R. Settai, and Y. Onuki, Phys. Rev. Lett. 87, 057002 (2001).
- [22] D. F. Agterberg and K. Yang, J. Phys. Condens. Matter 13, 9259 (2001).
- [23] M. Houzet and A. Buzdin, Phys. Rev. B 63, 184521 (2001).
- [24] M. Tachiki, S. Takahashi, P. Gegenwart, M. Weiden, M. Lang, C. Geibel, F. Steglich, R. Modler, C. Paulsen, and Y. Onuki, Z. Phys. B 100, 369 (1996).
- [25] L. N. Bulaevskii and A. A. Guseinov, Sov. J. Low Temp. Phys. 2, 140 (1976).
- [26] H. Adachi, S. Koikegami, and R. Ikeda, cond-mat/0303540.