cond-mat/0108265 to appear in Superconductors, Science & Technology

Review of superconducting properties of MgB₂

Cristina Buzea^{1, 2} and Tsutomu Yamashita^{2, 3}

¹ Research Institute of Electrical Communication, Tohoku University, Sendai 980-8577, Japan

² New Industry Creation Hatchery Center, Tohoku University, Sendai 980-8579, Japan

³ CREST Japan Science and Technology Corporation (JST)

Received 15 August 2001

Abstract

This review paper illustrates the main normal and superconducting state properties of magnesium diboride, a material known since early 1950's, but recently discovered to be superconductive at a remarkably high critical temperature $T_c=40K$ for a binary compound. What makes MgB₂ so special? Its high T_c , simple crystal structure, large coherence lengths, high critical current densities and fields, transparency of grain boundaries to current promises that MgB₂ will be a good material for both large scale applications and electronic devices. During the last seven month, MgB₂ has been fabricated in various forms, bulk, single crystals, thin films, tapes and wires. The largest critical current densities $>10MA/cm^2$ and critical fields 40T are achieved for thin films. The anisotropy ratio inferred from upper critical field measurements is still to be resolved, a wide range of values being reported, $\gamma = 1.2 \div 9$. Also there is no consensus about the existence of a single anisotropic or double energy gap. One central issue is whether or not MgB₂ represents a new class of superconductors, being the tip of an iceberg who awaits to be discovered. Up to date MgB₂ holds the record of the highest T_c among simple binary compounds. However, the discovery of superconductivity in MgB₂ revived the interest in non-oxides and initiated a search for superconductivity in related materials, several compounds being already announced to become superconductive: TaB₂, BeB_{2.75}, C-S composites, and the elemental B under pressure.

(Some figures in this article are in colour only in the electronic version; see www.iop.org)

Contents

1. Introduction	2
2. Other diborides	4
3. Preparation	4
4. Hall coefficient	11
5. Pressure dependent properties	11
5.1. Critical temperature versus pressure	11
5.2. Anisotropic compressibility	13
6. Thermal expansion	14
7. Effect of substitutions on critical temperature	14
8. Total isotope effect	15
9. Testardi's correlation between T _c and RR	16
10. Critical fields	16
10.1. $H_{c2}(T)$ highest values	16

10.2. $H_{c2}(T)$ anisotropy	18
10.3. Coherence lengths	19
10.4. Lower critical field $H_{c1}(T)$	20
10.5. Irreversibility field $H_{irr}(T)$	20
11. Critical current density versus applied	
magnetic field $J_c(H)$	20
11.1. $J_c(H)$ in bulk	20
11.2. $J_{c}(H)$ in powders	21
11.3. $J_{c}(H)$ in wires and tapes	21
11.4. $J_{c}(H)$ in thin films	23
11.5. Highest $J_{c}(H)$ at different temperatures	23
11.6. Absence of weak links	23
12. Energy gap	25
13. Conclusions	25
References	27

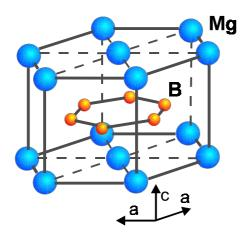


Figure 1. The structure of MgB_2 containing graphite-type B layers separated by hexagonal close-packed layers of Mg.

1. Introduction

 MgB_2 is an "old" material, known since early 1950's, but only recently discovered to be superconductor [Akimitsu], [Nagamatsu] at a remarkably high critical temperature about 40K - for its simple hexagonal structure (Fig. 1).

Since 1994 there has been a renewed interest in intermetallic superconductors which incorporate light elements, such as boron, due to the discovery of the new class of borocarbides RE-TM₂B₂C, where RE = Y, Lu, Er, Dy or other rare earths, and TM = Ni or Pd [Nagarajan], [Cava]. The main characteristics of these compounds are very high T_c among intermetallics (T_c = 23K in YPd₂B₂C), the anisotropic layered structure (unique for intermetallics) and a strong interplay between magnetism and superconductivity [Eisaki].

In the framework of BCS theory [Bardeen] the low mass elements result in higher frequency phonon modes which may lead to enhanced transition temperatures. The highest superconducting temperature is predicted for the lightest element, hydrogen [Ascroft], [Richardson] under high pressure. In 1986 investigations of the electrical resistance of Li under pressure up to 410 Kbar showed a sudden electrical resistance drop at around 7 K between 220 and 230Kbar, suggesting a possible superconducting transition [Lin]. Extremely pure beryllium superconducts at ordinary pressure with a T_c of 0.026 K [Falge]. Its critical temperature can be increased to about 9-10K for amorphous films [Lazarev], [Takei]. Finally, the recent discovery of superconductivity in MgB₂ confirms the predictions of higher T_c in compounds containing light elements, being believed that the metallic B layers play a crucial role in the superconductivity of MgB₂ [Kortus].

The discovery of superconductivity in MgB_2 certainly revived the interest in the field of superconductivity, especially non-oxides, and initiated a search for superconductivity in related boron compounds [Felner], [Young], [Gasparov], [Kaczorowski (a)], [Strukova]. Its high critical temperature gives hopes for obtaining even higher T_c's for simple compounds.

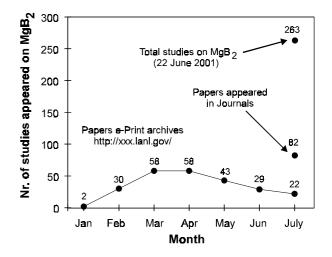


Figure 2. Studies appeared about magnesium diboride between January and July 2001

 MgB_2 superconductivity announcement was the catalyst for the discovery of several superconductors, some related to magnesium diboride, TaB_2 with $T_c = 9.5$ K [Kaczorowski (a)], $BeB_{2.75}$ $T_c = 0.7$ K [Young], graphite-sulphur composites $T_c = 35$ K [da Silva], and another not related, but "inspired" by it, $MgCNi_3$ with $T_c = 8$ K [He]. Probably the most impressive is the recent report related to superconductivity under pressure of B, with a very high critical temperature for a simple element of $T_c = 11.2$ K [Eremets]. One have to mention that graphite-sulfur composites, C-S, are similar materials with MgB_2 electronically and crystallographically.

Its critical temperature of about 40K is close to or above the theoretical value predicted from the BCS theory [McMillan]. This may be a strong argument to consider MgB_2 as a non-conventional superconductor.

Akimitsu's group reported the superconductivity of MgB_2 on January 10th 2001 at a Conference in Sendai, Japan [Akimitsu]. Since then until the end of July 2001, have appeared more than 260 studies about this superconductor, i. e. in average of 1.3 papers/day. From this 260 studies, 80 have already appeared in Journals (as of the end of July 2001). Most of the 260 studies related to MgB_2 have been posted in electronic format on e-print archives of Los Alamos server at http://xxx.lanl.gov/.

In Fig.2 are shown the number of papers posted in electronic format since January until July, with a maximum of 58 in March and April. This coincided with the 12th March American Physical Society Meeting from Seattle, where more than 50 post-deadline contributions have been presented in a late-night session.

After April, the number of studies about MgB_2 decrease to 43 in May, 29 June and 22 in July. Anyway, the decrease in the number of MgB_2 studies does not reflect the lost of interest in this compound, but the proximity of summer holidays and the attendance of summer conferences.

The topics of these 260 studies cover a wide area of subjects, such as: preparation in the form of bulk, thin films, wires, tapes; the effect of substitution with various

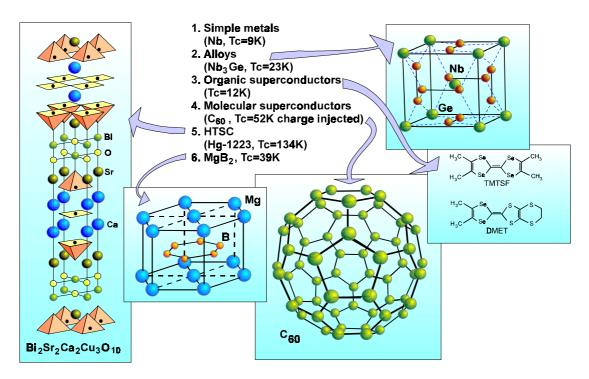


Figure 3. Comparison between the structures of different classes of superconductors

elements on T_c , isotope and Hall effect measurements, thermodynamic studies, critical currents and fields dependencies, to microwave and tunneling properties.

Since January of this year a considerable amount of effort has expended in order to understand the origin of superconductivity in this compound. Several theories have been already proposed [Baskaran], [Hirsch (a)], [Hirsch (b)], [Hirsch (c)], [Imada], [Voelker], [Haas], [Alexandrov], [Furukawa], [Cappelluti]. However, the superconductivity mechanism in MgB2 is still to be decided. Recent calculations try to theoretically forecast the electronic properties of this material or similar compounds [An], [Antropov], [Bascones], [Bohnen], [Haas], [Kortus], [Kobayashi], [Kohmoto], [Lampakis], [Manske], [Medvedeva (a)], [Medvedeva (b)], [Medvedeva (c)], [Papaconstantopoulos], [Park], [Ravindran], [Mehl]. [Satta], [Singh (a)], [Singh (b)], [Vajeeston], [Wan], [Yamaji], [Yildirim].

Why such a large interest in MgB₂ from the physics community one may ask? After all its critical temperature is only 40 K, more than three times lower than 134 K attained by the mercury-based high-T_c superconducting (HTSC) cuprates. Besides, we already have wires made of high-T_c copper oxides which operate above liquid nitrogen temperature (77 K). One important reason is the cost -HTSC wires are 70% silver [Grant], therefore expensive. Unlike the cuprates, MgB₂ has a lower anisotropy, larger coherence lengths, transparency of the grain boundaries to current flow, which makes it a good candidate for applications. MgB₂ promises a higher operating temperature and higher device speed than the present electronics based on Nb. Moreover, high critical current densities, J_c, can be achieved in magnetic fields by oxygen alloying [Eom], and irradiation shows an increase of J_c values [Bugoslavski (b)].

 MgB_2 possesses the simple hexagonal AlB₂-type structure (space group P6/mmm), which is common among borides. The MgB₂ structure is shown in Figs. 1, 3. It contains graphite-type boron layers which are separated by hexagonal close-packed layers of magnesium. The magnesium atoms are located at the center of hexagons formed by borons and donate their electrons to the boron planes. Similar to graphite, MgB₂ exhibits a strong anisotropy in the B-B lengths: the distance between the boron planes is significantly longer than in-plane B-B distance. Its transition temperature is almost twice as high as the highest T_c in binary superconductors, Nb₃Ge T_c=23K. Making a comparison to other types of superconductors (Fig. 3), one can see that MgB₂ may be the "ultimate" low-T_c superconductor with the highest critical temperature.

According to initial findings, MgB_2 seemed to be a low-T_c superconductor with a remarkably high critical temperature, its properties resembling that of conventional superconductors rather than of high-T_c cuprates. This include isotope effect [Hinks], [Bud'ko (b)], a linear Tdependence of the upper critical field with a positive curvature near T_c (similar to borocarbides) [Bud'ko (a)], a shift to lower temperatures of both T_c(onset) and T_c(end) at increasing magnetic fields as observed in resistivity R(T) measurements [Lee (a)], [Xu].

On the other hand, the quadratic T-dependence of the penetration depth λ (T) [Panagopoulos], [Pronin], [Klein], as well as the sign reversal of the Hall coefficient near T_c [Jin (a)] indicates unconventional superconductivity similar to cuprates. One should also pay more attention to the layered structure of MgB₂, which may be the key of a higher T_c, as in cuprates and borocarbides.

2. Other diborides

After the announcement of MgB_2 superconductivity everybody hoped that this material will be the tip of a much hotter "iceberg", being the first in a series of diborides with much higher T_c . However, up to date MgB_2 holds the record of T_c among borides, as can be seen in Table 1.

The search for superconductivity in borides dates long time ago, in 1949 Kiessling founding a T_c of 4K in TaB [Kiessling]. In 1970 Cooper et al. and in 1979 Leyarovska and Leyarovski looked for superconductivity in various borides (see Table 1).

Since the discovery of superconductivity in MgB_2 [Nagamatsu] there have been several theoretical studies to search for the potential high T_c binary and ternary borides in isoelectronic systems such as BeB₂, CaB₂, transition metal (TM) diborides TMB₂, hole doped systems $Mg_{1-x}Li_xB_2$, $Mg_{1-x}Na_xB_2$, $Mg_{1-x}Cu_xB_2$, noble metal diborides AgB₂ and AuB₂, CuB₂ and related compounds [Satta], [Neaton], [Medvedeva (a)], [Medvedeva (b)], [Medvedeva (c)], [Ravindran], [Kwon], [Mehl].

Also there are further attempts to prepare new superconducting borides. The reports are still controversial, some authors reporting superconductivity in one compound and other authors finding the material normal. This is the case of TaB2 found non-superconductive in earlier experiments [Leyaroska] and recently discovered to have a transition temperature of T_c=9.5 K [Kaczorowski (a)]. situations apply for ZrB₂ found Similar nonsuperconductive by Kaczorowski et al. [Kaczorowski (a)] and superconducting at 5.5K by Gasparov et al. [Gasparov], as well as BeB₂ found nonsuperconductive in stoichiometric form [Felner] but superconductive at 0.7K for the composition BeB_{2.75} [Young].

The fact that some borides have been found superconducting by some authors while other authors didn't found traces of superconductivity in the same materials, suggests that nonstoichiometry may be an important fact in the superconductivity of this family. Extrapolating, in the case of MgB₂ it is also possible that the composition for which the critical temperature is a maximum to be slightly nonstoichiometric. The nonstoichiometry requirement for best superconducting properties is frequently seen in low-T_c as well in high-T_c superconductors.

Therefore, in the search for new superconducting borides one should take into account several items.

First, one should try several compositions, as the superconductivity may arise only in nonstoichiometric compounds.

Secondly, the contamination by non-reacted simple elements or other phases has to be ruled out by comparing the critical temperature of the new compound with the T_c of the simple elements contained in the composition, and with other possible phases.

In order to make easier the search for new superconducting borides, in Table 1 we present a list of critical temperature for binary and ternary borides. Also, for the superconducting temperature of simple elements we show an updated picture in Fig. 4 [Yamashita].

3. Preparation

One of the advantages of MgB_2 fabrication is that magnesium diboride is already available from chemical suppliers, as it is synthesised since early 1950's. However, sometimes the quality of MgB_2 powder commercially available is not as high as desirable. For example, MgB_2 commercial powders have wider transition in superconductive state [Tsindlekht] and slightly lower T_c than the materials prepared in laboratory from stoichiometric Mg and B powders.

During the last seven month, MgB_2 has been synthesised in various forms: bulk (pollycrystals), thin films, powders, wires, tapes, as well as single crystals.

In Fig. 5 is a schematic picture of the fabrication methods used up to date for MgB_2 thin films, powders, single crystals, wires and tapes.

Typical methods of film fabrications used up to date are: pulsed laser deposition (PLD), co-evaporation, deposition from suspension, Mg diffusion, and magnetron sputtering. Please note that some authors refer to their preparation method as PLD, but they use in fact the Mg diffusion method for B films prepared by PLD. Different substrates have already been used for the deposition of MgB₂ thin films: SiC [Blank]; Si [Brinkman (a)], [Blank], [Zhai (a)], [Zhai (b)], [Plecenik (b)]; LaAlO₃ [Christen], [Zhai (b)]; SrTiO₃ [Eom], [Blank]; MgO [Grassano], [Moon], [Blank], [Ferdeghini]; Al₂O₃ [Grassano], [Christen], [Kang (d)], [Paranthaman (a)], [Wang (a)], [Zeng], [Zhai (b)], [Plecenik (b)], [Kim (a)], [Berenov], [Ferdeghini], [Ermolov]; stainless steel (SS) [Li (a)].

In Table 2, 3, 4 are shown the preparation conditions together with the critical temperatures of films prepared on various substrates by pulsed laser deposition, co-deposition, and Mg diffusion, respectively.

In the case of film fabrication, Mg volatility reflects the need for unheated substrates and Mg enriched targets. Due to magnesium volatility, an essential problem is to establish the minimum deposition and growth temperature at which the film crystallizes into the hexagonal structure, but at which Mg is not lost from the film. A recent report has used thermodynamics to predict the conditions under which MgB₂ synthesis would be possible under vacuum conditions [Liu (d)]. Important information on thermal stability of MgB₂ can be found in an experimental study which measures the MgB₂ decomposition rate [Fan].

In Fig. 6 is presented the critical temperature of films prepared by different methods on different substrates: Al_2O_3 , $SrTiO_3$, Si, SiC, MgO and stainless steel (SS). The reports using sapphire show the highest T_c 's and sharpest transitions by Mg diffusion method [Zhai (b)], [Kim (a)], [Paranthaman (a)], [Kang (d)], [Plecenik (b)], [Wang (a)], [Zhai (b)].

For the same substrate, Al_2O_3 , the thin films prepared by PLD have lower T_c and usually wider transitions [Zeng], [Grassano], [Christen], [Zhai (b)] than the films prepared by Mg diffusion method. In order to prepare better quality films by PLD, the fabrication procedure must be optimised.

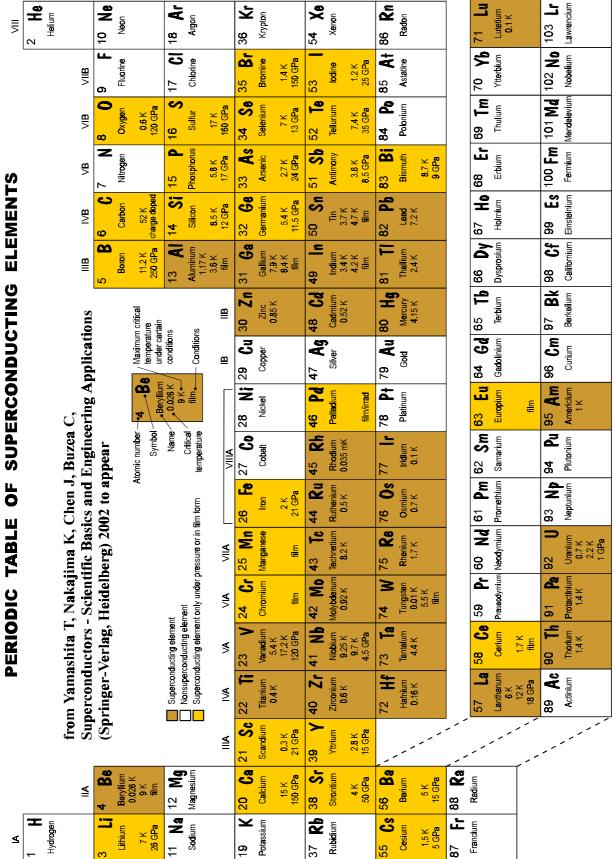


Figure 4. Periodic Table of elements with critical temperature at normal pressure, and maximum critical temperature attained under certain conditions (pressure, film form or charge injected) [Yamashita].

Compound	$T_{c}(K)$	Structure	Ref.	Compound	$T_{c}(K)$	Structure	Ref.
TaB	4	αTlI	1, 2, 3	YB_2C_2	3.6	YB_2C_2	22
NbB	8.25	αTlI	4, 5, 3	LuB ₂ C ₂	2.4	YB_2C_2	22
ZrB	2.8-3.4		3	Ca _{0.67} Pt ₃ B ₂	1.57	$Ba_{0.67}Pt_3B_2$	23
HfB	3.1		3	$Sr_{0.67}Pt_{3}B_{2}$	2.78	$Ba_{0.67}Pt_3B_2$	23
MoB	0.5		3	$Ba_{0.67}Pt_3B_2$	5.6	$Ba_{0.67}Pt_3B_2$	23
MgB ₂	40	AlB ₂	6	$LaRh_3B_2$	2.82	CeCo ₃ B ₂	24
NbB ₂	-	AlB_2	7,8	LaIr ₃ B ₂	1.65	CeCo ₃ B ₂	24
	0.62		9	$LuOs_3B_2$	4.67	CeCo ₃ B ₂	24
NbB _{2.5}	6.4	AlB_2	7	ThRu ₃ B ₂	1.79	CeCo ₃ B ₂	24
$Nb_{0.95}Y_{0.05}B_{2.5}$	9.3	AlB_2	7	ThIr ₃ B ₂	2.09	CeCo ₃ B ₂	24
Nb _{0.9} Th _{0.1} B _{2.5}	7	AlB_2	7	$Sc_{0.65}Th_{0.35}Rh_4B_4$	8.74	CeCo ₄ B ₄	25
MoB_2	-	AlB_2	7,9	YRh ₄ B ₄	11.34	CeCo ₄ B ₄	25
MoB _{2.5}	8.1	AlB_2	7	NdRh ₄ B ₄	5.36	CeCo ₄ B ₄	25
Mo _{0.9} Sc _{0.1} B _{2.5}	9	AlB_2	7	$SmRh_4B_4$	2.51	CeCo ₄ B ₄	25
$Mo_{0.95}Y_{0.05}B_{2.5}$	8.6	AlB ₂	7	$ErRh_4B_4$	8.55	CeCo ₄ B ₄	25
Mo _{0.85} Zr ₀₁₅ B _{2.5}	11.2	AlB_2	7	$TmRh_4B_4$	9.86	CeCo ₄ B ₄	25
Mo _{0.9} Hf _{0.1} B _{2.5}	8.7	AlB_2	7	$LuRh_4B_4$	11.76	CeCo ₄ B ₄	25
Mo _{0.85} Nb _{0.15} B _{2.5}	8.5	AlB_2	7	$ThRh_4B_4$	4.34	CeCo ₄ B ₄	25
TaB ₂	-	-	8, 9	$DyRh_2Ir_2B_4$	4.64	CeCo ₄ B ₄	26
-	9.5		10	$HoRh_2Ir_2B_4$	6.41	CeCo ₄ B ₄	26
BeB ₂	-	AlB ₂	11	$Y_{0.5}Lu_{0.5}Ir_4B_4$	3.21	CeCo ₄ B ₄	26
BeB _{2.75}	0.7	not AlB_2	12	$Ho_{0,1}Ir_4B_{3,6}$	2.12	CeCo ₄ B ₄	26
ZrB ₂	-		9, 10	$ErIr_4B_4$	2.34	CeCo ₄ B ₄	26
-	5.5		8	TmIr ₄ B ₄	1.75	CeCo ₄ B ₄	26
ReB _{1.8-2}	4.5-6.3		13	ErRh ₄ B ₄	4.3	LuRh ₄ B ₄	27
TiB ₂	-		9, 10	TmRh ₄ B ₄	5.4	$LuRh_4B_4$	27
HfB ₂	_		9,10	$LuRh_4B_4$	6.2	$LuRh_4B_4$	27
VB ₂	_		9, 10	$ScRu_4B_4$	7.23	$LuRu_4B_4$	28
CrB ₂	_		9	YRu ₄ B ₄	1.4	$LuRu_4B_4$	20
Mo ₂ B	5.07	θ-CuAl ₂	14	LuRu ₄ B ₄	2.06	$LuRu_4B_4$	29
W102D	4.74	0-CuAl ₂	3	YRh_4B_4	10	$LuRu_4B_4$ LuRu_4B_4	29
WD	3.22	0.0-11	5 14		9.56		29 29
W_2B		θ -CuAl ₂		$Y(Rh_{0.85}Ru_{0.15})_4B_4$		$LuRu_4B_4$ $LuRu_4B_4$	
T _a D	3.1		3 3	$Pr(Rh_{0.85}Ru_{0.15})_4B_4$	2.41		29 20
Ta_2B	3.12			$Eu(Rh_{0.85}Ru_{0.15})_4B_4$	2	$LuRu_4B_4$	29
Re ₂ B	2.8		3, 15	$Dy(Rh_{0.85}Ru_{0.15})_4B_4$	4.08	$LuRu_4B_4$	29
Re ₃ B	4.7		13	Ho(Rh _{0.85} Ru _{0.15}) ₄ B ₄	6.45	$LuRu_4B_4$	29
Ru ₇ B ₃	2.58		3	$ErRh_4B_4$	7.8	$LuRu_4B_4$	30
YB_6	7.1	CaB_6	16	$Er(Rh_{0.85}Ru_{0.15})_4B_4$	8.02	$LuRu_4B_4$	29
LaB ₆	5.7	CaB_6	16	$Tm(Rh_{0.85}Ru_{0.15})_4B_4$	8.38	$LuRu_4B_4$	29
ThB_6	0.74	CaB_6	16	$Lu(Rh_{0.85}Ru_{0.15})_4B_4$	9.16	LuRu ₄ B ₄	29
NdB ₆	3		3	YRu ₂ B ₂ C	9.7	LuNi2B2C	31
ScB ₁₂	0.39	UB_{12}	16	DyNi ₂ B ₂ C	6.2	LuNi2B2C	32
YB ₁₂	4.7	UB_{12}	16	HoNi ₂ B ₂ C	8.7	LuNi2B2C	32
LuB ₁₂	0.48	UB_{12}	16	ErNi ₂ B ₂ C	10.5	LuNi2B2C	32
ZrB ₁₂	5.82	UB_{12}	16	TmNi ₂ B ₂ C	11	LuNi2B2C	32
YRuB ₂	7.8	LuRuB ₂	17, 18	LuNi ₂ B ₂ C	16.1	LuNi2B2C	32
$Y_{0.8}Sc_{0.2}RuB_2$	8.1	LuRuB ₂	17	YNi ₂ B ₂ C	15.6	LuNi ₂ B ₂ C	32
LuRuB ₂	9.99	LuRuB ₂	17, 18	ScNi ₂ B ₂ C	15.6	LuNi ₂ B ₂ C	32
ScOsB ₂	1.34	LuRuB ₂	17, 18	ThNi ₂ B ₂ C	8	LuNi ₂ B ₂ C	32
YOsB ₂	2.22	LuRuB ₂	17, 18	YPd ₂ B ₂ C	23	LuNi ₂ B ₂ C	32
LuOsB ₂	2.66	$LuRuB_2$	17, 18	YPd_2B_2C	14.5	$LuNi_2B_2C$	32
Mo ₂ BC	7.5	Mo ₂ BC	19	YPt ₂ B ₂ C	10	LuNi ₂ B ₂ C	32
	9	Mo ₂ BC	20	$LaPt_2B_2C$	10	$LuNi_2B_2C$ $LuNi_2B_2C$	32
	7	IVIU2DU	20	Lar 12D2C	10	LUINI2D2U	52
Mo _{1.18} Rh _{0.2} BC Nb ₂ BN _{0.98}	2.5	Mo ₂ BC	21	ThPt ₂ B ₂ C	6.5	LuNi2B2C	32

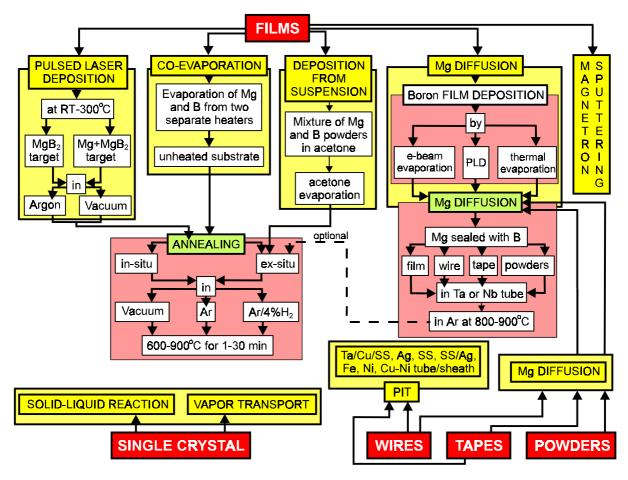


Figure 5. Schematics of the methods of preparation used for magnesium diboride

A recent report on PLD shows that the temperature of the film varies during pulsed laser deposition, the variation depending on the deposition parameters: substrate temperature, pressure in the ablation chamber, deposition rate [Buzea]. This may be an important factor due to Mg volatility.

In addition to sapphire, good quality films can be prepared on $SrTiO_3$ [Eom], Si [Plecenik (b)], and SS [Li (a)]. However, the films prepared on SS have poor adhesion on the substrate [Li (a)].

What is important to note from Fig. 6 is that the most important factor is the deposition method and not the type of substrate. The best method for MgB_2 thin film fabrication has proven to be Mg diffusion method. Why the type of substrate is not so important? Probably because the hexagonal structure of MgB_2 can accommodate substrates with different lattice parameters. However, we expect that further experiments to show a dependence of the critical temperature of MgB_2 with the type of substrate, as the critical temperature varies with the B-B bond length.

For electronic applications it is desirable that films with a high T_c of 39K be made by a single step in-situ process. Usually, the magnesium diboride films with high superconducting temperatures made up to date are fabricated in a two-step process, film deposition followed by annealing.

What is interesting to note is that the Mg diffusion

method is used not only for the fabrication of thin films, but also bulk, powders, wires and tapes. This method consists in Mg diffusion into B with different geometries. Due to the fact that Mg is highly volatile, Mg together with B are sealed in Nb or Ta tubes and heated up to 800-900 C. During this procedure, magnesium diffuses into the boron, increasing the size of the final reacted material.

For practical applications of MgB_2 (such as magnets and cables) it is necessary to develop tapes and wires.

Various research groups have already reported the fabrication of tapes and wires. Several critical issues relevant for practical fabrication of bulk wires remain unresolved. One of them is that MgB_2 is mechanically hard and brittle, therefore the drawing into fine-wire geometry is not possible. The wire and tape fabrication is achieved by two methods: the Mg diffusion and powder-in-tube (PIT) method.

Mg diffusion into B wires is a relatively easy method which can rapidly convert already commercially existent B wires into superconductive MgB_2 wires [Canfield], [Cunningham]. The magnesium diffusion has also attempted for fabricating tapes [Che].

However, the powder-in-tube (PIT) method is the most popular for achieving good quality wires [Glowacki], [Goldacker], [Jin (b)], [Wang (b)] and tapes [Grasso], [Sumption], [Liu (b)], [Song], [Kumakura], [Soltanian].

Reference	Substrate	$\frac{T_{con}(K)}{T_{c0}(K)}$	Preparation conditions	post annealing	Obs.
Blank	SiC	25 21	Mg enrich target, 0.17mbar Ar, preablation of Mg, 4J/cm ² , 10Hz, RT	in-situ annealing, 0.2mbar in Ar at 600°C in Mg -plasma	target sintered in N- flow for 3h at 640°C 10h at 500°C
Brinkman (a)	Si (100)	27 15.5	MgB ₂ un-sintered target, KrF laser, 248nm, 0.17 mbar Ar, 10Hz,	ex-situ annealing in 0.2mbar Ar, increase of T to 600°C in 4 min, cooling to RT at a rate of 50°C/min	
Brinkman	Si	27	MgB2 un-sintered target, KrF	ex-situ annealing in 0.2mbar Ar, increase	
(a)	(100)	11	laser, 248nm, 0.17 mbar Ar, 10Hz,	of T to 600°C in 4 min, cooling to RT at a rate of 50°C/min	
Zhai (a)	Si (100)	25.5 24	stoichiometric targets, 0.1mTorr Ar, 248nm, 1.7-3.3J/cm ² , 15Hz	in-situ annealed in 0.2mTorr Ar/4%H ₂ , heated to 630°C at a rate of 100°C/min, held 20 min, cooled below 200°C at 50°C/min in 1 atm Ar/4%H ₂	films contained micron-size PLD droplets
Zhai (b)	Si	25 21.4	MgB_2 target at 0.2 mTorr Ar/H $_2$	in-situ annealing in vacuum at 630°C for 20 min	
Zhai (a)	Si (100)	25 18	stoichiometric targets, 0.1mTorr Ar, 248nm, 1.7-3.3J/cm ² , 15Hz	in-situ annealed in 0.2mTorr Ar/4%H ₂ , heated to 600°C at a rate of 100°C/min, held 20 min, cooled below 200°C at 50°C/min in 1 atm Ar/4%H ₂	
Blank	Si	24 16	Mg enrich target, 0.17mbar Ar, preablation of Mg, 4J/cm ² , 10Hz, RT	in-situ annealing, 0.2mbar in Ar at 600°C	target sintered in N- flow for 3h at 640°C 10h at 500°C
Blank	MgO	25 23	Mg enrich target, 0.17mbar Ar, preablation of Mg, 4J/cm ² , 10Hz, RT	in-situ annealing, 0.2mbar in Ar at 600°C in Mg -plasma	target sintered in N- flow for 3h at 640°C 10h at 500°C
Eom	SrTiO ₃ (111)	36 34	sintered MgB ₂ targets, deposition at RT with a KrF laser, 248nm, 4J/cm ² , at 10Hz, in 0.3 Pa Ar	ex-situ annealing of films with Mg pellets in an evacuated small Nb tube at 850°C for 15 min, quenched to RT	Mg:B:O ratio 1.0:1.0:0.4;
Eom	SrTiO ₃ (111)	34 30	sintered MgB ₂ targets, deposition at RT with a KrF laser, 248nm, $4J/cm^2$, at 10Hz, in 0.3 Pa Ar	ex-situ annealing of films with Mg pellets wrapped in a Ta envelope, in an evacuated small Nb tube at 750°C for 30 min, quenched to RT	Mg:B:O ratio 1.0:1.2:0.3; $J_c(4.2K,1T)$ =3×10 ⁶ A/cm ² ,
Eom	SrTiO ₃ (111)	34 29	sintered MgB ₂ targets, deposition at RT with a KrF laser, 248nm, 4J/cm ² , at 10Hz, in 0.3 Pa Ar	ex-situ annealing of films with Mg pellets in an evacuated large quartz tube at 750°C for 30 min, quenched to RT	large amount of O in the film due to large volume of quartz tube; Mg:B:O ratio 1.0:0.9:0.7; large Jc
Blank	SrTiO ₃	23 21	Mg enrich target, 0.17mbar Ar, preablation of Mg, 4J/cm ² , 10Hz, RT	in-situ annealing, 0.2mbar in Ar at 600°C in Mg -plasma	target sintered in N- flow for 3h at 640°C 10h at 500°C
Zeng	Al ₂ O ₃ (0001)	38 34	films deposited in 120mTorr Ar at 250-300°C from unsintered targets of Mg:MgB ₂ molar ratio of 4:1; 5J/cm ² , 5Hz	in-situ annealed, heated to 600°C at a rate of 40°C/min, held 10 min, cooled to RT in 20Torr Ar	large Jc; in the annealing step the film thickness decreases indicating evaporation of Mg
Grassano	Al ₂ O ₃	28.6 23.4	MgB ₂ sintered target, 10 ⁻⁸ -10 ⁻⁹ mbar vacuum, deposition at RT	ex-situ annealing in Mg vapors at 650°C, in an evacuated quartz tube for 30 min, quenched to RT	
Zhai (b)	Al_2O_3	28 25	MgB ₂ target at 0.2 mTorr Ar/H ₂	C ex-situ annealed for 1h at 900°C in excess Mg	
Christen	Al ₂ O ₃	26.5 22.5	MgB ₂ /Mg segmented target, deposition at RT, 10^{-4} Torr Ar/4%H ₂ , 1.7-3.3J/cm ² , 15Hz	in-situ annealed of Mg rich MgB ₂ films with Mg cap layer at 0.7 atm Ar/4%H ₂ , heated to 550-600°C at a rate of 100°C/min, held 20 min, quenched to RT	
Zhai (b)	Al ₂ O ₃	25 24	MgB ₂ target at 0.2 mTorr Ar/H ₂	in-situ annealing in vacuum at 600°C for 20 min	
Grassano	Al_2O_3	25 22.9	Mg rich targets, non-sintered, 0.02mbar Ar, 450°C, 30Hz		
Grassano	Al ₂ O ₃	9.4 6.8	MgB ₂ sintered target, 10 ⁻⁸ -10 ⁻⁹ mbar vacuum, deposition at T>RT and T<750°C	ex-situ annealing in Mg vapors at 650°C, in an evacuated quartz tube for 30 min, quenched to RT	

Table.2. Critical temperature and preparation conditions of films deposited by pulsed laser ablation PLD on SiC, Si, MgO, $SrTiO_3$ and Al_2O_3 substrates.

Reference	Substrate	$T_{con}(K) T_{c0}(K)$	Preparation conditions	post annealing	Obs.
Plecenik (b)	Si (100)	35 27	evaporation of Mg and B from two separate resistive heaters on unheated substrates	in-situ annealed in vacuum, at 900°C for 30s, quenched to RT ex-situ annealing in 1 atm Ar, for 15 min at 600°C	the Tc dependence on ex- situ annealing time was studied
Plecenik (b)	Si (100)	27 17	evaporation of Mg and B from two separate resistive heaters on unheated substrates	in-situ annealed in vacuum, at 900°C for 30s, quenched to RT	films contained cracks
Plecenik (b)	Al ₂ O ₃	33.3 32	evaporation of Mg and B from two separate resistive heaters on unheated substrates	ex-situ annealing in Ar, at 600°C for 15 min, quenched to RT	smooth surface
Plecenik (b)	Al ₂ O ₃	26 16	evaporation of Mg and B from two separate resistive heaters on unheated substrates	in-situ annealing in vacuum, at 900°C for 30s, quenched to RT	smooth surface

Table.3. Critical temperature and preparation conditions of films deposited by co-deposition (CD) on Si and Al₂O₃ substrates.

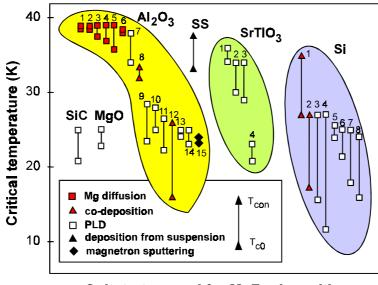
Table 4. Critical temperature and preparation conditions of films deposited by Mg diffusion method on Al₂O₃ substrates.

Reference	Substrate	$T_{con}(K) T_{c0}(K)$	Preparation conditions	Post annealing	Obs.
Zhai (b)	Al ₂ O ₃	39	e-beam evaporated B, reacted with MgB2	B ex-situ annealed	
		38.8	and Mg at 900°C in a Ta tube	for 1 h at 900°C	
Kim (a)	Al_2O_3	39	B film deposited by PLD at RT, sealed with		highly c-axis oriented
	(1 <u>1</u> 02)	38.8	Mg in a Nb tube in Ar, 900°C for 10-30 min in a evacuated quartz tube, quenched to RT		structure with no impurity phase, RRR=2.3; $J_c(5K,0T)=4\times10^7 A/cm^2$, $J_c(15K,5T)=10^5 A/cm^2$
Paranthaman	Al_2O_3	39 38.3	e-beam evaporated B films at RT in 10 ⁻		c-axis and random grains
(a)	(102)	38.6 38	⁶ Torr; B films with MgB ₂ pellets and excess		are observed,
			Mg sealed in a Ta tube, heated in an		$J_{c}(20K,0T)=2\times10^{6}A/cm^{2}$,
			evacuated quartz tube to 600°C, held 5 min,		$J_{c}(20K,1T)=2.5\times10^{5}A/cm^{2}$
			T increased to 890°C, held for 10-20 min,		
			cooled to RT		
Kang (d)	Al_2O_3	39	B film deposited by PLD at RT, sealed with		c-axis oriented films,
	(1 <u>1</u> 02)	37.6	Mg in a Ta tube in Ar, heated in a evacuated quartz tube to 900°C in 5 min, held for 10- 30 min, quenched to RT		$J_c(5K,0T)=6\times10^6 \text{A/cm}^2$, $J_c(35K,0T)=3\times10^5 \text{A/cm}^2$
Plecenik (b)	Al_2O_3	39	B films thermally evaporated, sealed in Nb		
		37	tube with Mg, 3kPa Ar, RT to 800°C in 60 min, kept 30 min, and quenched to RT		
Wang (a)	Al_2O_3	39	PLD deposition of B at 900°C at 6×10 ⁻⁴ Pa	B films with MgB ₂	most grains have c-axis
<u> </u>	(0001)	36	with a XeCl excimer laser; after deposition	pellets wrapped in	orientation
			B films dipped in alcohol to remove B ₂ O ₃	Ta foil, annealed in evacuated quartz tube, at 900°C for 60 min, cooled slowly to RT	
Zhai (b)	Al_2O_3	38.3	e-beam evaporated B, reacted with MgB2	Aex-situ annealed	
		38	and Mg at 900°C in a Ta tube	for 20 min at 900°C	

PIT approach has been used to fabricate metal-clad MgB₂ wires/ribbons using various metals, such as: stainless steel SS [Song], [Kumakura], Cu [Glowacki], Ag [Glowacki], Ag/SS [Glowacki], Ni [Suo], Cu-Ni [Kumakura], Nb, Ta/Cu/SS [Goldacker], Fe [Jin (b)], [Wang (b)], [Soltanian], [Suo]

Usually, the PIT method consists in the following procudure. MgB_2 reacted powder or a mixture of Mg and B powders with stoichiometric composition is packed in various metal tubes or sheaths. These tubes are drwan into wires, cold-worked into ribbons, followed optionally by a heat treatment at 900-1000 °C.

For fabricating metal-clad MgB_2 wires/ribbons, hard but ductile and malleable metals are essential. These metals have to play a role of diffusion barrier for the volatile and reactive Mg. Also, it is important to find a suitable sheath material which does not degrade the superconductivity. Mg and MgB₂ tends to react and combine with many metals, such as Cu, Ag, forming solid solutions or intermetallics with low melting points, which renders the metal cladding useless during sintering of MgB₂ at 900-1000°C. One can see that there are only a small number of metals which are not soluble or do not form intermetallic compounds with Mg [Jin (b)]. These are Fe, Mo, Nb, V, Ta, Hf, W. Of these,



Substrates used for MgB₂ deposition

Figure 6. Critical temperature and critical temperature width for MgB_2 films deposited on different substrates. The data were taken from the references: $Al_2O_3 - 1$ [Zhai (b)], [Kim (a)], 2 [Paranthaman (a)], 3 [Kang (d)], 4, 8, 12 [Plecenik (b)], 5 [Wang (a)], 6, 10, 13 [Zhai (b)], 7 [Zeng], 9, 14 [Grassano], 11 [Christen], 14 [Ermolov]; SrTiO_3 - 1, 2, 3 [Eom], 4 [Blank]; Si - 1, 2 [Plecenik (b)], 3, 4 [Brinkman (b)], 5, 6, 7 [Zhai (b)], 8 [Blank]; MgO - [Blank]; SiC - [Blank]; Stainess Steel (SS) - [Li (a)].

the refractory metals (Mo, Nb, V, Ta, Hf, W) have inferior ductility compared to Fe, which makes iron the best candidate material as a practical cladding metal or diffusion barrier for MgB_2 wire and tape fabrication which includes annealing.

If the annealing process is skipped, more metals could be used as sheaths, their reactivity with Mg being on a secondary plane. A fabrication process with no heat treatment would also reduce the fabrication costs.

In order to improve the superconducting properties of bulk MgB₂, two methods have been used: hot deformation [Handstein], [Frederick], [Indrakanti], [Shields], and high-pressure sintering [Jung (b)], [Takano], [Tsvyashchenko], [Jung (a)].

Single crystals are currently obtained by solid-liquid reaction method from Mg-rich precursor [Jung (c)], under high pressure in Mg-B-N system [Lee (a)], and vapor transport method [Xu].

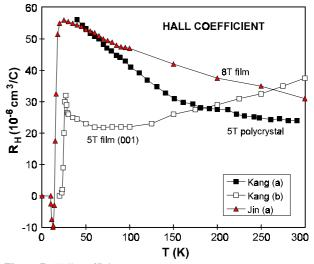


Figure 7. Hall coefficient versus temperature.

4. Hall coefficient

There are only three reports about Hall effect in MgB₂ until now. These are for polycrystals [Kang (a)], c-axis oriented films [Kang (b)], and films without preferential orientation [Jin (a)]. All reports agree with the fact that the normal state Hall coefficient R_H is positive (Fig. 7), therefore the charge carriers in magnesium diboride are holes with a density at 300K of between $1.7 \div 2.8 \times 10^{23}$ holes/cm³, about two orders of magnitude higher than the charge carrier density for Nb₃Sn and YBCO [Kang (a)]. The three reports disagree weather the Hall coefficient in normal state increases or decreases in temperature. For the Hall coefficient measured on the c-axis oriented film [Kang (b)] one can notice a peak just above the transition. In the case of the non-oriented film [Jin (a)] one can notice a sign reversal of $R_{\rm H}$ in the mixed state.

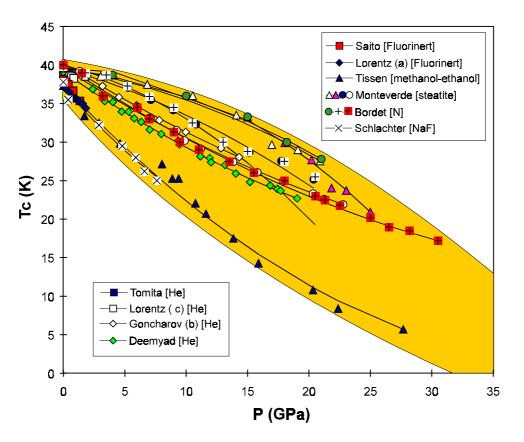


Figure 8. The critical temperature of MgB2 versus applied pressure. The legends indicates the pressure medium used by each author.

5. Pressure dependent properties

5.1. Critical temperature versus pressure

The response of MgB₂ crystal structure to pressure is important for testing the predictions of competing theoretical models, but it also might give valuable clues for guiding chemical substitutions. For example, in simple metals BSC-like superconductors, as Aluminium, critical temperature T_c decreases under pressure due to the reduced electron-phonon coupling energy from lattice stiffening [Gubser]. Also, a large magnitude of the pressure derivative dT_c/dP is a good indication that higher values of T_c may be obtained through chemical means.

The pressure effect on the superconducting transition of MgB_2 is negative to the highest pressure studied. Fig. 8 shows the evolution of the critical temperature with pressure from several references [Bordet], [Deemyad], [Goncharov (b)], [Lorenz (a)], [Lorenz (c)], [Monteverde], [Saito], [Schlachter], [Tissen], [Tomita]. All reports agree with the fact that the critical temperature of MgB_2 is shifted to lower values, giving different rates of decrease $-dT_c/dP$.

 T_c follows a quadratic or linear dependence on applied pressure, decreasing monotonically. Despite the fact that $T_c(P)$ data from different authors differs considerably, in Fig. 8 one can notice a pattern. Samples with lower T_c at zero pressure have a much steeper $T_c(P)$ dependence than the samples with higher T_c . More exactly, the initial slope rate of the samples with lower T_c is about -2 K/GPa, while that of samples with higher $T_{\rm c}$ is about -0.2 K/GPa, as can be seen in Fig. 9 inset.

The initial rate of the derivative $-dT_c/dP$ is invers proportional to pressure, most of the data falling in the quadratic dependence depicted in Fig. 9 inset, in the shadowed region. Several data do not fit this dependence [Monteverde], but taking into account the solid pressure medium (steatite) they used, the quasi-hydrostatic nature of their experiment makes this explainable.

Also, from Fig. 8 can be seen that samples with higher T_c have a negative curvature of $T_c(P)$ dependence, changing to positive for samples with lower T_c . The change in the sign of curvature is illustrated by the derivative $-dT_c/dP(P)$ from Fig. 9.

Taking into account the strong compressibility anisotropy [Bordet], [Prassides], [Goncharov (b)], [Vogt], [Schlachter] which will be described in the next paragraph, it is likely that shear stress of sufficient magnitude will cause important changes in the $T_c(P)$ dependence.

Large shear stresses are generated by changing the pressure on a solid medium, such as steatite [Tomita]. The shear stresses generated in cooling Fluorinert or other liquids with similar melting curve are much smaller, depending on the experimental procedure (cooling rate, change in applied force).

One report shows the existence of a cusp in the $T_c(P)$ dependence at about 9 GPa, the authors attributing it to a pressure-induced electronic transition [Tissen]. However, the data from other reports do not show any cusp.

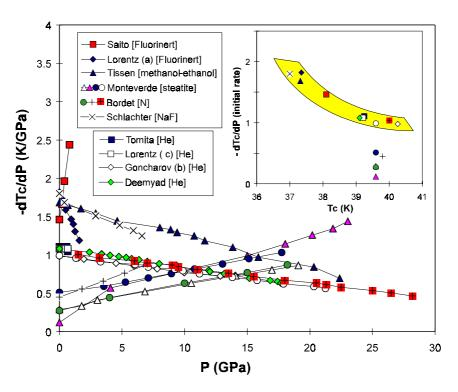


Figure 9. The derivative of critical temperature in pressure of MgB2 versus applied pressure. Inset shows the initial rate of variation of the derivative versus T_c at zero pressure. The legend indicates the pressure medium used by each author.

Schlachter et al. noticed that the pressure effect is fully reversible in a He gas pressure cell while in the diamondanvil cell (DAC) the application of pressure leads to a stronger T_c -decrease than in the He pressure cell, and after the release of pressure a degradation effect with lower T_c and a broader transition compared to the first measurement at ambient pressure occurs [Schlachter]. Such degradation may be explained by shear stresses and uniaxial pressure components, which cannot be avoided in a DAC at low temperatures.

The discrepancy in the T_c dependence by various groups may arise partially due to different pressure transmitting media used in experiments, pointed out in the legend of Figs. 8 and 9. Considering its anisotropic structure, MgB₂ may be sensitive to non-hydrostatic pressure components, which would explain the spread of dTc/dp values reported in the literature.

But more interesting, several authors report different $T_c(p)$ dependencies for different MgB_2 samples measured in the same experimental setup (see for example [Monteverde], [Bordet]), which points toward the Mg nonstoichiometry as an important factor in determining the pressure dependent behavior of the critical temperature.

The reduction of T_c under pressure is consistent with a BCS-type pairing interaction mediated by high-frequency boron phonon modes. This indicates that the reduction of the density of states at the Fermi energy, due to the contraction of B-B and B-Mg bonds, dominates the hardening phonon frequencies that could cause increase of T_c as an external pressure is applied.

A hole-based theoretical scenario for explaining the superconductivity of MgB_2 predicted a positive pressure coefficient on T_c , as a result of decreasing in-plane B-B distance with increasing pressure [Hirsch (a)], [Hirsch (b)], [Hirsch (c)]. This contradicts all experimental data. However, the situation is more complex if pressure also affects the charge transfer between Mg-B, resulting in different responses of the system in the underdoped and overdoped regimes.

5.2. Anisotropic compressibility

Diffraction studies at room temperature under pressure have been performed by a series of authors. Most of the reports study the lattice compression up to 6 GPa [Prassides], [Goncharov (a)], [Vogt], [Schlachter], while there is a report which goes up to 30 GPa [Bordet].

 MgB_2 remains strictly hexagonal until the highest pressure, no sign of structural transition being seen. This is illustrated in the pressure variation of the normalized hexagonal lattice constants a and c from Fig. 10. One notice a clear anisotropy in the bonding of the MgB_2 structure. All reports show that the lattice parameter along c-axis decreases faster with pressure than along a-axis (Fig. 10), demonstrating that the out-of-plane Mg-B bonds are much weaker than in-plane Mg-Mg bonds. This fact is emphasized also by the lattice parameters variation versus temperature (Fig. 13).

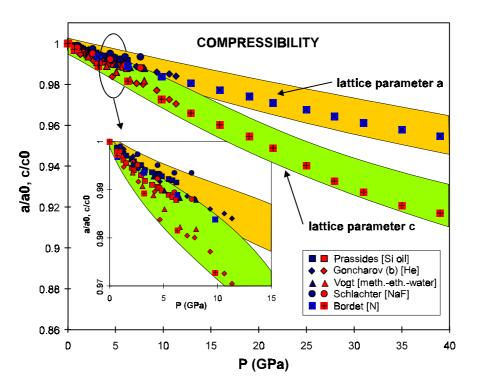


Figure 10. The normalized lattice parameters to the zero pressure value versus applied pressure. Inset shows the same data at lower pressures at an enlarged scale. The legend indicates the pressure medium used by each author.

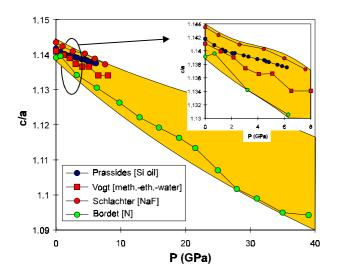


Figure 11. The ratio between the lattice parameters along c- and a-axis versus pressure. Inset shows the same data at lower P. The legend indicates the pressure medium used by each author.

The difference in compressibility values obtained in different reports may arise from the fact of using different pressure-transmitting media: helium [Lorenz (c)], [Tomita], [Goncharov (b)], [Deemyad]; Fluorinert [Lorenz (a)], [Saito]; methanol-ethanol [Tissen]; methanol-ethanol-water [Vogt]; solid pressure medium steatite [Monteverde]; NaF [Schlachter]; silicon oil [Prassides]; and nitrogen [Bordet].

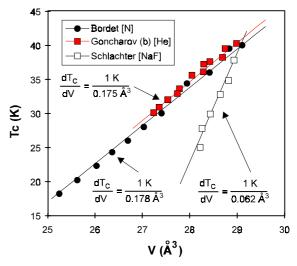


Figure 12. The critical temperature of MgB_2 versus the volume of the unit cell. The data were calculated from Figs. 8 and 10. The legend indicates the pressure medium used by each author.

The compressibility anisotropy decreases linearly with pressure, as illustrated in Fig. 11.

From the critical temperature dependence on applied pressure corroborated with the data of compressibility we calculated the dependence of T_c on the unit cell volume. We plotted $T_c(V)$ in Fig. 12.

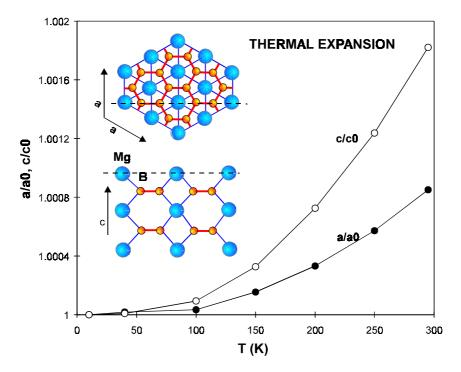


Figure 13. The normalized thermal expansion along a and c-axis. Inset shows the boron-boron and magnesium-boron bonds. The data thermal expansion data are taken from [Jorgensen].

The large value of critical temperature variation with small modification in the unit cell volume demonstrate that Mg-B and B-B bonding distances are crucial in the superconductivity of MgB₂ at such a high T_c compared to other materials. The reduction of critical temperature with 1 K is achieved by lowering the unit cell volume with only 0.17 Å³ deduced from the data of [Bordet] and [Goncharov (b)]. This implies a very sensitive dependence of the superconducting properties to the interatomic distances.

6. Thermal expansion

Thermal expansion, analogous to compressibility, exhibits a pronounced anisotropy, with the c-axis responses substantially higher than a-axis, as illustrated in Fig. 13. The lattice parameter along c-axis increases twice compared to the lattice parameter along a-axis at the same temperature [Jorgensen].

This fact demonstrates that the out-of-plane Mg-B bonds are much weaker than in-plane Mg-Mg bonds.

Band structure calculations clearly reveal that, while strong B-B covalent bonding is retained, Mg is ionized and its two electrons are fully donated to the B-derived conduction band [Kortus]. Then it may be assumed that the superconductivity in MgB_2 is essentially due to the metallic nature of the 2D sheets of boron and high vibrational frequencies of the light boron atoms lead to the high T_c of this compound.

7. Effect of substitutions on critical temperature

The substitutions are important from several points of view. First, it may increase the critical temperature of one compound. Secondly, it may suggest the existence of a related compound with higher T_c . And last but not least, the doped elements which do not lower the T_c considerably may act as pinning centers and increase the critical current density.

In the case of MgB₂, several substitutions have been tried up to date: carbon [Ahn], [Mehl], [Paranthaman (b)], [Takenobu], [Zhang (a)]; aluminium [Bianconi (b)], [Cimberle], [Li (b)], [Lorenz (b)], [Slusky], [Xiang], [Ogita], [Postorino]; lithium, silicon [Cimberle], [Zhao (a)]; beryllium [Felner], [Mehl]; zinc [Kazakov], [Moritomo]; copper [Mehl], [Kazakov]; manganese [Ogita], [Moritomo]; niobium, titanium [Ogita]; iron, cobalt, nickel [Moritomo].

In Fig. 14 is shown T_c versus the doping content, 0<x<0.2, for substitutions with Al, C, Co, Fe, Li, Mn, Ni, Si, and Zn.

The critical temperature decreases at various rates for different substitutions, as can be seen in Figs. 14 and 15. The largest reduction is given by Mn [Moritomo], followed by Co [Moritomo], C [Takenobu], Al [Li (b)], Ni, Fe [Moritomo]. The elements which do not reduce the critical temperature of MgB₂ considerable are Si and Li [Cimberle].

Up to date, all the substitutions alter the critical temperature of magnesium diboride with an exception: Zn, which increases T_c slightly, with less than one degree [Moritomo], [Kazakov]. There are only two reports regarding Zn doping. Both agree with the fact that at a

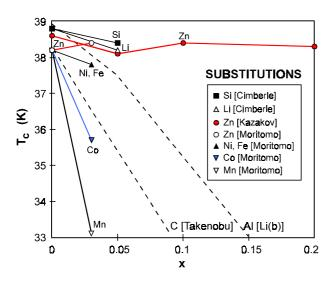


Figure 14. Critical temperature dependence on doping content x for substitutions with Zn, Si, Li, Ni, Fe, Al, C, Co, Mn (0 < x < 0.2).

certain doping level T_c increases, but disagree with the doping level for which this fact occur. This may be due to the incorporation of a smaller amount of Zn than the doping content. Anyway, Zn doping deserves further attention.

In Fig. 15 is shown T_c versus doping level 0 < x < 0.82 for substitutions with C [Zhang], [Takenobu] and Al [Bianconi], [Xiang], [Slusky], [Lorenz (b)], [Li (b)], [Cimberle]. The critical temperature variation versus x for Al reflects the existence of structural transitions at different doping levels, the slopes dT_c/dx from different reports being in agreement with each other.

The investigation of T_c and lattice parameters with Al substitution in $Mg_{1-x}Al_xB_2$, lead to the conclusion that MgB_2 is near a structural instability that can destroy superconductivity [Slusky]. Critical temperature decreases smoothly with increasing x from 0<x<0.1, accompanied by a slight decrease of the c-axis parameter. At x≈1 there is an abrupt transition to a non-superconducting isostructural compound which has a c-axis shortened by about 0.1 Å. The loss of superconductivity associated with decreasing the c-axis length with no change in the cell symmetry suggests that the structure parameters of MgB₂ are particularly important in its superconductivity at high T_c.

In the case of C doping the two reports [Zhang], [Takenobu] disagree with the value of the critical temperature at different doping levels. This may be due to the fact that carbon was not completely incorporated into the MgB₂ structure in the report of Zhang [Zhang (a)].

Also, the existence of different critical temperatures for the starting MgB_2 at zero doping levels may give different $T_c(x)$ behaviours. As it was pointed out previously, we believe Mg nonstoichiometry leads to different critical temperature dependencies versus the applied pressure, therefore we may expect different $T_c(x)$ behaviours as a function of small Mg nonstoichiometry.

However, in order to have a clear picture about the effect of substitutions on MgB_2 more data in a wider range of doping levels are necessary.

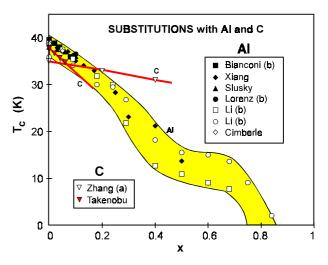


Figure 15. Critical temperature dependence on doping content x for substitutions with Al and C.

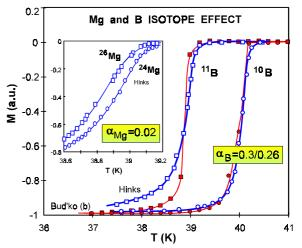


Figure 16. The relative magnetization versus temperature for B isotopically substituted samples. Inset shows Mg isotope effect.

8. Total isotope effect

In Fig. 16 is illustrated the critical temperature of MgB₂ at isotopic substitutions of Mg and B. The large value of the partial boron isotope exponent, α_B , of 0.26 [Bud'ko (b)], 0.3 [Hinks] shows that phonons associated with B vibration play a significant role in MgB₂ superconductivity.

On the other hand, the magnesium isotope effect, α_{Mg} , is very small, 0.02 [Hinks], as can be seen in Fig. 16 inset. This means that the vibrational frequencies of Mg have a low contribution on T_c. The B isotope substitution shifts T_c with about 1K, while the Mg isotope substitution changes T_c ten times less. Overall, the presence of an isotope effect clearly indicates a phonon coupling contribution to T_c. The difference between the value of the total isotope effect $\alpha_T = \alpha_B + \alpha_{Mg} \approx 0.3$ in MgB₂ and the 0.5 BCS-value may be related to the high T_c of this material.

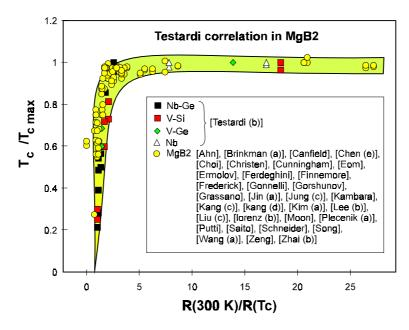


Figure 17. The correlation between the critical temperature of zero resistivity normalized to the onset critical temperature versus the ratio of resistance at 300K to the resistance near T_c .

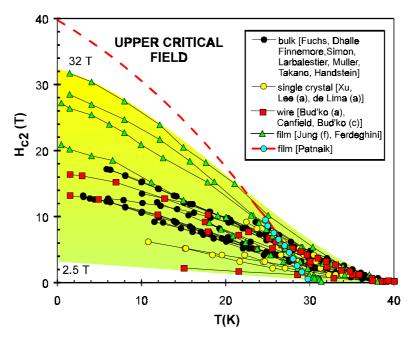


Figure 18. Upper critical field H_{c2} versus temperature T for MgB2 in different configurations: bulk, single crystals, wires, and films.

9. Testardi correlation between T_c and RR

One more proof in favour of a dominant phonon mechanism in MgB_2 superconductivity is the correlation between T_c and the ratio of resistivity at room temperature and near T_c , RR=R(300K)/R(T_c), also known as the Testardi correlation [Testardi (a)], [Testardi (b)], [Poate], [Park].

In 1975 Testardi showed that disorder decreases both λ - the McMillan electron-phonon coupling constant and λ_{tr} - in phonon-limited resistivity of normal transport phenomena, leading to the universal correlation between T_c

and RR [Testardi (a)]. Decreasing T_c , no matter how is achieved, is accompanied by the loss of thermal resistivity (electron-phonon interaction) [Testardi (b)]. The Testardi correlation translates into: samples with metallic behavior will have higher T_c than samples with higher resistivity near T_c .

In Fig. 17 is shown the critical temperature of zero resistivity normalized to the onset critical temperature versus the ratio of resistance at 300K to the resistance near T_c , i.e. the Testardi correlation, for A15 compounds [Testardi (b)] and for MgB₂.

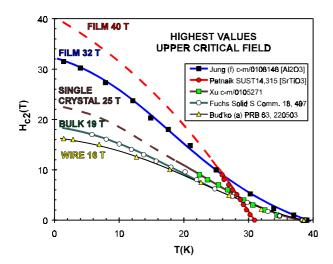


Figure 19. Highest values of $H_{c2}(T)$ for MgB₂ in different geometries (bulk, single crystals, wires, and films).

The data for magnesium diboride were taken from [Ahn], [Brinkman (a)], [Canfield], [Chen (e)], [Choi], [Christen], [Cunningham], [Eom], [Ermolov], [Ferdeghini], [Finnemore], [Frederick], [Gonnelli], [Gorshunov], [Grassano], [Jin (a)], [Jung (c)], [Kambara], [Kang (c)], [Kang (d)], [Kim (a)], [Lee (b)], [Liu (c)], [Lorenz (b)], [Moon], [Plecenik (a)], [Putti], [Saito], [Schneider], [Song], [Wang (a)], [Zeng], and [Zhai (b)].

From Fig. 17 one notices that MgB_2 shows Testardi corelation between the critical temperature and resistivity ratio in normal state and near T_c , being one more proof in favour of a phonon-mediated mechanism in the superconductivity of this compound.

10. Critical fields

10.1. $H_{c2}(T)$ highest values

Measurements of the upper critical field in temperature show a wide range of values for the $H_{c2}(0)$, from 2.5T up to 32T, as depicted in Fig. 18. However, even higher upper critical fields (40T) may be obtained for films with oxygen incorporated [Patnaik]. Unfortunately, due to oxygen alloying, these films have a lower T_c , of about 31K. Although, shortening the coherence length of MgB₂ (Table 1) is the basis of improving high field performances, the ability to maintain high ξ is very advantageous for electronic applications. Understanding and controlling the superconducting properties of MgB₂ by alloying will be crucial in the future applications of this material.

In Fig. 19 are shown the curves $H_{c2}(T)$ with the highest values at low temperatures for MgB₂ in different configurations. The highest values of the upper critical field are achieved for films. The films with the usual critical temperature of 39 K have upper critical fields of $H_{c2}(0) = 32$ T [Jung (f)]. However, films with lower T_c's can reach higher upper critical fields up to 40 T [Patnaik]. The second best values for the upper critical fieldsw are attained by single crystals with $H_{c2}(0) = 25$ T [Xu], followed by bulk

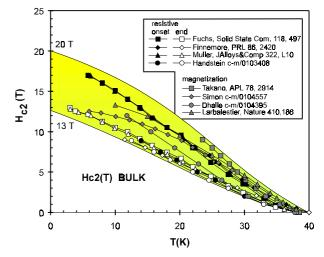


Figure 20. Upper critical field versus temperature for MgB₂ bulk.

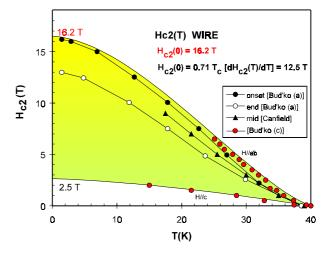


Figure 21. Upper critical field versus temperature for MgB₂ wire.

with $H_{c2}(0) = 19$ T [Takano], [Fuchs] and wires 16 T [Bud'ko (a)].

In Figs. 20-23 are the temperature dependencies of the upper critical field obtained for MgB_2 in different configurations: bulk, wires, films and single crystals, respectively.

In the plot from Fig. 21 can be easily observed that the $H_{c2}(T)$ dependence is linear in a large T-range, saturating at low temperatures.

A particular feature of $H_{c2}(T)$ curve for MgB₂ is the pronounced positive curvature near T_c , similar to the one observed in borocarbides YNi₂B₂C and LuNi₂B₂C, considered superconductors in the clean limit [Shulga (b)].

10.2. $H_{c2}(T)$ anisotropy

Anisotropy is very important both for basic understanding of this material and practical applications, strongly affecting the pinning and critical currents. The question related to the anisotropy degree of MgB_2 is still unresolved, reports giving values ranging between 1.1 and 9.

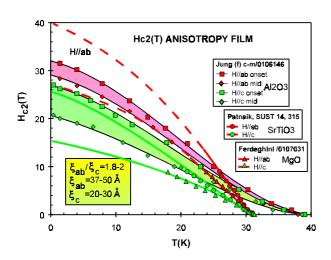


Figure 22. Anisotropic data of H_{c2}(T) for MgB₂ films.

For textured bulk and partially oriented crystallites, the anisotropy ratio $\gamma = H_{c2}^{//ab}/H_{c2}^{//c}$ is reported to be between 1.1 and 1.7 [Handstein], [de Lima (a)], [de Lima (b)]; for c-axis oriented films 1.2 ÷ 2 [Jung (f)], [Ferdeghini], [Patnaik]; in single crystals slightly larger values than in aligned powders or films, between 1.7 ÷ 2.7 [Jung (a)], [Xu], [Lee (a)]; and finally for powders unexpectedly large values, ranging from 5 to 9 [Bud'ko (c)], [Simon].

Generally, the anisotropy of one material can be estimated on aligned powders, epitaxial films or/and single crystals. The method using aligned powders consists in mixing the superconducting powders with epoxy, followed by the alignment in magnetic fields made permanent by curing the epoxy. In order this method to give reliable results, the powders must consist of single crystalline grains with a considerable normal state magnetic anisotropy. Regularly, this method gives underestimates of anisotropy coefficient γ due to uncertainties in the degree of alignment. The c-axis oriented films may also have a certain degree of misorientation, therefore the anisotropy coefficient will be smaller than the real value. Usually, the most reliable values are for single crystals.

Recently, Bud'ko et al. proposed a method of extracting the anisotropy parameter $\gamma = H_{c2}^{max}/H_{c2}^{min}$ from the magnetization M(H,T) of randomly oriented powders [Buk'ko (c)]. Their method is based on two features in $(\partial M/\partial T)_{H}$. The maxim upper critical field H_{c2}^{max} is associated with the onset of diamagnetism at T_c^{max} and the minimum upper critical field H_{c2}^{min} is associated with a kink $\partial M/\partial T$ at lower temperatures, T_c^{min} . In order to prove this method is reliable, they measured the anisotropy coefficient for LuNi₂B₂C and YNBi₂B₂C powders, the data they obtained being in agreement with the previous values reported in the literature. For MgB₂ powders they obtained a very large anisotropy factor $\gamma \approx 6 \div 7$ [Bud'ko (c)].

Still, even higher H_{c2} anisotropy $\gamma=6+9$ was inferred from conduction electron spin resonance measurements on high purity and high residual resistance samples [Simon].

In Fig. 24 are plotted the anisotropic upper critical

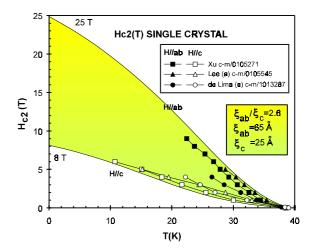


Figure 23. H_{c2}(T) dependence for MgB₂ single crystals.

fields measured for single crystals [Xu], [Lee (a)], powders and wires [Bud'ko (c)] together with the data for bulk [Fucks], [Dhalle], [Finnemore], [Simon], [Handstein], [Larbalestier], [Muller], [Takano].

One can notice that the values for bulk are situated between the anisotropic upper critical field curves for H//ab and H//c. The anisotropic upper critical field value $H_{c2}^{//ab}$ for both single crystals and powders is closed to highest values for bulk, suggesting the upper limit of H_{c2} determined from anisotropy measurements may be closed to the real value for MgB₂.

On the other side, the upper critical field for fields parallel to c-axis $H_{c2}^{//c}$ inferred from non-aligned powders by the new method of Bud'ko et al. [Bud'ko (c)] is much lower than the lowest values obtained for bulk and single crystals, implying an underestimation of $H_{c2}^{//c}$. In order to determine with certainty the anisotropy of MgB₂ more experiments on larger single crystals are necessary.

10.3. Coherence lengths

A comparison between the values of the coherence lengths, the anisotropy parameter γ , and upper critical field determined from experiments performed on aligned powders, thin films, single crystals and randomly aligned powders can be seen in Table 5. In order to deduce the values of the anisotropic coherence lengths from the upper critical fields we used the anisotropic Ginzburg-Landau theory equations: for the magnetic field applied along c-axis $H_{c2}^{//c}=\varphi_0/2\pi\xi_{ab}^2$, and for the magnetic field applied in the abplane $H_{c2}^{//ab}=\varphi_0/2\pi\xi_{ab}\xi_c$, where φ_0 is the flux quantum, ξ_{ab} , ξ_{c} are the coherence lengths along ab plane and c-axis. The previous formulae are in CGS system.

Overall, the coherence lengths values along the abplane range between $\xi_{ab}(0)=3.7\div12.8$ nm and along c-axis between $\xi_c(0)=1.6\div5.0$ nm.

Probably the most reliable data are for single crystals, with $\xi_{ab}(0)=6.1\div6.5$ nm and $\xi_c(0)=2.5\div3.7$ nm.

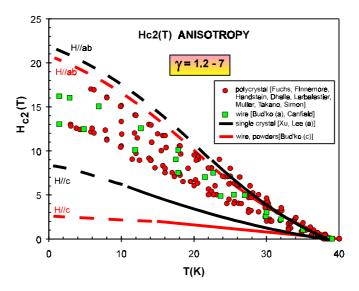


Figure 24. Upper critical field anisotropy versus temperature for MgB₂ single crystals, wire, powders. Notice that the $H_{c2}(T)$ data for MgB₂ bulk falls between the anisotropic dependencies of $H_{c2}(T)$ for H//c and H//ab.

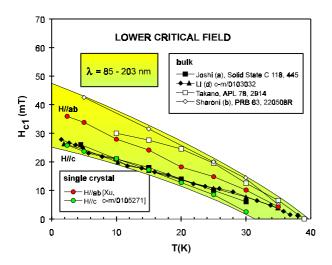


Figure 25. Lower critical field versus temperature.

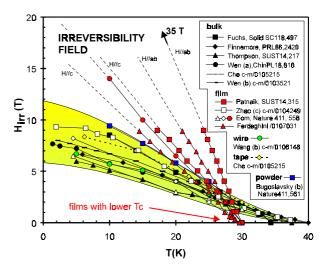


Figure 26. Irreversibility field versus temperature for different geometries of MgB_2 (bulk, film, wire and powder).

Table 5. Anisotropy of the upper critical field and coherence lengths inferred from experiments on aligned powders, thin films, single crystals and randomly aligned powders.

Form	Reference	${\rm H_{c2}}^{/\!/ab}(0)$ [T]	$H_{c2}^{//c}(0)[T]$	$\xi_{ab}(0)[nm]$	$\xi_{c}(0) [nm]$	γ
textured bulk	[Handstein]	12	11	5.5	5.0	1.1
aligned	[de Lima (a)]	11	6.5	7.0	4.1	1.7
crystallites	[de Lima (b)]	12.5	7.8	6.5	4.0	1.6
films	[Jung (f)]	30	24	3.7	3.0	1.25
	[Ferdeghini]	26.4	14.6	4.7	2.6	1.8
	[Patnaik]	22.5	12.5	5.0	2.8	1.8
	[Patnaik]	24.1	12.7	5.0	2.6	1.9
	[Patnaik]	39	19.5	4.0	2.0	2
single	[Jung (a)]	14.5	8.6	6.1	3.7	1.7
crystals	[Xu]	25.5	9.2	6.5	2.5	2.6
	[Lee (a)]					2.7
powders	[Bud'ko (c)]	20	2.5	11.4	1.7	5÷8
	[Simon] ESR	16	2	12.8	1.6	6÷9

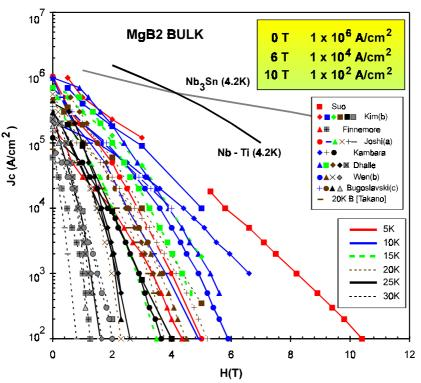


Figure 27. Critical current densities versus magnetic field for MgB₂ bulk samples [Suo], [Kim (b)], [Finnemore], [Joshi (a)], [Kambara], [Dhalle], [Wen (b)], [Bugoslavski (c)], [Takano]. The data for Nb-Ti [Heussner] and Nb₃Sn [Kim (e)] at 4.2 K are shown for comparison.

10.4. Lower critical field $H_{cl}(T)$

The lower critical field data versus temperature is shown in Fig. 24. Most of the values are situated between 25 and 48mT.

The data of anisotropic $H_{c1}^{//ab}$ and $H_{c1}^{//c}$ measured using single crystals [Xu]does not encompass the values for bulk [Joshi (a)], [Li (d)], [Takano], [Sharoni (b)], suggesting that the data for single crystal is not accurate.

The values of the penetration depth deduced from the lower critical field data range between 85 and 203 nm.

10.5. Irreversibility field $H_{irr}(T)$

The knowledge of the irreversibility line is important in potential applications, as non-zero critical currents are confined to magnetic fields below this line.

The irreversibility fields extrapolated at zero temperature range between 6 and 12 T for MgB₂ bulk, films, wires, tapes and powders, as illustrated in Fig. 26. A substantial enhancement of the irreversibility line accompanied by a significantly large J_c between 10^6 to 10^7 A/cm² at 4.2 K and 1 T and have been reported in MgB₂ thin films with lower T_c [Patnaik], [Eom], [Ferdeghini]. These results give further encouragement to the development of MgB₂ for high current applications.

11. Critical current density versus applied magnetic field J_c(H)

11.1. $J_c(H)$ in bulk

Many groups have measured the critical current density and its temperature and magnetic field dependence for different geometrical configurations of MgB₂: powders [Bugoslavsky (b)], [Dhalle], - bulk [Bugoslavsky (c)], [Dhalle], [Finnemore], [Frederick], [Joshi (a)], [Kambara], [Takano], [Wen (b)], - films [Eom], [Johansen], [Kim (a)], [Kim (b)], [Li (a)], [Moon], [Paranthaman (a)], - tapes [Che], [Grasso], [Kumakura], [Soltanian], [Song], [Sumption], - wires [Canfield], [Glowacki], [Goldacker], [Jin (b)], [Wang (b)],.

The consensus which seems to emerge is that, unlike in HTSC, $J_c(T,H)$ in MgB₂ is determined by its pinning properties and not by weak link effects. These pinning properties are strongly field dependent, becoming rather poor in modest magnetic fields. The inductive measurements indicate that in dense bulk samples, the microscopic current density is practically identical to the intra-granular J_c measured in dispersed powders [Dhalle], therefore the current is not limited by grain boundaries [Kawano].

In Fig. 27 are shown data of critical current versus applied magnetic field, $J_c(H)$, for bulk MgB₂ samples, taken at different temperatures, 5, 10, 15, 20, 25 and 30K. We have to mention that most of the J_c data we will present in the followings were inferred from magnetization measurements.

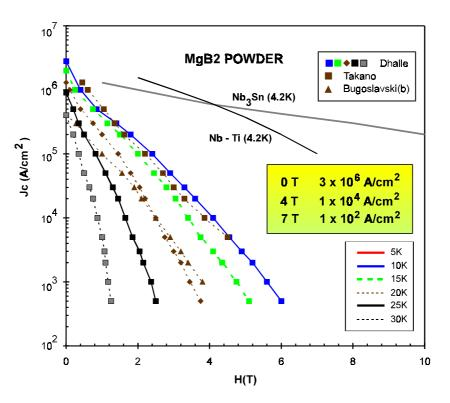


Figure 28. Critical current densities versus magnetic field for MgB₂ powders [Dhalle], [Takano], [Bugoslavski (b)]. The data for Nb-Ti [Heussner] and Nb₃Sn [Kim (e)] at 4.2 K are shown for comparison.

For comparison are shown the $J_c(H)$ data for Nb-Ti [Heussner] and Nb₃Sn [Kim (e)] at 4.2 K. In self fields bulk MgB₂ achieve moderate values of critical current density, up to 10^6 A/cm². In applied magnetic fields of 6 T J_c maintains above 10^4 A/cm², while in 10 T J_c is about 10^2 A/cm².

11.2. $J_c(H)$ in powders

Fig. 28 illustrates the critical current density versus field for MgB₂ powders [Dhalle], [Takano], [Bugoslavski (b)]. Very high current densities can be achieved in low fields, of up to 3×10^{6} A/cm². However, magnetic fields of 7 T quenches the current density to low values - 10^{2} A/cm², J_c(H) having a steeper dependence in field than bulk MgB₂.

11.3. $J_c(H)$ in wires and tapes

In Figs. 29 and 30 are shown the critical current density dependence in magnetic field for MgB_2 wires and tapes, respectively. The data for are taken from references [Canfield], [Che], [Goldacker], [Glowacki], [Jin (b)], [Kumakura], [Soltanian], [Song], [Suo], [Wang (b)].

Compared to bulk and powders MgB₂, the wires and tapes have lower values of J_c in low fields, of about 6×10^5 A/cm². However, the J_c(H) dependence becomes more gradual in field, allowing larger current density values in higher fields, J_c(5T) > 10^5 A/cm². Due to geometrical shielding properties, the tapes can achieve superior currents in relatively high magnetic fields than the wires.

Suo et al. found that annealing of the tapes increases core density and sharpened the superconducting transition, raising J_c by more than a factor of 10 [Suo].

Wang et al. studied the effect of sintering time on the critical current density of MgB_2 wires [Wang (b)]. They found that there is no need for prolonged heat treatment in the fabrication of Fe-clad wires. Several minutes sintering gives the same performances as longer sintering time. Therefore, these findings substantially simplify the fabrication process and reduce the cost for large-scale production of MgB₂ wires.

Jin et al. showed that alloying MgB_2 with Ti, Ag, Cu, Mo, Y, has an important effect upon J_c , despite the fact that T_c remains unaffected or slightly reduced by these elements [Jin (b)]. Iron addition seems to be least damaging, whereas Cu addition causes J_c to be significantly reduced by 2-3 orders of magnitude.

Iron is also beneficial as metal-cladd, as it shields the core from external fields, the shielding being less effective for fields parallel to the tape plane [Soltanian]. When there is no external field, the transport current will generate a self-field surrounding the tape. Because Fe is ferromagnetic, the flux lines will suck into the Fe sheath, particularly at the edges of the tape. Therefore, the sheath will reduce the effect of self-field on I_c . When external fields are applied, the Fe sheath acts as a shield, reducing the effect of external field. Therefore, using Fe-clad tapes may be beneficial for power transmission lines.

In order to increase J_c in wires and tapes, the fabrication process must be optimised by using finer starting powders or by incorporating nanoscale chemically inert particles that would inhibit the grain growth.

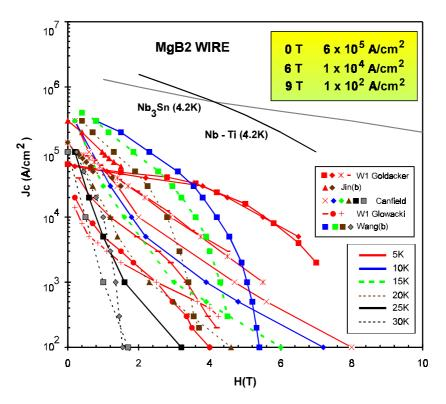


Figure 29. Critical current densities versus magnetic field for MgB_2 wires [Goldacker], [Jin (b)], [Canfield], [Glolwacki], [Wang (b)]. The data for Nb-Ti [Heussner] and Nb₃Sn [Kim (e)] at 4.2 K are shown for comparison.

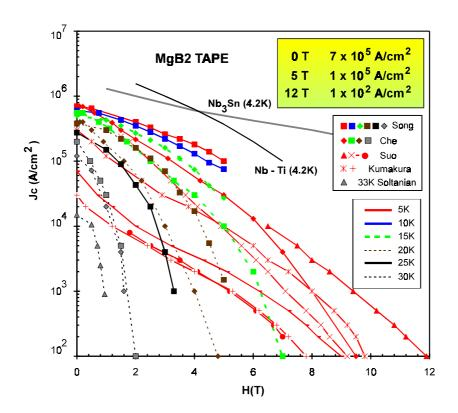


Figure 30. Critical current densities versus magnetic field for MgB_2 tapes [Song], [Che], [Suo], [Kumakura], [Soltanian]. The data for Nb-Ti [Heussner] and Nb₃Sn [Kim (e)] at 4.2 K are shown for comparison.

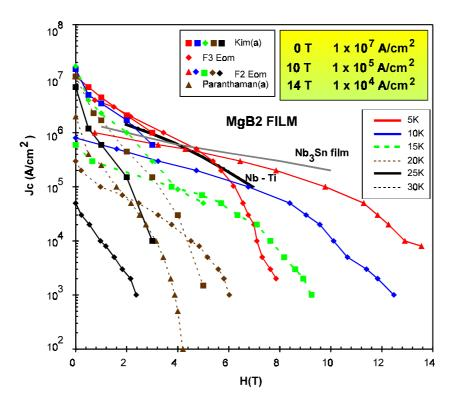


Figure 31. Critical current densities versus magnetic field for MgB_2 films [Kim (a)], [Eom], [Paranthaman (a)]. The data for Nb-Ti [Heussner] and Nb₃Sn [Kim (e)] at 4.2 K are shown for comparison.

11.4. $J_c(H)$ in thin films

In Fig. 31 are shown the values of critical current density versus magnetic field in MgB₂ films [Kim (a)], [Eom], [Paranthaman (a)]. To our great surprise, the data for thin films have given us the proof that the performances of MgB₂ can rival and perhaps eventually exceed that of existing superconducting wires. One can see in Fig. 31 that in low fields, the current density in MgB₂ is higher [kim (a)], [Eom] than the current in Nb₃Sn films [Kim (e)] and Nb-Ti [Heussner]. In larger magnetic fields Jc in MgB₂ decreases faster than for Nb-Sn and Nb-Ti superconductors. However, a Jc of 10^4 A/cm² can be attained in 14T for films with oxygen and MgO incorporated [Eom].

These high current densities, exceeding 1 MA/cm², measured in films [Kim (a)], [Eom], demonstrate the potential for further improving the current carrying capabilities of wires and tapes.

11.5. Highest $J_c(H)$ at different temperatures

As we can see in Figs. 27-31, MgB_2 has a great potential for high-current and high-field applications, as well as microelectronics. Josephson junctions may be much easier to fabricate that those made from HTSC, having the performances of conventional superconductors (Nb, NbN), but operate at much higher temperatures.

In particular, as illustrated in Fig. 32, MgB₂ has similar performances regarding critical current density in low temperatures with best existing superconductors.

Up to date several authors succeeded in improving J_c of MgB₂ by: oxygen alloying [Eom], proton irradiation [Bugoslavsky (b)], while other studied the influence of doping [Jin (b)] or sample preparation [Dhalee] on J_c .

To take advantage of the relatively high T_c of 39 K of MgB₂, it is important to have high J_c values at temperatures above 20 K. The boiling point of H at atmospheric pressure is 20.13 K, so that is possible to use liquid hydrogen as cryogen for cooling MgB₂. In Fig. 33 are shown the best values of Jc(H) for temperatures of 25 K and 30 K, respectively. For applications at above 20 K it is necessary to improve the flux-pinning properties through structural and microstructural modifications. For example, chemical doping, introduction of precipitates, atomic-scale control of defects such as vacancies, dislocations, grain boundaries.

11.6. Absence of weak links

Many magnetization and transport measurements show that MgB_2 does not exhibit weak-link electromagnetic behavior at grain boundaries [Larbalestier] or fast flux creep [Thompson], phenomena which limit the performances of high-T_c superconducting cuprates.

As stated previously, high critical current densities have been observed in bulk samples, regardless of the degree of grain alignment [Kim (b)], [Suo]. This would be an advantage for making wires or tapes with no degradation of J_c , in contrast to the degradation due to grain boundary induced weak-links which is a common and serious problem in cuprate high temperature superconductors.

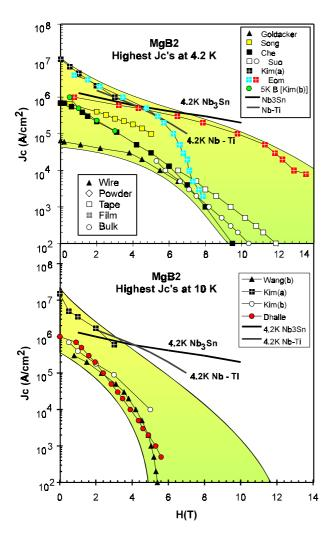


Figure 32. Highest critical current densities versus magnetic field for MgB₂ at 4.2K and 10 K. Data at 4.2 K are taken from [Goldacker], [Song], [Che], [Suo], [Kim (a)], [Eom], [Kim (b)]; data at 10K are taken from [Wang (b)], [Kim (a)], [Kim (b)], [Dhalle]. The data for Nb-Ti [Heussner] and Nb₃Sn [Kim (e)] at 4.2 K are shown for comparison.

In Fig. 34 is illustrated the absence of weak links in MgB_2 . The transport measurements in high magnetic fields of dense bulk samples yields very similar J_c values as the inductive measurements [Dhalle], [Kim (b)]. This confirms that the inductive current flows coherently throughout the sample, unaffected by grain boundaries. Therefore the flux motion will determine J_c dependence in field and temperature.

Jin et al. [Jin (b)] found that some materials used as tubes or sheaths in the PIT method dramatically reduce the critical current of MgB_2 . Although magnesium diboride itself does not show the weak-link effect, contamination does result in weak-link -like behaviour.

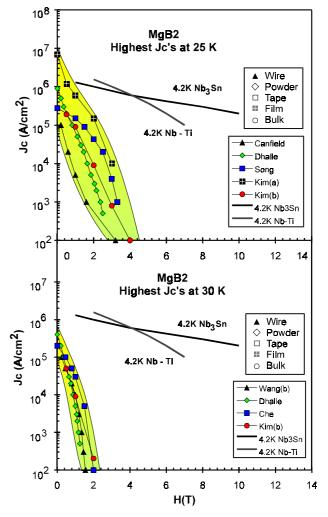


Figure 33. Highest critical current densities versus magnetic field for MgB_2 at 25K and 30K. Data at 25K are taken from [Canfield], [Dhalle], [Song], [Kim (a)], [Kim (b)]; data at 30K are taken from [Wang (b)], [Dhalle], [Che], [Kim (b)]. The data for Nb-Ti [Heussner] and Nb₃Sn [Kim (e)] at 4.2 K are shown for comparison.

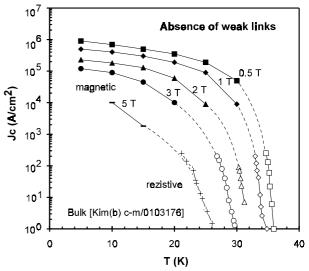


Figure 34. Critical current density dependence in magnetic field. data taken from resistive and magnetic measurements [Kim (b)].

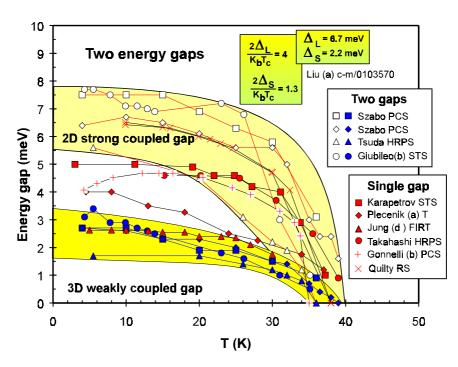


Figure 35. Energy gap dependence on temperature obtained from point contact spectroscopy (PCS), high-resolution photoemission spectroscopy (HRPS), scanning tunneling spectroscopy (STS), tunneling (T), far-infrared transmission (FIRT), Raman spectroscopy (RS) experiments. Data are taken from references [Szabo], [Tsuda], [Giubileo (b)], [Karapetrov], [Plecenik (a)], [Jung (d)], [Takahashi], [Laube], [Gonnelli (b)], [Quilty].

12. Energy gap

There is no consensus yet about the gap values in MgB_2 and weather or not this material has a single anisotropic gap or a double gap, as shown in Fig. 34.

Energy gap values have been inferred by using tunneling spectroscopy [Karapetrov], [Sharoni (b)], [Sharoni (a)], [Chen (a)], [Giubileo (a)], [Giubileo (b)], [Rubio-Bollinger], point contact tunneling [Schmidt], [Szabo], [Laube], [Zhang (b)], [Gonnelli (b)], specific heat studies [Kremer], [Walti], [Wang (c)], [Bauer], [Junod], [Fisher], [Bouquet (b)], high-resolution photoemission spectroscopy (HRPS) [Takahashi], [Tsuda], far-infrared transmission studies (FIRT) [Gorshunov], [Jung (d)], [Kaindl], Raman spectroscopy [Chen (c)], [Quilty], tunneling junctions [Plecenik (a)]. Energy gaps in superconductors are usually investigated by spectroscopic techniques, which are subject to errors associated with surface impurities or non-uniformity. In the case of MgB₂ the gap structure is so pronounced that specific heat measurements can be used to infer its values.

As shown in Fig. 35, several experiments measured a single gap, with values between $2.5 \div 5$ meV, while latest experiments claim to have brought some clarification about the gap features in MgB₂. According to tunneling spectroscopy [see Giubileo (a)], point contact spectroscopy [Szabo], and Raman scattering [Chen (c)], there is evidence, suggested earlier by Liu et al. [Liu (a)], of two distinct gaps associated with the two separate segments of the Fermi surface [Belashchenko]. The width values of these two gaps were determined to be between $1.8 \div 3$ meV

for the small 3D weakly coupled gap, and between 5.8÷7.7 meV for the large strongly coupled gap.

Specific heat measurements [Wang (c)], [Bouquet (a)], [Bouquet (b)] show that it is necessary to involve either two gaps or a single anisotropic gap [Haas] to describe the data.

Microwave measurements results can be explain by the existence of an anisotropic superconducting gap or the presence of a secondary phase, with lower gap width, in some of the MgB₂ samples [Zhukov (c)].

13. Conclusions

To summarise, in this article we presented a review of the main normal and superconducting properties of magnesium diboride. MgB_2 has an unusual high critical temperature of about 40K among binary compounds, with an AlB_2 -type structure with graphite-type boron layers separated by hexagonal close-packed layers of Mg. The presence of the light boron as well as its layered structure may be important factors which contribute to superconductivity at such a high temperature for a binary compound.

According to initial findings, MgB_2 seemed to be a low-T_c superconductor with a remarkably high critical temperature, its properties resembling that of conventional superconductors rather than of high-T_c cuprates. This include isotope effect, a linear T- dependence of the upper critical field with a positive curvature near T_c (similar to borocarbides), a shift to lower temperatures of both T_c(onset) and T_c(end) at increasing magnetic fields as observed in resistivity R(T) measurements. On the other hand, the quadratic T-dependence of the penetration depth $\lambda(T)$, as well as the sign reversal of the Hall coefficient near T_c , indicates unconventional superconductivity similar to cuprates.

Several other related materials are known to be superconductive, but MgB₂ holds the record of T_c in its class. The hope that the critical temperature could be raised above 40K initiated a search for superconductivity in similar compounds, up to now several materials being discovered to superconduct: TaB₂ (T_c=9.5K), BeB_{2.75} (T_c=0.7K), C-S composites (T_c=35K), and the elemental boron under pressure (T_c=11.2K).

As a guide in the search for new related superconducting materials, we suggest several issues to be taken into account. First, one should try several compositions, as the superconductivity may arise only in nonstoichiometric compounds. Secondly, the contamination by non-reacted simple elements or other phases has to be ruled out by comparing the critical temperature of the new compound with the T_c of the simple elements contained in the composition, and with other possible phases. In order to make easier the search for new superconducting borides, we gave updated information on T_c of binary and ternary borides, as well as for simple chemical elements.

In Table 6 is presented a list with the most important parameters of MgB₂. In the followings we will sumarise this review. Up to date, MgB₂ has been synthesised as bulk, single crystals, thin films, tapes and wires. Thin films are fabricated by PLD, co-evaporation, deposition from suspension, magnetron sputtering and Mg diffusion. The highest critical temperatures and sharpest transitions are achieved by Mg diffusion method. This method is also used for fabrication of powders, wires and tapes. The most popular method for wires and tapes fabrication is the powder-in-tube PIT method. Several metal-cladding have been tried, the best results being achieved by iron. Other metals are reacting with Mg during a post-annealing process. High enough current densities can be achieved by skipping the sintering, which makes cheaper the fabrication process and expands the range of metals used in cladding. Single crystals are currently obtained by solid-liquid method, under high pressure, and by vapor-transport method. The charge carriers in MgB₂ are holes with a hole density at 300K between $1.7 \div 2.8 \times 10^{23}$ holes/cm³. The critical temperature of MgB2 decreases under pressure, the compound remaining hexagonal until the highest pressure studied. T_c(P) data differs considerably for different authors. However, a pattern emerges in the T_c(P) dependence: samples with lower T_c at zero pressure have a positive curvature and a much steeper dependence than samples with higher T_c, which show a negative curvature. The initial rate of the critical temperature derivative in pressure -dT_c/dp range between -1.1 and -2, being inverse proportional to pressure. The observed $T_c(P)$ may correlate with Mg nonstoichiometry in this compound. In order to clarify this subject, data which specify the correlation between T_c and the Mg nonstoichiometry are necessary. MgB₂ shows anisotropic compressibility and thermal expansion, with the c-axis responses substantially higher than a-axis. This fact demonstrates that out-of-plane Mg-B bonds are much weaker than in-plane bonds.

Table 6. List of superconducting parameters of MgB₂

Parameter	Values
critical temperature	$T_c = 39 \div 40 \text{ K}$
hexagonal lattice	a = 0.3086 nm,
parameters	b = 0.3524 nm
theoretical density	$\rho = 2.55 \text{ g/cm}^3$
pressure coefficient	$dT_c/dP = -1.1 \div 2 \text{ K/GPa}$
carrier density	$n_s = 1.7 \div 2.8 \times 10^{23} \text{ holes/cm}^3$
isotope effect	$\alpha_{\rm T} = \alpha_{\rm B} + \alpha_{\rm Mg} = 0.3 + 0.02$
resistivity near T_c	
-	
resistivity ratio	$RR = \rho(40K)/\rho(300K) = 1 \div 27$
upper critical field	$H_{c2}//ab(0) = 14 \div 39 \text{ T}$
	$H_{c2}//c(0) = 2 \div 24 \text{ T}$
lower critical field	$H_{c1}(0) = 27 \div 48 \text{ mT}$
irreversibility field	$H_{irr}(0) = 6 \div 35 \text{ T}$
coherence lengths	$\xi_{ab}(0) = 3.7 \div 12 \text{ nm}$
	$\xi_{\rm c}(0) = 1.6 \div 3.6 \text{ nm}$
penetration depths	$\lambda(0) = 85 \div 180 \text{ nm}$
energy gap	$\Delta(0) = 1.8 \div 7.5 \text{ meV}$
Debye temperature	$\Theta_{\rm D} = 750 \div 880 \ {\rm K}$
critical current	$J_{c}(4.2K,0T) > 10^{7} \text{ A/cm}^{2}$
densities	$J_{c}(4.2K,4T) = 10^{6} \text{ A/cm}^{2}$
	$J_{c}(4.2K,10T) > 10^{5} \text{ A/cm}^{2}$
	$J_{c}(25K,0T) > 5 \times 10^{6} \text{ A/cm}^{2}$
	$J_c(25K,2T) > 10^5 \text{ A/cm}^2$

Critical temperature decreases at various rates for substitutions with Si, Li, Ni, Fe, Co, Mn, while Zn doping seems to slightly increase T_c at a certain doping level (less than 1K). The total isotope effect $\alpha = 0.32$ and Testardi correlation between T_c and resistivity ratio RR seems to point out towards a phonon-mediated mechanims. High upper critical fields values of $H_{c2}(0)=39T$ may be attained for films with lower T_c (31K). Single crystals give second best values for the upper critical fields $H_{c2}(0)=25T$, followed by bulk $H_{c2}(0)=19T$ and wires $H_{c2}(0)=16T$. For textured bulk and partially oriented crystallites, the anisotropy ratio $\gamma = H_{c2}^{//ab}/H_{c2}^{//c}$ is reported to be between 1.1 and 1.7; thin films give values of $1.2 \div 2$; single crystals show slightly higher values than in aligned powders or films, between $1.7 \div 2.7$; while measurements on nonaligned powders give unexpectedly large values, ranging from 5 to 9. Lower critical field data range between 25 and 48 mT, with penetration depths in the range 85-203 nm. The highest values of current density are obtained in MgB_2

thin films with incorporated impurities (O, MgO), showing similar or higher performances than the best existing superconducting wires. The high critical current densities attained in thin films give hopes for improving the current carrying capabilities of wires and tapes.

Altogether, relative low costs of fabrication, high critical currents and fields, large coherence lengths, its high critical temperature of 39K, absence of weak-links, makes MgB_2 a promising material for applications at above 20.13K, the temperature of boiling hydrogen at normal pressure.

In conclusion, in this article we have presented a review on MgB₂ normal and superconducting properties from studies appeared during the last seven month, from January until July. Since the progress in this field has been so wide and fast, it is possible that we may have unintentionally omitted some of the data. Also, despite the fact some issues have been studied in the literature, we did not cover it in this review, from special reasons. This may include microwave properties [Hakim], [Joshi (b)], [Lee (b)], [Zhukov (a)], [Nefyodov], [Klein], irradiation-induced properties [Karkin], [Bugoslavsky (b)], Josephson properties [Brinkman (b)], [Gonnelli (a)], [Burnell], [Zhang (b)]. These issues will be discussed in a later review to be included as a special chapter in our book [Yamashita] Nevertheless, we tried to update this review with the latest information in the field, hoping the reader will be provided with the current situation and trends that are to be pursued in the near future. For orientation purpose, in the reference list we cite all the MgB₂ studies appeared to our knowledge in printed or electronic format.

Acknowledgments

This work was supported by CREST (Core Research for Evolutional Science and Technology) of Japan Science and Technology Corporation (JST) and JSPS (Japan Society for the Promotion of Science).

References

- Ahn J S and Choi E J 2001 Preprint, Carbon substitution effect in MgB₂, cond-mat/0103169
- Akimitsu J 2001 Symposium on Transition Metal Oxides, 10 January 2001, Sendai, Japan
- Alexandrov A S 2001 Preprint, Nonadiabatiic superconductivity in MgB₂ and cuprates, cond-mat/0104413
- An J M and Pickett W E 2001, Superconductivity of MgB₂: Covalent Bonds Driven Metallic, Phys. Rev. Lett. **86** 4366
- Antropov V P, Belashchenko K D, van Schilfgaarde M and Rashkeev S N 2001 Preprint, Electronic Structure, Bonding and Optical Spectrum of MgB₂, condmat/0107123
- Ascroft N W 1968 Ascroft N W 1968 Phys. Rev. Lett. 21 1748
- Bardeen J, Cooper LN and Schrieffer J R 1957 Phys. Rev. 108 1175
- Bascones E and Guinea F 2001 Preprint, Surface effects in multiband superconductors. Application to MgB₂, cond-mat/0103190, to appear in Phys. Rev. B
- Baskaran G 2001 Preprint, RVB contribution to superconductivity in MgB₂, cond-mat/0103308

- Bauer E, Paul Ch, Berger St, Majumdar S, Michor H, Giovannini M, Saccone A and Bianconi A 2001, Thermal conductivity of superconducting MgB₂, J. Phys. Cond. Matter. 13 L487
- Belashchenko K D, Antropov V P and Rashkeev S N 2001, Anisotropy of p states and ¹¹B nuclear spin-lattice relaxation in (Mg,Al)B₂, Phys. Rev. **B 64** 132506
- Berenov A, Lockman Z, Qi X, Bugoslavsky Y, Cohen L F, Jo M H, Stelmashenko N A, Tsaneva V N, Kambara M, Hari Babu N, Cardwell D A, Blamire M G and MacManus-Driscoll J L 2001 Preprint, Growth of Strongly Biaxially Aligned MgB₂ Thin Films on Sapphire by Post-annealing of Amorphous Precursors, cond-mat/0106278
- Bester G and Fahnle M 2001 Preprint, Ab-initio investigation of the covalent bond energies in the metallic covalent superconductor MgB₂ and in AlB₂, cond-mat/0105107
- Bhide M K, Kadam R M, Sastry M D, Singh A, Sen S, Aswal D K, Gupta S K and Sahni V C 2001 Magnetic field dependent microwave absorption studies on a MgB₂ superconductor, Supercond., Sci & Technol. 14 572
- Bianconi (a) A, Saini N L, Di Castro D, Agrestini S, Campi G, Saccone A, De Negri S, Giovannini M and Colapietro M 2001 Preprint, High T_c superconductivity at a critical strain and charge density in diborides, cond-mat/0102410
- Bianconi (b) A, Di Castro D, Agrestini S, Campi G, Saini N L, Saccone A, De Negri S and Giovannini M 2001 Preprint, A Superconductor Made by a Metal Heterostructure at the Atomic Limit Tuned at the "Shape Resonance": MgB₂, cond-mat/0103211
- Blank D H A, Hilgenkamp H, Brinkman A, Mijatovic D, Rijnders G and Rogalla H 2001, Superconducting Mg-B films by pulsed laser deposition in an in-situ two-step process using multi-component targets, Appl. Phys. Lett. 79 394
- Bohnen K P, Heid R and Renker B 2001, Phonon dispersion and electron-phonon coupling in MgB₂ and AlB₂, Phys. Rev. Lett. **86** 5771
- Bordet P, Mezouar M, Nunez-Regueiro M, Monteverde M, Nunez-Regueiro M D, Rogado N, Regan K A, Hayward M A, He T, Loureiro S M and Cava R J 2001 Preprint, Absence of a structural transition up to 40 Gpa in MgB₂ and the relevance of magnesium non-stoichiometry, cond-mat/0106585, to appear in Phys. Rev. B
- Bouquet (a) F, Fisher R A, Phillips N E, Hinks D G and Jorgensen J D 2001 *Preprint*, *Specific Heat of Mg¹¹B*₂, cond-mat/0104206
- Bouquet (b) F, Wang Y, Fisher R A, Hinks D G, Jorgensen J D, Junod A and Phillips N E 2001 Preprint, Phenomenological two-gap model for the specific heat of MgB₂, cond-mat/0107196
- Brinkman (a) A, Mijatovic D, Rijnders G, Leca V, Smilde H J H, Oomen I, Golubov A A, Roesthuis F, Harkema S, Hilgenkamp H, Blank D H A and Rogalla H 2001, Superconducting thin films of MgB₂ on Si by pulsed laser deposition, Physica C 353 1
- Brinkman (b) A, Veldhuis D, Mijatovic D, Rijnders G, Blank D H A, Hilgenkamp H and Rogalla H 2001 Preprint, Superconducting Quantum Interference Device based on MgB₂ nanobridges, cond-mat/0105535
- Bud'ko (a) S L, Petrovic C, Lapertot G, Cunningham C E, Canfield P C, Jung M-H and Lacerda A H 2001, Magnetoresistivity and H_{c2}(T) in MgB₂, Phys. Rev. B 63 220503
- Bud'ko (b) S L, Lapertot G, Petrovic C, Cunningham C E, Anderson N and Canfield P C 2001, Boron isotope effect in superconducting MgB₂, Phys. Rev. Lett. 86 1877
- Bud'ko (c) S L, Kogan V G and Canfield P C 2001 Preprint, Determination of superconducting anisotropy from magnetization data on random powders as applied to

- Bugoslavsky (a) Y, Perkins G K, Qi X, Cohen L F and Caplin A D 2001, Vortex dynamics in superconducting MgB₂ and prospects for applications, Nature 410 563
- Bugoslavsky (b) Y, Cohen L F, Perkins G K, Polichetti M, Tate T J, Gwilliam R and Caplin A D 2001, Enhancement of the high-field critical current density of superconducting MgB₂ by proton irradiation, Nature **411** 561
- Bugoslavsky (c) Y, Perkins G K, Qi X, Cohen L F and Caplin A D 2001 Preprint, Critical currents and vortex dynamics in superconducting MgB₂, cond-mat/0102353
- Burnell G, Kang D-J, Lee H N, Moon S H, Oh B and Blamire M G 2001 Preprint, Planar Superconductor-Normal-Superconductor Josephson Junctions in MgB₂, condmat/0106562
- Buzea C, Wang H B, Nakajima K, Kim S J, Yamashita T 1999, Comprehensive study of the film surface temperature and plasma thermo-kinetics during La_{1.85}Sr_{0.15}CuO₄ deposition by laser ablation, J. Appl. Phys. **86** 2856.
- Callcott T A, Lin L, Woods G T, Zhang G P, Thompson J R, Paranthaman M and Ederer D L 2001, Soft x-ray spectroscopy measurements of the p-like density of states of B in MgB₂ and evidence for surface boron oxides on exposed surfaces, Phys. Rev. **B 64** 132504
- Canfield P C, Finnemore D K, Bud'ko S L, Ostenson J E, Lapertot G, Cunningham C E and Petrovic C 2001, Superconductivity in dense MgB₂ wires, Phys. Rev. Lett. **86** 2423
- Cappelluti E, Ciuchi S, Grimaldi C, Pietronero L and Strossler S 2001 Preprint, High T_c superconductivity in MgB₂ by nonadiabatic pairing, cond-mat/0105351
- Cava R J et al. 1994 Nature 367 252
- Che G C, Li S L, Ren Z A, Li L, Jia S L, Ni Y M, Chen H, Dong C, Li J Q, Wen H H and Zhao Z X 2001 Preprint, Preparation and Superconductivity of a MgB₂ Superconducting Tape, cond-mat/0105215
- Chen (a) C T, Seneor P, Yeh N C, Vasquez R P, Jung C U, Park M S, Kim H J, Kang W N and Lee S I 2001 Preprint, Spectroscopic Evidence for Anisotropic S-Wave Pairing Symmetry in MgB₂, cond-mat/0104285
- Chen (b) X H, Xue Y Y, Meng R L and Chu C W 2001 *Preprint*, *Penetration Depth and Anisotropy in MgB*₂, condmat/0103029, to appear in *Phys. Rev.* **B**
- Chen (c) X K, Konstantinovic M J, Irwin J C, Lawrie D D and Franck J P 2001 Preprint, Investigation of the Superconducting Gap in MgB₂ by Raman Spectroscopy, cond-mat/0104005, to appear in Phys. Rev. Lett.
- Chen (d) X L, Tu Q Y, He M, Dai L and Wu L 2001, The bond ionicity of MB₂ (M = Mg, Ti, V, Cr, Mn, Zr, Hf, Ta, Al and Y), J. Phys. Cond. Matter. 13 L723
- Chen (e) X H, Wang Y S, Xue Y Y, Meng R L, Wang Y Q and Chu C W 2001 Preprint, Correlation between the residual resistance ratio and magnetoresistance in MgB₂, cond-mat/0107154
- Choi E S, Kang W, Kim J Y, Park M S, Jung C U, Kim H J and Lee S I 2001 Preprint, Pressure dependent thermoelectric power of MgB₂ superconductor, cond-mat/0104454
- Christen H M, Zhai H Y, Cantoni C, Paranthaman M, Sales B C, Rouleau C, Norton D P, Christen D K and Lowndes D H 2001, Superconducting magnesium diboride films with $T_c=24K$ grown by pulsed laser deposition with in situ anneal, Physica C 353 157
- Cimberle M R, Novak M, Manfrinetti P and Palenzona A 2001 Preprint, Magnetic characterization of sintered MgB2 samples: effect of the substitution or doping with Li, Al and Si, cond-mat/0105212

- Cooper A S, Corenzwit E, Longinotti L D, Matthias B T and Zachariasen W H 1970 Proc. Natl. Acad. Sci. U.S.A. 67 313.
- Cordero F, Cantelli R, Giunchi G and Ceresara S 2001, A search for incipient lattice instabilities in MgB₂ by anelastic spectroscopy, Phys. Rev. B 64 132503
- Cunningham C E, Petrovic C, Lapertot G, Bud'ko S L, Laabs F, Strazheim W, Finnemore D K and Canfield P C 2001, Synthesis and processing of MgB₂ powders and wires, Physica C 353 5
- da Silva R, Torres J H S and Kopelevich Y 2001 Preprint, Superconductivity at 35 K in Graphite-Sulfur Composites, cond-mat/0105329
- de Lima (a) O F, Ribeiro R A, Avila M A, Cardoso C A and Coelho A A 2001, Anisotropic superconducting properties of aligned MgB₂ crystallites, Phys. Rev. Lett. 86 5974
- de Lima (b) O F, Cardoso C A, Ribeiro R A, Avila M A and Coelho A A 2001 Preprint, Angular dependence of the bulk nucleation field H_{c2} of aligned MgB₂ crystallites, cond-mat/0105332, to appear in Phys. Rev. B
- Deemyad S, Schilling J S, Jorgensen J D and Hinks D G 2001 Preprint, Dependence of the Superconducting Transition Temperature of MgB₂ on Pressure to 20 GPa, condmat/0106057
- Dhalle M, Toulemonde P, Beneduce C, Musolino N, Decroux M and Flukiger R 2001 Preprint, Transport - and inductive critical current densities in superconducting MgB₂, condmat/0104395
- Dou S X, Wang X L, Horvat J, Milliken D, Collings E W 2001 Sumption M D 2001, Flux Jumping and a Bulk-to-Granular Transition in the Magnetization of a Compacted and Sintered MgB₂ Superconductor, Physica C 361 79
- Eisaki H, Takaji H, Cava R J, Batlogg B, Krajewski J J, Peck, Jr W F, Mizuhashi K, Lee J O and Uchida S 1994 *Phys. Rev.* **B 50** 647
- Eom C B, Lee M K, Choi J H, Belenky L, Song X, Cooley L D, Naus M T, Patnaik S, Jiang J, Rikel M, Polyanskii A, Gurevich A, Cai X Y, Bu S D, Babcock S E, Hellstrom E E, Larbalestier D C, Rogado N, Regan K A, Hayward M A, He T, Slusky J S, Inumaru K, Haas M K and Cava R J 2001, Thin film magnesium boride superconductor with very high critical current density and enhanced irreversibility field, Nature **411** 558
- Eremets M I, Struzhkin V V, Mao H K, and Hemley R J 2001 Superconductivity in Boron, Science **293** 272.
- Ermolov S N, Indenbom M V, Rossolenko A N, Bdikin I K, Uspenskaya L S, Stepakov N S and Glebovskii V G 2001, Superconducting MgB₂ Films Obtained by Magnetron Sputtering, JETP Lett. **73** 557
- Falge R L 1967 Phys. Lett. A 24 579.
- Fan Z Y, Hinks D G, Newman N and Rowell J M 2001, Experimental study of MgB₂ decomposition, Appl. Phys. Lett. 79 87
- Felner I 2001, Absence of superconductivity in BeB₂, Physica C 353 11
- Ferdeghini C, Ferrando V, Grassano G, Ramadan W, Bellingeri E, Braccini V, Marre D, Manfrinetti P, Palenzona A, Borgatti F, Felici R and Lee T L 2001 Preprint, Growth of c-oriented MgB₂ thin films by Pulsed Laser Deposition: structural characterization and electronic anisotropy, cond-mat/0107031
- Finnemore D K, Ostenson J E, Bud'ko S L, Lapertot G and Canfield P C 2001, Thermodynamic and transport properties of superconducting MgB₂, Phys. Rev. Lett. 86 2420
- Fisher R A, Bouquet F, Phillips N E, Hinks D G and Jorgensen J D

2001 Preprint, Identification and Characterization of Two Energy Gaps in Superconducting MgB₂ by Specific-Heat Measurements, cond-mat/0107072

- Frederick N A, Li S, Maple M B, Nesterenko V F and Indrakanti S S 2001 Preprint, Improved superconducting properties of MgB₂, cond-mat/0106518
- Fuchs G, Muller K H, Handstein A, Nenkov K, Narozhnyi V N, Eckert D, Wolf M and Schultz L 2001, Upper critical field and irreversibility line in superconducting MgB₂, Solid State Comm. 118 497
- Furukawa N 2001 Preprint, Antiferromagnetism of the Hubbard Model on a Layered Honeycomb Lattice - Is MgB₂ a Nearly-Antiferromagnetic Metal? cond-mat/0103184
- Gasparov V A, Sidorov N S, Zver'kova I I and Kulakov M P 2001, Electron Transport in Diborides: Observation of Superconductivity in ZrB₂, JETP Lett. **73** 532
- Gerashenko A, Mikhalev K, Vekhovskii S, D'yachkova T, Tyutyunnik A, Zubkov V 2001 Preprint, Electronic states of boron in superconducting MgB₂ studied by ¹¹B NMR, cond-mat/0102421
- Giubileo (a) F, Roditchev D, Sacks W, Lamy R and Klein J 2001 Preprint, Strong Coupling and Double Gap Density of States in Superconducting MgB₂, cond-mat/0105146
- Giubileo (b) F, Roditchev D, Sacks W, Lamy R, Thanh D X, Klein J, Miraglia S, Fruchart D and Monod Ph 2001 *Preprint*, Two Gap State Density in MgB₂: A True Bulk Property or A Proximity Effect?, cond-mat/0105592, to appear in *Phys. Rev. Lett.*
- Glowacki B A, Majoros M, Vickers M, Evvets J E, Shi Y, McDougall I 2001, Superconductivity of powder-in-tube MgB₂ wires, Supercond. Sci. Technol. 14 193
- Goldacker W, Schlachter S I, Zimmer S, Reiner H 2001, High transport currents in mechanically reinforced MgB₂ wires, Supercond., Sci. & Technol. **14** 787
- Goncharov (a) A F, Struzhkin V V, Gregoryanz E, Hu J, Hemley R J, Mao H K, Lapertot G, Bud'ko S L and Canfield P C 2001, Raman spectrum and lattice parameters of MgB₂ as a function of pressure, Phys. Rev. **B 64** 100509
- Goncharov (b) A F, Struzhkin V V, Gregoryanz E, Mao H K, Hemley R J, Lapertot G, Bud'ko S L, Canfield P C and Mazin I I 2001 Preprint, Pressure Dependence of the Raman Spectrum, Lattice Parameters and Superconducting Critical Temperature of MgB₂, condmat/0106258
- Gonnelli (a) R S, Calzolari A, Daghero D, Ummarino G A, Stepanov V A, Giunchi G, Ceresara S and Ripamonti G 2001, Josephson effect in MgB₂ break junctions, Phys. Rev. Lett. 87 097001
- Gonnelli (b) R S, Calzolari A, Daghero D, Ummarino G A, Stepanov V A, Fino P, Giunchi G, Ceresara S and Ripamonti G 2001 Preprint, Temperature and junctiontype dependency of Andreev reflection in MgB₂, condmat/0107239
- Gorshunov G, Kuntscher C A, Haas P, Dressel M, Mena F P, Kuz'menko A B, van Marel D, Muranaka T and Akimitsu J 2001 Preprint, Optical measurements of the superconducting gap in MgB₂, cond-mat/0103164
- Gozzelino L, Laviano F, Botta D, Chiodoni A, Gerbaldo R, Ghigo G, Mezzetti E, Giunchi G, Ceresara S, Ripamonti G and Poyer M 2001 Preprint, Critical state analysis in MgB2 bulk by means of quantitative MO technique, condmat/0104069

Grant P 2001, Rehersals for prime time, Nature 411 532

Grassano G, Ramadan W, Ferrando V, Bellingeri E, Marre D, Ferdeghini C, Grasso G, Putti M, Siri A S, Manfrinetti P, Palenzona A and Chincarini A 2001 Preprint, In-situ Magnesium Diboride Superconducting Thin Films grown by Pulsed Laser Deposition, cond-mat/0103572

Grasso G, Malagoli A, Ferdeghini C, Roncallo S, Braccini V, Cimberle M R and Siri A S 2001, Large transport critical currents in unsintered MgB₂ superconducting tapes, Appl. Phys. Lett. **79** 230

Gubser D U and Webb A W 1975 Phys. Rev. Lett. 35 104

- Haas S and Maki K 2001 Preprint, Anisotropic s-wave superconductivity in MgB₂, cond-mat/0104207
- Hakim N, Parimi P V, Kusko C, Sridhar S, Canfield P C, Bud'ko S L and Finnemore D K 2001, Microwave properties of superconducting MgB₂, Appl. Phys. Lett. 17 4160
- Handstein A, Hinz D, Fuchs G, Muller K H, Nenkov K, Gutfleisch O, Narozhnyi V N and Schultz L 2001 Preprint, Fully dense MgB₂ superconductor textured by hot deformation, cond-mat/0103408
- Hase I and Yamaji K 2001 Preprint, Nesting properties and anomalous band effect in MgB₂, cond-mat/0106620
- Havinga E E, Damsma H, and Kanis J M 1972 J. Less-Common Met. 27 281
- He T, Huang Q, Ramirez A P, Wang Y, Regan K A, Rogado N, Hayward M A, Haas M K, Slusky J S, Inumaru K, Zandbergen H W, Ong N P and Cava R J 2001 Preprint, Superconductivity in the non-oxide perovskite MgCNi₃, cond-mat/0103296
- Heussner R W, Marquardt J D, Lee P J, and Larbalestier D C 1997, Increased critical current density in Nb-Ti wires having Nb artificial pinning centers, Appl. Phys. Lett. **70** 17.
- Hinks D G, Claus H and Jorgensen J D 2001, *The complex nature* of superconductivity in MgB₂ as revealed by the reduced total isotope effect, Nature **411** 457
- Hirsch (a) J E 2001, Hole superconductivity in MgB₂: a high T_c cuprate without Cu, Phys. Lett. A 282 392
- Hirsch (b) J E 2001 Preprint, Hole Superconductivity in MgB₂, Cuprates, and Other Materials, cond-mat/0106310
- Hirsch (c) J E and Marsiglio F 2001 Preprint, Electron-Phonon or Hole Superconductivity in MgB₂?, cond-mat/0102479, to appear in Phys. Rev. **B**
- Hlinka J, Gregora I, Pokorny J, Plecenik A, Kus P, Satrapinsky L and Benacka S 2001 Preprint, Phonons in MgB₂ by Polarized Raman Scattering on Single Crystals, condmat/0105275, to appear in Phys. Rev. **B**
- Hsu Y Y, Chiang H C and Ku H C 1998 J. Appl. Phys. 83 6789.
- Hulm J K 1955 Phys. Rev. 98 1539.
- Imada M 2001 Preprint, Superconductivity driven by the interband Coulomb interaction and implications for the superconducting mechanism of MgB₂, cond-mat/0103006
- Indrakanti S S, Nesterenko V F, Maple M B, Frederick N A, Yuhasz W M and Li S 2001 Preprint, Hot isostatic pressing of bulk magnesium diboride: superconducting properties, cond-mat/0105485
- Islam A K M A, Islam F N and Kabir S 2001, Ab initio investigation of mechanical behaviour of MgB₂ superconductor under pressure, J. Phys. Cond. Matter **13** L641
- Jin (a) R, Paranthaman M, Zhai H Y, Christen H M, Christen D K and Mandrus D 2001 Preprint, Unusual Hall Effect in Superconducting MgB₂ Films: Analogy to High-Tc Cuprates, cond-mat/0104411
- Jin (b) S, Mavoori H and van Dover R B 2001, High critical currents in iron-clad superconducting MgB₂ wires, Nature **411** 563
- Johansen T H, Baziljevich M, Shantsev D V, Goa P E, Galperin Y M, Kang W N, Kim H J, Choi E M, Kim M S, Lee S I 2001 Preprint, Complex flux dynamics in MgB₂ films, cond-mat/0104113
- Johnston D C 1977 Solid State Commun. 24 699

- Jorgensen J D, Hinks D G and Short S 2001, Lattice Properties of MgB₂ versus Temperature and Pressure, Phys. Rev. B 63 224522
- Joshi (a) A G, Pillai C G S, Raj P and Malik S K 2001, Magnetization studies on superconducting MgB₂ - lower and upper critical fields and critical current density, Solid State Commun. **118** 445
- Joshi (b) J P, Sarangi S, Sood A K, Bhat S V and Pal D 2001 Preprint, Non-resonant microwave absorption studies of superconducting MgB₂, cond-mat/0103369
- Jung (a) C U, Park M S, Kang W N, Kim M S, Lee S Y and Lee S I 2001, Temperature- and magnetic-field-dependences of normal state resistivity of MgB₂ prepared at high temperature and high pressure condition, Physica C 353 162
- Jung (b) C U, Park M S, Kang W N, Kim M S, Kim K H P, Lee S Y, Lee S I 2001, Effect of sintering temperature under high pressure in the superconductivity for MgB₂, Appl. Phys. Lett. **78** 4157
- Jung (c) C U, Choi J H, Chowdhury P, Kim K H P, Park M S, Kim H J, Kim J Y, Du Z, Kim M S, Kang W N, Lee S I, Sung G Y and Lee J Y 2001 Preprint, Growth and physical properties of single crystalline MgB₂, cond-mat/0105330; changed to ref. Kim (f)
- Jung (d) J H, Kim K W, Lee H J, Kim M W, Noh T W, Kang W N, Kim H J, Choi E M, Jung C U, Lee S I 2001 Preprint, Far-infrared transmission studies of c-axis oriented superconducting MgB₂ thin film, cond-mat/0105180
- Jung (e) J K, Baek S H, Borsa F, Bud'ko S L, Lapertot G and Canfield P C 2001, ¹¹B NMR and Relaxation in MgB₂ Superconductor, Phys. Rev. B 64 012514
- Jung (f) M H, Jaime M, Lacerda A H, Boebinger G S, Kang W N, Kim H J, Choi E M and Lee S I 2001, Anisotropic Superconductivity in Epitaxial MgB₂ Films, Chem. Phys. Lett. 343 447
- Junod A, Wang Y, Bouquet F and Toulemonde P 2001 Preprint, Specific heat of the 38-K superconductor MgB₂ in the normal and superconducting state: bulk evidence for a double gap, cond-mat/0106394
- Kaczorowski (a) D, Zaleski A J, Zogal O J and Klamut J 2001 Preprint, Incipient superconductivity in TaB₂, condmat/0103571
- Kaczorowski (b) D, Klamut J and Zaleski A J 2001 Preprint, Some comments on superconductivity in diborides, condmat/0104479
- Kaindl R A, Carnahan M A, Orenstein J, Chemla D S, Christen H M, Zhai H, Paranthaman M, Lowndes D H 2001 Preprint, Far-infrared optical conductivity gap in superconducting MgB₂ films, cond-mat/0106342
- Kambara M, Hari Babu N, Sadki E S, Cooper J R, Minami H, Cardwell D A, Campbell A M and Inoue I H 2001, *High intergranular critical currents in metallic MgB*₂ *superconductor*, *Supercond. Sci. Technol.* 14
- Kang (a) W N, Jung C U, Kim K H P, Park M S, Lee S Y, Kim H J, Choi E M, Kim K H, Kim M S and Lee S I 2001, *Hole carrier in MgB₂ characterized by Hall Measurements*, Appl. Phys. Lett. **79** 982
- Kang (b) W N, Kim K H P, Kim H J, Choi E M, Park M S, Kim M S, Du Z, Jung C U, Kim K H, Lee S I and Mun M O 2001 *Preprint, Fluctuation Magnetoconductance in MgB*₂, cond-mat/0103161
- Kang (c) W N, Kim H J, Choi E M, Kim K H P and Lee S I 2001 preprint, In-plane Hall effect in c-axis-oriented MgB₂ thin films, cond-mat/0105024
- Kang (d) W N, Kim H J, Choi E M, Jung C U and Lee S I 2001, MgB₂ superconducting thin films with a transition temperature of 39 Kelvin, Science 292 1521

- Karapetrov G, Iavarone M, Kwok W K, Crabtree G W and Hinks D G 2001, Scanning Tunneling Spectroscopy in MgB₂, Phys. Rev. Lett. 86 4374
- Karkin A E, Voronin V I, Dyachkova T V, Tyutyunnik A P, Zubkov V G, Zainulin Y G and Goshchitskii B N 2001, Superconducting properties of the atomically disordered MgB₂ compounds, JETP Lett. **73** 570
- Kawano K, Abell J S, Kambara M, Hari Babu N and Cardwell D A 2001 Preprint, Evidence for high inter-granular current flow in single-phase polycrystalline MgB₂ superconductor, cond-mat/0104114
- Kazakov S M, Angst M and Karpinski J 2001 Preprint, Substitution effect of Zn and Cu in MgB₂ on Tc and structure, cond-mat/0103350
- Kiessling R 1949 Acta Chem. Scand. 3 603
- Kim (a) H J, Kang W N, Choi E M, Kim M S, Kim K H P, Lee S I 2001, High current-carrying capability in c-axis-oriented superconducting MgB₂ thin films, Phys. Rev. Lett. 87 087002
- Kim (b) K H P, Kang W N, Kim M S, Jung C U, Kim H J, Choi E M, Park M S and Lee S I 2001 Preprint, Origin of the high DC transport critical current density for the MgB₂ superconductor, cond-mat/0103176
- Kim (c) M S, Jung C U, Park M S, Lee S Y, Kim K H P, Kang W N and Lee S I 2001, Prominent bulk pinning effect in the newly discovered MgB₂ superconductor, Phys. Rev. B 64 012511
- Kim (d) I G, Lee J I, Min B I and Freeman A J 2001, Surface electronic structures of superconducting thin film MgB2(0001), Phys. Rev. B 64 020508
- Kim (e) Y B and Stephen M J 1969 Flux flow and irreversible effects, in Superconductivity, Vol. 2, Ed. Parks R D (Marcel Dekker, New York) pp. 1107-1165
- Kim (f) K H P, Choi J H, Jung C U, Chowdhury P, Park M S, Kim H J, Kim J Y, Du Z, Choi E M, Kim M S, Kang W N, Lee S Y, Sung G Y, Lee J Y 2001 Preprint, Superconducting properties of well-shaped MgB2 single crystal, condmat/0105330
- Kitaguchi H, Kumakura H and Togano K 2001 Preprint, Strain Effect in MgB₂/Stainless Steel Superconducting Tape, cond-mat/0106388
- Klein N, Jin B B, Schubert J, Schuster M, Yi H R, Pimenov A, Loidl A and Krasnosvobodtsev S I 2001 Preprint, Energy gap and London penetration depth of MgB₂ films determined by microwave resonator measurement, condmat/0107259
- Klie R F, Idrobo J C and Browning N D 2001 Preprint, Direct observation of nm-scale Mg- and B-oxide phases at grain boundaries in MgB₂, cond-mat/0107324
- Knigavko A and Marsiglio F 2001 Preprint, Constraints from T_c and the isotope effect for MgB₂, cond-mat/0105512, to appear in Phys. Rev. **B**
- Kobayashi K and Yamamoto K 2001 Preprint, Electronic Structures of MgB₂ under Uniaxial and Hydrostatic Compression, cond-mat/0105231
- Kohen A and Deutscher G 2001, Symmetry and Temperature dependence of the Order parameter in MgB2 from point contact measurements, Phys. Rev. B 64 060506
- Kohmoto M, Chang I and Friedel J 2001 Preprint, Enhancement of superconductive critical temperatures in almost empty or full bands in two dimensions: possible relevance to β-HfNCl, C₆₀ and MgB₂, cond-mat/0103352
- Kolesnikov N N and Kulakov M P 2001 Preprint, Synthesis of MgB₂ from elements, cond-mat/0107164
- Kong Y, Dolgov O V, Jepsen O and Andersen O K 2001, Electron-phonon interaction in the normal and superconducting states of MgB₂, Phys. Rev. B 64 020501(R)

- Kortus J, Mazin I I, Belashchenko K D, Antropov V P and Boyer L L 2001, Superconductivity of metallic boron in MgB2, Phys. Rev. Lett. 86 4656
- Kotegawa H, Ishida K, Kitaoka Y, Muranaka T, Akimitsu J 2001, Evidence for Strong-coupling S-wave Superconductivity in MgB₂:¹¹B NMR Study, Phys. Rev. Lett. 87 127001
- Kremer R K, Gibson B J and Ahn K 2001 Preprint, Heat capacity of MgB₂: evidence for moderately strong coupling behaviour, cond-mat/0102432
- Ku (a) H C, and Shelton R N 1980 Mater. Res. Bull. 15 1441
- Ku (b) H C, Johnston D C, Matthias B T, Barz H, Burri G, and Rinderer L 1979 Mater. Res. Bull. 14 1592
- Ku (c) H C, Matthias B T, and Barz H 1979 Solid State Commun. 32 937
- Ku (d) H C, Meissner G P, Ackner F, and Johnston D C 1980 Solid State Commun. 35 91
- Kumakura H, Matsumoto A, Fujii H and Togano K 2001 Preprint, High transport critical current density obtained for Powder-In-Tube-processed MgB₂ tapes and wires using stainless steel and Cu-Ni tubes, cond-mat/0106002
- Kunc K, Loa I, Syassen K, Kremer R K and Ahn K 2001 Preprint, MgB₂ under pressure: phonon calculations, Raman spectroscopy, and optical reflectance, cond-mat/0105402
- Kurmaev E Z, Lyakhovskaya I I, Kortus J, Miyata N, Demeter M, Neumann M, Yanagihara M, Watanabe M, Muranaka T and Akimitsu J 2001 Preprint, Electronic structure of MgB₂: X-ray emission and absorption studies, condmat/0103487
- Kuz'menko A B, Mena F P, Molegraaf H J A, van der Marel D, Gorshunov B, Dressel M, Mazin I I, Kortus J, Dolgov O V,x T Muranaka O V and Akimitsu J 2001 Preprint, Manifestation of multiband optical properties of MgB₂, cond-mat/0107092
- Kwon S K, Youn S J, Kim K S, Min B I 2001 Preprint, New High Temperature Diboride Superconductors: AgB₂ and AuB₂, cond-mat/0106483
- Lampakis D, Tatsi A, Liarokapis E, Varelogiannis G, Oppeneer P M, Pissas M, Nishizaki T 2001 Preprint, Strong-coupling superconductivity due to soft boson modes in MgB₂, cuprates, borocarbides and some heavy fermions, condmat/0105447
- Larbalestier D C, Cooley L D, Rikel M O, Polyanskii A A, Jiang J, Patnaik S, Cai X Y, Feldman D M, Gurevich A, Squitieri A A, Naus M T, Eom C B, Hellstrom E E, Cava R J, Regan K A, Rogado N, Hayward M A, He T, Slusky J S, Khalifah P, Inumaru K and Haas M 2001, Strongly linked current flow in polycrystalline forms of the superconductor MgB₂, Nature **410** 186
- Laube F, Goll G, Hagel, Luhneysen H, Ernst D and Wolf T 2001 Preprint, Superconducting energy gap distribution of MgB₂ investigated by point-contact spectroscopy, condmat/0106407
- Lazarev B G, Sudovtsov A I and Smirnov A P 1958 JETP 6 816.
- Lee (a) S, Mori H, Masui T, Eltsev Yu, Yamamoto A and Tajima S 2001 Preprint, Growth, structure analysis and anisotropic superconducting properties of MgB₂ single crystals, cond-mat/0105545
- Lee (b) S Y, Lee J H, Lee J H, Ryu J S, Lim J, Moon S H, Lee H N, Kim H G and Oh B 2001 Preprint, Significant Reduction of the Microwave Surface Resistance of MgB₂ Films by Surface Ion Milling, cond-mat/0105327
- Lejay (a) P, Chevalier B, Etourneau J, and Hagenmuller P 1981 J. Less-Common Met. 82 193
- Lejay (b) P, Chevalier B, Etourneau J, and Hagenmuller P 1981 Synth. Met. 4 139
- Leyarovska L and Leyarovski E 1979 J. Less-Common Met. 67 249.

- Li (a) A H, Wang X L, Ionescu M, Soltonian S, Horvat J, Silver T, Liu H K and Dou S X 2001, Fast formation and superconductivity of MgB₂ thick films grown on stainless steel substrate, Physica C 361 73
- Li (b) J Q, Li L, Liu F M, Dong C, Xiang J Y and Zhao Z X 2001 Preprint, Superconductivity and Aluminum Ordering in Mg_{1-x}Al_xB₂, cond-mat/0104320
- Li (c) J Q, Li L, Zhou Y Q, Ren Z A, Che G C, Zhao Z X 2001 Preprint, Structural features, stacking faults, and grain boundaries in MgB₂ superconducting materials, condmat/0104350
- Li (d) S L, Wen H H, Zhao Z W, Ni Y M, Ren Z A, Che G C, Yang H P, Liu Z Y and Zhao Z X 2001, Lower Critical Field at Odds with A S-Wave Superconductivity in The New Superconductor MgB₂, Phys. Rev. **B 64** 094522
- Li (e) Z, Yang J, Hou J G and Zhu Q 2001 Preprint, A firstprinciples study of MgB₂ (0001) surfaces, condmat/0106590
- Lin T H and Dunn K J 1986 Phys. Rev. B 33 807
- Liu (a) A Y, Mazin I I and Kortus J 2001, Beyond Eliashberg superconductivity in MgB2: anharmonicity, two-phonon scattering, and multiple gaps, Phys. Rev. Lett. **87** 087005
- Liu (b) C F, Du S J, Yan G, Feng Y, Wu X, Wang J R, Liu X H, Zhang P X, Wu X Z, Zhou L, Cao L Z, Ruan K Q, Wang C Y, Li X G, Zhou G E and Zhang Y H 2001 Preprint, Preparation of 18-filament Cu/NbZr/MgB₂ tape with high transport critical current density, cond-mat/0106061
- Liu (c) W, Huang J, Wang Y, Wang X, Feng Q and Yan S 2001, Thermoelectric power in normal state of superconductor MgB₂, Solid State Comm. **118** 575
- Liu (d) Z K, Scholm D G, Li Q and Xi X X 2001, Thermodynamics of the Mg-B system: implications for the deposition of MgB₂ thin films, Appl. Phys. Lett. 78 3678
- Loa I and Syassen K 2001, Calculated elastic and electronic properties of MgB₂ at high pressures, Solid State Comm. **118** 279
- Lorenz (a) B, Meng R L and Chu C W 2001, *High Pressure Study* on MgB₂, Phys. Rev. **B 64** 012507
- Lorenz (b) B, Meng R L, Xue Y Y and Chu C W 2001 Preprint, Thermoelectric power and transport properties of pure and Al-doped MgB₂, cond-mat/0104041
- Lorenz (c) B, Meng R L and ChuC W 2001 Preprint, Hydrostatic Pressure Effect on the Superconducting Transition Temperature of MgB₂, cond-mat/0104303
- Manske D, Joas C, Eremin I and Bennemann K H 2001 Preprint, Eliashberg-like theory for superconductivity in MgB₂, cond-mat/0105507, to appear in Phys. Rev. **B**
- Manzano F and Carrington A 2001 Preprint, Exponential Temperature Dependence of Penetration Depth in MgB2, cond-mat/0106166
- Mao Z Q, Rosario M M, Nelson K, Wu K, Deac I G, Schiffer P, Liu Y, He T, Regan K A and Cava R J 2001 Preprint, Tunneling Spectrum and upper critical field of the intermetallic perovskite superconductor MgCNi₃, condmat/0105280
- Marsiglio F 2001 Preprint, Implications of reflectance measurements on the mechanism for superconductivity in MgB₂, cond-mat/0107486
- Martinho H, Martin A A, Rettori C, de Lima O F, Ribeiro R A, Avila M A, Pagliuso P G, Moreno N O, Sarrao J L 2001 Preprint, Evidence for resonant behavior of the E2g phonon in MgB₂, cond-mat/0105204
- Matthias (a) B T, Geballe T H, and Compton V B 1963 *Rev. Mod. Phys.* **35** 1
- Matthias (b) B T, Geballe T H, Andres K, Corenzwit E, Hull G W, and Maita J P 1968 *Science* **159** 530
- McMillan W L 1968 Phys. Rev. 167 331

- Medvedeva (a) N I, Ivanovskii A L, Medvedeva J E and Freeman A J 2001, Band structure of superconducting MgB₂ compound and modeling of related ternary systems, JETP Lett. **73** 336
- Medvedeva (b) N I, Ivanovskii A L, Medvedeva J E and Freeman A J 2001, *Electronic structure of superconducting MgB*₂ *and related binary and ternary borides, Phys. Rev.* **B 64** 020502R
- Medvedeva (c) N I, Ivanovskii A L, Medvedeva J E, Freeman A J and Novikov D L 2001 Preprint, Electronic structure and electric field gradient in MgB₂ and related s-, p- and dmetal diborides: possible correlation with superconductivity, cond-mat/0104346
- Mehl M J, Papaconstantopoulos D A and Singh D J 2001 Preprint, Effects of C, Cu and Be substitutions in superconducting MgB₂, cond-mat/0104548, to appear in Phys. Rev. B
- Milman V and Warren M C 2001, Elastic properties of TiB₂ and MgB₂, *J. Phys. Cond. Matter* **13** 5585
- Monteverde M, Nunez-Regueiro M, Rogado N, Regan K A, Hayward M A, He T, Loureiro S M and Cava R J 2001, Pressure dependence of the superconducting transition temperature of magnesium diboride, Science **292** 75
- Moon S H, Yun J H, Lee H N, Kye J I, Kim H G, Chung W and Oh B 2001 Preprint, High critical current densities in superconducting MgB₂ thin films, cond-mat/0104230
- Moritomo Y and Xu S 2001 Preprint, Effects of transition metal doping in MgB₂ superconductor, cond-mat/0104568
- Muller K H, Fuchs G, Handstein A, Nenkov K, Narozhnyi V N and Eckert D 2001, The upper critical field in superconducting MgB₂, J. Alloys & Comp. 322 L10
- Muranaka T, Akimitsu J and Sera M 2001, *Thermal properties of* MgB₂, Phys. Rev. **B 64** 020505
- Nagamatsu J, Nakagawa N, Muranaka T, Zenitani Y and Akimitsu J 2001, Superconductivity at 39K in magnesium diboride, Nature **410** 63
- Nagarajan R, Mazumdar C, Hossian Z, Dhar S K, Gopalakrishnan K V, Gupta L C, Godart C, Padalia B D, Vijayraghavan R 1994 *Phys. Rev. Lett.* **72** 274
- Neaton B and Perali A 2001 Preprint, On the possibility of superconductivity at higher temperatures in sp-valent diborides, cond-mat/0104098
- Nefyodov Y A, Trunin M R, Shevchun A F, Shovkun D V, Kolesnikov N N, Kulakov M P, Agliolo Gallitto A and Fricano S 2001 Preprint, Characteristic features of the temperature dependence of the surface impedance in polycrystalline MgB₂ samples, cond-mat/0107057
- Nishibori E, Takata M, Sakata M, Tanaka H, Muranaka T and Akimitsu J 2001 Preprint, Bonding Nature in MgB₂, cond-mat/0105555
- Nowotny H, Benesovsky F, and Kieffer R 1959 Z. Metallk. 50 417
- Ogita N, Kariya T, Hiraoka K, Nagamatsu J, Muranaka T, Takagiwa H, Akimitsu J and Udagawa M 2001 Preprint, Micro-Raman scattering investigation of MgB₂ and RB₂ (R=Al, Mn, Nb and Ti), cond-mat/0106147
- Ortlepp T, Toepfer H and Uhlmann H F 2001, *Effects of a 20 K* operation on the bit-error rates of a prospective MgB2 based digital circuit, Supercond. Sci. Technol. **14** L37
- Osborn R, Goremychkin E A, Kolesnikov A I and Hinks D G 2001, Phonon Density-of-States in MgB₂, Phys. Rev. Lett. **87** 017005
- Panagopoulos C, Rainford B D, Xiang T, Scott C A, Kambara M and H Inoue I 2001, Penetration Depth Measurements in MgB₂: Evidence for Unconventional Superconductivity, Phys. Rev. B 64 094514
- Papaconstantopoulos D A and Meh M J 2001 Preprint, Precise Tight-binding Description of the Band Structure of MgB₂, cond-mat/0106408, to appear in Phys. Rev. **B**

- Papavassiliou G, Pissas M, Fardis M, Karayanni M and Christides C 2001 Preprint, 11B NMR detection of the magnetic field distribution in the mixed superconducting state of MgB₂, cond-mat/0107511
- Paranthaman (a) M, Cantoni C, Zhai H Y, Christen H M, Aytug T, Sathyamurthy S, Specht E D, Thompson J R, Lowndes D H, Kerchner H R and Christen D K 2001, Superconducting MgB₂ films via precursor postprocessing approach, Appl. Phys. Lett. **78** 3669
- Paranthaman (b) M, Thompson J R and Christen D K 2001, Effect of Carbon-Doping in Bulk Superconducting MgB₂ Samples, Physica C 355 5
- Park M A, Savran K and Kim Y J 2001, A new method of probing the phonon mechanism in superconductors, including MgB₂, Supercond. Sci. Technol. **14** L31
- Patnaik S, Cooley L D, Gurevich A, Polyanskii A A, Jiang J, Cai X Y, Squitieri A A, Naus M T, Lee M K, Choi J H, Belenky L, Bu S D, Letteri J, Song X, Schlom D G, Babcock S E, Eom C B, Hellstrom E E and Larbalestier D C 2001, Electronic anisotropy, magnetic field-temperature phase diagram and their dependence on resistivity in c-axis oriented MgB₂ thin films, Supercond. Sci. Technol. 14 315
- Pavarini E and Mazin I I 2001 Preprint, NMR relaxation rates and Knight shifts in MgB₂, cond-mat/0105350, to appear in Phys. Rev. **B**
- Plecenik (a) A, Benacka S, Kus P and Grajcar M 2001 Preprint, Superconducting gap parameters of MgB₂ obtained on MgB₂/Ag and MgB₂/In junctions, cond-mat/0104038
- Plecenik (b) A, Satrapinsky L, Kus P, Gazi S, Benacka S, Vavra I and Kostic I 2001 Preprint, MgB₂ superconductor thin films on Si and Al2O3 substrates, cond-mat/0105612
- Poate J M, Testardi R L, Storm A R, and Augustyniak W M 1975 4He-Induced damage in superconducting Nb-Ge films, Phys. Rev. Lett. 35 1290
- Polyanskii A A, Gurevich A, Jiang J, Larbalestier D C, Bud'ko S L, Finnemore D K, Lapertot G and Canfield P C 2001, Magneto-optical studies of the uniform critical state in bulk MgB₂, Supercond., Sci. & Technol. 14 811
- Poole C P Jr, Canfield P C, and Ramirez A P 2000, Superconductor types, in Handbook of superconductivity, Ed. Poole C P Jr, Academic Press, San Diego, pp.71.
- Postorino P, Congeduti A, Dore P, Nucara A, Bianconi A, Di Castro D, De Negri S, Saccone A 2001 Preprint, Effect of Al doping on the optical phonon spectrum in Mg_{1-x}Al_xB₂, cond-mat/0106356
- Prassides K, Iwasa Y, Ito T, Chi D H, Uehara K, Nishibori E, Takata M, Sakata S, Ohishi Y, Shimomura O, Muranaka T and Akimitsu J 2001, Compressibility of the MgB₂ Superconductor, Phys. Rev. B 64 012509
- Pronin A V, Pimenov A, Loidl A and Krasnosvobodtsev S I 2001, Optical conductivity and penetration depth in MgB₂, Phys. Rev. Lett. 87 097003
- Putti M, Galleani d'Agliano E, Marr D, Napoli F, Tassisto M, Manfrineti P, Palenzona A, Rizzuto C and Massidda S 2001 Preprint, Electron transport properties of MgB₂ in the normal state, cond-mat/0106344
- Qin M J, Wang X L, Liu H K and Dou S X 2001, Dependence of the flux creep activation energy on current density and magnetic field for MgB₂ superconductor, Phys. Rev. B 64 060505
- Quilty J W, Lee S, Yamamoto A and Tajima S 2001 Preprint, The Superconducting Gap in MgB₂: Electronic Raman Scattering Measurements of Single Crystals, condmat/0107216
- Ravindran P, Vajeeston P, Vidya R, Kjekshus A and Fjellvig H 2001 Preprint, Detailed electronic structure studies on

superconducting MgB_2 and related compounds, condmat/0104253, to appear in *Phys. Rev.* **B**

Reich S, Leitus G and Felner I 2001 Preprint, On the Magnetism of the Normal State in MgB₂, cond-mat/0107169

Richardson C F and Ascroft N W 1997 Phys. Rev. Lett. 78 118.

- Rogado N, Hayward M A, Regan K A, Wang Y, Ong N P, Rowell J M, Cava R J, *Low Temperature Fabrication of MgB₂*, submitted to Journal of Applied Physics, condmat/0107534
- Rogl P, Klesnar H, and Fischer P 1988 J. Am. Ceram. Soc. 71 C450
- Rosner H, Pickett W E, Drechsler S L, Handstein A, Behr G, Fuchs G, Nenkov K, Muller K H and Eschrig H 2001 Preprint, Electronic structure and weak electron-phonon coupling in TaB₂, cond-mat/0106092
- Rubio-Bollinger G, Suderow H and Vieira S 2001, Tunneling spectroscopy in small grains of superconducting MgB₂, Phys. Rev. Lett. 86 5582
- Saito E, Takenobu T, Ito T, Iwasa Y, Prassides K and Arima T 2001, Pressure dependence of Tc in the MgB₂ superconductor as probed by resistivity measurements, J. Phys. Cond. Matter **13** L267
- Sakai T, Adachi G Y, and. Shiokawa J 1982 J. Less-Common Met. 84 107
- Sampathkumaran E V and Majumdar S 2001 Preprint, Observation of superconductivity in Y₂PdGe₃, structurally same as MgB₂, cond-mat/0102110
- Sato T J, Shibata K and Takano Y 2001 Preprint, Vibrational density of states in superconducting MgB₂, condmat/0102468
- Satta G, Profeta G, Bernardini F, Continenza A and Massidda S 2001, Electronic and structural properties of superconducting MgB₂, CaSi₂ and related compounds, Phys. Rev. 64 104507
- Savitskii E M, Baron V V, Efimov Y V, Bychkova M I, and Myzenkova L F 1973 Superconducting materials, Plenum Press, New York
- Schlachter S I, Fietz W H, Grube K and Goldacker W 2001 Preprint, High Pressure Studies of T_c and Lattice Parameters of MgB_2 , cond-mat/0107205
- Schmidt H, Zasadzinski J F, Gray K E and Hinks D G 2001, Energy Gap from Tunneling and Metallic Sharvin Contacts onto MgB₂: Evidence for a Weakened Surface Layer, Phys. Rev. B 63 220504
- Schneider M, Lipp D, Gladun A, Zahn P, Handstein A, Fuchs G, Drechsler S L, Richter M, Mueller K H and Rosner H 2001 Preprint, Heat and Charge Transport Properties of MgB₂, cond-mat/0105429
- Sharoni (a) A, Millo O, Leitus G and Reich S 2001, Spatial variations of the superconductor gap structure in MgB₂/Al composite, J. Phys. Cond. Matter 13 L503 [58]
- Sharoni (b) A, Felner I and MilloO 2001, Tunneling spectroscopy measurement of the superconducting properties of MgB₂, Phys. Rev. B 63 220508R

Shelton (a) R N 1978 J. Less-Common Met. 62 191

- Shelton (b)R N, Karcher B A, Powell D R, Jacobson R A, and Ku H C 1980 Mater. Res. Bull. 15 1445
- Shields T C, Kawano K, Holdom D and Abell J S 2001 Preprint, Microstructure and superconducting properties of hot isostatically pressed MgB2, cond-mat/0107034
- Shinde S R, Ogale S B, Greene R L, Venkatesan T, Canfield P C, Budko S L, Lapertot G and Petrovic C 2001, Superconducting MgB₂ thin films by pulsed laser deposition, Appl. Phys. Lett. **79** 227
- Shulga (a) S V, Drechsler S L, Eschrig H, Rosner H and Pickett W E 2001 Preprint, The upper critical field problem in MgB₂, cond-mat/0103154

- Shulga (b) S V, Drechsler S L, Fucks G, Muller K H, Winzer K, Heinecke M, and Krug K 1998 *Phys. Rev. Lett.* **80** 1730
- Shulishova O I and Shcherback I A 1967 Inorg. Mater. 3 1304
- Silkin V M, Chulkov E V and Echenique P M 2001 preprint, Surface and Image-Potential States on the MgB₂(0001) Surfaces, cond-mat/0105628, to appear in Phys. Rev. **B**
- Simon F, Janossy A, Feher T, Muranyi F, Garaj S, Forro L, Petrovic C, Bud'ko S L, Lapertot G, Kogan V G and Canfield P C 2001, Anisotropy of superconducting MgB₂ as seen in electron spin resonance and magnetization data, Phys. Rev. Lett. **87** 047002
- Singh (a) P P 2001, Role of Boron p-Electrons and Holes in Superconducting MgB₂, and other Diborides: A Fully-Relaxed, Full-Potential Electronic Structure Study, Phys. Rev. Lett. **87** 087001
- Singh (b) P P 2001 Preprint, Superconductivity in MgB₂ and TaB₂: A Full-Potential Electronic Structure Comparison, cond-mat/0104580
- Slusky J S, Rogado N, Regan K A, Hayward M A, Khalifah P, He T, Inumaru K, Loureiro S M, Haas M K, Zandbergen H W and Cava R J 2001, Loss of superconductivity with the addition of Al to MgB_2 and a structural transition in $M_{1-x}A1_xB2$, Nature **410** 343
- Soltanian S, Wang X L, Kusevic I, Babic E, Li A H, Liu H K, Collings E W and Dou S X 2001, *High transport critical* current density above 30 K in pure Fe-clad MgB₂ tape, Physica C 361 84
- Song K J, Lee N J, Jang H M, Ha H S, Ha D W, Oh S S, Sohn M H, Kwon Y K and Ryu K S 2001 Preprint, Single-filament Composite MgB₂/SUS Ribbons by Powder-In-Tube Process, cond-mat/0106124
- Strukova G K, Degtyareva V F, Shovkun D V, Zverev V N, Kiiko V M, Ionov A M and Chaika A N 2001 Preprint, Superconductivity in the Re-B system, cond-mat/0105293
- Struzhkin V V, Goncharov A F, Hemley R J, Mao H K, Lapertot G, Bud'ko S L, Canfield P C 2001 Preprint, Phononassisted electronic topological transition in MgB₂ under pressure, cond-mat/0106576
- Sumption M D, Peng X, Lee E, Tomsic M and Collings E W 2001 Preprint, Transport Current in MgB₂ based Superconducting Strand at 4 2 K and Self-Field, condmat/0102441
- Sundar C S, Bharathi A, Premila M, Sairam T N, Kalavathi S, Reddy G L N, Sastry V S, Hariharan Y and Radhakrishnan T S 2001 Preprint, Infrared absorption in superconducting MgB₂, cond-mat/0104354
- Sung G Y, Kim S H, Kim J H, Yoo D C, Lee J W, Lee J Y, Jung C U, Park M S, Kang W N, Zhonglian D and Lee S I 2001 Preprint, Microstructure of the highly dense MgB2 Superconductor by transmission electron microscope, cond-mat/0102498
- Suo H L, Beneduce C, Dhalle M, Musolino N, Genoud J Y and Flukiger R 2001 Preprint, Large transport critical currents in dense Fe- and Ni-clad MgB2 superconducting tapes, cond-mat/0106341
- Suzuki S, Higai S and Nakao K 2001 Preprint, Two-Dimensional Sigma-Hole Systems in Boron Layers: A First-Principles Study on Mg_{1-x}Na_xB₂ and Mg_{1-x}Al_xB₂, cond-mat/0102484
- Szabo P, Samuely P, Kacmarcik J, Klein Th, Marcus J, Fruchart D, Miraglia S, Marcenat C and Jansen A G M 2001 Preprint, Evidence for two superconducting energy gaps in MgB₂ by point-contact spectroscopy, condmat/0105598, to appear in Phys. Rev. Lett.
- Takahashi T, Sato T, Souma S, Muranaka T and Akimitsu J 2001, High-Resolution Photoemission Study of MgB₂, Phys. Rev. Lett. **86** 4915
- Takano Y, Takeya H, Fujii H, Kumakura H, Hatano T, Togano K,

Kito H and Ihara H 2001, Superconducting Properties of MgB_2 Bulk Materials Prepared by High Pressure Sintering, Appl. Phys. Lett. **78** 2914

- Takei K, Nakamura K and Maeda Y 1985 J. Appl. Phys. 57 5093
- Takenobu T, Itoh T, Chi D H, Prassides K and Iwasa Y 2001 Preprint, Interlayer Carbon substitution in the MgB₂ superconductor, cond-mat/0103241, to appear in Phys. Rev. **B**
- Testardi (a) R L, Meek R L, Poate J M, Royer W A, Storm A R, and Wernick J H 1975 Preparation and analysis of superconducting Nb-Ge films, Phys. Rev. B11 4303
- Testardi (b) R L, Poate J M and Levinstein H L 1977 Anomalous electrical resistivity and defects in A-15 compounds, Phys. Rev. B15 2570
- Thompson J R, Paranthaman M, Christen D K, Sorge K D, Kim H J and Ossandon J G 2001, High temporal stability of supercurrents in MgB₂ materials, Supercond. Sci. Technol. 14 L17
- Tissen V G, Nefedova M V, Kolesnikov N N and Kulakov M P 2001 Preprint, Effect of pressure on the superconducting Tc of MgB₂, cond-mat/0105475
- Tomita T, Hamlin J J, Schilling J S, Hinks D G and Jorgensen J D 2001, Dependence of Tc on Hydrostatic Pressure in Superconducting MgB₂, Phys. Rev. B 64 092505
- Tsindlekht M I and Felner I 2001 Preprint, Linear and Nonlinear Ac Response of MgB₂ Superconductors, condmat/0104565
- Tsuda S, Yokoya T, Kiss T, Takano Y, Togano K, Kitou H, Ihara H and Shin S 2001 Preprint, Direct evidence for a multiple superconducting gap in MgB₂ from highresolution photoemission spectroscopy, condmat/0104489
- Tsvyashchenko A V, Fomicheva L N, Magnitskaya M V, Shirani E N, Brudanin V B, Filossofov D V, Kochetov O I, Lebedev N A, Novgorodov A F, Salamatin A V, Korolev N A, Velichkov A I, Timkin V V, Menushenkov A P, Kuznetsov A V, Shabanov V M and Akselrod Z Z 2001 Preprint, Electric field gradients in MgB₂ synthesized at high pressure: ¹¹¹Cd TDPAC study and ab initio calculation, cond-mat/0104560
- Tu J J, Carr G L, Perebeinos V, Homes C C, Strongin M, Allen P B, Kang W N, Choi E M, Kim H J and Lee S I 2001 Preprint, Optical studies of charge dynamics in c-axis oriented superconducting MgB₂ films, cond-mat/0107349
- Vajeeston P, Ravindran P, Ravi C and Asokamani R 2001, Electronic structure, bonding, and ground-state properties of AlB₂ -type transition-metal diborides, Phys. Rev. B 63 045115
- Vandenberg J M and Matthias B T 1977 Proc. Natl. Acad. Sci. USA 74 1336
- Vasquez R P, Jung C U, Park M S, Kim H J, Kim J Y and Lee S I 2001, X-ray Photoemission Study of MgB₂, Phys. Rev. B 64 52510
- Voelker K, Anisimov V I and Rice T M 2001 Preprint, Acoustic Plasmons in MgB₂, cond-mat/0103082
- Vogt T, Schneider G, Hriljac J A, Yang G and Abell J S 2001, Compressibility and Electronic Structure of MgB₂ up to 8 GPa, Phys. Rev. **B 63** 220505
- Walti Ch, Felder E, Dengen C, Wigger G, Monnier R, Delley B and Ott H R 2001 Preprint, Strong electron-phonon coupling in superconducting MgB₂: a specific heat study, cond-mat/0102522, to appear in Phys. Rev. B
- Wan X, Dong J, Weng H and Xing D Y 2001 Preprint, The band structure of MgB₂ with different lattice constants, condmat/0104216
- Wang (a) S F, Dai S Y, Zhou Y L, Chen Z H, Cui D F, Yu J D, He M, Lu H B and Yang G Z 2001, *Superconducting MgB*₂

Thin Films with Tc of about 39K Grown by Pulsed Laser Deposition, Chin. Phys. Lett. 18 967, cond-mat/0104555

- Wang (b) X L, Soltanian S, Horvat J, Qin M J, Liu H K and Dou S X 2001 Preprint, Very fast formation of superconducting MgB₂/Fe wires with high J_c, cond-mat/0106148
- Wang (c) Y, Plackowski T and Junod A 2001, Specific heat in the superconducting and normal state (2-300 K, 0-16 Teslas), and magnetic susceptibility of the 38-K superconductor MgB₂: evidence for a multicomponent gap, Physica C 355 179
- Watanabe Y, Iwasaki H, and Muto Y 1986 Acta Crystallogr. C42 1469
- Wen (a) H H, Li S L, Zhao Z W, Ni Y M, Ren Z A, Che G C, Yang H P, Liu Z Y and Zhao Z X 2001 Preprint, Strong quantum fluctuation of vortices in the new superconductor MgB₂, Chin. Phys. Lett. 18 816, condmat/0102436
- Wen (b) H H, Li S L, Zhao Z W, Ni Y M, Ren Z A, Che G C and Zhao Z X 2001, Magnetic relaxation and critical current density of MgB₂ films, Phys. Rev. B 64 134505
- Xiang J Y, Zheng D N, Li J Q, Li L, Lang P L, Chen H, Dong C, Che G C, Ren Z A, Qi H H, Tian H Y, Ni Y M and Zhao Z X 2001 Preprint, Study of superconducting properties and observation of c-axis superstructure in Mg_{1-x}Al_xB₂, cond-mat/0104366
- Xu M, Kitazawa H, Takano Y, Ye J, Nishida K, Abe H, Matsushita A and Kido G 2001 Preprint, Single crystal MgB₂ with anisotropic superconducting properties, condmat/0105271
- Xue Y Y, Meng R L, Lorenz B, Meen J K, Sun Y Y and Chu C W 2001 Preprint, Nonstoichiometry, Defects and Transport Properties in MgB₂, cond-mat/0105478
- Yamaji K 2001, Two-Band-Type Superconducting Instability in MgB₂, J. Phys. Soc. Jpn. **70** to appear, cond-mat/0103431
- Yamashita T, Nakajima K, Chen J, and Buzea C 2002 Superconductors - Scientific basics and engineering applications, Springer-Verlag, Heidelberg, to appear
- Yang H D, Lin J Y, Li H H, Hsu F H, Liu C J and Jin C 2001 Preprint, Order parameter of MgB₂: a fully gapped superconductor, cond-mat/0104574, to appear in Phys. Rev. Lett.
- Yildirim T, Gulseren O, Lynn J W, Brown C M, Udovic T J, Qing H Z, Rogado N, Regan K A, Hayward M A, Slusky J S, He T, Haas M K, Khalifah P, Inumaru K and Cava R J 2001, Giant anharmonicity and non-linear electronphonon coupling in MgB₂; A combined first-principles calculations and neutron scattering study, Phys. Rev. Lett. 87 037001
- Young D P, Adams P W, Chan J Y and Fronczek F R 2001 Preprint, Structure and Superconducting Properties of BeB₂, cond-mat/0104063
- Yvon K, and Johnston D C 1982 Acta Crystallogr. B38 247
- Zeng X H, Sukiasyan A, Xi X X, Hu Y F, Wertz E, Li Q, Tian W, Sun H P, Pan X Q, Lettieri J, Schlom D G, Brubaker C O, Liu Z K and Li Q 2001 Preprint, Superconducting properties of nanocrystalline MgB₂ thin films made by an in situ annealing process, cond-mat/0105080
- Zhai (a) H Y, Christen H M, Zhang L, Cantoni C, Paranthaman M, Sales B C, Christen D K and Lowndes D H 2001 Preprint, Superconducting magnesium diboride films on Silicon with T_{c0} about 24K grown via vacuum annealing from stoichiometric precursors, cond-mat/0103588
- Zhai (b) H Y, Christen H M, Zhang L, Paranthaman M, Cantoni C, Sales B C, Fleming P H, Christen D K and Lowndes D H 2001 Preprint, Growth mechanism of superconducting MgB₂ films prepared by various methods, condmat/0103618

- Zhai (c) H Y, Christen H M, Zhang L, Paranthaman M, Fleming P H and Lowndes D H 2001, Degradation of superconducting properties in MgB₂ films by exposure to water, Supercond. Sci. Technol. 14 425
- Zhang (a) S Y, Zhang J, Zhao T Y, Rong C B, Shen B G and Cheng Z H 2001 Preprint, Structure and superconductivity of $Mg(B_{1-x}C_x)_2$ compounds, condmat/0103203
- Zhang (b) Y, Kinion D, Chen J, Hinks D G, Crabtree G W and Clarke J 2001 Preprint, MgB₂ tunnel junctions and 19 K low-noise dc superconducting quantum interference devices, cond-mat/0107478
- Zhao (a) Y G, Zhang X P, Qiao P T, Zhang H T, Jia S L, Cao B S, Zhu M H, Han Z H, Wang X L and Gu B L 2001, Effect of Li doping on structure and superconducting transition temperature of Mg_{1-x}Li_xB₂, Phys. C 361 91
- Zhao (b) Y G, Zhang X P, Qiao P T, Zhang H T, Jia S L, Cao B S, Zhu M H, Han Z H, Wang X L and Gu B L 2001 Preprint, Influence of the starting composition on the structural and superconducting properties of MgB₂ phase, condmat/0105053
- Zhao (c) Z W, Wen H H, Li S L, Ni Y M, Yang H P, Kang W N, Kim H J, Choi E M and Lee S I 2001 Preprint, Smearing of Superconducting Critical Current Density by Dense and Small Flux Jumps in MgB₂ Thin Films, cond-

mat/0104249

- Zhao (d) Y, Feng Y, Cheng C H, Zhou L, Wu Y, Machi T, Fudamoto Y, Koshizuka N, and Murakami M 2001 High critical current density of MgB₂ bulk superconductor doped with Ti and sintered at ambient pressure, Appl. Phys. Lett **79** 1154
- Zhu Y, Wu L, Volkov V, Li Q, Gu G, Moodenbaugh A R, Malac M, Suenaga M and Tranquada J 2001 Preprint, Microstructure and Structural Defects in MgB₂ Superconductor, cond-mat/0105311
- Zhukov (a) A A, Yates K, Perkins G K, Bugoslavsky Y, Polichetti M, Berenov A, Driscoll J, Caplin A D, Cohen L F, Hao L and Gallop J 2001, *Microwave Surface Resistance in MgB*₂, *Supercond. Sci. Technol.* **14** L13
- Zhukov (b) V P, Silkin V M, Chulkov E V and Echenique P M 2001 Preprint, Dielectric functions and collective excitations in MgB₂, cond-mat/0105461, to appear in Phys. Rev. B
- Zhukov (c) A A, Cohen L F, Purnell A, Bugoslavsky Y, Berenov A, MacManus-Driscoll J L, Zhai H Y, Christen H M, Paranthaman M P, Lowndes D H, Jo M A, Blamire M C, Hao L and Gallop J 2001 Preprint, Temperature dependence of the microwave surface impedance measured on different kinds of MgB₂ samples, condmat/0107240