Low Energy Quasiparticle Excitation in the Vortex State of Borocarbide Superconductor YNi₂B₂C

K. Izawa^{1,2}, A. Shibata¹, Yuji Matsuda^{1,2},Y. Kato³, H. Takeya⁴, K. Hirata⁴, C.J. van der Beek⁵, and M. Konczykowski⁵

¹Institute for Solid State Physics, University of Tokyo, Kashiwanoha 5-1-5, Kashiwa, Chiba 277-8581, Japan

²CREST, Japan Science and Technology Corporation, Kawaguchi, Saitama 332-0012, Japan
 ³Department of Applied Physics, University of Tokyo, Tokyo 113-0033, Japan
 ⁴National Research Institute for Metals, Tsukuba, Ibaraki 305-0047, Japan
 ⁵Laboratoire des Solides Irradies, Ecole Polytechnique, Palaiseau, 91128, France

We have measured the low temperature heat capacity C_p and microwave surface impedance Z_s in the vortex state of YNi₂B₂C. In contrast to conventional s-wave superconductors, C_p shows a nearly \sqrt{H} -dependence. This \sqrt{H} -dependence persists even after the introduction of the columnar defects which change the electronic structure of the vortex core regime dramatically and strongly disturb the regular vortex lattice. On the other hand, flux flow resistivity obtained from Z_s is nearly proportional to H. Taken together, these results indicate that the vortex state of YNi₂B₂C is fundamentally different from the conventional s-wave counterparts, in that the delocalized quasiparticle states around the vortex core play a much more important role, similar to d-wave superconductors.

74.70.Dd, 74.60.Ec, 74.25.Nf, 74.25.Jb

The borocarbide superconductors LnNi₂B₂C where Ln=(Y, Lu, Tm, Er, Ho and Dy) exhibit a rich variety of interesting physical properties. In particular, the occurrence of superconductivity at elevated temperatures [1], the competition and coexistence of the antiferromagnetic ordering and superconductivity [2], and the transition between a triangular and square vortex lattice [3] have attracted much attention. In spite of extensive studies on these subjects, however, one of the most fundamental properties of the superconducting state, namely the quasiparticle (QP) structure in the vortex state, is still controversial. In fact, recent measurements of low temperature heat capacity C_p on YNi_2B_2C and $LuNi_2B_2C$ in the vortex state have shown that C_p clearly indicates the presence of the \sqrt{H} -term [4]. In the conventional s-wave superconductors, C_p should increase linearly with H because all the QPs are trapped within the vortex core with the radius of the coherence length ξ , and hence the QP density of states (DOS) N(H) is proportional to the number of vortices; $N(H) \propto N_F \xi^2 H$ where N_F is the DOS at the Fermi level in the core [5]. Thus, the observed \sqrt{H} dependence of C_p is strikingly in contrast to the ordinary s-wave superconductors. The \sqrt{H} -dependence of C_p has been reported in some of the unconventional superconductors with gap nodes in the QP energy spectrum such as high-T_c YBa₂Cu₃O₇ [6] and heavy fermion UPt₃ [7] superconductors. Nonlinear H-dependence close to the \sqrt{H} of C_p is also observed in some s-wave clean superconductors such as CeRu₂ [8] and NbSe₂ [4,9].

Although the unusual H-dependent C_p of borocarbide superconductors has been discussed in terms of several intriguing models, the issue is still far from being settled. For instance, several authors proposed the shrinking of the vortex core with H [4,9–11], but the physical ori-

gin behind this phenomenon is unclear. Another group ascribed it to the field-induced gap nodes [8], but this scenario is beyond the applicability of the original argument [12]. Moreover, the extended QP states outside the vortex core owing to a presupposed d-wave symmetry have been invoked [13]. There is, however, no corroborative evidence for d-wave pairing. Therefore, the experimental clarification of the QP structure in the vortex state of YNi₂B₂C is very much needed. Further, it is crucial for understanding the vortex lattice structure. If a substantial portion of the QPs extend in specific directions well outside the core, they should play an important role in determining the superconducting properties, including the vortex lattice structure, magnetization M(H), upper critical field H_{c2} , etc. [14]. Nevertheless, these properties have been discussed in terms of an ordinary s-wave superconductor with an anisotropic Fermi surface with the use of the nonlocal London theory, without taking into account the effect of the extended QPs. [15].

We stress that we can extract detailed information about the QP spectrum only when we measure both the heat capacity and the surface impedance Z_s for the same sample. In superconductors with gap nodes, C_p is essentially determined by the QPs excited in the node directions [16]. Energy dissipation in the flux flow state, on the other hand, occurs mainly in the "normal regions" created by the vortices. Thus, the dissipative response is dominated by Andréev bound states localized within vortex cores; those states have momenta whose directions lie away from the nodes [17]. Therefore, the measurement of Z_s is complementary to the heat capacity. In this Letter, we report measurements for both Z_s and C_p in the vortex state of YNi₂B₂C. We have also examined the effect of introducing columnar defects (CD) on C_p ; since the diameter of CD is comparable to $\xi \sim 70 \text{ Å}$ of $\text{YNi}_2\text{B}_2\text{C}$

and the inside of CD is semiconducting [18], they should strongly influence the electronic structure of the vortices. As we shall discuss below, these results provide strong evidence that the \sqrt{H} -term in C_p originates mainly from the Doppler shift of the delocalized QP spectrum due to the superfluid electrons surrounding the vortex cores [16]. This suggests that a strongly anisotropic s-wave state most likely applies to YNi₂B₂C.

Single crystals of YNi_2B_2C with $T_c = 13.4$ K were grown by the floating zone method. In all measurements, dc magnetic fields H were applied parallel to the c axis. The microwave surface impedance $Z_s = R_s + iX_s$, where R_s and X_s are the surface resistance and the reactance, respectively, were measured by the cavity perturbation technique. We used a cylindrical Cu cavity with $Q \sim 3 \times 10^4$ operated at 28.5 GHz in the TE₀₁₁ mode. The sample was placed at the center of the cavity which is the antinode of the microwave magnetic field \boldsymbol{H}_{ac} that is parallel to the c-axis of the sample $(\boldsymbol{H}_{ac} \parallel \boldsymbol{H} \parallel c)$. In this configuration, the vortex lines along the c axis respond to oscillatory driving currents within the ab plane induced by H_{ac} . We measured C_p by the thermal relaxation method. Several single crystals nearly one millimeter in size and $\sim 100 \mu \text{m}$ in thickness along the c axis were irradiated at GANIL (Caen, France) with a 6.0-GeV Pb-ion beam aligned parallel to the c-axis. The samples were irradiated to the fluence of 5×10^{10} and 1×10^{11} ions/cm², corresponding to a dose-equivalent flux density of $B_{\Phi}=1$ T and 2 T, respectively. The resulting damage consisted of a random array of amorphous columns, about 60-70Å in diameter and continuous throughout the thickness of the crystal, which we confirmed by the transmission electron microscope image. The CD act as strong pinning centers of the vortices; at $B \lesssim B_{\Phi}$, a substantial portion of the vortices are trapped inside the CD. Particularly below $\sim 0.2B_{\phi}$, almost all vortices are expected to be trapped [19]. The CD do not, however, act as strong scattering centers of the electrons, unlike magnetic impurities or point defects. In fact, after the irradiation, M(H) showed a broad peak at $B \sim B_{\Phi}$ due to the trapping of the vortices by the CD (inset of Fig.1), but the increase in the resistivity was very small (less than 10%) and the T_c did not change.

Figure 1 plots C_p/T as a function of T^2 for the pristine YNi₂B₂C. We will first make a remark on the T-dependence of C_p . Obviously, the normal state in Fig. 1 $(C_p/T \text{ vs } T^2)$ that occurs as the superconductivity is suppressed by magnetic fields deviates from a linear dependence. Though this deviation may be attributed to the low-energy optical phonons, it is not clear where they originate from [20]. Moreover, recent inelastic neutron scattering experiments demonstrated an anomalous phonon branch which strongly couples to the electronic excitation in the superconducting state [21]. Therefore, the quantitative analysis of the T-dependence of the electronic contribution obtained by subtracting the phonon

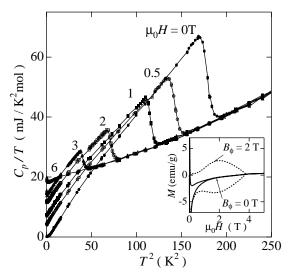


FIG. 1. C_p/T versus T^2 for the pristine YNi₂B₂C. All measurements have been done in the field cooling conditions. Inset: M-H curves for pristine and irradiated $(B_\Phi=2~{\rm T})$ crystals at 5 K. While in the pristine crystal M(H) is reversible in a wide H-range, showing very weak pinning centers, M(H) show a broad peak at $B=B_\Phi$ in the irradiated crystal.

terms from the total heat capacity is precarious.

Figure 2(a) depicts the H-dependence of the heat capacity for the pristine YNi₂B₂C at a low temperature where the phonon contribution is negligible. In order to discuss the heat capacity induced by a magnetic field, we plotted $\Delta C_p(H)/T = (C_p(H) - C_p(0))/T$ in Fig.2(a). A significant deviation from a linear H-dependence is clearly observed. The inset of Fig. 2(a) plots $\Delta C_p(H)/T$ as a function of \sqrt{H} . At a low field, $\Delta C_p(H)/T$ increases with an upward curvature with respect to \sqrt{H} . However, at $\sqrt{H} \gtrsim 0.25 \text{ T}^{1/2} \ (H \gtrsim 70 \text{ mT}), \ \Delta C_p/T$ obviously increases linearly to \sqrt{H} . This \sqrt{H} -dependence persists close to H_{c2} . Since the lower critical field H_{c1} determined by the M-H curve is of the order of 30 mT, the \sqrt{H} -dependent $\Delta C_p/T$ is observed in almost the whole regime of the vortex state. Figure 2(b) shows the same plot for the irradiated YNi₂B₂C with $B_{\Phi}=2$ T. A significant deviation from the linear H-dependence persists even after the irradiation. Surprisingly, $\Delta C_p/T$ is little affected by the introduction of the CD (see the inset of Fig.2(b)). We obtained qualitatively similar results for YNi₂B₂C with B_{Φ} =1T. Before discussing these results, we will discuss Z_s in the pristine YNi₂B₂C.

The inset of Fig.3 shows the T-dependence of Z_s in the Meissner phase. Both R_s and X_s decrease rapidly with decreasing T below T_c . Figure 3 shows Z_s as a function of \sqrt{H} at 1.5 K. Let us quickly recall the behavior of Z_s in type-II superconductors. In the Meissner phase, the microwave response is purely reactive and $R_s \simeq 0$ and $X_s = \mu_0 \omega \lambda_L$, where μ_0 is the vacuum permeability, ω is the microwave frequency and λ_L is the London penetra-

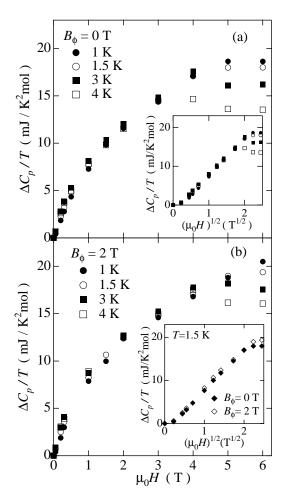


FIG. 2. (a) $\Delta C_p(H)/T = \{C_p(H) - C_p(0)\}/T$ for the pristine YNi₂B₂C at low temperatures. Inset: $\Delta C_p/T$ as a function of \sqrt{H} . (b) The same plot for the irradiated crystal with $B_{\Phi} = 2$ T [32]. Inset: The *H*-dependence of $\Delta C_p/T$ before and after the irradiation.

tion length. On the other hand, the response is dissipative in the normal state and $R_s = X_s = \mu_0 \omega \delta/2$, where $\delta = \sqrt{2\rho_n/\mu_0}\omega$ is the skin depth and ρ_n is the normal state resistivity. We determined the absolute values of R_s and X_s from the comparison with the dc resistivity and assuming that $R_s = X_s$ in the normal state. Using this procedure, we obtained $\lambda_L \simeq 500$ Å. In the vortex state, Z_s is determined by the vortex dynamics. Since the present microwave frequency is three orders of magnitude higher than the vortex pinning frequency of YNi₂B₂C [22], a completely free flux flow state is realized. In the flux flow state, two characteristic length scales, namely λ_L and the flux flow skin depth $\delta_f \sim \sqrt{2\rho_f/\mu_0\omega}$, appear in accordance with the microwave field penetration. At a low field, λ_L greatly exceeds δ_f ($\lambda_L \gg \delta_f$). In this regime, R_s and X_s are given as $R_s \sim \rho_f/\lambda_L$ and $X_s \sim \mu_0 \omega \lambda_L$. On the other hand, at high fields where δ_f greatly exceeds λ_L ($\delta_f \gg \lambda_L$), the viscous loss becomes dominant and the response is similar to the normal state

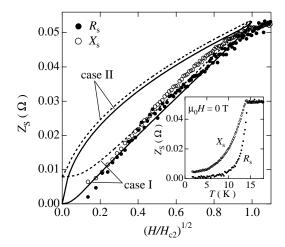


FIG. 3. Inset: T-dependence of $Z_s = R_s + iX_s$ in the Meissner phase. Main panel: R_s and X_s as a function of $(H/H_{c2})^{1/2}$ at 1.5 K. The solid and dashed lines represent the result of the theoretical calculations of R_s and X_s by Eq.(1), respectively, assuming two different H-dependences of N(H); $N(H) \propto H$ (case I) and $N(H) \propto \sqrt{H}$ (case II). For the detail, see text.

 $(R_s \simeq X_s)$ except that δ is replaced by δ_f . In YNi₂B₂C this crossover occurs at a very low field ($\mu_0 H \sim 20$ mT). According to Coffey and Clem [23], Z_s in the flux flow state is expressed as

$$Z_{s} = i\mu_{0}\omega\lambda_{L} \left[\frac{1 - (i/2)\delta_{f}^{2}/\lambda_{L}^{2}}{1 + 2i\lambda_{L}^{2}/\delta_{an}^{2}} \right]^{1/2}, \tag{1}$$

where $\delta_{qp} = \sqrt{2\rho_{qp}/\mu_0\omega}$ with the QP resistivity ρ_{qp} is the normal-fluid skin depth. We analyzed the data by means of Eq.(1). We considered two different Hdependences of N(H), namely $N(H) \propto H$ (case I) and $N(H) \propto \sqrt{H}$ (case II). Case I corresponds to the conventional Bardeen-Stephen relation, $\rho_f = (H/H_{c2})\rho_n$ and $\lambda_L^2(H) = \lambda_L^2(0)/(1 - H/H_{c2})$, while case II corresponds to the vortex core shrinking, $\rho_f \sim \sqrt{H/H_{c2}}\rho_n$ and $\lambda_L^2(H) = \lambda_L^2(0)/(1-\sqrt{H/H_{c2}})$. In both cases we used $\lambda_L(0) = 500 \text{Å}$ [24]. The solid and dashed lines represent the theoretical calculations of R_s and X_s by Eq.(1), respectively. Comparing the two cases, case I obviously describes the data much better than case II. Small deviations of the fits from the data in case I may be due to the fact that ρ_f is not strictly linear in H, as suggested by the time-dependent Ginzburg-Landau theory [25].

The results of Z_s and ΔC_p for the pristine and irradiated YNi₂B₂C offer important clues for understanding the QP structure. Figure 3 shows that the linear H-dependent Bardeen-Stephen relation yields a more consistent fit to the data than another model does. Since the QPs localized in the core mainly contribute to the flux flow dissipation, this fact shows that the number of the QPs trapped within each core is independent of H. Therefore, the scenario of the core shrinking with H

as an origin of nonlinear H-dependent C_p proposed by several groups [4,9–11] is completely excluded. In addition and more importantly, the fact that the existence of the CD with a comparable radius with ξ little affects the ΔC_p implies that the QPs within the core radius ξ are not important for the total heat capacity in the pristine YNi₂B₂C. On the basis of these results, we are led to conclude that in YNi₂B₂C the extended QP states around the vortex core play an important role in determining the superconducting properties, similar to d-wave superconductors.

Moreover, the effect of the CD on the ΔC_p provides another important piece of information about the microscopic origin of \sqrt{H} -dependence. It has been pointed out that in the presence of line nodes there are two sources for the \sqrt{H} -dependent N(H), namely, the contributions from localized and delocalized fermions [16], but which of the two dominates has thus far been left unquestioned. Here we shall attempt to address this issue. One arises from the localized QPs in the node directions. Since the extended QP wavefunction in the node directions is cut off by its adjacent vortices, the area per a single vortex is proportional to the intervortex distance $R \propto 1/\sqrt{H}$. Then N(H) is given as $N(H) \propto N_F \xi R H \propto \sqrt{H}$. The other arises from the delocalized QPs. In the presence of the supercurrent flow with velocity v_s , the energy spectrum of the delocalized QPs is shifted by the Doppler effect as $E(\mathbf{p}) \to E(\mathbf{p}) + \mathbf{v}_s \cdot \mathbf{p}$. In superconductors with line nodes such as d-wave symmetry where DOS has a linear energy dependence in the bulk $(N(E) \propto E)$, the Doppler-shifted QPs give rise to the finite DOS at the Fermi level. Then N(H) is obtained by integrating the vortex lattice cell $N(H) \propto R^{-2} \int_{\xi}^{R} \boldsymbol{v}_{s}(\boldsymbol{r}) \cdot \boldsymbol{p} \ r \ dr \propto \sqrt{H}$, where $|\boldsymbol{v}_s(\boldsymbol{r})| = \hbar/2mr$ is the velocity of the circulating supercurrents. The very weak influence of the CD on ΔC_p elucidates the fact that the Doppler shift of the delocalized QPs is mainly responsible for the \sqrt{H} dependent C_p , because the contribution from the localized QPs in the node directions should diminish when the vortex lattice structure is destroyed.

At low fields $(H \lesssim 70 \text{ mT} \approx H_{cr})$, the $\Delta C_p/T$ vs. \sqrt{H} curve shows an upward curvature. There are two origins for the deviation from the \sqrt{H} -behavior. The first one is the lower critical field $H_{c1} \sim 30 \text{ mT}$, which is in the same order of H_{cr} . The second one is the crossover from high field to low field scaling. Generally, the heat capacity of superconductors with line nodes is proportional to \sqrt{H} only at high fields where the number of the Doppler-shifted QPs exceeds that of thermally excited QPs. The heat capacity at low fields should be described by the zero-field scaling $C_p/(\gamma_n T) \sim k_B T/\Delta$, where γ_n and Δ are the Sommerfeld coefficient in the normal state and superconducting energy gap, respectively [26]. The crossover field from high field scaling to low field scaling roughly estimated from the relation $\sqrt{H/H_{c2}} \sim k_B T/\Delta$

with $\mu_0 H_{c2} = 5.5$ T, $T_c = 13.4$ K and T = 1.5 K is ~ 24 mT, which is also in the same order of H_{cr} . It should be noted that this behavior is also reported in YBa₂Cu₃O_{7- δ} with d-wave symmetry [27].

The present experiments strongly suggest that the influence of the extended QPs, which has been ignored by many authors, should be taken into account when discussing the vortex lattice structure, H_{c2} and M(H). In YNi₂B₂C, de Haas-van Alphen oscillations are observed as low as $H_{c2}/5$ [28]. This unusual phenomena may be related to the extended QPs. It is tempting to relate the observed relevance of the delocalized QPs to a three-dimensional d-wave superconductivity [13]. However, recent doping studies on YNi₂B₂C show that the superconductivity survives even in the dirty limit [4,29]. This robustness of the superconductivity against impurities makes a d-wave state unlikely [30]. Therefore, we believe that a strongly anisotropic s-wave state in which $N(E) \propto E$ is similar to a d-wave state is most likely for $YNi_2B_2C.$

We finally comment on the tunneling measurement by Ekino et al. which reports a full BCS gap in YNi₂B₂C [33]. We believe that their break junction method selects a specific q-direction in the gap function; in fact the same group reported a full BCS gap even in d-wave high- T_c cuprates [34].

In summary, we have studied the heat capacity and surface impedance of pristine and irradiated YNi_2B_2C at low temperatures. We provided strong evidence that the Doppler shift of the delocalized QP spectrum around the vortex core plays an important role in determining the superconducting properties of YNi_2B_2C .

We thank N. Chikumoto, J. Clem, T. Hanaguri, R.P. Huebener, K. Maki, H. Takagi, A. Tanaka and H. Yoshizawa for their helpful discussions.

- [1] R.J Cava et al. Nature **367**, 146 (1994).
- [2] P.C. Canfield et al., Phys. Today 51, 40 (1998); and references therein.
- [3] M. Yethiraj et al., Phys. Rev. Lett. 78, 4849 (1997). Y.
 De Wilde et al., ibid 78, 4273 (1997), M. Eskildsen et al., ibid 79, 487 (1997), H. Sakata et al. ibid Phys. Rev. Lett. 84, 1583 (2000)
- [4] M. Nohara et al., J. Phys. Soc. Jpn. 68, 1078 (1999).
- [5] C. Caroli, P.G. de Gennes and J. Matricon, Phys. Lett. 9, 307 (1964).
- [6] K.A. Moler et al., Phys. Rev. Lett. 73, 2744 (1994),
 B. Ravaz et al., ibid 80, 3364 (1998), D.A. Wright et al., ibid 82, 1550 (1999).
- [7] A.P. Ramirez, Phys. Rev. Lett. 74, 1218 (1995).
- [8] M. Hedo et al., J. Phys. Soc. Jpn. 67, 272 (1998).
- [9] J.E. Sonier et al., Phys. Rev. Lett. 82, 4914 (1999).

- [10] J.E. Sonier et~al., Phys. Rev. Lett. **79**, 1742 (1997).
- [11] M. Ichioka et al., Phys. Rev. B $\mathbf{59}$, 8902 (1999).
- [12] U. Brandt et al., Z. Phys. **201**, 209 (1967).
- [13] G. Wang, and K. Maki, Phys. Rev. B 58, 6493 (1998).
- [14] K. Maki, in Lectures in the Physics of Highly Correlated Electron Systems, edited by F.Mancini. (American Institute of Physics, 1998), p.83
- V.G. Kogan et al., Phys Rev. Lett. 79, 741 (1997),
 S.B. Dugdale et al., ibid. 83, 4824 (1999),
 L. Civale et al., ibid. 83, 3920 (1999).
- [16] G.E. Volovik, JETP Lett. 58, 469 (1993).
- [17] N. B. Kopnin, G. E. Volovik, Phys. Rev. Lett. 79, 1377 (1997), M. Eschrig et al., Phys. Rev. B 60, 10447 (1999).
- [18] N. Nishida et al., Physica B **284-288**, 967 (2000).
- [19] M.V. Indenbom et al., Phys. Rev. Lett. 84, 1792 (2000).
- [20] H. Michor et al., Phys. Rev. B 52, 16165 (1995).
- [21] H. Kawano et al., Phys. Rev. Lett. 77, 4628 (1996).
- [22] S. Oxx et al., Physica C **264**, 103 (1996).
- [23] M.W. Coffey and R. Clem, Phys. Rev. Lett. 67, 386 (1991).
- [24] Our $\lambda_L(0)$ is nearly half of λ_L reported by μ SR measurement [31]. However the H-dependence of Z_s is little affected by the absolute value of λ_L except for the low field regime.
- [25] A.I. Larkin, and Yu. N. Ovchinnikov, in *Nonequilib-rium Superconductivity*, edited by D.N. Langenberg and A.I. Larkin (Elsevier Science Publishers, 1986), p.493.
- [26] N.B. Kopnin and G.E. Volovik, JETP Lett., 64, 690 (1996).
- [27] A. Junod et al. Physica B 284, 1043 (2000).
- [28] T. Terashima et al., Phys. Rev. B. **56**, 5120 (1997).
- [29] K.O. Cheon et al., Phys. Rev. B 58, 6463 (1998).
- [30] L.S. Borkowski and P.J. Hirschfeld, Phys. Rev. B 49, 15404 (1994).
- [31] R. Cywinski et al. Physica C 233, 273 (1994).
- [32] Since the mass of the irradiated crystal is very small, the accuracy of C_p in this work is about 5 %. The expected change of the normal-state C_p due to the irradiation is smaller than the accuracy.
- [33] T. Ekino et al., Phys. Rev. B 53 5640 (1996).
- [34] T. Ekino et al., Physica 235, 1899 (1994) and 263, 249 (1996),