## Effects of a nano-sized filler on the structure and dynamics of a simulated polymer melt and the relationship to ultra-thin films

Francis W. Starr, Thomas B. Schrøder, and Sharon C. Glotzer

Polymers Division and Center for Theoretical and Computational Materials Science, National Institute of Standards and Technology, Gaithersburg, Maryland 20899, USA

(19 July 2000)

## Abstract

We perform molecular dynamics simulations of an idealized polymer melt surrounding a nanoscopic filler particle to probe the effects of a filler on the local melt structure and dynamics. We show that the glass transition temperature  $T_g$  of the melt can be shifted to either higher or lower temperatures by appropriately tuning the interactions between polymer and filler. A gradual change of the polymer dynamics approaching the filler surface causes the change in the glass transition. We also find that while the bulk structure of the polymers changes little, the polymers close to the surface tend to be elongated and flattened, independent of the type of interaction we study. Consequently, the dynamics appear strongly influenced by the interactions, while the melt structure is only altered by the geometric constraints imposed by the presence of the filler. Our findings show a strong similarity to those obtained for ultra-thin polymer films (thickness  $\leq 100$  nm) suggesting that both ultra-thin films and filled-polymer systems might be understood in the same context.

PACS numbers: 61.25.Hq, 61.43.Fs, 61.82.Pv, 64.70.Pf, 66.10.Cb, 68.35.Ja

Typeset using  $\text{REVT}_{EX}$ 

Significant enhancements in mechanical, rheological, dielectric, optical, and other properties of polymer materials can be obtained by adding fillers such as carbon black, talc, silica, and other inexpensive materials [1]. Applications of filled polymers are diverse, ranging from automobile tires and bumpers to the rapidly expanding area of micro- and nano-electronic devices, which are continually challenged by the progressive miniaturization of devices [1,2]. In particular, the growing ability to design customized nano-fillers of arbitrary shape and functionality provides an enormous variety of property modifications by introducing specific heterogeneity at the nanoscale [2–4]. However, detailed knowledge of the effects of fillers on a polymer melt at the molecular level is lacking due to the difficulty of directly probing the polymer structure and dynamics in the vicinity of the polymer-filler interface. In this regard, molecular simulations provide an ideal opportunity for direct insight into filled materials. Additionally, the understanding of ultra-thin polymer films, which also have many important technological applications (e.g. paints, lubricants, adhesives, and electronic packaging), is a topic of continuing discussion [5-16]; the present results provide a framework in which to interpret experiments on filled polymers, and also possibly polymer thin films, which report both increases and decreases of the glass transition temperature  $T_g$  [17], depending on the details of the system studied [1,18-20].

Our findings are based on extensive molecular dynamics simulations of a single nanoscopic filler particle surrounded by a dense polymer melt (Fig. 1). We simulate 400 chains of 20 monomers each (below the entanglement length), a total of 8000 monomers. The polymers are modeled as chains of monomers, which interact via a Lennard Jones (LJ) potential  $V_{\rm LJ}(r) = 4\epsilon((\sigma/r)^{12} - (\sigma/r)^6)$ . Additionally, bonded monomers are connected via a FENE anharmonic spring potential  $V_{\text{FENE}} = -k(R_0^2/2) \ln(1-(r/R_0)^2)$  [21,22]. Several authors have studied the pure (unfilled) melt [23,24], and the system has been shown to be a good glassformer. This type of "coarse-grained" model is frequently used to study general trends of polymer systems, but does not provide information for a specific polymer. The filler particle is modeled as an icosahedron, not unlike primary particles of graphitized carbon black [26]. We assign ideal force sites at the vertices, at 4 equidistant sites along each edge, and at 6 symmetric sites on the interior of each face of the icosahedron, as shown in the right panel of Fig. 1. We tether a particle to each of these sites by a FENE spring, which maintains a relatively rigid structure but allows for thermalization of the filler. [25]. We consider a filler particle with an excluded volume interaction only, as well as one with excluded volume plus attractive interactions (expected for many fillers), to determine which properties are a result of the steric constraints imposed by the filler, and which properties are affected by polymer-filler attraction. We choose the same parameters for the interaction potential for all filler force sites. Periodic boundary conditions are used in all directions.

Our model filler has several general features typical of a primary carbon black particle (a traditional filler) [1,26], as well as some newer nano-fillers [3,4]: (i) it has a size of order 10 nm and (ii) it is highly faceted, but nearly spherical. The size of the facets is roughly equal to the end-to-end distance  $R_e$  of the low molecular weight polymers comprising the surrounding melt (for Gaussian chains,  $R_e^2 = 6R_g^2$ , the radius of gyration). Since we aim to study the changes induced by a single filler on the nanoscopic level, and the implications of those changes for bulk properties, we also consider a pure dense melt for comparison.

We simulate the pure system at density  $\rho = 1.0$  at temperatures ranging from T = 0.37 – 1.0 [28]. We simulate the filled systems in the range T = 0.35 - 1.2. Equilibration times

range from  $5 \times 10^2 \tau^*$  at the highest T to  $2 \times 10^4 \tau^*$  (approximately 40 ns in Argon units) at the lowest T; we use the rRESPA multiple time step algorithm to improve simulation speed [27,29]. In order to compare the simulations of the filled system with the pure melt, we choose the box size so that the local density far from the filler deviates at most by 0.2% from the density of the pure melt; such a density difference would cause a change in  $T_g$  in this model less than that reported in Fig. 2 [23]. For attractive monomer-filler interactions, a box size L = 20.4 (all lengths in units of  $\sigma_{\rm mm}$ ) satisfies this constraint at all T. In the non-attractive case, the characteristic first neighbor distance between the filler sites and monomers is T dependent due to the lack of a unique minimum in the polymer-filler interactions. As a result, at each T a different L is required to achieve the correct  $\rho$  at large distance from the filler. The box sizes range from L = 20.49 at T = 1.0, to L = 20.6 at T = 0.4.

To quantify the effect of the filler on  $T_g$  — one of the most important processing parameters — and on dynamic properties, we first calculate the relaxation time  $\tau$  of the intermediate scattering function

$$F(q,t) \equiv \frac{1}{NS(q)} \left\langle \sum_{j,k=1}^{N} e^{-i\mathbf{q} \cdot [\mathbf{r}_k(t) - \mathbf{r}_j(0)]} \right\rangle,\tag{1}$$

where the sum is performed over all N monomers and we normalize by the structure factor S(q) such that F(q, 0) = 1. We define the value of  $\tau$  by  $F(q, \tau) \equiv 0.2$ . Relative to the pure system, we find that  $\tau$  is larger at each T for the attractive system (Fig. 2). Conversely,  $\tau$  appears slightly smaller at low T in the non-attractive system, but is nearly indistinguishable from the results for the pure system. The lines are fits to the Vogel-Fulcher-Tammann (VFT) form [32]

$$\tau \sim e^{A/(T-T_0)} \tag{2}$$

where  $T_0$  is typically quite close to the experimental  $T_g$  value [32]; hence changes in  $T_g$  are reflected in  $T_0$ . Consistent with the changes in  $\tau$  relative to the pure melt, we find that  $T_0$ increases in the system with attractive interactions, but clearly decreases in the system with only an excluded volume interaction. Thus, the effect of the steric hindrance introduced by the filler particle decreases  $\tau(T)$  and  $T_g$ , in spite of the fact that monomers have a reduced number of directions in which to move, and hence degrees of freedom that aid in the loss of correlations. The fact that  $T_g$  shifts in opposite directions for attractive versus purely excluded volume interactions demonstrates the importance of the surface interactions.

To elucidate how the local dynamics of the monomers are influenced by the filler, we examine the relaxation of the self (incoherent) part  $F_{\text{self}}(q, t)$  of F(q, t) as a function of the monomer distance from the filler. Monomers typically form layers near a surface [11]; we find well-defined monomer layers surrounding the filler, as seen in the density profile of Fig. 3. Hence, we split  $F_{\text{self}}(q, t)$  into the contribution from each separate layer. Specifically, we calculate  $F_{\text{self}}^{\text{layer}}(q, t)$  using the monomers located in each layer at t = 0 such that  $F_{\text{self}}(q, t) = 1/N \sum_{\text{layers}} N_{\text{layer}} F_{\text{self}}^{\text{layer}}(q, t)$ , where  $N_{\text{layer}}$  is the number of monomers in a given layer. We show  $F_{\text{self}}^{\text{layer}}(q, t)$ , as well as  $F_{\text{self}}(q_0, t)$  for one temperature in Fig. 3. In the attractive system, the relaxation of the layers closest to the filler are slowest, consistent with the system dynamics being slowed by the attraction to the filler.

non-attractive system, we find that the relaxation of inner layer monomers is significantly enhanced compared to the bulk, consistent with the observed enhancement of the system dynamics. Preliminary results support the possibility that faster dynamics may also occur with attractive interactions, provided that the polymer-filler attraction is weaker than that of polymer-polymer interactions. The altered dynamics persist for a distance slightly less than  $2R_g$  from the surface. Our results demonstrate that interactions play a key role in controlling  $T_g$  and the local dynamics of filled polymers. We expect the role of interactions to be largely the same when many filler particles are present in the melt, but there will be additional effects on dynamic properties due to the more complex geometrical constraints.

We next turn our attention to any structural effect the filler has on the melt. Quantities such as the pair distribution function, average  $R_g$ , average  $R_e$ , and distribution of bond lengths and angles show no significant deviations from the pure system. However, by focusing on the dependence of  $R_q$  (or  $R_e$ ) on the distance d from the filler surface, we find a change in the overall polymer structure near the surface. In Fig. 4, we show  $R_a^2$ , as well as the radial component from the filler center  $R_g^{\perp 2}$  (approximately the component perpendicular to the filler surface) for both attractive and non-attractive polymer-filler interactions at one temperature.  $R_q^2$  increases by about 50% on approaching the filler surface; at the same time  $R_a^{\perp 2}$  decreases by slightly more than a factor of 2 for both attractive and non-attractive systems. The combination of these results indicates that the polymers become slightly elongated near the surface, and flatten significantly. Note that not all monomers belonging to a given "surface polymer" are located in the first surface layer, as depicted in Fig. 1. We also point out that the chains retain a Gaussian conformation near the filler surface [34]. We find that the range of the flattening effect roughly spans a distance  $R_q$  from the surface, and the results depend only weakly on T. We performed an additional simulation with double the attraction strength between the filler and polymers and did not find any significant further effect on the chain structure. The independence of the chain structure on the interaction suggests that the altered shape of the polymers is primarily due to geometric constraints of packing the chains close  $(d \lesssim R_g)$  to the surface. For significantly stronger interactions, alteration of the chain structure is expected on theoretical grounds [35].

We next consider the implications that our results may have for studies of ultra-thin polymer films, where there is long standing debate on the role of interactions versus confinement on  $T_g$  shifts [5,12,13], local melt dynamics [5,14–16], and melt structure [5–11]. Our simulations allow us to address the effects of interactions with a surface, without the additional complication of confinement effects present in thin films. It is largely agreed that ultra-thin films with strongly attractive substrates increase  $T_g$ , while weak substrate interactions (or no substrate, as in freely standing films) lead to a downward shift of  $T_{a}$ ; this is consistent with our results. This consistency is reasonable for fillers which have facets that are relatively smooth and large compared to  $R_g$ ; for nanoscopic fillers, such as we study, it is surprising that a correspondence occurs even for  $R_g$  close to the filler size. Not surprisingly, the magnitude of the shifts we observe depends on the relative quantities of polymer and filler; a greater filler concentration would have a more dramatic effect (as observed experimentally in refs. [18–20]). Insofar as the magnitude of effects depends only on the ratio of the surface to bulk monomers, the thickness of the film is analogous to the inverse of the concentration of the filler. This is consistent with the experimental observation that  $T_q$  shifts are more pronounced as film thickness decreases. Recently there have been several experiments on segmental motion in both freely-standing and supported ultra-thin films [5,14,15]. The observed segmental dynamics is consistent with a decreased  $T_g$  find in calorimetric measurements [5,12,13]. At this time, it is not clear whether a model with layers of different mobility is applicable to understand  $T_g$  shifts of thin films [5]; however, the parallel behavior we observe between the thin films and our simulations of a filled melt support this viewpoint. Finally, the elongation and flattening of polymers we observe near the filler has been observed in thin-film simulations [8–11] as well as recent experiments [6,7]; the range of the effect found in Ref. [6] is quantitatively consistent with our results, which show the effect only for a range of roughly  $R_g$ , while the results of Ref. [7] observed flattening for film thicknesses  $\leq 6R_g$ . We also found, as in Ref. [6], that the chains retain a Gaussian structure near the surface. Thus our findings demonstrate that confinement is not a necessary ingredient for the observed changes in the dynamics and structure of polymers near surfaces. While our results provide strong support for interpreting the results for filled melts and ultra-thin films in the same framework, it is obvious that much care must be used when analyzing specific systems.

We wish to thank E. Amis, J. Douglas, Y. Gebremichael, C. Han, A. Karim, N. Lačević, and A. Nakatani, and W. Wu. We also thank the High Performance System Usage group at NIST for use of the SGI Origin Supercomputer. F.W.S. thanks the National Research Council for support.

## REFERENCES

- [1] G. Wypych, Handbook of Fillers (ChemTec Publishing, Toronto, 1999).
- [2] M.C. Roco, S. Williams, and P. Alivisatos (eds). Nanotechnology Research Directions: IWGN Workshop Report Vision for Nanotechnology in the Next Decade (Kluwer Academic Publishers, Dordrecht, 2000).
- [3] J.J. Schwab and J.D. Lichtenhan, Appl. Organomet. Chem. 12, 707 (1998).
- [4] F.J. Feher, D. Soulivong, A.G. Eklund, and K.D Wyndham, Chem. Commun. 13 1185 (1997).
- [5] J.A. Forrest and R.A.L. Jones, *Polymer surfaces, interfaces, and thin films* (eds. A. Karim and S. Kumar) 251 (World Scientific, Singapore, 2000).
- [6] R.L. Jones, S.K. Kumar, D.L. Ho, R.M. Briber, and T.P. Russell, Nature 400, 146 (2000).
- [7] J. Kraus, P. Müller-Buschbaum, T. Kuhlmann, D.W. Schubert, and M. Stamm, Europhys. Lett. 49, 210 (2000).
- [8] D.N. Theodorou, Macromolecules **21**, 1400 (1988).
- [9] S.K. Kumar, M. Vacatello, and D.Y. Yoon, J. Chem. Phys. 89, 5206 (1989).
- [10] S.K. Kumar, M. Vacatello, and D.Y. Yoon, Macromolecules 23, 2189 (1990).
- [11] J.-S. Wang, and K. Binder, J. Phys. I France 1, 1583 (1991).
- [12] J.H. van Zanten, W.E. Wallace, and W.L. Wu, Phys. Rev. E 53, 2053 (1996).
- [13] W.E. Wallace, J.H. van Zanten, and W.L. Wu, Phys. Rev. E, 52, 3329 (1995).
- [14] J.A. Forrest, K. Dalnoki-Veress, and J.R. Dutcher, Phys. Rev. E 56, 5705 (1997).
- [15] J.A. Forrest *et al.* Phys. Rev. E 58, 1226 (1998).
- [16] E.K. Lin, R. Kolb, S.K. Satija, and W.L. Wu, Macromolecules **32**, 3753 (1999).
- [17] C.A. Angell, Science **267**, 1924 (1995).
- [18] P. Cousin and P. Smith, J. Poly. Sci. B: Poly. Phys. 32, 459 (1994).
- [19] G. Tsagaropoulos and A. Eisenberg, Macromolecules 28, 6067 (1995).
- [20] N. Sombatsompop, J. Appl. Poly. Sci. 74, 1129 (1999).
- [21] R.B. Bird, C.F. Curtiss, R.C. Armstrong, and O. Hassager, Dynamics of Polymeric Liquids: Kinetic Theory, Vol. 2. (John Wiley and Sons, New York, 1987).
- [22] J.W. Rudisill and P.T. Cummings Rheologica Acta **30**, 33 (1991).
- [23] C. Bennemann, W. Paul, J. Baschnagel, and K. Binder, J. Phys. Cond. Mat. 11 2179 (1999).
- [24] C. Bennemann, C. Donati, J. Baschnagel, and S.C. Glotzer, Nature **399**, 246 (1999).
- [25] Relative to a monomer, the mass of a filler site  $m_{\rm f} = 2m_{\rm m}$ , the spring stiffness  $k_{\rm f} = 1.5k_{\rm m}$ , and the bond parameter  $R_0^{\rm f} = 2/3R_0^{\rm m}$ . We choose a stiffer spring, larger mass, and smaller bond parameter than used for the polymers to reduce the fluctuation of filler sites. In order to avoid any spurious effects that might be induced by a large cavity inside the filler particle, a replica of the particle with three sites on an edge and one with only sites at the vertices are layered inside the outer icosahedron, reminiscent of a "Russian doll". This yields a total 356 force sites associated with the filler. For the attractive case, we use an LJ particle with an interaction strength between filler sites  $\epsilon_{\rm ff} = 2.0\epsilon_{\rm mm}$ . We use the Lorentz-Berthelot [30] mixing rules for the monomer-filler interactions and take  $\epsilon_{\rm mf} = \sqrt{\epsilon_{\rm mm}\epsilon_{\rm ff}}$ . For the non-attractive case, we drop the attractive  $r^6$  term in the LJ potential for monomer-filler interactions and retain only the  $r^{12}$  term, accounting for excluded volume. For some fillers, it is expected that interactions with

the filler edges will be stronger than interactions with the face. It is not immediately clear how the qualitative results for such a filler might differ

- [26] J.-B. Donnet, R.C. Bansal, and M.-J. Wang, (eds.) Carbon Black: Science and Technology (Marcel Dekker, New York, 1993).
- [27] M. Tuckerman B.J. Berne and G.J. Martyna, J. Chem. Phys. 97, 1990 (1992).
- [28] All values are reported in reduced LJ units. Standard units for T are recovered by multiplying T by  $\epsilon_{\rm mm}/k_B$ , where  $k_B$  is Boltzmann's constant. Time is given by  $\tau^* = (m_{\rm m}\sigma_{\rm mm}^2/\epsilon_{\rm mm})^{1/2}$ .
- [29] The temperature is adjusted using the Andersen method [30]; for production runs, the temperature is weakly coupled to the Berendsen thermostat [30] to prevent a drift in the total energy due to the accumulation of round-off error.
- [30] M.P. Allen and D.J. Tildesley, Computer Simulation of Liquids (Oxford Univ. Press, Oxford, 1987).
- [31] F. Varnik, J. Baschnagel, and K. Binder, J. Phys. IV 10 239 (2000).
- [32] P.G. Debenedetti Metastable Liquids (Princeton Univ. Press, Princeton, 1996).
- [33] The exact choice for the definition of  $\tau$  does not significantly change the temperature dependence of our results. We focus our attention on the magnitude of wave-vector  $q_0 \approx 7.08$ , the location of the first maximum in S(q).
- [34] The chains retain a Gaussian confirmation in the sense that  $R_e^2 = 6R_g^2$ ; however, the probability distribution of the monomer coordinates is not symmetric in all directions.
- [35] J.F. Douglas, A.M. Nemirovsky, K.F. Freed, Macromolecules 19, 2041 (1986).

## FIGURES

FIG. 1. [Figure excluded because of file size]. "Snapshot" of our simulation of the filled polymer melt. The bonds between nearest-neighbor monomers along a chain are drawn in various shades of gray for clarity. The left panel shows the filler with the surrounding melt; the right panel shows a few representative polymers that have monomers near the filler surface.

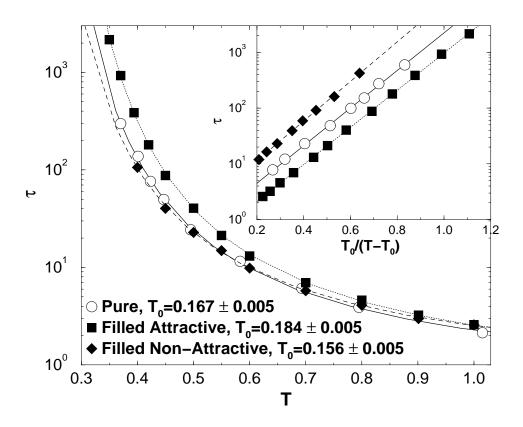


FIG. 2. Temperature dependence of the relaxation time of the collective intermediate scattering function. For attractive polymer-filler interactions,  $\tau$  is increased at all T relative to the pure system, and correspondingly has a greater value of  $T_0$  (and thus  $T_g$ ). Conversely,  $\tau$  is reduced and  $T_0$  is smaller for non-attractive (excluded volume only) interactions. The lines are a fit to the VFT form. The inset shows the same data plotted against reduced temperature  $T_0/(T - T_0)$  to show the quality of the VFT fit. For clarity of the inset,  $\tau$  of the pure system is multiplied by 2, and  $\tau$ of the filled non-attractive system is multiplied by 4.

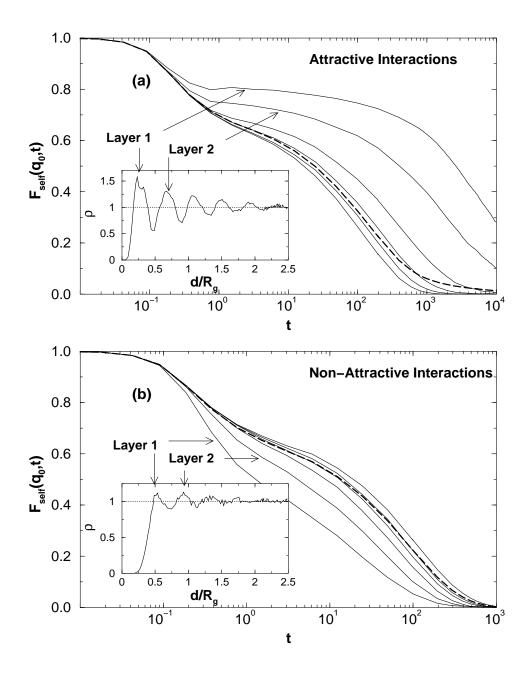


FIG. 3. The self (incoherent) part of the intermediate scattering function for the average of all monomers (dotted line) and decomposed into layers (defined by the distance from the filler surface) for (a) attractive interactions and (b) non-attractive interactions at temperature T = 0.4. The inset of each figure shows the local density profile  $\rho(d/R_q)$  of monomers as a function of distance from the filler, normalized by  $R_q$  of the polymers. We define the distance d from the filler surface as the difference between the radial position of a monomer  $r_{\rm mon}$  and the radius of the inscribed sphere of the icosahedral filler particle  $r_{\rm icos} = \frac{1}{12}(42 + 18\sqrt{5})^{\frac{1}{2}}L$ , where L is the length of an edge of the icosahedron. The monomers order in well-defined layers surrounding the filler; we use the minima in  $\rho(r)$  to define the boundary between layers. The main part of each figure shows  $F_{self}(q_0, t)$  for each of the layers. We calculate  $F_{\text{self}}(q_0,t)$  — given by Eq. 1 with the sum restricted to only one index — for monomers located in each layer at t = 0. In (a), we see that the relaxation near the filler surface is slowed by roughly 2 orders of magnitude. This is consistent with the dynamics being slower in the filled attractive system (and hence an increased  $T_q$ ). In contrast, in (b) the relaxation of  $F_{self}(q_0, t)$  is enhanced near the surface. This is consistent with the dynamics being faster in the filled non-attractive system (and hence a decreased  $T_q$ ). The relaxation time of the outer most layer in both cases nearly coincides with the relaxation time of the pure system.

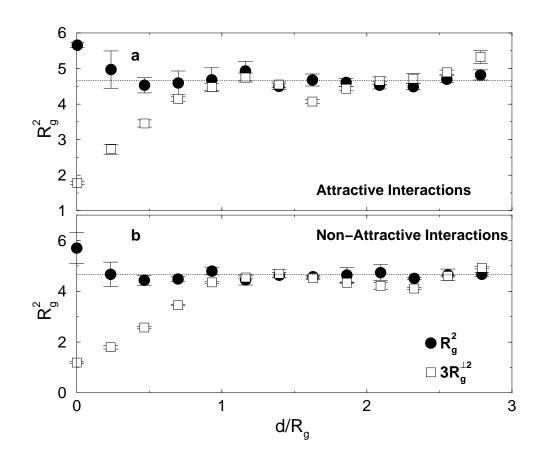


FIG. 4. Radius of gyration  $R_g$  of the polymer chains as a function of distance  $d/R_g$  of the center of mass of a chain from the filler surface for T = 0.4. We also resolve the component perpendicular to the surface, which we label by  $R_g^{\perp}$ . We show results for (a) attractive and (b) non-attractive interactions. The increase of  $R_g$  as the surface of the filler is approached indicates that the chains become increasingly elongated. The decrease of  $R_g^{\perp}$  shows that the chains also become "flattened" in the radial direction – roughly perpendicular to the filler surface. The effect appears largely independent of the temperature and numerical values of the potential parameters.