Derivation of the Galactic rotation curve using space velocities

S. Frink, B. Fuchs, S. Röser, and R. Wielen

Astronomisches Rechen-Institut Heidelberg, Mönchhofstraße 12-14, D-69120 Heidelberg, Germany

Received ; accepted

Abstract. We present rotation curves of the Galaxy based on the space-velocities of 197 OB stars and 144 classical cepheids, respectively, which range over a galactocentric distance interval of about 6 to 12 kpc. No significant differences between these rotation curves and rotation curves based solely on radial velocities assuming circular rotation are found. We derive an angular velocity of the LSR of $\Omega_0 = 5.5 \pm 0.4 \text{ mas/a}$ (OB stars) and $\Omega_0 = 5.4 \pm 0.5 \text{ mas/a}$ (cepheids), which is in agreement with the IAU 1985 value of $\Omega_0 = 5.5 \text{ mas/a}$. If we correct for probable rotations of the FK5 system, the corresponding angular velocities are $\Omega_0 = 6.0 \text{ mas/a}$ (OB stars) and $\Omega_0 = 6.2 \text{ mas/a}$ (cepheids). These values agree better with the value of $\Omega_0 = 6.4 \text{ mas/a}$ derived from the VLA measurement of the proper motion of Sgr A*.

Key words: Galaxy: kinematics and dynamics – Stars: kinematics – Reference systems

1. Introduction

The galactic rotation curve has been determined for the inner parts of the galactic disk, interior to the solar annulus, from HI-measurements using the tangential point method (Burton & Gordon 1978), whereas the outer rotation curve has been determined using radial velocities of objects with individually known distances, e. g. OB stars (Fich et al. 1989), planetary nebulae (Schneider & Terzian 1983), young open clusters (Hron 1987) and carbon stars (Metzger & Schechter 1994). An alternative method is based on the vertical thickness of the galactic HI-layer (Merrifield 1992). Recently Brand & Blitz (1993) have rederived the outer rotation curve from CO radial velocities of OB stars associated with HII regions, and Pont et al. (1994) have used new radial velocity measurements of classical cepheids for this purpose. All these methods rely on

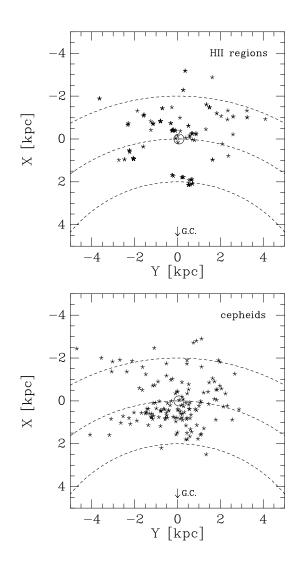


Fig. 1. Positions of the HII regions (upper panel) and the cepheids (lower panel), for which the proper motions are well-known, projected onto the galactic plane. The position of the Sun is in the centre of the panels. The dashed lines indicate circles around the galactic centre with radii 6.5, 8.5 and 10.5 kpc, respectively.

Send offprint requests to: S. Frink

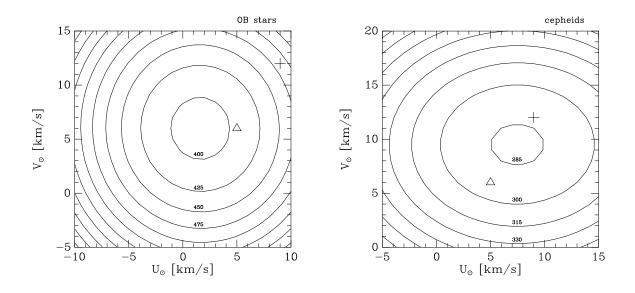


Fig. 2. Contourmaps of the numerical value of χ^2 as a function of the solar motion U_0 and V_0 . A cross indicates the standard value of $U_0 = 9 \text{ km/s}$, $V_0 = 12 \text{ km/s}$, a triangle the value $U_0 = 5 \text{ km/s}$, $V_0 = 6 \text{ km/s}$ used in the present study. Note that the contours are steeper in the fit to the OB star data (left panel) than in the fit to the cepheid data (right panel).

the assumption of circular orbits around the galactic centre, so that radial velocities can be converted to circular velocities. Obviously proper motions of the objects may provide independent information on the rotation curve. The PPM catalogue which has recently been compiled at the Astronomisches Rechen-Institut (Röser & Bastian 1991, Bastian et al. 1993, Röser et al. 1994) is well suited as a broad data base of proper motions of high accuracy for such purposes.

2. Data

2.1. OB stars

Brand & Blitz (1993) give a list containing radial velocities of H II regions and their associated molecular cloud complexes which is the basis of our analysis. The exciting OB stars in the northern hemisphere are tabulated by Georgelin (1975) and others (see Blitz et al. 1982 for references) and can be identified by cross reference numbers. For the exciting OB stars of the H II regions in the southern hemisphere finding charts are given by Brand (1986). Using cross reference numbers, spectral types, magnitudes or accurate stellar positions, which we derived in an intermediate identification step using the HST Guide Star Catalog (Lasker et al. 1990), we have identified as many stars from the source lists in the PPM Star Catalogue as possible.

In total we have been able to identify 228 OB stars associated with 71 H II regions.

2.2. Cepheids

Radial velocities and distances of classical cepheids are taken from the recent work of Pont et al. (1994). Using again accurate stellar positions and cross reference numbers, which we obtained from the HIPPARCOS Input Catalogue (Turon et al. 1992) and from Kholopov et al. (1985-1987), we were able to identify 152 cepheids in the PPM Star Catalogue.

The PPM Star Catalogue is tied into the FK5 system (Fricke et al. 1988). Lindegren et al. (1995) have shown by a systematic comparison of the FK5 system with preliminary HIPPARCOS data that the FK5 positional system has still deficiencies, in particular in a strip at about $\delta \approx -40^{\circ}$, corresponding to $l \approx 260^{\circ}$, $b \approx 0^{\circ}$. Unfortunately a number of H II regions and cepheids fall into this area, which we have omitted from our analysis because of this systematic uncertainty, leaving us with 197 OB stars associated with 59 H II regions and 144 cepheids with welldetermined proper motions for our final analysis. Tables 1 and 2 give the identification numbers of these stars in the PPM catalogue.

Using the positions and proper motions of the stars given in the PPM Star Catalogue and the distances and the radial velocities given by Brand & Blitz (1993) or Pont et al. (1994), respectively, we have calculated the positions and the velocities of the stars in galactic coordinates. Fig. 1 shows the projection of the positions of the objects onto the galactic plane. X and Y are the cartesian spatial coordinates of the stars relative to the Sun. The X-axis points towards the galactic centre and the Y-axis into the direction of galactic rotation.

Table 1. H II regions and their associated OB stars. The first column gives the Sharpless or Brand identification numbers of the H II regions. The second column gives the identification numbers of the OB stars in this region which could be found in the PPM Star Catalogue.

						_		
ΗII	PPM	ΗII	PPM	ΗII	\mathbf{PPM}		HII	PPM
$\mathbf{S8}$	296225	S140	23638	S234	70368		BBW16	727432
	296206		23640		70374			252138
S11	296337	S142	41076	S236	70266			727439
S25	267779		41098		70271			727444
	267782	S154	23983		70273		BBW17B	252139
	267822	S155	24016	S238	119824			252148
	267797		24060	S252	95519			252158
S29	267950		24070	S263	148818		BBW23	252308
S31	267973		24074	S264	149155			252289
S32	267965		24030		149166			252363
	267970		24072	S273	151033			252304
	267964		23979		151058		BBW29	252486
S27	231915		24019		151028		BBW104B	284824
S41	234340		24021		151013		BBW106	740844
	234237		24036		151053		BBW127	285005
	234243		24043		151030			740995
	234273		24049		151073			740981
	234280		24098		151050			740980
	234293		24093	S275	150705		BBW133	285078
	234337		24117		150694			741033
	234362		24148		150692		BBW283	769065
S44	234275		24150		150670			338612
S45	234399		24162		150682		BBW300B	338995
	234410		24169		150706			339034
S46	234023		24185	S277	188303			339041
S49	234332		24186	S279	188224			338930
	234333	S157	24306	S281	187839		BBW316D	339247
	234345	S161	24309		175945		BBW347	339851
	234348		24329		188455		BBW348A	358562
S54	234320	S162	24384		175888			358560
	234299	S170	11863		188218		BBW362A	358835
	234306	S173	12143		188223			358846
	234321	S184	25788		188225			358849
	234336		25791		188149			358855
	234352	S190	13731		215598			358857
	234357		13702	S292	218092			358862
S86	109578		13720	S293	218026			358863
	109560		13721	S295	218051			358865
	109575		13723	S296	218372			358869
S101	83984		13712		218096			358872
S112	60147		13718		218138			358875
S117	60726	S199	28316		218164			358876
S119	61260		28326		218171			358883
S124	39725	S202	14174		218242			358884
S126	88031		14185		218262		BBW362C	358747
S129	39225		14227		218324			358742
S132	40485	S206	28874	S297	218121		BBW362F	358755
S134	40324	S220	68961	S310	252114	-		
S137	23309	S232	70744	S311	253358			
5191	23333	S234	70403		253404			

Table 2. Cepheids used to calculate the rotation curve.

cepheid	PPM	cepheid	\mathbf{PPM}		cepheid	PPM	cepheid	\mathbf{PPM}
η Aql	168843	SU Cas	13918		$V1334\mathrm{Cyg}$	86379	 $U\mathrm{Sgr}$	234663
U Aql	202954	$\mathrm{SW}\mathrm{Cas}$	41496		$\beta { m Dor}$	354837	WSgr	267817
SZAql	167110	SZCas	27633		$\zeta { m Gem}$	96982	XSgr	267303
TT Aql	167242	XY Cas	12507		WGem	122711	YSgr	234421
${ m FF}$ Aql	135550	DL Cas	12258		V Lac	41123	WZSgr	234281
FM Aql	135861	FM Cas	25159		X Lac	41132	XX Sgr	234503
FN Aql	167384	V636 Cas	13051		Y Lac	40284	YZSgr	235075
V336 Aql	167002	V Cen	342919		Z Lac	40952	$\operatorname{AP}\operatorname{Sgr}$	268062
V496 Aql	202574	$\rm UZCen$	358897		RR Lac	40959	$\operatorname{AY}\operatorname{Sgr}$	719227
V600 Aql	167670	XX Cen	342137		BG Lac	62336	$\operatorname{BB}\operatorname{Sgr}$	268971
YAur	48141	BB Cen	359040		GH Lup	343690	$V350\mathrm{Sgr}$	268853
RT Aur	71665	$\operatorname{BK}\operatorname{Cen}$	358996		T Mon	150465	m RVSco	295723
$\operatorname{RX}\operatorname{Aur}$	69838	$V378\mathrm{Cen}$	360023		${ m SVMon}$	150342	$\operatorname{RY}\operatorname{Sco}$	296879
SYAur	47840	V381 Cen	342310		m RMus	359566	m KQSco	762230
$\operatorname{RY}\operatorname{CMa}$	218422	V419Cen	340152		${ m SMus}$	371417	V482Sco	296427
$\operatorname{RZ}\operatorname{CMa}$	713898	$\delta{ m Cep}$	40731		RT Mus	358941	$\rm V500Sco$	296821
SS CMa	252386	$\operatorname{CR}\operatorname{Cep}$	41067		$\rm UUMus$	359025	m V636Sco	322879
$\mathrm{TV}\mathrm{CMa}$	713601	AX Cir	361050		SNor	344832	X Sct	234646
TW CMa	713915	m RCru	359375		U Nor	344085	Y Sct	201965
VZCMa	727576	SCru	341409		YOph	201153	m ZSct	202059
RW Cam	28771	T Cru	359350		$\operatorname{BF}\operatorname{Oph}$	266398	$\operatorname{RU}\operatorname{Sct}$	202038
$\operatorname{RX}\operatorname{Cam}$	28898	${ m XCru}$	341282		m RSOri	122354	${ m SSSct}$	202078
$\iota \operatorname{Car}$	357533	VW Cru	359483		$\mathrm{SV}\operatorname{Per}$	47393	$\mathrm{EV}\operatorname{Sct}$	707164
U Car	339614	$\operatorname{AG}\operatorname{Cru}$	341197		$\operatorname{SX}\operatorname{Per}$	46949	ST Tau	121352
V Car	356744	$\operatorname{BG}\operatorname{Cru}$	341066		$VX \operatorname{Per}$	27145	SZ Tau	120081
Y Car	339156	${ m XCyg}$	85419		AW Per	69651	m RTra	361350
UW Car	339046	${ m SUCyg}$	109630		V440 Per	27565	${ m STra}$	361800
$\rm UXCar$	339090	$\rm SZCyg$	60114		${ m XPup}$	252643	U Tra	361877
XX Car	358358	${ m TXCyg}$	60815		$\operatorname{RS}\operatorname{Pup}$	284941	$\alpha \mathrm{UMi}$	431
XY Car	358418	VX Cyg	60748		VX Pup	252632	V Vel	337875
XZ Car	358450	$\rm VYCyg$	85963		VZPup	727776	SV Vel	339405
YZ Car	339070	VZCyg	62131		WX Pup	252971	BG Vel	337630
$\operatorname{ER}\operatorname{Car}$	339816	${ m CD}{ m Cyg}$	84139		WZPup	728158	T Vul	112020
GICar	339882	DT Cyg	86036		$\mathrm{AQ}\mathrm{Pup}$	253563	U Vul	109337
IT Car	358563	m V386Cyg	61152		AT Pup	284926	X Vul	110094
RY Cas	42304	m V532Cyg	61309		SSge	137241	SV Vul	109871
				• -				

3. Data reduction

3.1. Angular velocity of the LSR

In the FK5 system the velocities of the stars have a component of rigid rotation due to the motion of the LSR around the galactic centre. Assuming now that the stars move on circular orbits around the galactic centre and that the rotation curve is flat, one may fit a model of the form

$$U = \Omega_0 R_0 \sin \varphi$$

$$V = \Omega_0 R_0 (\cos \varphi - 1)$$
(1)

to the space velocities of the stars. U and V correspond to the directions of the X- and Y-axis of Fig. 1 and denote the space velocities of the stars which have been corrected for the solar motion with respect to the LSR (cf. section 3.3). R_0 is the distance of the Sun from the galactic centre which we assume as 8.5 kpc throughout the present study, φ denotes the galactic azimuthal angle of a star.

Since some of the stars are fairly distant from the Sun we do not use Oort's approximation but adopt rigorous formulae describing a flat rotation curve. Deviations of the stars from the midplane are ignored.

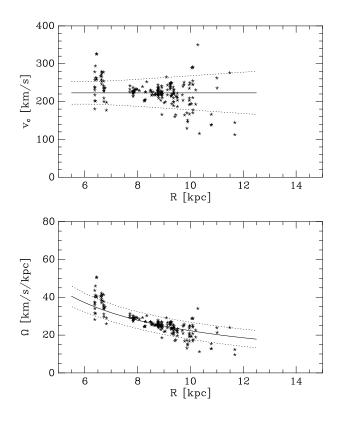
From a χ^2 -fit of eq. (1) to the space velocities of the 197 OB stars we find

$$\Omega_0 = 5.5 \pm 0.4 \,\mathrm{mas/a} \tag{2}$$

for the angular velocity of the LSR which corresponds to a circular velocity of 223 ± 14 km/s in good agreement with the IAU 1985 value of 220 km/s.

Table 3. Effects of the correction of the constant of precession by $\Delta p_1 = -3.2 \text{ mas/a}$ and different corrections of the motion of the equinox Δe on the angular velocities Ω_0 , Ω_1 and Ω_2 . Ω_0 is the angular velocity of the LSR and $\sqrt{\Omega_1^2 + \Omega_2^2}$ is the tilting of the galactic plane which should be minimized by adjusting Δe . Only OB stars with distances greater than 800 pc from the sun are considered in order to avoid contamination by Gould's Belt. The mean error of an angular velocity component is about 0.5 mas/a.

		OB stars					cepheids		
Δe [mas/a]	Ω_0 [mas/a]	Ω_1 [mas/a]	Ω_2 [mas/a]	$\frac{\sqrt{\Omega_1^2 + \Omega_2^2}}{[\text{mas/a}]}$	Δe [mas/a]	Ω_0 [mas/a]	Ω_1 [mas/a]	Ω_2 [mas/a]	$\frac{\sqrt{\Omega_1^2 + \Omega_2^2}}{[\text{mas/a}]}$
0.0	7.19	1.26	-2.99	3.24	0.0	6.86	-0.43	-1.96	2.01
-1.0	6.77	0.59	-2.14	2.22	-1.0	6.43	-0.93	-1.21	1.53
-2.0	6.37	-0.06	-1.30	1.30	-2.0	6.02	-1.41	-0.47	1.49
-3.0	5.96	-0.72	-0.46	0.85	-3.0	5.59	-1.90	0.29	1.92
-4.0	5.55	-1.38	0.40	1.44	-4.0	5.18	-2.39	1.04	2.61
-2.9	5.98	-0.68	-0.50	0.84	-1.5	6.23	-1.17	0.84	1.44



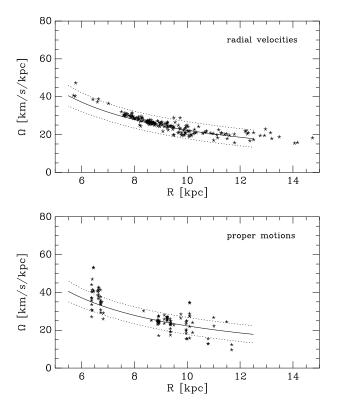


Fig. 3. Rotation curve derived from the OB star data using the full space velocities. The upper panel shows the circular velocity, whereas the lower panel shows the angular velocity of the 197 OB stars associated with 59 H II regions. The solid lines indicate the rotation law of a flat rotation curve. The dotted lines indicate error estimates based on the errors of the proper motions, radial velocities and distances of the stars.

Fig. 4. Rotation curves derived from the OB star data using only radial or tangential velocity components, respectively, assuming circular orbits of the stars. There are 193 H II regions with measured radial velocities (upper panel; this is essentially the rotation curve derived by Brand & Blitz (1993)) and 104 OB stars with known proper motions and suitable projection angles.

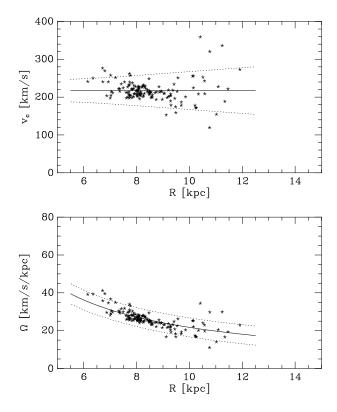


Fig. 5. Rotation curve derived from the cepheid data using the full space velocities of 144 cepheids. The representation is the same as in Fig. 3.

From the data of the 144 cepheids we obtain

 $\Omega_0 = 5.4 \pm 0.5 \,\mathrm{mas/a} \tag{3}$

in good agreement with the OB stars.

The estimated error of Ω_0 has been calculated from the errors given individually for the proper motions of each star in the PPM catalogue and the errors of the radial velocities and the distances given in our reference lists. Furthermore we took into account the velocity dispersion of the stars relative to the circular orbits by an additional error of 6.5 km/s in both velocity components for the OB stars (Brand & Blitz 1993) and of 13 km/s in the U- and 9 km/s in the V-direction for the cepheids (Pont et al. 1994), respectively.

Judging from the numerical value of χ^2 and the statistical distribution of the velocity residuals we found that the error estimates obtained this way were too low and have increased the errors of the proper motions by 30%. This is apparently due to systematic errors of the proper motions in the PPM catalogue defined in the reference frame of the FK5 system, which are not fully represented by the individual errors given there.

3.2. Influence of the reference system

Moreover there is a further source of potentially serious errors of the proper motions which is related to non-physical

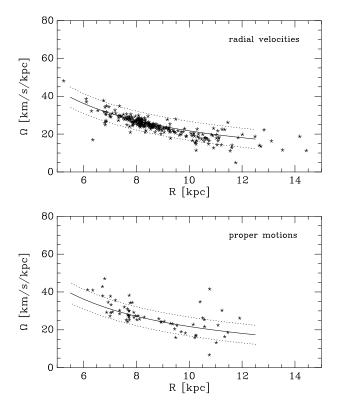


Fig. 6. Rotation curve derived from cepheid data using only radial velocities or proper motions, respectively. The upper panel shows essentially the rotation curve from Pont et al. (1994) using radial velocity components of 249 cepheids. The lower panel shows the rotation curve using proper motions of 63 cepheids with suitable deprojection angles.

global rotations of the reference system. There is now a general agreement that the IAU (1976) value of the constant of precession, proposed by Fricke (1977) and used in the construction of the FK5, has to be corrected by about $\Delta p = -3.2 \pm 0.3 \,\mathrm{mas/a}$ (Williams et al. 1994). This corresponds to a rigid rotation with a spin vector pointing to the ecliptical pole.

The immediate effects on our results are illustrated in Table 3. To each star the correction has been applied and both data sets have been reduced again according to the procedure described above. Ω_0 is again the angular velocity of the LSR with respect to the galactic centre. Ω_1 and Ω_2 are angular velocities of the mean rotation of all stars about axes lying in the galactic plane, pointing towards the galactic centre $(l = 0^{\circ})$ and the direction of galactic rotation $(l = 90^{\circ})$, respectively.

As can be seen from Table 3 the introduction of the correction of the constant of precession leads to an unacceptably large apparent tilting of the galactic plane. Following Fricke (1977) we have therefore considered a simultaneous correction of the motion of the vernal equinox Δe . This corresponds to a rigid rotation of the reference frame about an axis pointing towards the celestial pole. Table 3

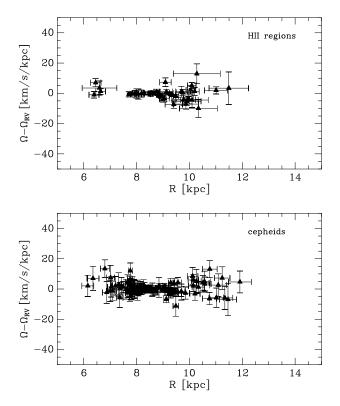


Fig. 7. The rotation curve derived solely from radial velocities assuming circular orbits around the galactic centre, subtracted from the rotation curve based on the space velocities of 48 H II regions (upper panel, where stars belonging to the same H II region have been grouped together) and 124 cepheids (lower panel). Stars in the direction of the galactic centre or anticentre have been excluded. Individual errors are indicated.

shows that the apparent tilting of the galactic plane can be minimized by adopting a value of $\Delta e = -2.9 \,\mathrm{mas/a}$ for the OB stars or of $\Delta e = -1.5 \,\mathrm{mas/a}$ for the cepheids. Nevertheless the remaining tilting is significantly higher than in the case where no correction at all was applied, i.e. $0.35 \,\mathrm{mas/a}$ for OB stars with distances greater than $800 \,\mathrm{pc}$ and $1.10 \,\mathrm{mas/a}$ for cepheids. In all these cases Ω_0 agrees within $1 \,\mathrm{mas/a}$ with the values given above. This discrepancy cannot be solved on the basis of the present material.

The corrections Δe of the motion of the equinox suggested here are of the same order of magnitude as those proposed by Miyamoto and Sôma (1993) and by Wielen (unpublished). They do not agree exactly mainly because of different samples of stars used. Miyamoto and Sôma derived $\Delta e = -1.2 \text{ mas/a}$ from K giants. Wielen obtained $\Delta e = -3.2 \text{ mas/a}$ from 512 FK5 stars which were used by Fricke (1977) for deriving the constant of precession and the motion of the equinox and which were re-investigated by Schwan (1988) after the FK5 was completed. We conclude that the spurious, non-physical rotations of the FK5 system seem to be in total of the order of $\pm 1 \text{ mas/a}$ in each component of the rotation vector. This is consistent with

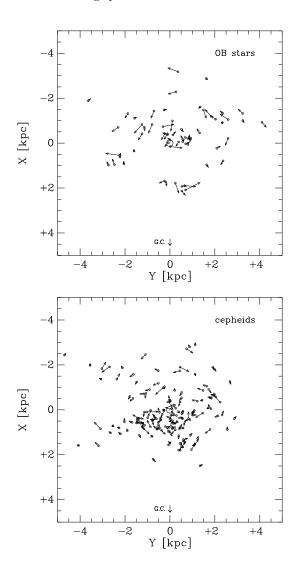


Fig. 8. Velocity residuals projected onto the galactic plane after subtraction of a flat rotation curve, normalized by the individual errors of the space velocities. A normalized residual of unit one corresponds to a vector with a length of 150 pc in the diagram. Notice the aligned velocity pattern in the Perseus spiral arm in the upper right hand quadrant for the OB stars (upper panel). The cepheids (lower panel) do not show a similar feature.

the claimed accuracy of the FK5 system with respect to non-physical rotations of about $\pm 0.7 \text{ mas/a}$ (Fricke 1977, Schwan 1988).

Finally we note that the VLA measurement of the proper motion of the Sgr A^{*} radio source in the galactic centre of -6.55 ± 0.34 mas/a (Backer 1996), implying after substraction of the peculiar velocity of the Sun an angular velocity of the LSR of $\Omega_0 = 6.4$ mas/a, deviates only insignificantly from the values found here.

3.3. Solar motion

Before applying Eq. (1) the space velocities have to be corrected for the solar motion with respect to the LSR. The standard values for this motion are $U_0 = 9 \text{ km/s}$ and $V_0 = 12 \text{ km/s}$ (Delhaye 1965).

We introduced U_0 and V_0 as additional free parameters in Eq. (1) and checked the goodness of the fit for various combinations of U_0 and V_0 . The results are shown in Fig. 2.

The χ^2 -fit to the OB star data rejects the standard values of 9 and 12 km/s at a 4 σ confidence level, whereas the fit to the cepheid data is in good agreement with the classical values. The minimum of the numerical value of χ^2 for the cepheids however is quite flat and the errors are larger than those for the OB stars, so we decided to use values of $U_0 = 5 \text{ km/s}$ and $V_0 = 6 \text{ km/s}$, which correspond within the errors simultaneously to the minima of χ^2 of both data sets.

Note that the value of V_0 is closely related to the asymmetric drift of the sample of stars under consideration. Jahreiß and Wielen (1983) found $V_0 = 5 \text{ km/s}$ relative to the youngest stars in the solar neighbourhood in close agreement with the value used here. The low value of U_0 reflects the apparent inward motion of stars relative to the LSR which was noted previously by Fich et al. (1989). This effect is usually interpreted as an outward motion of the LSR (Blitz & Spergel 1991).

3.4. Oort's constants

We have determined Oort's constants A and B using stars within a circle of 1 kpc around the Sun, assuming a constant radial gradient of the rotation curve near the Sun. By means of a χ^2 -fit to the circular velocity

$$v_c(R) = v_c(R_0) + \left(\frac{\mathrm{d}v_c}{\mathrm{d}R}\right)_0 (R - R_0) \tag{4}$$

we find for the OB stars $A = 14.0 \pm 1.2 \,\mathrm{km/s/kpc}$ and $B = -12.3 \pm 1.2 \,\mathrm{km/s/kpc}$, which agree nicely with the flat shape of the rotation curve over larger distance intervals. The cepheids give $A = 15.8 \pm 1.6 \,\mathrm{km/s/kpc}$ and $B = -9.7 \pm 1.6 \,\mathrm{km/s/kpc}$. Obviously Oort's constants only reflect the local behaviour of the rotation curve. Over larger distance intervals the rotation curves show a flatter shape than one would assume from the above values.

4. Results and Discussion

4.1. Rotation curves

Once the velocities have been corrected for the solar motion, it is straightforward to determine the circular velocity $v_c(R)$ for according to the formula

$$v_{\rm c} = (U - \Omega_0 Y) \sin \varphi + (V + \Omega_0 X) \cos \varphi + \Omega_0 R , \qquad (5)$$

where R is the distance of the star from the galactic centre. It is now no longer necessary to assume that the stars move on circular orbits around the galactic centre, because the full space velocities are used.

Alternatively, assuming again circular orbits, one may derive rotation curves based solely on radial or tangential velocity components of the stars,

$$\Omega_0(R) = \frac{v_{\rm rad}}{R_0 \sin l \cos b} + \Omega_0 \tag{6}$$

$$\Omega_0(R) = \frac{(\mu_l + \Omega_0)r\cos b}{R\cos(\varphi + l)} + \Omega_0 \quad , \tag{7}$$

where r denotes the distance of the star from the Sun, $v_{\rm rad}$ the radial velocity, and μ_l the proper motion in the direction of galactic longitude l. Both velocities have to be corrected again for the solar motion. r is the distance of the star from the Sun.

The resulting rotation curves determined using either the full space velocities or deprojected radial or tangential velocity components are shown in Figs. 3 to 6. They agree very closely and are all consistent with a flat shape of the rotation curve $\Omega(R) = \Omega_0 R_0/R$.

Stars with unsuitable projection angles onto the supposed circular velocities have been excluded. In the case where only radial velocity data are used stars with $|\sin l| < 0.3$ have been rejected. If only proper motion data are used stars with $|\cos(\varphi + l)| < 0.7$ have been rejected. Therefore the overlap between these two samples is small and we cannot correlate directly the rotation curve derived from radial velocities with the rotation curve based on proper motions or both.

Instead, we show in Fig. 7 the deviations of circular velocities derived from the space velocities from circular velocities based solely on deprojected radial velocities of the stars illustrating again that both methods give consistent results.

4.2. Residual velocities

The orientations of the velocity residuals after subtraction of the systematic velocity components due to a flat rotation curve from the space velocities of the stars are shown in Fig. 8 projected onto the galactic plane. The velocity residuals are dominated by the errors of the proper motions. Most of the velocity residuals can be shown to be randomly orientated with the exception of the Perseus spiral arm. There is a trend of coherent motion along the spiral arm with the effect that the OB stars in the spiral arm tend to lag behind the general rotation of the disk. Exactly such a behaviour is predicted by the density wave theory of spiral structure for stars recently born in the shock front of the interstellar gas included by the spiral density wave (Shu et al. 1972). This is not observed for the cepheids. They are about 100 times older than the OB stars and their systematic flow pattern is already dissolved (Wielen 1979).

References

Backer, D.C., 1996, IAU Symp. No. 169 (in press)

- Bastian, U., Röser, S., Yagudin, L.I., Nesterov, V.V., Polozhentsev, D.D., Potter, Kh.I., Wielen, R. and Yatskiv, Ya.S., 1993, PPM Star Catalogue, Vols. III & IV, Spektrum Akademischer Verlag, Heidelberg
- Blitz, L. and Spergel, D.N., 1991, ApJ 370, 205
- Brand, J., 1986, Ph.D. thesis, Univ. of Leiden
- Brand, J. and Blitz, L., 1993, A&A 275, 67
- Burton, W.B. and Gordon, M.A., 1978, A&A 63, 7
- Delhaye, J., 1965, in *Galactic Structure*, eds. A. Blaauw and M. Schmidt, Univ. Chicago Press, 61
- Fich, M., Blitz, L. and Stark, A.A., 1989, ApJ 342, 272
- Fricke, W., 1977, Basic Material for the Determination of Precession and of Galactic Rotation and a Review of Methods and Results, Veröffentlichungen Astronomisches Rechen-Institut Heidelberg No. 28
- Fricke, W., Schwan, H., Lederle, T., Bastian, U., Bien, R., Burkhardt, G., du Mont, B., Hering, R., Jährling, R., Jahreiß, H., Röser, S., Schwerdtfeger, H.M. and Walter, H.G., 1988, Fifth Fundamental Catalogue, Veröffentlichungen Astronomisches Rechen-Institut Heidelberg No. 32
- Georgelin, Y., 1975, Ph.D. thesis, Univ. de Provence
- Hron, J., 1987, A&A 176, 34
- Jahreiß, H. and Wielen, R., 1983, IAU Coll. No. 76, 277
- Kholopov, P.N. et al., 1985-1987, General Catalogue of Variable Stars, Nauka Publishing House, Moscow
- Lasker, B.M., Sturch, C.R., McLean, B.J., Russell, J.L., Jenkner, H. and Shara, M.M., 1990, AJ 99, 2019
- Lindegren, L., Röser, S., Schrijver, H., Lattanzi, M.G., van Leeuwen, F., Perryman, M.A.C., Bernacca, P.L., Falin, J.L., Froeschlé, M., Kovalevsky, J., Lehnhardt, H. and Mignard, F., 1995, A&A 304, 44
- Merrifield, M.R., 1992, AJ 103, 1552
- Metzger, M.R. and Schechter, P.L., 1994, ApJ 420, 177
- Miyamoto, M. and Sôma, M., 1993, AJ 105, 691
- Miyamoto, M., Sôma, M. and Yoshizawa, M., 1993, AJ 105, 2138
- Pont, F., Mayor, M. and Burki, G., 1994, A&A 285, 415
- Röser, S. and Bastian, U., 1991, PPM star catalogue, Vols. I & II, Spektrum Akademischer Verlag, Heidelberg
- Röser, S., Bastian, U. and Kuzmin, A., 1994, A&AS 105, 301
- Schneider, S.E. and Terzian, Y., 1983, ApJ 274, L61
- Schwan, H., 1988, A&A 198, 116
- Shu, F.H., 1972, ApJ 173, 557
- Turon, C. et al., 1992, The HIPPARCOS Input Catalogue, ESA Publications Division, ESA SP 1136
- Wielen, R., 1979, IAU Symp. No. 84, 133
- Williams, J.G., Newhall, X X and Dickey, J.O., 1995, Highlights of Astronomy, Vol. 10 (in press)

This article was processed by the author using Springer-Verlag $LAT_{\rm FX}$ A&A style file *L*-*AA* version 3.