

# Ion-supported tori: a thermal bremsstrahlung model for the X-ray Background

T. Di Matteo and A. C. Fabian

*Institute of Astronomy, Madingley Road, Cambridge CB3 0HA*

## ABSTRACT

We discuss the possibility that a significant contribution of the hard X-ray Background is the integrated emission from a population of galaxies undergoing advection-dominated accretion in their nuclei. Owing to poor coupling between ions and electrons and to efficient radiative cooling of the electrons, the accreting plasma is two-temperature, with the ions being generally much hotter than the electrons and forming an ion-supported torus. We show that the electron temperature then saturates at  $\approx 100$  keV independent of model parameters. At this temperature the hard X-ray emission is dominated by bremsstrahlung radiation. We find that this physical model gives an excellent fit to the spectrum of the XRB in the 3–60 keV range, provided that there is some evolution associated with the spectral emissivity which must peak at a redshift  $\sim 2$ . We estimate that such galaxies contribute only to a small fraction of the local X-ray volume emissivity. The model implies a higher mean black hole mass than is obtained from the evolution of quasars alone.

**Key words:** galaxies: active – galaxies: nuclei; accretion, accretion disks – X-rays: general – galaxies

## 1 INTRODUCTION

The puzzle of the origin of the X-ray-background (XRB) remains unsolved after over 30 years of study. Thermal bremsstrahlung with a temperature of about 40 keV fits its spectrum between 3 and 60 keV very well (Marshall et al. 1980). Despite this agreement, observations of the cosmic microwave background (CMB) exclude the possibility that hot intergalactic gas is a major contributor to the XRB. The excellent fit of the CMB to the blackbody function strictly limits the amount of hot diffuse gas between the current epoch and the last scattering surface at redshift  $z \approx 1000$ ; such gas would distort the XRB spectrum through the Compton scattering. The upper limit to any such distortion gives an upper limit to the contribution of the hot intergalactic gas to the XRB as  $\lesssim 3$  per cent (Mather et al. 1990).

It is therefore likely that the XRB is due to a contribution of different types of discrete sources. Active galactic nuclei (AGN) are likely candidates (see Fabian and Barcons 1992 and references therein), especially since Seyferts and Quasars (QSO) provide a large fraction of the soft XRB below  $\sim 2$  keV (Shanks et al. 1991; Hasinger et al. 1993). One of the major problems with an AGN origin of the XRB has been the apparent discrepancy of the XRB spectrum with the spectrum of resolved AGN. In the 2–10 keV band AGN spectra are too steep and subtraction of their contribution worsens the situation (this is the spectral paradox of Boldt

1987). Moreover detailed studies of the QSO X-ray luminosity function (Boyle et al. 1994) and the source number count distribution have shown that QSOs are unlikely to form more than 50 per cent of the XRB, even at 1 keV.

Models based on the unified Seyfert scheme, in which a large fraction of the emission from AGN is absorbed by obscuring matter (Madau et al. 1994; Celotti et al. 1995; Comastri et al. 1995) seem to work. In these models though, it is difficult to obtain a smooth spectrum in the 1–10 keV band (Matt and Fabian 1993). Some spectral features are expected due to the matter in the vicinity producing an iron edge and emission line in the intrinsic spectrum. The requirement of a smooth spectrum for the XRB has been recently emphasized by ASCA observations which show no such spectral features (Gendreau et al. 1995a, 1995b), implying that a new faint population with a very hard, smooth X-ray spectrum is required.

A promising new population of sources with harder mean X-ray spectra discovered in deep ROSAT images (Hasinger et al. 1993; Vikhlinin et al. 1995; McHardy et al. 1995; Boyle et al. 1995; Almaini et al. 1996) is emerging as a significant possibility for the missing hard component of the XRB. At present this population can account for only about 10 per cent of the XRB, but the source number counts are still climbing at the lowest detected fluxes. Recent deep ROSAT studies are beginning to resolve some of the population into narrow emission-line galaxies (Boyle et al. 1995;

Griffiths et al. 1996) with remarkably high X-ray luminosities, typically two orders of magnitude more than that of galaxies observed locally (Fabbiano 1989) despite comparable optical luminosities. Although it now seems clear that faint galaxies are emerging as a significant new X-ray population, questions on the origin and nature of their activity still remain unsolved.

The spectrum of the XRB, with its  $\sim 30$  keV rollover, requires some spectral uniformity in its constituent sources. Since it resembles thermal bremsstrahlung in the 3–60 keV range, a mechanism which produces such radiation in galaxy nuclei would be particularly appealing. A way of standardising the temperature is then required. A possibility has emerged in relation to recent discussion of energy advection solutions (Shapiro, Lightman & Eardley 1976; Begelman 1978; Rees et al. 1982; Abramowicz et al. 1995; Narayan 1996; Chakrabarti 1996) for accretion disks by Narayan & Yi (1995a,b). Beginning with the work of Shapiro, Lightman & Eardley (1976) and Rees et al. (1982), investigations of black hole accretion disks at low  $\dot{M}$  ( $\leq 0.01\dot{M}_{\text{Edd}}$ ), have focussed on a class of optically thin solutions where the gas is significantly hotter than in the local Shakura-Sunyaev (1973) thin disk solution. Because of the poor radiative efficiency of the accreting gas, in the advection-dominated solution most of the accretion energy is stored within the gas and advected radially inward. The accreting plasma in this solution is two-temperature; since the ions are much hotter than the electrons they maintain a thick torus (which is supported by the ion pressure). This requires the gas density to be sufficiently low that ion-electron coupling via Coulomb collisions becomes weak and cooling via synchrotron and bremsstrahlung radiation is not very important. In addition, the gas is optically thin for Compton cooling to be modest. For these reasons, the ion-supported torus exists only at low mass accretion rates (Rees et al. 1982).

A major attraction of this class of solution is that the plasma attains and maintains an electron temperature  $kT_e \approx 100$  keV and, since the gas is optically thin, much of the X-ray cooling occurs through thermal bremsstrahlung. X-ray spectra from such sources, when integrated over redshift, should plausibly resemble the XRB.

In this paper we explore a model in which a population of galactic nuclei undergoes advection-dominated accretion, perhaps as their quasar activity diminishes, and so produces the XRB spectrum. Although we centre our model on advection-dominated disks (ADD), any situation in which an optically thin, two-temperature magnetized gas occurs would suffice.

In section 2 of this paper we review the physical conditions in ADD, as discussed in Narayan & Yi (1995b). We determine the two plasma temperatures from balancing the heating and cooling, and deduce the process that dominates the X-ray emission. In section 3, we derive the spectrum of the XRB from our model. We then discuss our results and their implications in the last section.

## 2 X-RAY EMISSION FROM THE ADVECTION-DOMINATED DISK

Since most of the accretion energy in advection-dominated flows is stored within the gas and advected radially inward

we expect the temperature to be very high and much of the radiation to come out in hard X-rays.

### 2.1 Physical properties of advection dominated disks

Narayan & Yi (1994,1995a) have investigated the general properties of advection-dominated flows and derived self-similar and height-integrated solutions for the continuity, energy and momentum equations. We review here those equations from their work (and those of Stepney & Guilbert 1983 and Zdziarski 1988) which are relevant to the present discussion. The solutions give us quantitative estimates for the angular velocity, radial velocities and density of the flow as a function of radius  $R$ , total mass  $M$ , accretion mass  $\dot{M}$ , and other parameters, such as the ratio of specific heats  $\gamma$ , the viscosity parameter  $\alpha$  and the fraction of viscously-dissipated energy which is advected,  $f$  (from 0 to 1); a fraction  $(1 - f)$  of the energy is radiated.

In order to obtain the temperature of the flow we need an equation of state and the equation for the balance of heating and cooling. We allow the electron temperature  $T_e$ , and the ions temperature  $T_i$ , to be different and we take the gas pressure to be given by

$$p_g = \beta \rho c_s^2 = \frac{\rho k T_i}{\mu_i m_u} + \frac{\rho k T_e}{\mu_e m_u}, \quad (1)$$

where  $\rho$  is the density of the gas,  $c_s$  the isothermal sound speed,  $\mu_i$  and  $\mu_e$  the effective molecular weights of the ions and electrons respectively,  $\beta$  the ratio of gas pressure to total pressure where

$$\begin{aligned} p_{\text{tot}} &= p_g + p_m, \\ p_g &= \beta p_{\text{tot}}, \\ p_m &= (1 - \beta) p_{\text{tot}} = \frac{B^2}{8\pi}, \end{aligned} \quad (2)$$

$p_m$  is the magnetic pressure and  $B$  the magnetic field. We assume the gas pressure is in equipartition with magnetic pressure and do not include radiation pressure. By scaling the mass in units of the solar mass,  $M = m M_\odot$ , the accretion rate in Eddington units,  $\dot{M} = \dot{m} \dot{M}_{\text{Edd}}$ , where  $\dot{M}_{\text{Edd}} = L_{\text{Edd}}/\eta c^2 = 1.39 \times 10^{18} m \text{ g s}^{-1}$ , ( $\eta$  is the standard accretion efficiency factor), and radii in units of Schwarzschild radius,  $R = r R_S$ ,  $R_S = 2.95 \times 10^5 m \text{ cm}$  we have the following relations for  $\rho$ ,  $c_s^2$ ,  $\tau_{es}$ , (Narayan 1995b)

$$\begin{aligned} c_s^2 &= \phi(f, \beta) r^{-1} \text{ cm s}^{-2}, \\ \rho &= \psi(f, \beta) \alpha^{-1} \dot{m}^{-1} \dot{m} r^{-3/2} \text{ g cm}^{-3}, n_e = \rho / \mu_e m_u \text{ cm}^{-3}, \\ \tau_{es} &= n_e \sigma_T R = \varphi(f, \beta) \alpha^{-1} \dot{m} r^{-1/2} \end{aligned} \quad (3)$$

where  $\phi, \psi, \varphi$  express the dependences on  $\beta$  and  $f$  according to the Narayan & Yi solutions (1995b).  $\tau_{es}$  is the scattering optical depth,  $\sigma_T$  is the Thomson cross section,  $n_e$  the number density of electrons and  $\alpha$  is the standard Shakura-Sunyaev viscosity parameter.

### 2.2 Heating and cooling

We determine the ion and electron temperatures in the accreting plasma by taking into account the detailed balance

of heating and cooling. Because almost all of the energy goes into internal energy, the gas becomes much hotter than in the thin disk solution. In particular, if the heating is adiabatic, then  $T_i \propto n^{2/3}$  while  $T_e \propto n^{1/3}$  so the ions are preferentially heated. The viscous dissipation of energy acts primarily on the ions, which transfer little of their energy to the electrons. We assume that the transfer from ions to electrons occurs only through Coulomb coupling. The cooling of the plasma is via electrons and occurs through a variety of channels.

### 2.2.1 Coulomb heating of electrons by ions

The Coulomb rate of transfer of energy in the case of hot ions heating cooler electrons is given by (Stepney & Guilbert 1983)

$$Q^+ = \frac{3}{2} \frac{m_e}{m_p} n_e n_i \sigma_T c \frac{(kT_i - kT_e)}{K_2(1/\theta_e) K_2(1/\theta_i)} \ln \Lambda \times \left[ \frac{2(\theta_e + \theta_i)^2 + 1}{\theta_e + \theta_i} K_1 \left( \frac{\theta_e + \theta_i}{\theta_e \theta_i} \right) + 2K_0 \left( \frac{\theta_e + \theta_i}{\theta_e \theta_i} \right) \right] \text{ erg cm}^{-3} \text{ s}^{-1}, \quad (4)$$

where  $\ln \Lambda \sim 20$ , is the Coulomb logarithm, the  $K$ 's are the modified Bessel functions, and  $\theta_e, \theta_i$  are the dimensionless electron and ion temperatures defined by

$$\theta_e = \frac{kT_e}{m_e c^2}, \quad \theta_i = \frac{kT_i}{m_i c^2}. \quad (5)$$

Electrons are mainly cooled by bremsstrahlung, cyclo-synchrotron and Compton cooling via interaction with soft photons.

### 2.2.2 Bremsstrahlung cooling

The total bremsstrahlung cooling rate per unit volume is the sum of electron-ion and electron-electron bremsstrahlung

$$Q_{\text{br}}^- = Q_{\text{eiB}}^- + Q_{\text{eeB}}^- \quad (6)$$

According to Stepney & Guilbert (1983) and taking into account the corrections to the numerical constants by Narayan & Yi (1995b) we adopt

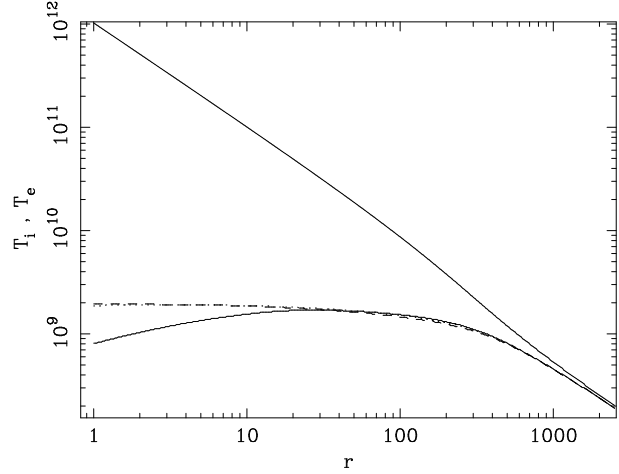
$$Q_{\text{eiB}}^- = 1.25 n_e^2 \sigma_T \alpha_f m_e c^2 F_{\text{eiB}}(\theta_e) \text{ erg cm}^{-3} \text{ s}^{-1}, \quad (7)$$

$\alpha_f$  is the fine structure constant and the function  $F_{\text{eiB}}(\theta_e)$  for both  $\theta_e < 1$  and  $\theta_e > 1$  is given in Narayan & Yi (1995b). For electron-electron bremsstrahlung we have the following expressions (Gould 1980; Narayan & Yi 1995b)

$$\theta_e < 1 \quad Q_{\text{eeB}}^- = n_e^2 r_e^2 m_e c^3 \alpha_f \frac{20}{9\pi^{1/2}} (44 - 3\pi^2) \theta^{3/2} \times (1 + 1.1\theta_e + \theta_e^2 - 1.25\theta_e^{5/2}) \text{ erg cm}^{-3} \text{ s}^{-1}, \quad (8)$$

$$\theta_e > 1 \quad Q_{\text{eeB}}^- = n_e^2 r_e^2 m_e c^3 \alpha_f 24\theta_e (\ln 2\eta\theta_e + 1.28) \text{ erg cm}^{-3} \text{ s}^{-1}, \quad (9)$$

where  $r_e = e^2/m_e c^2$  is the classical electron radius and  $\eta = \exp(-\gamma_E)$  and  $\gamma_E$  is Euler's constant  $\sim 0.5772$ .



**Figure 1.** The plot shows the variations of ion temperature  $T_i$  and electron temperature  $T_e$  for three different values of  $\dot{m}$  below the critical accretion rate ( $\dot{m}_{\text{crit}} \lesssim 10^{-1.5}$ —see also Narayan & Yi 1995b). The three different  $\dot{m}$  ( $10^{-1.7}$ —solid line,  $10^{-2.2}$ —dotted line,  $10^{-2.7}$ —dashed line) models give very similar temperature solutions, in particular the temperature solutions become virtually identical as  $\dot{m}$  decreases from  $\dot{m} = 10^{-2.2}$  to  $10^{-2.7}$ . The accreting plasma is single temperature and virial at large radii  $r \gtrsim 10^3$ .  $T_i$  remains nearly virial, but  $T_e$  saturates because of poor coupling between the ions and the electrons and due to a variety of efficient cooling mechanisms for the electrons.

### 2.2.3 Cyclo-synchrotron cooling

Due to the assumption of an equipartition magnetic field in the plasma, synchrotron emission becomes an important cooling process. The cyclo-synchrotron harmonics are self absorbed up to an energy,  $x_t$ , at which self-absorption ceases to establish a local Planck spectrum, (Zdziarski 1988)

$$x_t = 6x_c \theta^2 \ln^3 \frac{C}{\ln \frac{C}{\ln \frac{C}{\ln \dots}}}, \quad (10)$$

where  $x_t = h\nu_t/m_e c^2$ ,

$$C = \frac{1}{2\theta_e} \left[ \frac{2\pi^{1/2} \tau_{\text{es}} \exp(1/\theta_e)}{3\theta_e^{1/2} \alpha_f x_c} \right]^{1/3}, \quad (11)$$

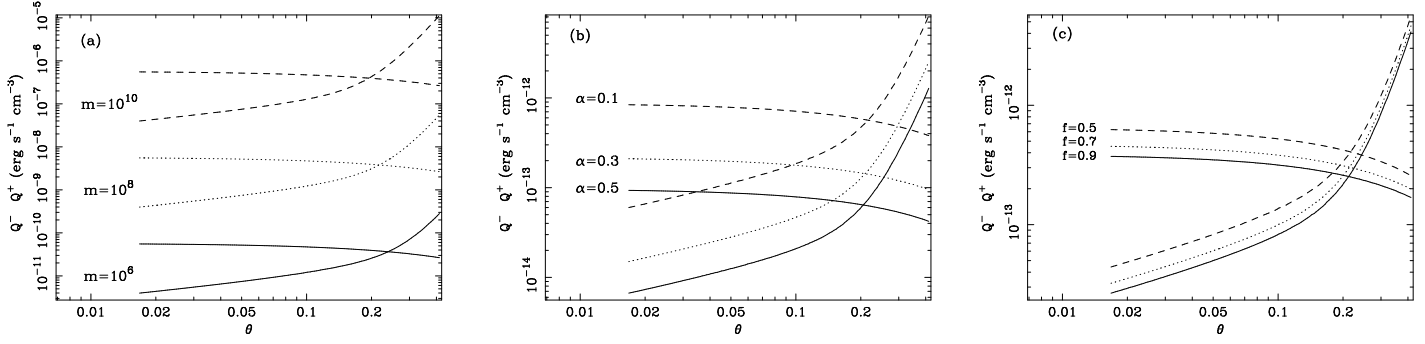
and  $x_c$  is the dimensionless cyclo-synchrotron frequency for magnetic field in equipartition.

To estimate the cooling per unit volume resulting from the cyclo-synchrotron emission we adopt the expression derived by Narayan & Yi (1995). This expression has been obtained by equating the cyclo-synchrotron emission to the Rayleigh-Jeans blackbody emission and by assuming that at each frequency  $\nu$  the observer sees a blackbody source with a radius determined by the condition  $\nu = \nu_t(R)$  so that

$$Q_{\text{synch}}^- \approx \frac{2\pi}{3} m_e \theta_e \frac{\nu_t^3}{R} \text{ erg cm}^{-3} \text{ s}^{-1}. \quad (12)$$

### 2.2.4 Comptonization of cyclo-synchrotron radiation

Comptonization of soft photons becomes an important cooling mechanism in the inner regions of disk. Comptonization can be parametrized by means of the energy enhancement



**Figure 2.** The electron temperature solution is virtually independent of the model parameters. The upper curves in each plot represent the heating function. The lower curves the cooling function. In each of the three plots the intersection point of the respective curves determines the temperature solution for different values of the parameters. In (a) we vary the black-hole mass  $m$ , (b) the viscosity coefficient  $\alpha$ , and (c) the fractional value of  $f$ , the advection parameter.

factor  $\eta$  (Dermer et al. 1991, Narayan & Yi 1995b).

$$\eta = 1 + \frac{P(A-1)}{1-PA} \left[ 1 - \left( \frac{x}{3\theta_e} \right)^{-1 - \frac{\ln P}{\ln A}} \right],$$

$$\equiv 1 + \eta_1 - \eta_2 \left( \frac{x}{\theta_e} \right)^{\eta_3}, \quad (13)$$

where

$$\begin{aligned} x &= hv/m_e c^2, \\ P &= 1 - \exp(-\tau_{\text{es}}), \\ A &= 1 + 4\theta_e + 16\theta_e^2. \end{aligned} \quad (14)$$

The factor  $P$  is the probability that an escaping photon is scattered, while  $A$  is the mean amplification factor in the energy of a scattered photon when the scattering electrons have a Maxwellian velocity distribution.

Most of the cyclo-synchrotron radiation is emitted near the self-absorption energy  $x_t$  given by equation (10). The cooling rate due to comptonization of this radiation is given by

$$Q_{\text{Comp}}^- = Q_{\text{synch}}^- \left[ \eta_1 - \eta_2 \left( \frac{x_t}{\theta_e} \right)^{\eta_3} \right]. \quad (15)$$

### 2.3 The plasma temperatures: thermal balance of electrons

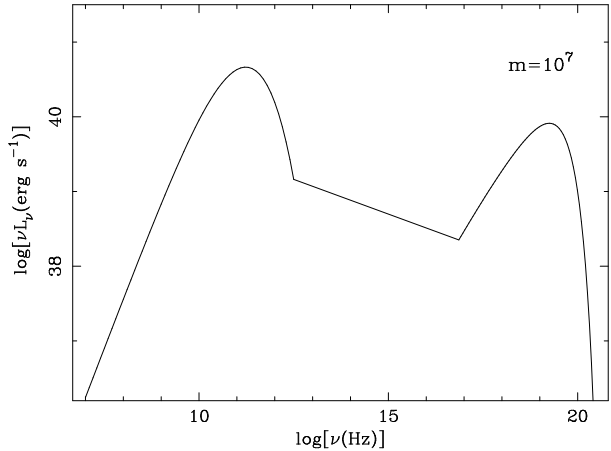
The net volume cooling rate for the accreting gas equals the sum of the three cooling rates given above, *i.e.*

$$Q^- = Q_{\text{synch}}^- + Q_{\text{Comp}}^- + Q_{\text{br}}^-. \quad (16)$$

The energy balance of the electrons requires the net heating rate to be equal to the net cooling rate, this gives

$$Q^+ = Q^-. \quad (17)$$

This relation, together with equation (1) is solved to obtain  $T_i$  and  $T_e$ , for a given  $m, \dot{m}, f, \alpha$ , and  $\beta$ . In order to characterize the solution for advection-dominated AGN, we choose  $m = 10^7$ ,  $\alpha = 0.3$ ,  $f = 0.9$  for and  $\beta = 0.5$ . A plot of the temperatures  $T_i$  and  $T_e$  as a function of radius and for three different values of  $\dot{m}$  is given in Fig. 1. The ions achieve nearly virial temperature,  $T_i = 10^{12} r^{-1}$  K, and the electrons are cooler,  $T_e \approx 10^9$  K for any given  $\dot{m}$  below the critical value,  $\dot{m} \lesssim 0.1 \alpha^2$  (Rees et al. 1982; Narayan &

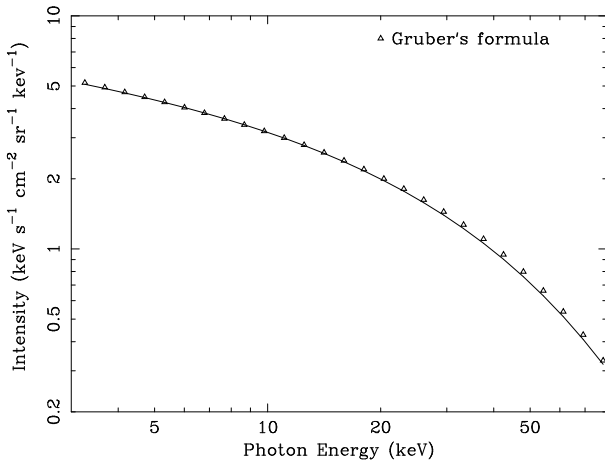


**Figure 3.** Emission produced by accretion onto a  $10^7 M_\odot$  black-hole. Here we show the two major peaks in the emission corresponding to the two most efficient cooling mechanisms for the electrons, *i.e.* synchrotron and bremsstrahlung. The Compton emission is roughly indicated by the line between the two peaks.

Yi 1995) for which advection-dominated solution would not exist, and for  $r \lesssim 10^3$ .

The stability of the solution for the electron temperature  $T_e \approx 10^9$  K for  $r \lesssim 10^3$  is a particularly strong property of the model. In Fig. 2 we plot the total cooling rate  $Q^-$  and the total heating rate  $Q^+$  as function of temperature and we let the different parameters  $m, \dot{m}, f, \alpha$ , and  $\beta$  vary in the respective ranges of interest. These plots show that the temperature solution is essentially independent of model parameters as the energy balance solution, represented by the intersection point of the heating and cooling functions, always occurs at  $\theta_e = 0.20 \pm 0.03$  in the different plots. This is related to the fact that the slope of the cooling function is steeply increased by the  $Q_{\text{synch}}^-$  contribution just above  $\theta_e = 0.2$  ( $Q_{\text{synch}}^-$  is the strongest function of  $\theta_e$ ; Eqns. (10)-(12)).

We calculate the spectrum for the hot-ion sources including cyclo-synchrotron emission and bremsstrahlung (Fig. 3) given the model parameters described above. We



**Figure 4.** The X-ray background from sources with two-temperature torus disks at their centres (solid line) compared to Gruber's (1992) empirical formula (Eqn. 19) from 3 to 60 keV. We take into account the contribution of about 20 per cent from a power-law component of energy index  $\sim 0.7$  mostly due to Seyfert galaxies. The temperature of the electrons  $\theta_e = 0.20$ , the evolution parameter  $p = 2.6$  and  $z_{\max} = 2.0$ . This is the best fit model.

do not include the detailed spectrum due to Compton scattering of synchrotron photons as this is complex and not relevant for the present discussion. The bulk of the emission occurs in the high radio band close to the self-absorption frequency  $\nu_t \approx 6 \times 10^{11}$  Hz. The position of the bremsstrahlung peak is determined primarily by  $T_e$ . At the electron temperature  $\theta_e = 0.2$ , bremsstrahlung radiation dominates the hard X-ray emission.

### 3 THE X-RAY BACKGROUND MODEL

Applying the results reached above we now discuss the emission spectrum of hot tori as a model for the XRB. The computed value of  $T_e \sim 10^9 K$  is nearly independent of the radius  $r$ ,  $m$ ,  $\dot{m}$ ,  $\alpha$ ,  $f$  throughout the two-temperature domain, implying that such tori would have the same intrinsic spectrum and that thermal bremsstrahlung would dominate the hard X-ray emission. We have calculated the spectral emissivity using the expressions for the electron-electron bremsstrahlung and electron-ion bremsstrahlung computed by Stepney and Guilbert (1983). For the evaluation of the electron-ion bremsstrahlung, the cross section in the Born approximation for a relativistic electron in a Coulomb field is given by Gould (1980). For electron-electron bremsstrahlung process, the cross-section is much more complicated and we have used the numerically integrated expression given in Stepney and Guilbert (1983).

In order to obtain a model for the XRB, we consider the contribution of all sources distributed over a certain redshift range. These X-ray sources are not resolved as individual sources but they contribute to the XRB intensity. Here we describe the XRB as a superposition of sources from the local universe ( $z = 0$ ) to the early universe based on the framework of the Robertson-Walker metric. We therefore expect the mean luminosity, the number density and the

spectra of these sources to change with cosmic time. The total sum of X-rays from the whole population contributes to the XRB we observe locally. The intensity received from objects with local spectral emissivity  $j_0$  (comoving  $j(z) = j_0(1+z)^p$ ) distributed up to redshift  $z_{\max}$  is therefore given by

$$I_B(E)(< z_{\max}) = \frac{c}{4\pi H_0} \times \quad (18)$$

$$\int_0^{z_{\max}} \frac{(1+z)^{p-2}}{(1+2q_0z)^{1/2}} j_{0B}(E(1+z)) dz,$$

where  $q_0$  is the deceleration parameter,  $H_0$  the Hubble constant (we use  $q_0 = 0.5$  and  $H_0 = 50 \text{ km s}^{-1}$ ) and  $j_{0B}$  is the total bremsstrahlung emissivity at the present epoch.  $I_B$  represents our computed XRB intensity, which we compare with the empirical fit to the XRB spectrum from 3 to 60 keV obtained by Gruber (1992)

$$I_{\text{XRB}} = 7.877 E^{-0.29} \exp(-E/41.13 \text{ keV}) \text{ keV s}^{-1} \text{ sr}^{-1} \text{ cm}^{-2} \text{ keV}^{-1}. \quad (19)$$

We plot Gruber's formula and our model of the XRB in Fig. 4. The fit is obtained by adding a power law component of energy index  $\sim 0.7$  to our model. This takes into account a fraction ( $\sim 20$  per cent) contributed by AGN (mostly Seyfert galaxies) to the XRB in this energy band (the addition of a such component is not essential and good fits can be obtained by considering the model sources alone).

We compare the model to the fit of the XRB by Gruber (1992) in terms of the fractional errors  $\varepsilon = |I_B - I_{\text{XRB}}| / I_{\text{XRB}}$  after normalizing at different photon energies. Numerically we find that the upper limit of the integral,  $z_{\max} \approx 2$ , and  $p \approx 2.6$  give the best fit to the XRB. The spectrum is not very sensitive to the value of the evolution parameter  $p$ , leading to residuals that are always  $\lesssim 1$  per cent for  $2.5 \leq p \leq 3.0$  in the 3-60 keV range. For  $p = 0$  the residuals increase suggesting that some evolution is required for such sources.

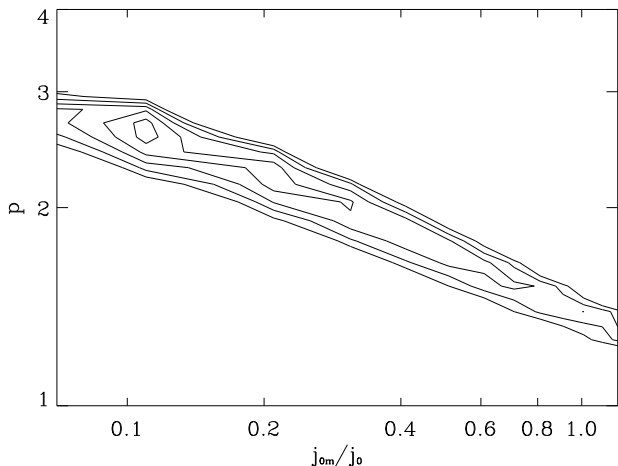
We further examine these results by plotting contour levels for the maximum fractional errors associated with our fit for a given normalization (which directly corresponds to a given model volume emissivity,  $j_{0m}$ ) and a given  $p$  (Fig. 5). We assume that acceptable fits are defined by the condition  $\max(\varepsilon) \lesssim 5$  per cent; this condition constrains the value of the evolution parameter to be between 2.5 - 2.7. The model volume emissivity of the source population is then described by

$$j(z) = j_0(1+z)^{2.6 \pm 0.1}. \quad (20)$$

We find that the values of  $z_{\max}$  are plausibly anticorrelated with  $p$ , low  $z_{\max}$  implying high values for spectral evolution parameters for acceptable fits. Relatively high evolution (due to both  $z_{\max} \approx 2$  and  $p$ ) seems to fit the peak of the XRB quite well as it best constrains the model parameters. The precise AGN contribution is not important provided it is less than  $\sim 30$  per cent at 2 keV.

#### 3.1 The volume emissivity

The source population which reproduces the XRB must also be consistent with the local values of X-ray volume emissivity.



**Figure 5.** Contour levels for the maximum fractional error,  $\max(\epsilon)$ , calculated for each fit to the XRB obtained by varying  $p$ , the evolution parameter and  $j_{0m}$  is the local emissivity.  $j_0$  is the average local value of volume emissivity determined by Carrera et al. (1995). The plot constrains the value of the evolution parameter and of total contribution to the local volume emissivity, i.e. the normalization, to a very well defined region of parameter space; implying strong evolution of the sources ( $2.5 \leq p \leq 2.7$ ) and a contribution of 10 per cent to the local volume emissivity.

In recent years it has become apparent that X-ray emission from galaxies can make significant contribution to the XRB. Direct studies of galaxy contribution using two-point cross-correlation between the hard (2–10 keV) XRB and various optical and infrared galaxy catalogues have been carried out (Lahav et al. 1993; Miyajii et al. 1994; Carrera et al. 1995) and have provided values for the local volume emissivity of the order of  $j_0 \sim (3.5\text{--}5.7) \times 10^{38} h_{50} \text{ erg s}^{-1} \text{ Mpc}^{-3}$  ( $h_{50} = H_0/50 \text{ km s}^{-1} \text{ Mpc}^{-1}$ ). Extrapolation of this result back to  $z \sim 1\text{--}4$  has lead to the conclusion that  $\lesssim 10\text{--}30$  per cent of the XRB could be produced by a population of galaxies if evolution is not included; some moderate positive evolution would lead to higher values.

We can estimate a value for the local X-ray volume emissivity by integrating the model spectral emissivity over photon energy. In this way we obtain  $j_{0m} = \langle n_0 L_0 \rangle \approx 0.6 \times 10^{38} h_{50} \text{ erg s}^{-1} \text{ Mpc}^{-3}$  in the 2–10 keV range implying that our model population would be contributing a fraction of  $\approx 0.10\text{--}0.15$  to the local volume emissivity  $j_0$  (Fig. 5). If we consider that field galaxies have a spatial density  $\langle n_0 \rangle \sim 10^{-3} \text{ Mpc}^{-3}$ , we can determine the mean X-luminosity of the nearby galaxies cross-correlated with the XRB to be of the order of  $\langle L_0 \rangle \approx 6 \times 10^{40} \text{ erg s}^{-1}$  (in the 2–10 keV band), about an order of magnitude higher than that of a typical spiral at the present epoch (Fabbiano 1989). Much of the X-ray luminosity of local spirals is however due to X-ray binaries. This suggests that luminous ion-supported tori are rare at the current epoch.

Other determinations of volume emissivity have come from the studies of cross-correlation of faint galaxies catalogues with unidentified deep ROSAT X-ray sources (Roche et al. 1995; Almaini 1996; Treyer & Lahav 1996) as it has emerged recently that faint galaxies could be important contributors to the XRB (see Introduction). The estimated value of the volume emissivity for a galaxy sam-

ple at a median redshift of  $\bar{z} = 0.27$ , is  $j_0 \sim (2.3) \times 10^{38} h_{50} \text{ erg s}^{-1} \text{ Mpc}^{-3}$  in the 0.5 to 2 keV range (Almaini 1996, Treyer & Lahav 1996). The value we deduce from our model for this energy band is  $j_{0m} = \langle n_0 L_0 \rangle \approx 1.2 \times 10^{38} h_{50} \text{ erg s}^{-1} \text{ Mpc}^{-3}$  where we have considered a sample of model sources at the same redshift. Almaini (1996) has constrained the evolution of the X-ray emissivity with redshift, obtaining evidence that X-ray emission from such galaxies evolves as strongly as AGN. These results are in good agreement with our model ( $p \approx 2.6$ ).

A property of these X-ray emitting galaxies is that the X-ray luminosity,  $L_x \approx 10^{42} \text{ erg s}^{-1}$  (Boyle et al. 1995; Griffiths et al. 1995; Almaini 1996), is typically two order of magnitude more than that of galaxies observed locally. If our model sources had this mean luminosity their number density would be of the order of  $\langle n_0 \rangle \approx 10^{-4} \text{--} 10^{-5} \text{ Mpc}^{-3}$ . These values of  $\langle n_0 \rangle$  constrain the spatial density of the model population to be very close to that of other AGN at  $\approx 1/100$  the spatial density of local field galaxies. This determination is strengthened by the fact that the sample analyzed by Roche et al. (1995) and Almaini et al. (1996) goes deeper in redshift and possibly decreases the errors associated with the uncertain evolutionary properties of the model galaxies. Both the lower luminosity objects observed locally and the higher luminosity population at  $\bar{z} = 0.3$  are in agreement with our ion-torus scenario in which evolution is important, the accretion rate is typically low,  $\dot{M} \leq 1$  per cent of  $\dot{M}_{\text{Edd}}$  and the black-hole mass is of the order of  $M = 10^7 \text{--} 10^9 M_\odot$  (the hard-spectrum is essentially independent of black-hole mass).

### 3.2 Radio emission

The bulk of the emission from the ion-supported tori, occurs at radio and submillimeter band near the self-absorption frequency  $\nu_t \approx 6 \times 10^{11} \text{ Hz}$  (see Fig. 3). Directly from Fig. 3 we determine a mean radio flux density for the ion-supported tori model at  $\approx 10^9 \text{ Hz}$  and compare it with the results of deep VLA images of radio sources. Hamilton & Helfand (1993) have found some correlation of faint radio sources at 20 cm with XRB fluctuations and associated them with the unresolved XRB. We find that our model predicts a flux density of the order of  $\approx 0.3 \text{ mJy}$  at  $10^9 \text{ Hz}$  (near 20 cm) for a source at  $z = 0.3$ . The derived value of the flux density is consistent with the lower end of the range of flux densities found by Hamilton & Helfand (1993).

Radio surveys at high frequencies (closer to the peak of the self-absorption frequency) are potentially best for selecting ion-supported tori. They could confirm our model if the radio sources correlate with faint, non-AGN, X-ray sources and have rising radio spectra.

## 4 SUMMARY AND DISCUSSION

The diffuse XRB in the few-100 keV band can be well explained as due to a population of apparently normal galaxies undergoing two-temperature advection-dominated accretion via an ion-supported torus.

Here, we have considered a physical model for the description of the high energy emission and the cosmological evolution of such sources. We find that a population of

sources with X-ray emission due to an optically-thin thermal plasma emitting bremsstrahlung at a temperature  $\theta_e \approx 0.2$  satisfies the background constraints. We show that the temperature requirement is plausibly achieved in ion-supported tori.

The spectral emissivity of such sources is most likely to be associated with (some) spectral evolution and the acceptable evolution parameters are roughly consistent with those of AGN. The predicted population of sources also satisfies the constraints of the local volume emissivity. In particular we have found that the predicted emissivity contributes a small fraction to the local volume emissivity in the 2-10 keV band. For the deeper ROSAT sample, the spectral emissivity extrapolated in the 0.5-2 keV more closely resembles the value obtained with our model, suggesting that advection-dominated disks might be related to the activity of X-ray luminous, narrow-line galaxies.

We note that the low radiative efficiency in the advection-dominated scenario may indicate that most galaxies might harbour a massive black hole as a remnant of earlier more active quasar epoch (see also Fabian & Rees 1995). In particular, if we suppose that QSOs contribute about 20 per cent of the XRB at 1 keV and have power-law spectrum of energy index  $\sim 1$ , we can calculate a ratio of the total emission due to QSOs to that of ADD sources of  $E_{\text{QSO}}/E_{\text{ADD}} \approx 1/4$ . If we now assume that the radiative efficiency  $\eta$  of QSOs and ADD tori to be about 10 per cent and 0.1 per cent respectively, we derive an upper limit for the ratio of the mass accretion rates, i.e.,

$$\frac{\dot{M}_{\text{QSO}}}{\dot{M}_{\text{ADD}}} \lesssim \frac{1}{4} \left( \frac{\eta_{\text{ADD}}}{0.1} \right) \lesssim \frac{1}{400}.$$

This leads directly to the conclusion that the mean mass of ‘dead’ black holes might be up to a factor of 100 greater than that estimated previously from measurements of the luminosities. Moreover, given that most of the XRB could be due to a population of ion-supported tori, we can find limits for the total mass density,  $\rho$ , of black-holes distributed in local galaxies (Soltan 1982 or Fabian & Canizares 1988). The energy density due to accretion is given by  $\varepsilon = \rho \eta c^2$  which is equivalent to the the total energy emitted by all of the model sources in a unit comoving volume; i.e. the model XRB emission. If we take the spatial density of host galaxies to be  $\approx 10^{-3} \text{ Mpc}^{-3}$ , we find that most normal galaxies should contain a central black hole with a mass  $\approx 10^7 M_{\odot}$ . Lower space densities lead of course to higher mean masses.

## 5 ACKNOWLEDGEMENTS

TDM is grateful to members of the IoA X-ray group and in particular Chris Reynolds and Stefano Ettori for many useful conversations. TDM thanks Trinity College and PPARC for support. ACF thanks the Royal Society for support.

## REFERENCES

Abramowicz M. A., Chen X., Kato S., Lasota J. P., Regev O., 1995, *ApJ*, 438, L37  
 Almaini O., Shanks T., Boyle B. J., Griffiths R. E., Roche N., Stewart G. C., Georgantopoulos I., 1996, *MNRAS*, submitted  
 Almaini O., *PhD thesis*, 1996, in preparation

Begelman M. C., 1978, *MNRAS*, 178, 184, 53  
 Boldt E., 1987, *Phys. Rep.*, 146, 215  
 Boyle B. J., Shanks T., Georgantopoulos I., Stewart G. C., Griffiths R. E., 1994, *MNRAS*, 271, 639  
 Boyle B. J., McMahon R. G., Wilkes B. J., Elvis M., 1995, *MNRAS*, 276, 315  
 Carrera F. J., Barcons X., Butcher J. A., Fabian A. C., Lahav O., Stewart G. C., Warwick R. S., 1995, *MNRAS*, 275, 22  
 Celotti A., Fabian A. C., Ghisellini G., Madau P., 1995, *MNRAS*, 277, 1169  
 Chakrabarti S. K., 1996, *Phys. Rep.*, 266, 238  
 Comastri A., Setti G., Zamorani G., 1995, *A&A*, 296, 1  
 Dermer C. D., Liang E. P., Canfield E., 1991, *ApJ*, 369, 410  
 Fabian A. C., Barcons X., 1992, *ARAA*, 30, 429  
 Fabian A. C., Canizares, C. R., 1988, *Nat.*, 333, 829  
 Fabian A. C., Rees M. J., 1995, *MNRAS*, 277, L55  
 Fabbiano G., 1989, *ARAA*, 27, 87  
 Gendreau T., et al., 1995a, *PASJ*, 47, L5  
 Gendreau T., Yaqoob T., Mushotsky R., Fabian A. C., 1995b, *BAAS*, 27, 1358  
 Gould R. J., 1980, *ApJ*, 238, 1026  
 Griffiths R. E., Della Ceca R., Georgantopoulos I., Boyle B. J., Stewart G. C., Shanks T., Fruscione A., 1996, *MNRAS*, submitted  
 Gruber D. E., 1992, in Barcons X., Fabian A. C., eds, *Proc. of The X-ray Background*, Cambridge Univ. Press, Cambridge, p.44  
 Hamilton T. T., Helfand D. J., 1993, *ApJ*, 418, 55  
 Hasinger G., Burg R., Giacconi R., Hartner G., Schmidt M., Trümper J., Zamorani G., 1993, *AaA*, 275, 1  
 Lahav O., Fabian A. C., Barcons X., Boldt E., Butcher J., Carrera F. J., Jahoda K., Miyaji T., Stewart G. C., Warwick R. S., 1993, *Nat.*, 364, 693  
 Madau P., Ghisellini G., Fabian A. C., 1994, *MNRAS*, 270, L17  
 Marshall F. E., Boldt E. A., Holt S. S., Miller R. B., Mushotzky R. F., Rose L. A., Rothschild R. E., Serlemitsos P. J., 1980, *ApJ*, 235, 4  
 Mather J. C., et al., 1990, *ApJ*, 354, L37  
 Matt G., Fabian A. C., 1993, *MNRAS*, 267, 187  
 McHardy I., et al., 1995, *Spectrum* 6, 11  
 Miyaji T., Lahav O., Jahoda K., Boldt E., 1994, *ApJ*, 434, 424  
 Narayan R., Yi I., 1994, *ApJ*, 428, L13  
 Narayan R., Yi I., 1995a, *ApJ*, 444, 231  
 Narayan R., Yi I., 1995b, *ApJ*, 452, 710  
 Narayan R., 1996, Preprint  
 Rees M. J., Begelman M. C., Blandford R. D., Phinney E. S., 1982, *Nat.*, 295, 17  
 Roche N., Shanks T., Georgantopoulos I., Stewart G. C., Boyle B. J., Griffiths R. E., 1995, *MNRAS*, 273, L19  
 Rybicki G. B., Lightman A. P., 1979, *Radiative Processes in Astrophysics*, Wiley  
 Shakura N. I., Sunyaev R. A., 1973, *Astr. Astrophys.*, 24, 337  
 Shanks., Georgantopoulos I., Stewart G. C., Boyle B. J., Griffiths R. E., 1991, *Nat.*, 353, 315  
 Shapiro S. L., Lightman A. P., Eardley D. M., 1976, *ApJ*, 204, 187  
 Soltan A., 1982, *MNRAS*, 200, 115  
 Stepney S., Guilbert P. W., 1983, *MNRAS*, 204, 1269  
 Treyer M. A., Lahav O., 1996, *MNRAS*, in press  
 Vikhlinin A., Forman W., Jones C., Murray S., 1995, *ApJ*, 451, 564  
 Zdziarski A. A., 1988, *MNRAS*, 233, 739