Origin and evolution of the light nuclides

N. Prantzos

Institut d'Astrophysique de Paris, 98bis Bd Arago, 75014 Paris (Email: prantzos@iap.fr)

Abstract. After a short historical (and highly subjective) introduction to the field, I discuss our current understanding of the origin and evolution of the light nuclides D, ³He, ⁴He, ⁶Li, ⁷Li, ⁹Be, ¹⁰B and ¹¹B. Despite considerable observational and theoretical progress, important uncertainties still persist for each and every one of those nuclides. The present-day abundance of D in the local interstellar medium is currently uncertain, making it difficult to infer the recent chemical evolution of the solar neighborhood. To account for the observed quasi-constancy of ³He abundance from the Big Bang to our days, the stellar production of that nuclide *must* be negligible; however, the scarce observations of its abundance in planetary nebulae seem to contradict this idea. The observed Be and B evolution as primaries suggests that the source composition of cosmic rays has remained ~constant since the early days of the Galaxy, a suggestion with far reaching implications for the origin of cosmic rays; however, the main idea proposed to account for that constancy, namely that superbubbles are at the source of cosmic rays, encounters some serious difficulties. The best explanation for the mismatch between primordial Li and the observed "Spite-plateau" in halo stars appears to be depletion of Li in stellar envelopes, by some yet poorly understood mechanism. But this explanation impacts on the level of the recently discovered early "⁶Li plateau", which (if confirmed), seriously challenges current ideas of cosmic ray nucleosynthesis.

Keywords: Light elements, chemical evolution, early Galaxy, metal-poor stars, cosmic rays

1. Introduction

In their monumental study on "Synthesis of the Elements in Stars", Burbidge et al. (1957, B²FH) recognized the difficulty of finding a nuclear process able to synthesize the light nuclides D, ⁶Li and ⁷Li, ⁹Be, ¹⁰B and ¹¹B. Indeed, these nuclides are so fragile (as revealed by their binding energies in Fig. 1) that they are consummed in stellar interiors, once hydrogen-rich material is brought to temperatures higher than 0.6 MK for D, 2 MK for ⁶Li, 2.5 MK for ⁷Li, 3.5 MK for ⁹Be and 5 MK for the boron isotopes¹.

 B^2FH argued that the "x-process" (as they called the unknown nucleosynthetic mechanism) should occur in low-density, low-temperature environments. They discussed stellar atmospheres (of active, magnetized stars) and gaseous nebulae (traversed by energetic particles) as possible sites, and they concluded that, most probably, D originates from a different process than the Li, Be and B (hereafter LiBeB) isotopes.

(c) 2018 Springer Science + Business Media. Printed in the USA.

¹ In such temperatures, and for densities comparable to those encountered in the bottom of the outer convective zones of low mass stars, like the Sun, the lifetimes of light nuclides against proton captures are smaller than a few Gyr.

N. Prantzos

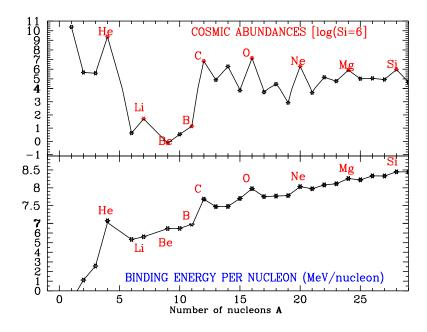


Figure 1. Top: Cosmic abundances of the light nuclides, from H to Si, in the log(Si)=6 scale. Symbols indicate major isotopes of a given element; alpha-nuclides (C-12, O-16, etc.) dominate always their neighbors, up to Ca-40. *Bottom:* Binding energies of the light nuclides (note the change in the vertical scale at 7 MeV/nucleon). D, ³He, and LiBeB isotopes are more fragile than neighboring nuclei; that fragility is clearly reflected in the cosmic abundance curve.

The synthesis of the He isotopes (³He and ⁴He) drew very little attention in B²FH, where it was flatly attributed to stellar H-burning with no further comments. This (most suprising) neglect of B²FH was corrected in Hoyle and Tayler (1964), who demonstrated that H-burning stars of the Milky Way (MW), releasing an energy of $\varepsilon(H \rightarrow^4 He)=6 \ 10^{18} \ \text{erg g}^{-1}$, having a total mass $M_{MW}=10^{11} \ \text{M}_{\odot}$ and shining collectively with a luminosity $L_{MW}=6 \ 10^{43} \ \text{erg s}^{-1}$ for $T=10^{10} \ \text{yr}$, could produce a mass fraction of ⁴He of only a few per cent; this is about 10 times less than the observed abundance of ⁴He (mass fraction X(⁴He)~0.25), which requires then another nucleosynthesis site, like the hot early universe (or, in Hoyle's views, high temperature explosions of extremely massive pre-galactic stars).

After the discovery of the cosmic microwave background (CMB) by Penzias and Wilson (1965), which strongly supported the Big Bang model for the origin of the Universe, calculations of primordial nucleosynthesis by Peebles (1966) and Wagoner et al. (1967) showed that D, ³He and ⁴He could be produced in large amounts (i.e. comparable to their present-day measured values) in the hot early Universe. Moreover, the latter work showed that significant amounts of ⁷Li could also be generated in that rapidly cooling environment.

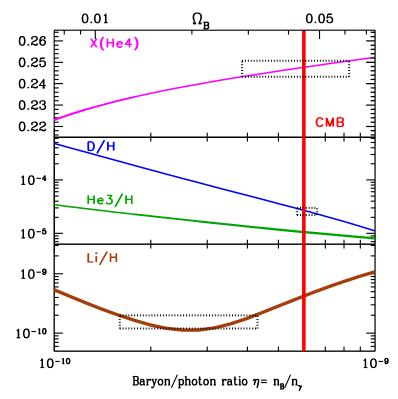


Figure 2. Results of standard Big Bang nucleosynthesis (SBBN) calculations vs. cosmic baryon/photon ratio η (*bottom horizontal axis*) or cosmic baryon density (in units of the critical density, *top horizontal axis*). A Hubble constant of H₀=70 km/s/Mpc is assumed. The width of the curves reflects 1- σ statistical uncertainties in the 12 main nuclear reaction rates of SBBN, still important in the case of ⁷Li. Abundances are by number, except for ⁴He, for which the mass fraction is given. The *vertical line* across all panels corresponds to the baryonic density determined by analysis of the Cosmic Microwave Background anisotropies, detected by WMAP. *Boxes* indicate observed, or observationally inferred, primordial abundances of the light nuclides (see text). The agreement with WMAP is extremely good in the case of D and poor in the case of ⁷Li (a factor of 2-3), while determination of primordial ⁴He suffers from considerable systematic uncertainties.

In the early 1970ies, the pre-solar abundances of D and ³He were accurately established (Black 1971, Geiss and Reeves 1972) and it was convincingly argued that D could be produced in no realistic astrophysical site other than the hot early Universe (Reeves et al. 1973, Epstein 1976). Since D can only be destroyed by astration after the Big Bang, it can then be used as a "baryometer" (Reeeves et al. 1973), revealing that the cosmic baryonic density is smaller than the critical value (e.g. Gott et al. 1974), i.e. that baryons cannot "close" the Universe. The precise value of the baryonic density was pinpointed only 30 years later, from converging measurements of the CMB anisotropies by the WMAP satellite and observations of (presumably primordial) D abundances in remote gas clouds (Fig. 2 and texts

by Tytler, Geiss, Reeves in this volume). However, the exact amount of D astration during galactic evolution remains unknown at present, due to uncertainties on its present-day local ISM value (see Sec. 2.1 and text by Linsky in this volume).

The case of ³He turned out to be much more complex than the one of D, since ³He can be produced not only in the Big Bang, but also in stars (from burning of primordial D: $D + p \longrightarrow D$ and from the p - p chains), whereas it may also be destroyed in stellar zones hotter than 10⁷ K. In the first comprehensive Galactic chemical evolution model ever made (Truran and Cameron 1971), it was shown that, *if* standard stellar nucleosynthesis prescriptions are adopted for ³He (e.g. from models by Iben 1967), then that nuclide is largely overproduced during galactic evolution. Thirty six years later, the issue is not satisfactorily settled, despite theoretical and observational developments (see Sec. 2.2 and text by Bania in this volume).

The suggestion of B²FH that substantial production of light nuclides can occur on the surfaces of active stars, further elaborated in Fowler et al. (1962), was refuted by Ryter et al. (1970) on the grounds of energetics arguments: the total amount of available (gravitational) energy, mostly in the active T Tauri phase of stellar youth, is insufficient for that. Noting that the LiBeB/CNO ratio in galactic cosmic rays (GCR) is $\sim 10^4$ times higher than in the ISM, Reeves et al. (1970) proposed that LiBeB isotopes are produced by spallation reactions on CNO nuclei, occuring during the propagation of GCR in the interstelar medium (ISM) of the Galaxy. The process was definitely modeled by Meneguzzi et al. (1971, MAR), who found that the pre-solar abundances of ⁶Li, ⁹Be and ¹⁰B, $\sim 20\%$ of ⁷Li and $\sim 60\%$ of ¹¹B can be produced that way, after 10 Gyr of galactic evolution. The majority of ⁷Li should originate in another (presumably stellar) site, unidentified as yet. AGB stars, where the Cameron-Fowler (1971) process may operate, appear as an attractive possibility (supported by observations of Li-rich evolved stars), but explosive H-burning in novae remains an interesting alternative.

The major development of the 80ies was the discovery (Spite and Spite 1982) that the Li abundance in metal-poor halo stars remains constant, at about 0.05 of its pre-solar value (the "Spite plateau"). This behaviour, shared by no other metal, suggests that early Li is primordial and gives further support to the theory of the Big Bang. However, the cosmic baryonic density inferred from WMAP measurements of CMB corresponds to a Li abundance 2-3 times higher than the Spite plateau (Fig. 2) and makes the statement "the Li plateau is primordial" sound rather strange. After a flurry of possible explanations, it appears now that the fault lies within the stars themselves (see Sec. 4.1 and text by Gratton, this volume), able to transform the primordial plateau into another, lower lying, one.

Two major developments were made in the field in the 90ies. First, it was realized that the two LiBeB isotopes underproduced in the standard GCR scenario of MAR (¹¹B and - to a smaller extent - ⁷Li), can also be produced by neutrinoinduced nucleosynthesis during core-collapse supernova explosions (Woosley et

Nuclide	SBBN+WMAP -13.7 Gyr	Observed earliest –(10-13) Gyr	Pre-solar –4.6 Gyr	Local ISM Today
D/H (10 ⁻⁵)	2.56±0.18 (1)	2.6±0.4 (1)	2.±0.35 (2)	2.3±0.24 (3) 0.98±0.19 (4)
3 He/H (10 ⁻⁵)	1.04±0.04 (1)		1.6±0.06 (2)	2.4±0.7 5) 1.7±0.7 (6)
4 He (Y _P)	0.2482±0.0007 (1)	0.2472±0.0035 (1)	0.274 (7)	
⁷ Li/H (10 ⁻¹⁰)	4.44±0.57 (1)	1.1-2. (8)	22.8 (7)	
⁶ Li/H (10 ⁻¹⁰)	0.0001 (9)	0.08 (10)	1.73 (7)	

Table I. Abundances of primordial nuclides (from references in parenthesis)

(1): Steigman (2006) and references therein (note the discussion on $Y_{P,OBS}$); (2): Geiss and Gloeckler (2002); (3): Linsky et al. (2006); (4): Hebrard et al. (2005); (5): Gloeckler and Geiss (1996); (6): Salerno et al. (2003); (7): Lodders (2003) ; (8): Gratton (this volume) ;(9): Serpico et al. (2004); (10): Asplund et al. (2006)

al. 1990); however, various uncertainties (neutrino spectra, structure of progenitor star, explosion mechanism etc.) make yield predictions for those nuclides unreliable by rather large factors. Secondly, observations of Be and B in metal-poor stars (Ryan et al. 1992, Duncan et al. 1992) showed that those elements behave as *primaries*, i.e. the Be/Fe and B/Fe ratios remain constant with metallicity. A secondary behaviour was a priori expected (since the yields of those nuclides, being proportional to spallated CNO, should increase with time/metallicity), and this expectation is not modified even by invoking extreme features for the GCR propagation in the early Galaxy (Prantzos et al. 1993a). The B data may be fixed by its neutrino production in supernovae, but for Be one has to assume that the CNO content of cosmic rays does not increase with time/metallicity (Duncan et al. 1992, Prantzos et al. 1993b). That bold conjecture is, in fact, the only possibility, as shown by Ramaty et al. (1997) on the grounds of energetics: if the CNO content of GCR were lower in the past, much more energy in GCR would be required to compensate for that and to keep the Be/Fe ratio constant; but the required energy is much larger than available from supernovae explosions, which are the main energy source of GCR (Sec. 3.1 and Fig. 7a). The implications of that discovery for the (still debated) origin of GCR are not clear yet (see Sec. 3.2 and text by Binns, this volume).

N. Prantzos

A new twist to the LiBeB saga came in the 2000s, with the discovery of ⁶Li in metal-poor halo stars (Asplund et al. 2006), after several unconvincing attempts in the 90ies. Be was expected to behave as secondary and found to behave as primary. ⁶Li was expected to behave as primary (since it is mostly produced by metallicity independent $\alpha + \alpha$ reactions in the early Galaxy, as argued by Steigman and Walker 1992) and found to display a "plateau", at a level ~20 times lower than the Spite plateau of Li. The ⁶Li plateau lies above the well-constrained contribution of standard GCR, calling for other explanations for its origin (Sec. 4.2 and Fig. 9).

In the following sections I discuss each one of the light nuclides (except for ⁴He), insisting on recent developments and current issues.²

2. Deuterium and Helium-3

The lives of D and ³He are intimately, but not totally, coupled: they are both produced in the Big Bang and D is rapidly turned into ³He inside stars. In the 80ies, a lot of effort was devoted to find how much of this ³He survived and was reejected in the ISM (e.g. Dearborn et al. 1986), in order to use the sum of $D + {}^{3}He$ to constrain the baryonic density from SBBN (e.g. Yang et al. 1984, Walker et al. 1991). However, such attempts were futile, due to the (well known at the time) fact that stars can produce their own ³He (i.e. independently of any initial D), but also they can destroy D *and* ³He (i.e. without producing any ³He). In other terms, it is not *a priori* known whether the sum of D+³He (used in such studies) has to stay constant, to decrease or to increase during galactic evolution. The evolution of the two nuclides should then be considered independently.

2.1. DEUTERIUM

Modelling the Galactic chemical evolution (GCE) of deuterium is a most straightforward enterprise, since this fragile isotope is 100% destroyed in stars of all masses and has no known source of substantial production other than BBN. If the boundary conditions of its evolution (namely the primordial abundance resulting from BBN and the present day one) were precisely known, the degree of astration, which depends on the adopted stellar initial mass function (IMF) and star formation rate, should be severely constrained.

The difficulty to determine the primordial D abundance in the 90ies pushed researchers to turn the problem upside down and try to determine that abundance through reasonable models of local GCE (assuming that the present day abundance is precisely known). Those efforts concluded that reasonable GCE models, reproducing the major observational constraints in the solar neihborhood, result only in moderate D depletion, by less than a factor of two (Prantzos 1996, Dearborn et al. 1996, Prantzos and Silk 1998, Tosi et al. 1998, Chiappini et al. 2002).

² For comprehensive reviews see: Reeves (1994), Prantzos et al. (1998) and Steigman (2006).

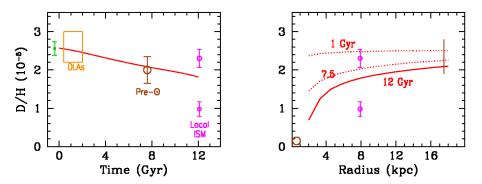


Figure 3. Left: Evolution of deuterium in the solar neighborhood, as a function of time. The adopted model satisfies all major local observational constraints, but is not unique (i.e. other satisfactory solutions may be found, where D is is slightly more destroyed, e.g. with a different IMF). Data are from Table 1. *Right:* Evolution of the deuterium abundance profile in the Milky Way disk; curves correspond to 1 Gyr, 7.5 Gyr (Sun's birth) and 12 Gyr (today), from top to bottom; the latter is to be compared to data for the present-day ISM. Data are from Table 1 for local values (at a radius of 8 kpc), from Rogers et al. (2005) at 16 kc and from Lubowich et al. (2000) in the inner Galaxy.

The primordial abundance of D is now well determined (Table 1), since observations of D in high redshift gas clouds agree with abundances derived from observations of the Cosmic Microwave Background combined to SBBN calculations; it points to a small D depletion up to solar system formation 4.5 Gyr ago (Fig. 3a). However, the present day abundance of D in the local ISM is now under debate. Indeed, UV measurements of the FUSE satellite along various lines of sight suggest substantial differences (a factor of two to three) in D abundance between the Local Bubble and beyond it (see Table 1 and Fig. 3a). Until the origin of that discrepancy is found (see Hebrard et al. 2005 and Linsky, this volume), the local GCE of D in the past few Gyr will remain poorly understood: naively, one may expect that a high value would imply strong late infall of primordial composition, while a low value would imply strong late astration (e.g. Geiss et al. 2002, Romano et al. 2006). In any case, corresponding models should also satisfy all other local observables, like the overall metallicity evolution and the G-dwarf metallicity distribution, which is not an easy task. It should be noted that the FUSE data may also be interpreted as suggesting an inhomogeneous composition for the local ISM, on scales of \sim 500 pc (for D, but also O and N, see e.g. Knauth et al. 2006), which does not seem to be the case for other elements (Cartledge et al. 2006).

The evolution of D in the Galactic disk was considered originally with analytical models by Ostriker and Tinsley (1975), who found that D should be largely depleted in the inner disk. Using numerical models (satisfying all the major observational constraints for the disk) Prantzos (1996) confirmed that finding (Fig 3b) and showed that the D/O profile of the disk offers a most sensitive test of its past history; unfortunately, such a profile has not been established in realiable way yet.

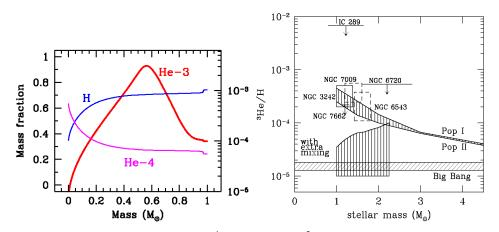


Figure 4. Left: Abundance profiles of H, ⁴He (left axis) and ³He (right axis) in the present-day Sun, as a function of the mass coordinate; when low mass stars become red giants, the convective envelope reaches regions of enhanced ³He abundance and brings it to the surface. *Right:* Abundance of ³He in planetary nebulae (from Galli 2005). *Upper shaded aerea* indicates predictions of standard models, in agreement with observations (*within rectangles*); such high abundances lead to overproduction of ³He during galactic evolution (upper curves in Fig. 5). *Lower shaded aerea* indicates required level of production in order to avoid overproduction of ³He during galactic evolution (lower curves in Fig. 5); such a reduced yield may result from extra-mixing in red giants, also required on other observational grounds (Charbonnel 1995). It should affect 90-95% of all stars below 2 M_☉, while current observations of ³He in such stars would concern then the remaining 5-10%.

2.2. ³HE

Since the pioneering work of Iben (1967) stars are known to produce substantial amounts of ³He, through the action of p-p chains on the main sequence (see Fig. 4a). The net ³He yield varies steeply with mass (roughly $\propto M^{-2}$), since the p-p chains are less effective in more massive stars. In standard stellar models, 1-2 M_{\odot} stars are the most prolific producers.

Combining those yields with simple GCE models, Truran and Cameron (1971) and Rood et al. (1976) found that local abundances of ³He are largely overproduced. Indeed, the current ISM abundance of ³He/H \sim 1.-2 10⁻⁵ is not very different from the pre-solar value (see Table 1 and Bania, this volume). In other terms, observations show that ³He abundance remained \sim constant through the ages, while standard stellar models combined to GCE models (e.g. Prantzos 1996, Dearborn et al. 1996, Galli et al. 1997, Romano et al. 2003) point to a large increase (Fig. 5, upper curves).

A possible solution to the problem was suggested by Hogan (1995) and Charbonnel (1995). It postulates destruction of ³He in the red giant phase of Low mass stars through some "extra-mixing" mechanism, which brings ³He in H-burning zones. The "bonus" is a concommitant modification of the ¹²C/¹³C isotopic ra-

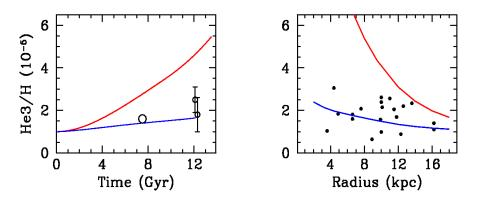


Figure 5. Evolution of the abundance of ³He in the solar neighborhood as a function of time (*left*) and present day profile of ³He/H in the Milky Way disk (*right*). In both cases, the *upper* curves are calculated with standard ³He yields from low mass stars (and clearly overproduce ³He) while the lower ones by assuming that 95% of the ³He of low mass stars is destroyed by some non-standard mechanism; this latter assumption allows to satisfy observational constraints, but is not supported by the rare observations of ³He in planetary nebulae of presumably known mass (see Fig. 4b). In the *left panel* pre-solar ³He (*large circle*) and present day values in the local ISM (*small circles*) are from Table 1. In the *right panel*, ISM values are from Bania et al. (2002).

tio in red giants, in excellent agreement with observations (Charbonnel and do Nascimento 1998).

Thus, low and intermediate mass stars should destroy in the red giant phase whatever ³He they produce on the main sequence. A possible drawback to the idea is that observations in (at least one) planetary nebulae of known mass are in full agreement with standard model predictions, i.e. with no extra-mixing (see Fig. 4b and Galli 2005). GCE requires that in >90% of the stars, ³He produced on the main sequence must be destroyed in the red giant phase, in order to avoid oveproduction (Fig. 5, lower curves). It may well be that current detections of ³He in planetary nebulae (see Bania, this volume) concern only the remaining <10% of the stars, but it is still early to draw definitive conclusions.

3. Beryllium and Boron

The recent evolution of Be and B in the solar neighborhood was considered already in Reeves and Meyer (1978). However, only in the 90ies spectroscopic observations of Be and B in metal poor halo stars of the MW became feasible, revealing an unexpected primary behaviour for those elements (Fig. 6a)³.

³ The case of boron is more complicated. As found in MAR, standard GCR (i.e standard equilibrium GCR spectra folded with well known spallation cross-sections of CNO nuclei) produce a ${}^{11}\text{B}/{}^{10}\text{B}$ ratio of 2.4, instead of the pre-solar value of 4. Thus, 40% of solar ${}^{11}\text{B}$ should originate from another source, and this might well be v-nucleosynthesis in core collapse supernovae (Woosley



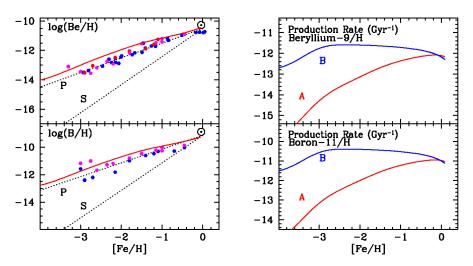


Figure 6. Left: Evolution of Be/H and B/H (*solid curves*) *assuming* that the GCR composition is independent of time (or ISM metallicity); Be and B are then produced as primaries, in agreement with observations. *Dotted curves* indicate primary (P) and secondary (S) behaviour with respect to Fe (while Be and B are produced from CNO, behaving not exactly as Fe). Note that ~40% of solar ¹¹B has to be produced by a source other than standard GCR, like e.g. v-nucleosynthesis in supernovae, which is a primary process (this is not included in the figure). *Right:* Production rates of Be and B as a function of metallicity, for GCR components A (fast protons and alphas impinging on ISM CNO) and B (fast CNOs impinging on ISM H and He). Component A (producing secondary BeB) slightly dominates today, but component B (*assumed to be metallicity independent*) largely dominated during the halo phase, i.e. at [Fe/H]<-1, producing primary BeB. Standard GCR injection spectra, energetics and confinement are assumed throughout galactic evolution in this figure.

3.1. PRIMARY BE AND B VS. ENERGETICS OF GCR

As pointed out in MAR, there are two components in the production of BeB from GCR (Fig. 6b): component A (fast protons and alphas impinging on ISM CNO) and component B (fast CNOs impinging on ISM H and He). Component A has, in principle, a production rate proportional to the steadily increasing CNO abundances of the ISM and produces secondary BeB. To boost the BeB production of component A at low metallicities, one may assume either that GCR (part of which is "leaking" out of the Galactic disk today) were much better confined in the early Galaxy (Prantzos et al. 1993a) or that their total energy content was much larger than today; in both cases, the number of induced reactions with ISM CNO (per unit H atom) is increased with respect to its current value. The former option was shown to be inefficient (although improving the situation, it cannot produce a linear BeB vs Fe relation, as found in Prantzos et al. 1993a) where the latter was shown to be unrealistic by Ramaty et al. (1997): already a large fraction (10-20%) of the kinetic

10

et al. 1990, Olive et al. 1994); this produces primary B and could explain the observed linearity of B vs Fe (but not the one of Be).

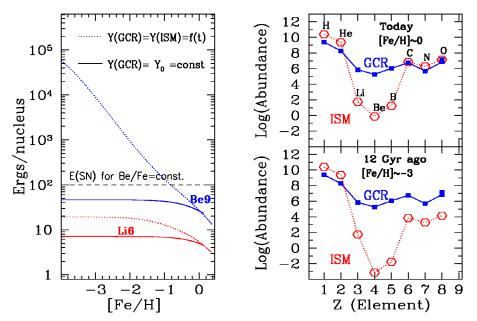


Figure 7. Left: Energy requirements (energy in accelerated particles per light nucleus produced) for the production of ⁹Be (*upper curves*) and ⁶Li (*lower curves*) through the interaction of GCR with the ISM, as a function of the ISM metallicity. ⁶Li is mostly produced by $\alpha + \alpha$ reactions and the energetics is quasi-independent of metallicity. This also happens in the case of ⁹Be, *if* it is assumed that the GCR composition is independent of time (*solid curves*); if the GCR composition scales with the one of the ISM (*dotted curves*), then extremely large energies are required for the production of ⁹Be below [Fe/H]~-1. Such energies are larger than available from a typical SN, as indicated by the *horizontal dashed line*; it is assumed here that SN turn 20% of their kinetic energy E_{KIN} =1.5 10⁵¹ erg into GCR, produce 0.1 M_☉ of Fe and induce the production of 10⁻⁷ M_☉ of Be, as to keep the Be/Fe ratio always constant (in agreement with observations). A time (or metallicity) dependent GCR composition should then be excluded. *Right:* Composition of GCR (*solid curves, filled symbols*) and ISM (*dotted curves, open symbols*), today (*upper panel*, observed) and in the early Galaxy (*lower panel*, inferred); GCR *had to be much more metallic than the ambient ISM* in those early days, to account for the observed primary behaviour of Be.

energy of SN goes into acceleration of GCR, and it is simply impossible to increase that fraction by a factor of, say, 100-1000 (as to compensate for the 100-1000 times lower CNO content of the ISM in the early Galaxy). This "energetics barrier" to the early production of Be is illustrated in Fig. 7a.

This leaves component B (presently sub-dominant) as the only option, at least for Be, which has no other known source. As suggested in Duncan et al. (1992) one has to assume that the CNO content of GCR remained \sim constant since the earliest days of the Galaxy. This bold assumption is tightly related to the, yet unsettled, question of the GCR source composition (see Meyer et al. 1997 and references therein).

3.2. ON THE GCR SOURCE COMPOSITION

A ~constant abundance of C and O in GCR can naturally be understood if SN accelerate their own ejecta. However, the absence of unstable ⁵⁹Ni (decaying through e^- -capture within 10⁵ yr) from observed GCR suggests that acceleration occurs >10⁵ yr after the explosion (Wiedenbeck et al. 1999), when SN ejecta are presumably diluted in the ISM. Obviously then, SN do not accelerate their own ejecta. However, they can certainly accelerate the ejecta of their neigbours. Higdon et al. (1998) suggested that this happens in *superbubbles* (SB), enriched by the ejecta of many SN as to have a large and ~constant metallicity. Since then, this became *by default*, the "standard" scenario for the production of primary Be and B by GCR, invoked in almost every work on that topic.

However, the SB scenario suffers from several problems. First, core collapse SN are observationally associated to HII regions (van Dyk et al. 1996) and it is well known that the metallicity of HII regions reflects the one of the *ambient ISM* (i.e. it can be very low, as in IZw18) rather than the one of SN. Secondly, the scenario requires that SB in the early Galaxy retain most of their metals, to the point of being much more metallic than the ambient ISM (say, by factor of \sim 1000, see Fig. 7b). But this goes against current wisdom: indeed, observations and hydrodynamical simulations suggest that small galactic units (such as those that merged to form the Galactic halo in the framework of the hierarchical merging scenario) are metal poor, possibly because their weak gravity cannot retain the hot, metal-rich ejecta of supernovae. It is hard to understand then why SB in the galactic sub-units forming the early Galaxy would be so much more metal-rich than their environment (and, on top of that, with *always the same* quasi-solar metallicity).

Finally, Higdon et al. (1998) evaluated the time interval Δt between SN explosions in a SB to a comfortable $\Delta t \sim 3 \ 10^5$ yr, leaving enough time to ⁵⁹Ni to decay before the next SN explosion and subsequent acceleration. However, SB are constantly powered not only by SN but also by the strong *winds of massive stars* (with integrated energy and acceleration efficiency similar to the SN one, e.g. Parizot et al. 2004), which should continuously accelerate ⁵⁹Ni, as soon as it is ejected from SN explosions.⁵⁹Ni should then be observed in GCR, which is not the case (Prantzos 2005). Thus, SB suffer exactly from the same problem that plagued SN as accelerators of their own, metal rich, ejecta. Note that a loophole in the latter argument is suggested by Binns (this volume): only the most massive stars (>30 M_☉) display strong winds; such stars live for less than 6 Myr, i.e. less than the first 1/4 of the SB lifetime, implying that the largest fraction of GCR (*if* accelerated in SB) should be free of ⁵⁹Ni, in agreement with observations. It remains to be seen whether the argument holds quantitatively, but even in that case the first two objections against the SB idea still hold.

The problem of the source and acceleration site of GCR, so crucial for the observed linearity of Be and B vs Fe (but also for our understanding of GCR in

12

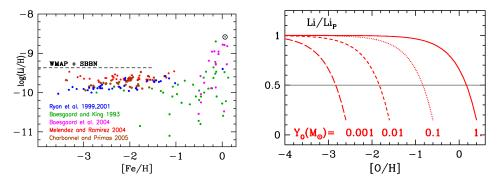


Figure 8. Left: Observations of Li in halo and disk stars of the Milky Way. The primordial Li value, obtained from the baryonic density of WMAP and calculations of SBBN, is indicated by a horizontal dashed line. The observed Li plateau at low metallicities depends sensitively on assumed stellar temperature, and differs from the WMAP value by factors 2-3. *Right:* Illustration of the problem encountered by the idea that the discrepancy is due to astration of Li by a Pop. III composed of exclusively massive stars, in the 10-40 M_{\odot} range (Piau et al. 2006): such stars necessarily eject metals, either through their winds (e.g. Nitrogen, in case of rotating stars) or through the final supernova explosion (e.g. Oxygen). Mixing the ejecta with various proportions of primordial material would result in Li depletion (by a factor of ~2 in case of a 50-50 mixture), but the resulting metallicity would be much higher than the one of halo stars, unless abnormally low oxygen yields were assumed (i.e. the curve in Fig. 8b parametrized with a yield Y_O =0.001 M_{\odot}, see text).

general) has not found a satisfactory explanation yet (at least to the opinion of the author of this paper).

4. The Li isotopes

The isotope ⁷Li holds a unique position among the ~315 naturally occuring nuclides, since it is produced by more than two nucleosynthesis sites: the hot early Universe, galactic cosmic rays (not only by p + CNO but also by $\alpha + \alpha$ reactions), AGB stars, novae, and v-nucleosynthesis in core collapse SN. The contribution of the first two processes is relatively well known, while the remaining ones are hard to quantify at present (see e.g. Romano et al. 2003, Travaglio et al. 2001, for such attempts).

4.1. FROM PRIMORDIAL ⁷LI TO THE "'SPITE PLATEAU""

The Li abundance of the "Spite plateau" (Li/H \sim 1.-2 10⁻¹⁰ \sim const. for halo stars, down to the lowest metallicities) is a factor of 2-3 lower than the WMAP+SBBN value (Table 1 and Fig. 8a). Barring systematic errors (see Gratton, this volume), the conclusion is that primordial Li has been depleted, either (a) *before* getting into the stars it is observed today, or (b) *during* the lifetime of those stars. Two "depletion agents" have been proposed in the former case: decaying supersymmetric particles (Jedamzik 2004) and astration in a first generation of exclusively

massive (mass range $m_*=10-40 \text{ M}_{\odot}$) Pop. III stars (Piau et al. 2006). The latter idea, however, suffers from a serious flaw, since in that case the metallicity of the ISM (out of which the next stellar generation would form with depleted Li) would rise to levels much higher than those observed in EMP stars. This can be seen as follows (Prantzos 2006b):

Assuming that the current halo stellar mass $(M_H=2\ 10^9\ M_{\odot})$ was initially in the form of gas, a fraction f of which was astrated through massive stars, the resulting Li mass fraction is $X_{Li}=(1-f)X_{Li,P}$ where $X_{Li,P}$ is the primordial Li abundance (assuming a return fraction $R \sim 1$ for the astrating and metal producing stars). Similarly, the resulting oxygen abundance would be $X_O=m_O/M_H$, where the mass of oxygen $m_O = N_{SN} Y_O$ is produced by a number of supernovae $N_{SN} = fM_H/m_*$, each one with a typical oxygen yield of Y_O (in M_{\odot} , to be discussed below). Then:

$$\frac{X_{Li}}{X_{Li,P}} = 1 - 0.28 \frac{(X_O/0.007)(m_*/40M_{\odot})}{Y_O}$$

That relation appears in Fig. 8 (right panel) as a function of $\log(X_O/X_{O,\odot})$, with adopted solar abundance $X_{O,\odot}$ =0.007. The four curves correspond to different assumptions about the typical oxygen yield of a massive star of Z=0, ranging from 0.001 to 1 M_☉; only the first of those yields leads to large Li astration at low metallicities, but (as discussed in Prantzos 2006b), stellar models produce generically more than 1 M_☉ of oxygen per massive star. Another way to eject astrated material by Z~0 massive stars is through stellar winds, which require rapidly rotating stars (radiative pressure being inneficient at low metallicities); but rotating massive stars produce large amounts of nitrogen (which may in fact help explaining the observed primary-like N in EMP stars, e.g. Meynet et al. 2006), thus the problem of metal overproduction is not avoided in that case either. Astration in massive Pop. III stars cannot solve the Li discrepancy between the Spite plateau and WMAP+SBBN ⁴: even a small Li depletion should be accompanied by excessive metal enhancement.

Several mechanisms were proposed over the years to account for case (b) above, i.e. depletion *during* the stellar evolution within the stellar envelope: rotational mixing, gravity waves, microscopic diffusion etc. (e.g. Charbonnel and Primas and references therein). The main difficulty is to obtain a uniform Li depletion of ~ 0.3 dex over the whole metallicity range of the plateau, with negligible dispersion. Richard et al. (2005) proposed a model with a few ingredients (microscopic diffusion coupled to levitation due to radiation pressure, and moderated by turbulent diffusion at the base of the convective envelope) which reproduces satisfactorily that feature. Such models are supported by recent spectroscopic observations of stars in the metal-poor globular cluster NGC6397, revealing trends of atmospheric abundance with evolutionary stage for various elements (Korn et al. 2006).

 $^{^4\,}$ At least, not the 10-40 M_\odot stars suggested in Piau et al. 2006 (provided that current nucleosynthesis models for such stars are correct); 100 M_\odot stars collapsing to black holes would be better candidates (provided they eject a substantial fraction of their astrated envelope only, but not of their metal-rich core).

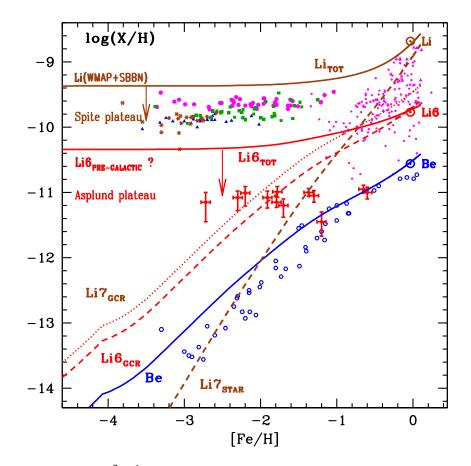


Figure 9. Evolution of ⁷Li, ⁶Li and Be: observations vs. (a possible) theoretical picture. Observations are for total Li (*upper set of filled symbols*, the "Spite plateau"), ⁶Li (*points with error bars* in the middle of the diagram, the "Asplund plateau" - to be confirmed) and Be (*lower set of open symbols*). The Spite plateau lies below the primordial value inferred from WMAP (*early part of upper solid curve*), most probably due to depletion of Li inside the stellar envelopes by ~0.3 dex (*vertical arrow*). The more fragile ⁶Li should then suffer from even larger depletion (*vertical arrow*), its true value lying perhaps ~0.7 dex above the Asplund plateau (*solid curve labeled* Li6_{TOT}). The contribution of GCR to ⁶Li (*dashed curve labeled* Li6_{GCR}) is well constrained once the evolution of Be (*solid curve labeled* Be) is reproduced; it can explain pre-solar ⁶Li (as already found in MAR), but it is clearly insufficient to explain the "Asplund plateau" and even less so the "undepleted" ⁶Li plateau. The GCR component of ⁷Li (*dotted curve labeled* Li7_{GCR}) is also well defined and contributes marginally to total Li. Finally, the stellar (AGB or nova) ⁷Li component (*dotted curve labeled* Li7_{TOT}+Li6_{TOT} and Li7_{TOT}=Li7_{BBN}+Li7_{GCR}+Li7_{STAR}.)

N. Prantzos

4.2. EARLY ⁶LI: PRIMORDIAL, PRE-GALACTIC OR SIMPLY STELLAR ?

The surprising detection of a ⁶Li "plateau" in metal-poor stars of the Galaxy (Asplund et al. 2006) challenges our uderstanding of the origin of light nuclides. The value of the "Asplund plateau", ⁶Li/H \sim 10⁻¹¹, is ~10 times higher than the one contributed from standard GCR (accounting for the observed evolution of Be) at [Fe/H]=-3 (see Fig. 9), and ~1000 times larger than resulting from SBBN in the early Universe. The discrepancy is even more serious if Li isotopes are depleted in stellar atmospheres (see Sec. 4.1), since ⁶Li is more fragile than ⁷Li; its true abundance could be then (considerably) higher than 10⁻¹¹.

Several ideas have been put forward to explain the production of a high early abundance of ${}^{6}Li$:

- (a) primordial, in non-standard Big Bang nucleosynthesis involving the decay/annihilation of massive particle (Jedamzik 2004). The bonus of that idea is that such particles could also destroy part of the primordial ⁷Li (releasing the tension between WMAP+SBBN and observations) but this is less appealing now, since observations favour stellar depletion (Sec. 4.1).

- (b) pre-galactic, by fusion of α -particles; these could be accelerated by the energy released i) during structure formation (Suzuki and Inoue 2002) or ii) from accretion onto super-massive black holes or (iii) from an early generation of Pop. III masive stars (Reeves 2005 and this volume). A critique of those ideas, based on a careful evaluation of the energetics of ⁶Li production from energetic particles (see Fig. 7a) is made in Prantzos (2006a); the first two appear much less promising than the last one.

- (c) stellar, by *in situ* reactions of energetic particles (mostly ${}^{3}\text{He}+{}^{4}\text{He}$ and assuming an enhanced ${}^{3}\text{He}$ abundance) in the atmosphere of the stars during the 10 Gyr of their evolution (Tatischeff and Thibaud 2006). The stars are required to be very active in accelerating particles ($\sim 10^{6}$ times the activity of the present-day Sun in their early main sequence), that activity being atributed to their rapid rotation. The values of the "Asplund plateau" can then be reproduced in some extreme cases.

The early ${}^{6}Li$ plateau is the latest (but probably not the last) twist in the saga of the light nuclides. More data and a thorough understanding of the stellar properties are required before concluding whether the answer to the puzzle lies among (a), (b) or (c) above, or it is something completely different.

5. Summary

The *x*-process turned out to be the most complex of all the nucleosynthetic processes envisioned in B²FH. Despite 50 years of progress in theory and observation, it is still unknown where most of ³He and ⁷Li and a large fraction of ¹¹B come from. The origin of early ⁶Li remains equally mysterious, while the degree of astration of D in the solar neighborhood is poorly known. This is certainly good news: we shall have exciting things to discuss for Johannes' 90ieth anniversary!

16

Acknowledgements I am grateful to the organizers for their kind invitation and for giving me the opportunity to participate in such an interesting meeting, celebrating the contributions of Johannes Geiss to our understanding of the origin of the light nuclides. *Bon anniversaire* Johannes !

References

- Asplund, M., Lambert, D., Nissen, P., Primas, F.; Smith, V.: 2006, ApJ 644, 229–259.
- Bania, T., Rood, R., Balser, D.: 2002, Nature 415, 54-57.
- Binns, W. R., Wiedenbeck, M. E., Arnould, M. et al.: 2005, ApJ 634, 351–364.
- Black, D. C.: 1971, Nature, 234, 148
- Burbidge, M., Burbidge, G., Fowler, W., Hoyle, F.: 1957, Rev. Mod. Phys. 29, 547-650.
- Cameron, A. W. G., Fowler, W.: 1971, ApJ 164, 111-114.
- Cartledge, S., Lauroesch, J., Meyer, D., Sofia, U.: 2006, ApJ 641, 327-346.
- Charbonnel, C.: 1995, ApJ 453, L41-L44.
- Charbonnel, C., Do Nascimento, J.: 1998, A&A 336, 915-919.
- Charbonnel, C., Primas, F.: 2005, A&A 442, 961–992.
- Chiappini, C., Renda, A., Matteucci, F.: 2002, A&A 395, 789-801.
- Dearborn, D., Schramm, D., Steigman, G.: 1986, ApJ 302, 35-38.
- Dearborn, D., Steigman, G., Tosi, M.: 1996, ApJ 465, 887-898.
- Duncan, D., Lambert, D., Lemke, M.: 1992, ApJ 401, 584-595.
- Epstein, R.: 1976, Nature 263, 198-202
- Fowler, W., Greenstein, J., Hoyle, F.: 1962, PASP 73, 326-326.
- Galli, D.: 2005, *Chemical abundances and mixing*, Eds. S. Randich and L. Pasquini (Spriner), pp. 343–348
- Galli, D., Stanghellini, L., Tosi, M., Palla, F.: 1997, ApJ 477, 218–218.
- Geiss, J., Reeves, H.,: 1972, A&A 18, 126.
- Geiss, J., Gloeckler, G.: 2002, Sp. Sc. Rev. 106, 3-18.
- Geiss, J., Gloeckler, G., Charbonnel, C.: 2002, ApJ 578, 862-867.
- Gloeckler, G., Geiss, J.: 1996, Nature 381, 210–212.
- Gott, J. R. III, Schramm, D., Tinsley, B., Gunn, J.: 1974, ApJ 194, 543-553.
- Hebrard, G., Tripp, T., Chayer, P., et al.: 2005, ApJ 635, 1136-1150.
- Higdon, J., Lingenfelter, R., Ramaty, R.: 1998, ApJ 509, L33-L36.
- Hogan, G.: 1995, ApJ 441, L17-L20.
- Hoyle, F., Tayler, R.: 1964, Nature 203, 1108-1110.
- Iben, I. Jr.: 1967, ApJ 147, 624-649.
- Jedamzik, K.: 2004, Phys Rev D 70, 063524
- Knauth, D. Meyer, D., Lauroesch, J.: 2006 ApJ 647, L115-L118.
- Korn, A., Grundahl, F., Richard, O., et al.: 2006, Nature 442, 657-659.
- Linsky, J., Draine, B., Moos, H., et al. : 2006, ApJ 647, 1106-1124.
- Lodders, K.: 2003, ApJ 591, 1220-1247.
- Lubowich, D., Pasachoff, J., Balonek, T., et al.: 2000, Nature 405, 1025-1027.
- Melendez, J., Ramirez, I.: 2004, ApJ 615, L33-L36.
- Meneguzzi, M., Audouze, J., Reeves. H.: 1971, A&A 15, 337-356.
- Meyer, J. P., Elisson, D., Drury, L.: 1997, ApJ 487, 182-196.
- Meynet, G., Ekström, S., Maeder, A.: 2006, A&A 447, 623-639.
- Olive, K., Prantzos, N., Vangioni-Flam, E.: 1994, ApJ 424, 666-670.
- Ostriker, J., Tinsley, B.: 1975, ApJ 201, L51-54
- Parizot, E., Marcowith, A., van der Swaluw, E., et al.: 2004, A&A 424, 747-760.

- Peebles, P., J. E.: 1966, ApJ 146, 542–552.
- Penzias, A., Wilson, R.: 1965, ApJ 142, 419-421.
- Piau, L., Beers, T., Balsara, D., et al.: 2006, ApJ 653, 300-315.
- Prantzos, N.: 1996, A&A 310, 106–114.
- Prantzos, N.: 2005, Chemical abundances and mixing, Eds. S. Randich and L. Pasquini (Springer), pp. 351–357
- Prantzos, N.: 2006a, A&A 448, 665-675.
- Prantzos, N.: 2006b, astro-ph//0612633
- Prantzos, N., Silk, J.: 1998, ApJ 507, 229-240.
- Prantzos, N., Casse, M., Vangioni-Flam, E.: 1993a, ApJ 403, 630-643.
- Prantzos, N., Casse, M., Vangioni-Flam, E.: 1993b, *Origin and Evolution of the Elements*, Eds. N. Prantzos et al. (Cambridge), 156-167.
- Prantzos, N., Tosi, M., von Steiger, R.: 1998, Primordial nuclides and their galactic evolution, ISSI Sp. Sc. Series (Kluwer)
- Ramaty, R., Kozlovsky, B., Lingenfelter, R., Reeves, H.: 1997, ApJ 488, 730-748.
- Reeves, H.: 1994, Rev. Mod. Phys. 66, 193-216.
- Reeves, H.: 2005, EAS Publications Series 17, p. 15-19
- Reeves, H., Meyer, J. P.: 1978, ApJ 226, 613-631.
- Reeves, H., Fowler, W., Hoyle, F.: 1970, Nature 226, 727-729.
- Reeves, H., Audouze, J., Foowler, W., Schramm, D.: 1973, ApJ 179, 909–930.
- Richard, O., Michaud, G., Richer, J.: 2005, ApJ 619, 538-548.
- Rogers, A., Duvedoir, K., Carter, J., et al.: 2005, ApJ 630, L41-L44.
- Romano, D., Tosi, M., Matteucci, F., Chiappini, C.: 2003, MNRAS 346, 295-303.
- Romano, D., Tosi, M., Chiappini, C., Matteucci, F.: 2006, MNRAS 369, 295-304.
- Rood, R., Steigman, G., Tinsley, B.: 1976, ApJ 207, L57–L60.
- Ryan, S., Norris, J., Bessell, M., Deliyannis, C.: 1992, ApJ 388, 184-189.
- Ryter, C., Reeves, H., Gradsztajn, E., Audouze, J.: 1971, A&A 8, 389-397.
- Salerno, E., Bhler, F., Bochsler, P., et al.: 2003, ApJ 585, 840-849.
- Spite, M., Spite, F.: 1982, A&A 115, 357-366.
- Serpico, P. D., Esposito, S., Iocco, F., et al.: 2004, J. Cosm. Astrop. Phys. 12, 010
- Steigman, G.: 2006, Int. J. of Mod. Phys. E 15, 1-35.
- Steigman, G., Walker, T. P.: 1992, ApJ 385, L13-L16
- Tatischeff, V., Thibaud, J.-P.: 2006, astro-ph/0610756
- Tosi, M., Steigman, G., Matteucci, F., Chiappini, C.: 1998, ApJ 498, 226-235.
- Travaglio, C., Randich, S., Galli, D., et al.: 2001, ApJ 559, 909-924.
- Truran, J., Cameron, A. G. W.: 1971, Astroph. Sp. Sc. 14, 179-222.
- van Dyk, S., Hamuy, M., Fillipenko, A.: 1996, AJ 111, 2017–2027.
- Wagoner, R., Fowler, W., Hoyle, F.: 1967, ApJ 148, 3-49.
- Walker, T. P., Steigman, G., Kang, H.-S., et al.: 1991, ApJ 376, 51-69.
- Wiedenbeck, M., Binns, W. R., Christian, E. R., et al.: 1999, ApJ 523, L61–L64.
- Woosley, S., Hartmann, D., Hoffman, R., Haxton, W.: 1990, ApJ 356, 272-301.
- Yang, J., Turner, M., Schramm, D., et al.: 1984, ApJ 281, 493-511.