Deceleration without Dark Matter

J C Jackson and Marina Dodgson[†]‡

[†]Department of Mathematics and Statistics, University of Northumbria at Newcastle, Ellison Place, Newcastle NE1 8ST, UK

Abstract.

In homogeneous isotropic cosmological models the angular size of a standard measuring rod changes with redshift z in a manner which depends upon the parameters of the model. It has been argued that as a population ultracompact (milliarcsecond) radiosources measured by very long-baseline interferometry (VLBI) do not evolve with cosmic epoch, and thus comprise a set of standard objects, at least in a statistical sense. Here we examine the angular-size/redshift relation for 256 ultra-compact sources with z in the range 0.5 to 3.8, for cosmological models with two degrees of freedom(Ω_0 and Λ_0). The canonical inflationary CDM model ($\Omega_0 = 1$, $\Lambda_0 = 0$) appears to be ruled out by the observed relationship, whereas low-density models with a cosmological constant of either sign are favoured.

Key words: cosmology - observations - theory - dark matter.

1. Introduction

With regard to our beliefs about the density of the Universe, the current situation might be de scribed as a binary one; the canonical inflationary spatially flat CDM model, with $\Omega_0 = 1$ and $\Lambda_0 = 0$, has great theoretical appeal, but little direct observational support, whereas direct observational evidence indicates a value no greater than $\Omega_0 \sim 0.2$ (that is if we include a generous estimate of the dark matter indicated by the dynamics of clusters of galaxies), which figure has no theoretical underpinning. Doubts about the viability of the canonical model have been reinforced by a resurgence of the cosmological age problem (Bolte & Hogan 1995), brought about by recent determinations of Hubble's constant using extragalactic Cepheids (Pierce et al. 1994; Freedman et al. 1994; Tanvir et al. 1995), which indicate values of H_0 in the range 70 to 80 km sec⁻¹ Mpc⁻¹. These figures have directed attention towards low-density models, in which the age problem might (just) be avoided. Similar considerations have been forced upon us by the discovery of a galaxy at redshift z = 1.55 that appears to be significantly older than the canonical universe at that redshift (Dunlop et al. 1996). These observations have also resurrected the cosmological constant as an option for serious consideration (Ostriker & Steinhardt 1995), particularly low-density flat models $(\Omega_0 + \Lambda_0 = 1)$, which

[‡] To whom correspondence should be addressed (john.jackson@unn.ac.uk)

are compatible with inflationary models of the Universe (Peebles 1984; Turner, Steigman & Krauss 1984) and have ages which are significantly longer than $1/H_0$.

Here we report a study based upon one of the classical tests of observational cosmology, which is currently undergoing a renaissance (Kellermann 1993; Gurvits 1994; Jackson & Dodgson 1996); we refer to the angular-size/redshift relation for ultracompact radio sources, with angular sizes determined by very long base-line interferometry (VLBI); our purpose is to decide which of the currently popular options (if any) is most favoured by the data, with particular reference to the age problem and the cosmological constant. Kellermann (1993) has argued that these sources should be free of the evolutionary and selection effects which have bedevilled attempts to use extended double radio sources in this context (Legg 1970; Miley 1971; Jackson 1973; Richter 1973; Masson 1980; Barthel & Miley 1988; Singal 1988; Nilsson et al. 1993; Daly 1994; Neeser et al. 1995), as they are deeply embedded in active galactic nuclei, and thus sheltered for example from the effects of an evolving extragalactic medium; as a species they are at least as old as galaxies, but as individuals they have a fleeting existence, with lifetimes of perhaps 100 years, and it is thus reasonable to suppose that a stable population is established, characterized by parameters which do not change with cosmic epoch, particularly a mean linear size which is not a function of redshift. For further details and the associated caveats the reader is referred Kellermann's paper.

Kellermann presented a sample comprising 79 sources observed at a frequency of 5 GHz, divided into seven redshift bins. His main motivation was to show that the general form of the resulting angular-size/redshift diagram is cosmologically credible, and indeed compatible with a density close to the critical value $\Omega_0 = 1$, rather than to be specific about acceptable ranges for the various cosmological parameters. Elsewhere (Jackson & Dodgson 1996) we have looked at this sample in more detail, and produced a confidence region in three-dimensional parameter space comprising Ω_0 and the cosmological constant Λ_0 , and the mean projected linear size d of the population of compact sources. Here we propose to examine a much larger sample in similar detail.

2. The Angular-Size/Redshift Relation for z > 0.5

Gurvits (1994) has presented a large VLBI compilation, based upon a 2.3 GHz survey due to Preston et al. (1985); the full sample comprises 337 sources with totally objective measures of angular size based upon fringe visibility (Thompson, Moran & Swenson 1986, p. 13), and known redshifts. Their luminosities cover a wide range (almost 8 orders of magnitude), and are strongly correlated with redshift; this spread is greatly reduced (to less than 2 orders of magnitude) if sources with z < 0.5 are ignored, and the corresponding redshift correlation is weak, so that the effects of a putative correlation between linear size and luminosity are minimised. In addition the reduced sample is morphologically homogeneous, in that it excludes radio galaxies, and comprises sources which are identified exclusively with quasars. Following Gurvits, we have thus considered a sample comprising 256 sources, the exact redshift range being 0.511 to 3.787, divided into 16 redshift bins. These are shown in Figure 1, in which each point represents the mean of $\log \theta$ for the 16 sources in each bin, and the error bars are \pm the corresponding standard deviations divided by 4. Each error bar is thus an estimate of the uncertainty in the mean, which according to our no-evolution hypothesis should be the same for each point, in reasonable accord with what we see.

As this sample was the subject of exhaustive statistical analysis in Gurvits' (1994) paper, we must stress what is new in our approach, and why we think that further analysis is justified. Gurvits considered four regression parameters, namely Ω_0 and linear size d, plus a parameter representing a possible dependence of d on radio luminosity, and finally one representing a possible dependence of d on redshift, due to intrinsic cosmological evolution or to a dependence of linear size on emitted frequency. The corresponding inverse problem (data to four-dimensional parameter space) is somewhat ill-conditioned, and these parameters were determined with rather large uncertainties. As Gurvits remarked, the addition of a fifth parameter to this set would hardly be worthwhile, and he quite explicitly excluded Λ_0 from his considerations. As this parameter is our primary interest here, we prefer to rely on Kellermann's plausibility arguments, which reduce our degrees of freedom to the three mentioned in the last paragraph of the Introduction, and allow a problem which is reasonably well-posed.

We have produced a number of one-parameter best-fitting curves, which assume that each point is taken from a normal distribution with standard deviation corresponding to the uncertainties discussed above; in each case the values of Ω_0 and Λ_0 are fixed, and χ^2 is minimised with respect to d as a free parameter. Figure 1 compares three such curves; the continuous one is the canonical CDM case, for which the optimum values are d = 5.0 pc and $\chi^2 = 26.8$; the dashed line corresponds to $\Omega_0 = 0.2$, $\Lambda_0 = -3.0$, for which the optimum values are d = 4.8 pc and $\chi^2 = 12.4$; the dash-dotted curve is the best flat model $\Omega_0 = 0.2$, $\Lambda_0 = 0.8$, d = 7.4 pc, $\chi^2 = 16.4$.

The crucial qualitative feature is the pronounced minimum angular-size at z = 1.25in the canonical CDM case (first discussed by Hoyle (1959) in the context of the steadystate cosmology), which is clearly at variance with the high-redshift end of the data set. Indeed the high-redshift points favour a curve which is asymptotically horizontal, which is a generic feature of low-density models (Jackson & Dodgson 1996) with $\Lambda_0 \leq 0$; this is why the dashed curve in Figure 1 is such a good fit, close to the 3-parameter global minimum $\chi^2 = 11.3$. To further quantify these impressions, we have given free rein to Ω_0 , Λ_0 , and d, to find global best-fitting parameters and the corresponding 95% confidence region, which is thus a volume in (Ω_0, Λ_0, d) space, $\chi^2 \leq 22.4$. Figure 2 is a view of this space from above, showing horizontal slices at the aforesaid values d = 4.8 pc and d = 7.4 pc, and an intermediate value d = 6.0 pc. With regard to best-fitting values of the three parameters our minimization routine typically produces values such as $\Omega_0 = 1.35$, $\Lambda_0 = -63.0$, d = 1.71 pc, with $\chi^2 = 11.30$, but the problem is somewhat ill-posed in this respect; there are many similar models, all with the same value of $d\sqrt{-\Lambda_0}$, for reasons which we have explained in detail elsewhere (Jackson & Dodgson 1996); such models would be ruled out by age considerations alone.

Figure 3 is a projection of this three-dimensional region onto the Ω_0 - Λ_0 plane, in which the continuous curve is thus the envelope of curves similar to those shown in Figure 2, and represents an overall 95% confidence region which assumes no prior knowledge about the value of d; the dashed curve is the corresponding 70% confidence region. Figure 3 also includes the line $\Omega_0 + \Lambda_0 = 1$, which defines spatially flat models, and a contour of constant age $t_0 = 0.56/H_0$, probably the lowest value which has ever been taken seriously ($t_0 = 14$ Gyr, $1/H_0 = 25$ Gyr). We define the acceptable region to be the intersection of the 95% confidence region with the regions $\Omega_0 + \Lambda_0 \leq 1$, $H_0 t_0 \geq 0.56$.

3. Conclusions

Concentrating first upon flat models, we see that the canonical inflationary CDM model (1,0) is quite unacceptable, being rejectable at the 98.5% level of confidence; flat models with very low density are also unacceptable, χ^2 rising rapidly to a value of 54.7 as the limiting case (0,1) is approached. The most interesting feature here is that it is precisely those flat models with low to intermediate density, $\Omega_0 \sim 0.1$ to 0.3, (i.e. compatible with the internal dynamics of clusters of galaxies) which are favoured by these data. Nevertheless, none of these models are within the 70% confidence region, which clearly favours models with $\Lambda_0 \leq 0$; if we really believe that $\Omega_0 \sim 0.2$, then the best value compatible with our constraints is $\Lambda_0 = -3.0$. Such models are open but violently decelerating, and destined to recollapse; we have argued elsewhere (Jackson 1970; Jackson 1992; Jackson & Dodgson 1996) that they are not in conflict with any of the classical cosmological tests, that is those which rely on observations out to $z \sim 4$. These conclusions are generally in accord with those presented in our earlier paper (Jackson and Dodgson 1996), with reduced uncertainties as befits a larger and more homogeneous sample.

There are of course a number of caveats to be associated with the assumptions upon which these conclusions are based, which are discussed in detail by Kellermann (1993) and Gurvits (1994). Despite these reservations, we believe that this is a very promising approach to the determination of cosmological geometry. We have experimented with various rebinnings, which do not alter our conclusions: the data define a smooth curve, and despite the restricted z range, the shape of this curve is sufficiently well-defined to impose interesting constraints on the set of allowable models; its vanishing slope at high redshift is on the boundary between what is physically reasonable and what is not (Jackson & Dodgson 1996), which if fictitious would require an improbable conspiracy of non-geometrical effects. In terms of the binary philosophy advocated in the first paragraph, the evidence presented here adds to the growing concensus (Ostriker & Steinhardt 1995) that if the Universe is dominated by Cold Dark Matter, then it contains no more than the amount indicated the internal dynamics of clusters of galaxies.

4. Acknowledgements

Marina Dodgson acknowledges receipt of an UNN internal research studentship. We are very grateful to Leonid Gurvits, for sending us a listing of his VLBI compilation, and to Ken Kellermann for several illuminating conversations.

References

- Barthel P.D., Miley G.K., 1988, Nat, 333, 319
- Bolte M., Hogan C.J., 1995, Nat, 376, 399
- Daly R.A., 1994, ApJ, 426, 38
- Dunlop J., Peacock J., Spinrad H., Dey A., Jiminez R., Stern D., Windhorst R.,
- 1996, Nat, 381, 581
- Freedman W.L. et al., 1994, Nat, 371, 757
- Gurvits L.I., 1994, ApJ, 425, 442
- Hoyle F., 1959, in Bracewell R.N., ed., IAU Symp. No. 9, Paris Symp. Radio Astronomy. Stanford Univ. Press, Stanford, p. 529
- Jackson J.C., 1970, MNRAS, 148, 249
- Jackson J.C., 1973, MNRAS, 162, 11P
- Jackson J.C., 1992, QJRAS, 33, 17
- Jackson J.C., Dodgson M., 1996, MNRAS, 278, 603
- Kellermann K.I., Nat, 361, 134
- Legg, T.H., 1970, Nat, 226, 65
- Masson C.R., 1980, ApJ, 242, 8
- Miley G.K., 1971, MNRAS, 152, 477
- Neeser M.J., Eales S.A., LawGreen J.D., Leahy P.J., Rawlings S., ApJ, 1995, 451, 76
- Nilsson K., Valtonen M.J., Kotilainen J., Jaakkola, T., 1993, ApJ, 413, 453
- Ostriker J.P., Steinhardt P.J., 1995, Nat, 377, 600
- Peebles, P.J.E., 1984, ApJ, 284, 439
- Pierce M.J., Welch D.L., McClure R.D., van den Bergh S., Racine R., Stetson P.B., 1994, Nat, 371, 385
- Preston R.A., Morabito D.D., Williams J.G., Faulkner J., Jauncy D.L., Nicolson G.D., 1985, AJ, 90, 1599
- Richter G.M., 1973, Astrophys. Lett., 13, 63
- Singal A.K., 1988, MNRAS, 233, 87
- Tanvir N.R., Shanks T., Ferguson H.C., Robinson D.R.T., 1995, Nat, 377, 27
- Thompson A.R., Moran J.M., Swenson G.W., Jr, 1986, Interferometry and Synthesis in Radio Astronomy, Wiley, New York
- Turner M.S., Steigman G., Krauss L.L., 1984, Phys. Rev. Lett., 52, 2090

5. Figures

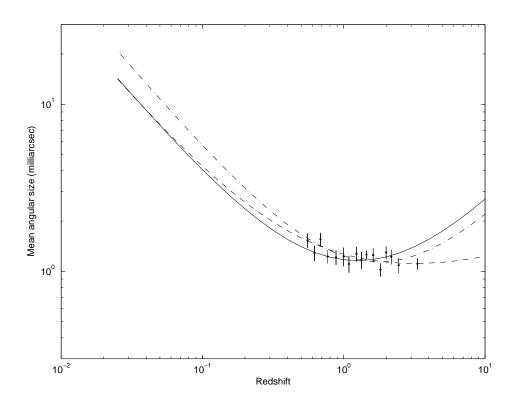


Figure 1. Best-fitting angular-size/redshift curves for various universes, to be compared with Gurvits' data points: the continuous line is the canonical CDM case $\Omega_0 = 1$, $\Lambda_0 = 0$; the dashed line is a vacuum-dominated model with $\Omega_0 = 0.2$, $\Lambda_0 = -3.0$; the dash-dotted line the best flat model $\Omega_0 = 0.2$, $\Lambda_0 = 0.8$.

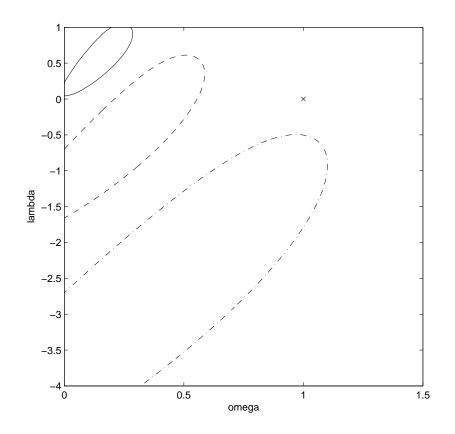


Figure 2. Confidence regions (95%) in the Ω_0 - Λ_0 plane, according to Gurvits data; each contour corresponds to a horizontal slice through a three-dimensional region, with linear size d as the vertical coordinate: the continuous line is for d = 7.4 pc; the dashed line is for d = 6.0 pc; the dash-dotted line is for d = 4.8 pc.

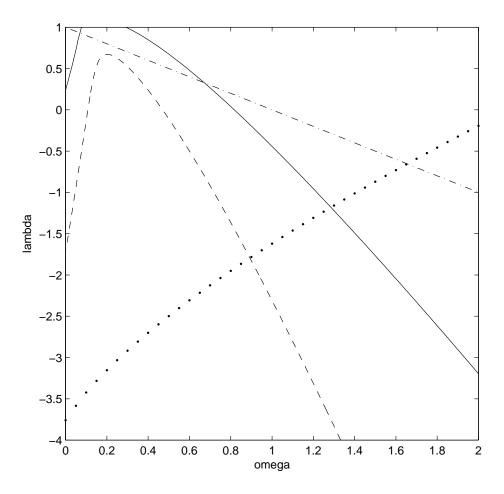


Figure 3. Overall confidence regions in the Ω_0 - Λ_0 plane, according to Gurvits data: the continuous line is for 95%; the dashed line is for 70%. The dash-dotted line defines spatially flat models with $\Omega_0 + \Lambda_0 = 1$. The dotted line is a contour of constant age, $H_0 t_0 = 0.56$.