Potential Condensed Fuel for the Milky Way

M. E. Putman¹

ABSTRACT

Potential condensed clouds of gas in the Galactic halo are examined in the context of the recent models of cooling, fragmenting clouds building up the baryonic mass of the Galaxy. 582 high-velocity clouds (HVCs) are defined as the potential infalling, condensed clouds and the sample's spatial and velocity distribution are presented. With the majority of the hydrogen in the clouds ionized ($\sim 85\%$), the clouds at a distribution of distances within 150 kpc, and their individual total masses below 10^7 M_{\odot} , the total mass in potentially condensed clouds is $1.1 - 1.4 \times 10^9 \text{ M}_{\odot}$. If the tighter distance constraint of < 60 kpc is adopted this mass range drops to $4.5 - 6.1 \times 10^8 \text{ M}_{\odot}$. The implications on the condensing cloud models, as well as feedback and additional accretion methods, are discussed.

Subject headings: Galaxy: halo - intergalactic medium - galaxies: formation - cooling flows - Galaxy: formation

1. Introduction

The range of stellar ages and metallicities in galaxies like the Milky Way indicate fresh star formation fuel must fall in throughout their lives (e.g., Rocha-Pinto et al. 2000; Renda et al. 2005). The gas accretion process has traditionally been thought to proceed via shockheated halo gas from the intergalactic medium cooling and falling in to feed the star formation process (e.g., White & Rees 1978; White & Frenk 1991). Recently these models have been extended from all of the gas within a certain radius collapsing monolithically, to including fragmentation as the hot gas cools, forming pressure supported warm clouds (e.g., Maller & Bullock 2004, hereafter MB04; Kaufmann et al. 2005; Sommer-Larsen 2006). Models

¹Department of Astronomy, University of Michigan, 830 Dennison, 500 Church St, Ann Arbor, MI 48109; mputman@umich.edu

which include fragmentation do not have the "over-cooling problem" the monolithic collapse models have. In another words, all of the gas does not cool and fall in at once, a large fraction remains in the halo in a warm/hot phase and excessive feedback is not necessary to explain the observed baryonic mass of the galaxies. MB04 predict at any given time during a Milky Way-like galaxy's recent evolution, several thousand condensed clouds with a total mass on the order of 2×10^{10} M_{\odot} can be found within a ~150 kpc radius. These clouds are pressure confined by the hot gaseous halo remaining and should currently be found in the Galactic halo as evidence of this ongoing gas accretion.

Likely candidates for these condensed infalling clouds are the high-velocity clouds (HVCs) of neutral hydrogen surrounding our Galaxy. Oort (1966) was the first to propose this type of origin for HVCs and MB04 discuss the similarities between the HVCs and the condensed clouds in their model. HVCs range in size from ultra-compact ($< 20 \text{ arcmin}^2$; e.g., Brüns & Westmeier 2004) to hugely extended (1800 deg²; Wakker & van Woerden 1997) and have typical peak column densities of approximately 10^{19} cm⁻² (Putman et al. 2002). Their velocities generally extend from 90 km s⁻¹ < $|V_{LSR}|$ < 450 km s⁻¹, or -300 km s⁻¹ < V_{GSR} < 300 km s^{-1} . Recent progress on the distances to HVCs allows origins such as the condensing cloud model to be seriously considered and constrained. The direct distance constraints involve looking for absorption lines in the spectra of halo stars at known distance and generally provide lower limits on the order of > 5 kpc, but also include upper limits for 3 clouds of < 10 kpc (summarized by Wakker 2001; Thom et al. 2006). Indirect distance constraints include deep HI observations of systems similar to the Milky Way and Local Group (< 160kpc; e.g., Pisano et al. 2004; Zwaan 2001), H α observations indicating the HVCs are being ionized by photons escaping from the Milky Way (< 40 kpc for some clouds; e.g., Putman et al. 2003a), and constraints on the properties of the compact HVCs (CHVCs; $\theta < 1^{\circ}$) when subject to the extragalactic ionizing background radiation (< 200 kpc; e.g., Maloney & Putman 2003). In addition, recent work surveying the environment of M31 does not find the M31 analogs of CHVCs beyond 60 kpc (Westmeier, Brüns & Kerp 2005). All of these distance constraints place the clouds within the extended Galactic halo and appear to be consistent with the distances expected for the condensing, infalling clouds in the models.

Given the recent developments both theoretically and observationally regarding the gaseous distribution about galaxies, the time is right to address the properties of potential condensed clouds currently in the Galactic halo. This paper addresses the observational constraints on the HVC population and how this can be put together with the models to form a consistent picture of condensed, infalling clouds feeding the Milky Way's star formation. The selection of high-velocity clouds is presented in the next section, followed by the properties of this sample in the context of the condensed cloud model. Finally, the results are discussed and summarized.

2. Data: HVC Selection

Potential condensed clouds were selected from an updated version of the all-sky HVC catalog of Wakker & van Woerden (1991; hereafter WvW91). The catalog has been updated by including clouds from the catalog of HVC components by Morras et al. (2000) for declinations $< -23^{\circ}$ and includes clouds with $|V_{\rm LSR}| > 90$ km s⁻¹ (see Wakker 2004 for more information on the catalog properties). The updated WvW91 catalog of 626 clouds is not exactly high resolution $(0.5^{\circ} \text{ at best})$, but covers the entire sky with a detection limit of $2 - 3 \times 10^{18}$ cm⁻² ($\Delta v = 25$ km s⁻¹). The only selection criteria for the HVCs to be potentially condensed halo clouds was the exclusion of clouds associated with the Magellanic System (e.g., the Magellanic Stream and Leading Arm; Putman et al. 2003b) and the Outer Arm Complex. The Outer Arm Complex is a large low latitude structure that is consistent with being a warped section of the outer Galactic Disk, or a high-z spiral arm (e.g., Wakker & van Woerden 1997). The remaining 582 clouds have a mean velocity relative to the Galactic Standard of Rest of $V_{GSR} = -43$ km s⁻¹. The clouds in the condensing cloud models are predicted to have a range of velocities as they form and move through the halo, but should have a net infall in agreement with this mean V_{GSR} (Bullock pers. comm.). The clouds have a total HI flux of 993,557 Jy km s⁻¹. The largest contributors to this total flux are Complex C (209,590 Jy km s⁻¹) and then Complex H (98,040 Jy km s⁻¹).

3. Results

The spatial distribution of the potential infalling HVCs is shown in Figure 1 with the symbol representative of a positive (star) or negative (triangle) $V_{\rm GSR}$ cloud. The clouds have $V_{\rm GSR}$'s between approximately +/-300 km s⁻¹. The clouds are distributed throughout the sky with positive and negative velocity clouds intermingled. The largest concentrations of clouds are towards the anti-center in the southern Galactic hemisphere and around $l = 260^{\circ}$ in the northern Galactic hemisphere. These clouds are thus found looking away from the majority of Galactic disk, however there is also a number of clouds found in both hemispheres from $l = 0 - 45^{\circ}$. The clouds with V_{GSR} more negative than -100 km s⁻¹ are also concentrated between $l = 0 - 45^{\circ}$ and around $l = 180^{\circ}$.

The total mass of the entire population of potentially infalling clouds as a function of average distance is shown in Figure 2. This plot assumes the fraction of the cloud that is detectable as neutral hydrogen is 10.5% of the total mass of the cloud; 70% of the cloud is hydrogen and 15% of that hydrogen has cooled to be detectable as HI. This 15% is justified by assuming the extragalactic ionizing radiation field is the dominant factor in ionizing the clouds (e.g., Maloney & Putman 2003; see Section 4.3). The HI mass was calculated using,

 $M_{HI} = 2.36 \times 10^5 \text{ I} \text{ (Jy km s}^{-1)} D^2(\text{Mpc})$, with I = 993,557 Jy km s⁻¹ for all of the clouds selected according to the previous section. The total mass, M_{tot} , is then $M_{HI}/0.105$. With this constraint, Figure 2 shows that if the high velocity HI flux is at an average distance of 80 kpc the total cloud mass is $\sim 2 \times 10^{10} \text{ M}_{\odot}$, at 40 kpc the total mass would be $\sim 6 \times 10^9$ M_{\odot} , and $\sim 9 \times 10^8 \text{ M}_{\odot}$ at an average distance of 20 kpc.

There are several clouds that contribute significantly to the total HI flux in halo clouds of 993,557 Jy km s⁻¹, and it is more realistic to place the clouds at a distribution of distances rather than an average distance. For instance one of the larger clouds which is part of Complex A has a flux of 52,210 Jy km s⁻¹ and is known to be between 4.0 - 9.9 kpc (van Woerden et al. 1999). In addition, total individual cloud masses between 10^{5-7} M_{\odot} are considered the most likely initial mass for each cloud in the models given the constraints on the formation of the clouds (i.e., the ability to fragment and the conduction limit), cloud survival (i.e., Kelvin-Helmholtz Instability), and cloud motion (i.e., ambient drag) (MB05; Kaufmann et al. 2005). Placing the clouds at a random distribution of distances < 150 kpc and ensuring that the total mass of each individual cloud remains below $10^7 M_{\odot}$ (again with the HI 10.5% of the total mass) results in a range of total masses in condensed clouds between $1.1 - 1.3 \times 10^9 \,\mathrm{M_{\odot}}$. All of the range of masses are presented at the 95% confidence level and were found after running over 100 random distributions of distances. The lower limit on the mass of inidvidual clouds is left open, as the clouds are expected to be disrupted as they come into close proximity with the Galaxy. An example of the distribution of distances and total individual cloud masses generated is shown in Figure 3. If we adopt the tighter distance constraint of < 60 kpc for all clouds, this range of total mass decreases to $4.5 - 5.7 \times 10^8$ M_{\odot} . If all of the clouds were actually given the range of masses between $10^{5-7} M_{\odot}$ and kept within 150 kpc, the total mass in potentially condensed clouds goes up somewhat to $1.2 - 1.4 \times 10^9$ M_{\odot}. If all clouds are given the same mass there is no direct correlation between the clouds' resulting distances and their observed GSR velocities. This might be expected if the small clouds represent distant clouds not yet affected by the Galaxy's halo medium or gravitational pull.

Clouds that have not yet been detected by existing surveys will have low HI fluxes and most likely small masses, but if numerous they could significantly change the total mass in condensed clouds in the halo. The effect these yet undetected clouds may have on the total mass has been tested by extrapolating the HVC flux distribution function of log N(S) $= -1.44 \log S + 3.91$ (Wakker 2004), where N(S) is the number of clouds with a given flux S, measured in 10 Jy km s⁻¹ bins. This distribution holds to approximately 25 Jy km s⁻¹ for the updated WvW91 catalog and the fact that it does not continue further is at least partially due to the completeness limits of the catalog, as also found in the southern HIPASS HVC catalog (Putman et al. 2002). When the HVC flux distribution function is extrapolated to continue to 1 Jy $\,\mathrm{km}\,\mathrm{s}^{-1}$ and these low flux clouds are assigned with the same random range of distances within 150 kpc, the total mass in clouds increases only slightly to $1.1 - 1.4 \times 10^9 M_{\odot}$. Keeping the clouds within 60 kpc and adopting this flux distribution function results in a total mass range of $4.5 - 6.1 \times 10^8 M_{\odot}$. Thus, with a fixed ionized component, the potentially existing lower flux clouds will not add significantly to the total mass in condensed clouds. If a model is adopted in which the smallest flux clouds $(< 100 \text{ Jy} \text{ km s}^{-1}; \text{ a flux cut that encompasses the majority of the compact HVCs; Putman$ et al. 2002) are at closer distances (< 20 kpc) and the rest of the HVC population extends to 150 kpc, the range of total mass in condensed clouds is $0.9 - 1.1 \times 10^9 M_{\odot}$. If on the other hand the clouds with small HI fluxes (< 100 Jy km s⁻¹ again) are presumed to be at distances greater than 60 kpc (but < 150 kpc) the total mass in condensed clouds increases to $1.3 - 1.6 \times 10^9$ M_{\odot}. Finally, if all of these clouds were actually given a mass range between 10^{5-7} M_{\odot} (somewhat unrealistic, as it places the clouds with fluxes of 1-2 Jy km s⁻¹ between 150-200 kpc), the total mass reaches a similar $1.4 - 1.6 \times 10^9 M_{\odot}$. Keeping all of the clouds within 150 kpc requires lowering the bottom of the cloud mass range to $5 \times 10^4 M_{\odot}$ and the total mass in condensed clouds lowers to $1.3 - 1.5 \times 10^9 M_{\odot}$.

4. Discussion

The total mass of potentially condensed clouds in the Galactic halo is limited to be at most approximately $1.6 \times 10^9 \text{ M}_{\odot}$ in all of the above cloud distributions that are consistent with the distance constraints and keeping 15% of the hydrogen in each cloud neutral. This upper mass limit is set by extrapolating the flux distribution function to encompass yet undetected HI clouds, placing the clouds at a random distribution of distances below 150 kpc, and constraining their individual total mass to be below 10^7 M_{\odot} . This mass is over a factor of 2 lower if the clouds are kept within 60 kpc. The 3 main factors affecting this total mass are the distances, the limit on the total mass of individual clouds, and the percentage of the cloud that is neutral. Each of these factors are discussed here, followed by a discussion of the impact of these results on the gas accretion models.

4.1. Distances to HVCs

As discussed in the introduction, there are now a large number of constraints on the distances to HVCs. All of the constraints are consistent with placing the clouds within 150 kpc and some of the constraints place the clouds at closer distances. If the HVCs extend only out to 60 kpc and not 150 kpc and the clouds are kept at 15% ionized, the total mass

in condensed clouds changes from $1.1 - 1.4 \times 10^9 \text{ M}_{\odot}$ to $4.5 - 6.1 \times 10^8 \text{ M}_{\odot}$. If we refer back to Figure 2, this type of total mass would place the majority of the HI flux in the halo at an average distance of approximately 21 kpc or 12 kpc, respectively. In either case, the upper limit on the total mass in condensed clouds is dependent on how many clouds are at largest distances. This will be constrained further with ongoing distance determination programs (e.g., Thom et al. 2006). The limit on the total mass in clouds if they are within 60 kpc is consistent with the findings for M31 of $3 - 4 \times 10^8 \text{ M}_{\odot}$ (assuming 10.5% HI again) in clouds within 25 kpc of this galaxy (Thilker et al. 2004). Closer distances for the clouds in the models may infer the cooling times are longer than initially presumed and/or the densities of the fragments in the outer Galactic halo are not high enough.

4.2. Individual Cloud Masses

The mass of individual clouds as the condense within the hot halo depends on a number of factors and is not currently tightly constrained. MB04 find a range of masses are suitable, with 10^{5-7} M_{\odot} being the most likely given the constraints of conduction, evaporation, Kelvin-Helmhotz instability, and ram pressure drag. Kaufmann et al. (2005) and Sommer-Larsen (2006) find a similar range of masses for individual clouds. Tidal disruption is a factor that could disrupt the clouds within approximately 13 kpc and lead to some small clouds that no longer have typical masses in this range (MB04). $10^7 M_{\odot}$ is therefore adopted as the upper limit on the total mass of the individual clouds, and since some HVCs may lie at distances below 13 kpc and represent condensed clouds that have been disrupted, the lower limit on the mass of individual clouds is left open, as indicated in Fig. 3. If the small clouds, or lower flux clouds, are presumed to lie at distances below 20 kpc (rather than extending out to 150 kpc) while the rest of the clouds are allowed to extend out to 150 kpc (as long as their mass remains below $10^7 M_{\odot}$) the total mass in clouds drops to $0.9 - 1.1 \times 10^9 M_{\odot}$. One could also argue that the small clouds should be more distant however; simply based on their angular size. Placing the small clouds at distances greater than 60 kpc, but within 150 kpc, increases the total mass in condensed clouds to $1.3 - 1.6 \times 10^9$. The middle ground of placing the clouds at a range of distances appears to be the best approach. In contrast to the small clouds, the largest HVC complexes are unlikely to be beyond 20 kpc, and this is kept the case by constraining a cloud's total mass to be below $10^7 M_{\odot}$.

4.3. Neutral Fraction

This paper uses the nominal value of 15% of the hydrogen in each cloud being neutral based on the impact of the ionizing flux from the extragalactic background light (10^4 photons $\rm cm^{-2} s^{-1}$; Malonev & Putman 2003) and the majority of the clouds lying at distances between 60-100 kpc. The possibility that a larger percentage of most clouds are ionized should be considered. A larger ionized component could be due to many of the clouds lying at closer distances and being subject to the ionizing radiation from our Galaxy (e.g., Putman et al. 2003a) or via collisional ionization as the HVCs interact with the remaining hot halo medium (e.g., Sembach et al. 2003). It is also possible some of the small clouds are more distant and a lower fraction of the cloud has cooled to be observable in HI. If only 1% of the hydrogen in each cloud is detectable in HI, the total mass of clouds in the halo would reach approximately $1.7 - 2.1 \times 10^{10} M_{\odot}$ with the clouds within 150 kpc and $6.8 - 9.2 \times 10^{9} M_{\odot}$ with the clouds within 60 kpc. A 1% neutral component is possible for some clouds given the discovery of highly ionized HVCs (Sembach et al. 1999; Fox et al. 2005), but is unlikely for the majority of the HVCs given the results of pointed H α measurements (e.g., Tufte, Reynolds & Haffner 1998; Putman et al. 2003a). In fact the current limited H α measurements generally show a larger fraction of neutral material than ionized for HI HVCs. There are some HI HVCs that show evidence for extended ionized components (e.g., Sembach et al. 2003; Haffner 2005), but others do not (Putman et al. 2003a). Though proximity to the Galaxy may result in more of a cloud being ionized, this may also be offset by the clouds closer to the Galaxy harboring higher density material. Estimating the actual fraction of ionized material relative to neutral is difficult given the limited pencil beam sightlines used to probe the ionized component. 15% neutral is a reasonable estimate based on the theoretical predictions and current observational constraints. Future sensitive Fabry-Perot H α observations should help to clarify the full extent of the ionized component of HVCs.

The fraction of each cloud that is neutral will also depend on the amount of metals in the gas. As with the direct distances, there are very few HVC metallicity determinations. The metallicity determinations for the clouds in the sample presented here are almost solely limited to the giant Complex C and generally range from 0.1 - 0.3 solar (e.g., Collins et al. 2002; Tripp et al. 2003). The model of MB04 uses a metallicity of 0.1 solar, so consistent with, but on the low end of the limited HVC metallicity estimates. If they included more metal-rich gas, the gas would cool more efficiently at lower densities and larger radii from the Galaxy. The HVCs would then be expected to lie at even larger distances (~ 200 kpc) which seems unlikely given the HVC distance constraints. Higher metallicities in the MB04 model would also most likely result in an increased total mass of condensed halo clouds.

4.4. Implications on Gas Accretion

Disk galaxy formation models generally predict the existence of a hot halo with a baryonic mass of a few $\times 10^{10}$ M_{\odot} (e.g., MB04; Fukugita & Peebles 2005; Sommer-Larsen 2006). Hot halo gas has recently been detected in the vicinity of our Galaxy (Sembach et al. 2003; Rasmussen et al. 2002) and around other spirals (Pedersen et al. 2006) in possible support of these models. This hot gas gradually cools as clouds and fuels the galaxy's star formation, but the specifics of the process vary by model. The model of MB04 predicts that cloud formation and infall balances at early times, with the balance of condensed clouds in the halo approximately $2 \times 10^{10} M_{\odot}$. The analysis of the observed HI halo clouds presented here indicates the total mass in potentially condensed clouds in the halo is at least an order of magnitude below this. The $< 6 \times 10^8 M_{\odot}$ range found here for the halo clouds within 60 kpc is consistent with the simulations of Kaufmann et al. (2005) and Sommer-Larsen (2006). The reason for less mass in condensed halo clouds than found by MB04 may be due to the clouds falling in rapidly after they are formed, and thus less clouds are visible in the halo at a given time. If clouds fall in rapidly, feedback from the Galaxy may need to be considered to keep most of the halo material in a warm-hot phase and not over-produce the baryonic mass of the Galaxy. A Galactic fountain is one possible feedback mechanism in which the hot gas from multiple supernovae rises into the halo (e.g., Bregman 1980). The Galactic fountain could inject a large amount of enriched hot gas into the lower Galactic halo which may then mix with the massive hot halo material and cool as the intermediate velocity clouds (IVCs) found around our Galaxy. IVCs are much closer to disk (0.5 - 2 kpc) than HVCs and are also of higher metallicity (0.5-2 solar; Wakker 2001).

The limited mass in condensed clouds forming and falling on to the Galaxy indicates additional accretion methods are necessary to explain the Galaxy's observed baryonic mass. Several of these additional accretion methods are directly evident as our Galaxy destroys smaller galactic systems such as the Sagittarius dwarf and Magellanic Clouds. The Magellanic System itself will eventually bring on the order of $10^9 M_{\odot}$ of HI into the Milky Way (Putman et al. 2003b). The Magellanic System is an example of a less frequent, large accretion event and could also potentially disrupt the process of cloud formation at the current epoch. Finally, though cold accretion is unlikely to dominate at low redshifts and for galaxies as massive as the Milky Way, this method of gas accretion in which the incoming gas is never heated to the virial temperature of the galaxy halo, may also need to be considered (e.g., Keres et al. 2005). In any case, in the model of Keres et al. the smaller galaxies currently being accreted by the Galaxy obtained the bulk of their mass via cold accretion, indicating the Galaxy is indirectly obtaining mass in this fashion.

There are several properties of the observed HI clouds in the halo that can be used to

constrain the models as they are developed further besides the mass limits. As discussed in the results section and shown in Fig. 1, most of the observed clouds are found at latitudes below 60° and there are several clusters of smaller clouds in specific directions that may represent the preferred accretion axes of the Galaxy. The mean negative V_{GSR} of the cloud population (-43 km s⁻¹) is suggestive of a net infall, but the mix of positive and negative V_{GSR} clouds found throughout the sky suggests it is not a simple model. Since we are only measuring one component of the cloud's velocity, some clouds with negative or positive V_{GSR}'s may be moving away or towards the disk, respectively. In any case, after forming the clouds appear to be on a variety of orbits, which after collisions and ram pressure drag eventually lead to infall (MB04). There is no correlation between the GSR velocity of the cloud and distance if all of the clouds are given similar masses, indicating that the clouds do not all have similar masses or reflecting the complex motions of the halo clouds. If the ongoing distance determination programs continue to place the HVCs within 60 kpc of the Galactic disk, explanations will need to be made for the reason the HI is only found out to this radii and what percentage of the baryonic mass the HI represents. Future HI surveys being completed by the Galactic Arecibo L-Band Feed Array (GALFA) consortium (e.g., Stanimirovic et al. 2006) and the Galactic All-Sky Survey (GASS; McClure-Griffiths et al. 2006), will be important for characterizing the properties of the clouds and their relationship to the Galactic disk. The GALFA surveys, with their increased sensitivity and resolution, will be particularly important for examining the flux distribution function and assessing how the condensed clouds interact with the diffuse hot halo as they are assimilated into the Galactic disk. This analysis will also allow for an estimate of the mass of the elusive diffuse hot halo.

Thanks to James Bullock, Ari Maller, and Jesper Sommer-Larsen for very useful discussions, to the referee for insightful comments, and to Bart Wakker for providing an updated version of the WvW91 catalog.

REFERENCES

Bregman, J.N. 1980, ApJ, 236, 577

Brüns, C. & Westmeier, T. 2004, A&A, 426, 9

Collins, J., Shull, M. & Giroux, M. 2003, ApJ, 585, 336

Fox, A.J., Wakker, B.P., Savage, B.D., Tripp, T.M., Sembach, K.R., Bland-Hawthorn, J. 2005, ApJ, 630, 332

- Fraternali, F., van Moorsel, G., Sancisi, R. & Oosterloo, T. 2002, AJ, 123, 3124
- Fukugita, M. & Peebles, P.J.E. 2005 (astro-ph/0508040)
- Haffner, L.M. 2005, in Extra-Planar Gas, ASP Conf. Proc. V. 331, ed. R. Braun, 25
- Hulsbosch, A.N.M. & Wakker, B.P. 1988, A&AS, 75, 191
- Kauffman, T., Mayer, L., Wadsley, J., Stadel, J. & Moore, B. 2005, MNRAS, submitted (astro-ph/0507296)
- Keres, D., Katz, N., Weinberg, D.H., & Davé, R. 2005, MNRAS, 363, 2
- McClure-Griffiths, N. et al. 2006, ApJ, 638, 196
- Maller, A.H. & Bullock, J.S. 2004, MNRAS, 355, 694
- Maloney, P.R. & Putman, M.E. 2003, ApJ, 589, 270
- Morras, R., Bajaja, E., Arnal, E.M., Poppel, W.G.L. 2000, A&AS, 142, 25
- Oort, J.H., 1966, Bull. Astron. Inst. Netherlands, 18, 421
- Pedersen, K., Rasmussen, J., Sommer-Larsen, J. Toft, S., Benson, A.J., Bower, R.C. 2006, New Astronomy, in press (astro-ph/0511682)
- Pisano, D.J., Barnes, D.G., Gibson, B.K., Staveley-Smith, L., Freeman, K.C., & Kilborn, V. 2004, ApJ, 610, L17
- Putman, M.E. et al. 2002, AJ, 123, 873
- Putman, M.E., Bland-Hawthon, J., Veilleux, S., Gibson, B.K., Freeman, K.C. & Maloney, P.R. 2003a, ApJ, 597, 948
- Putman, M.E., Staveley-Smith, L., Freeman, K.C., Gibson, B.K., & Barnes, D.G. 2003b, ApJ, 586, 170
- Renda, A., Kawata, D., Fenner, Y. & Gibson, B.K. 2005, MNRAS, 356, 1071
- Rasmussen, A., Kahn, S., Paerels, F. 2003, in The IGM/Galaxy Connection, eds. J. Rosenberg & M. Putman, Kluwer, 281, 109
- Rocha-Pinto, H.J., Scalo, J., Maciel, W.J., & Flynn, C. 2000, A&A, 358, 869
- Sembach, K.R., Savage, B.D., Lu, L., & Murphy, E.M. 1999, ApJ, 515, 108

- Sembach, K.R. et al. 2003, ApJS, 146, 165
- Sommer-Larsen, J. 2006, ApJL, submitted (astro-ph/0602595)
- Stanimirovic, S., Putman, M.E., Heiles, C., Goldston, J. et al. 2006, ApJ, in preparation
- Thilker, D. et al. 2004, ApJL, 601, 39
- Thom, C., Putman, M.E., Gibson, B.K., Christleib, N., Flynn, C., Beers, T.C., Wilhelm, R., Lee, Y.S. 2006, ApJL, 638, 97
- Tripp, T. et al. 2003, AJ, 125, 3122
- Tufte, S.L., Haffner, L.M., & Reynolds, R.J. 1998, ApJ, 508, 200
- van Woerden, H. et al. 1999, Nature, 400, 138
- Wakker, B.P. 2004, in High-Velocity Clouds, eds. H. van Woerden, B.P. Wakker, Schwarz, U.J., & de Boer, K.S., Kluwer, 312, 25
- Wakker, B.P. 2001, ApJS, 136, 463
- Wakker, B.P. & van Woerden, H. 1997, ARA&A, 35, 217
- Wakker, B.P. & van Woerden, H. 1991, A&A, 250, 509 (WvW91)
- Westmeier, T., Brüns, C. & Kerp, J. in Extra-Planar Gas, ASP Conf. Proc. V. 331, eds. R. Braun, 105
- White, S.D.M. & Rees, M.J. 1978, MNRAS, 183, 341
- White, S.D.M. & Frenk, C.S. 1991, ApJ, 379, 52
- Zwaan, M. 2001, MNRAS, 325, 1142

This preprint was prepared with the AAS IATEX macros v5.2.

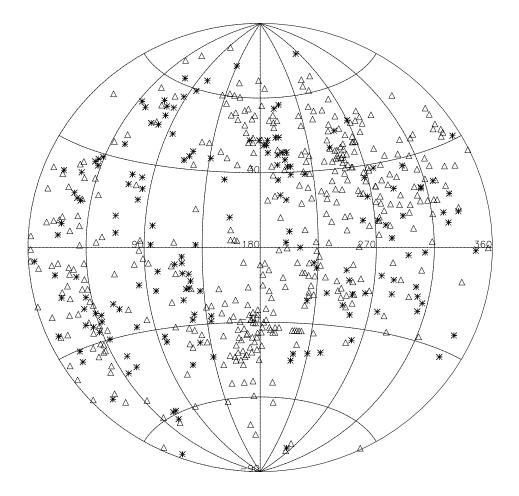


Fig. 1.— Spatial distribution of the 582 potentially condensed high velocity clouds on the sky in Galactic coordinates with the negative $V_{\rm GSR}$ clouds labeled as triangles and the positive $V_{\rm GSR}$ clouds labeled as stars.

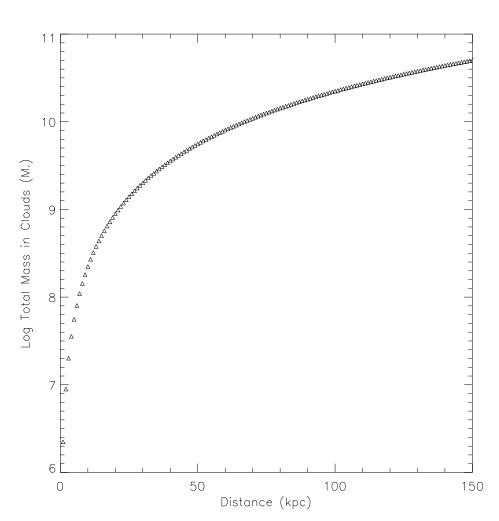


Fig. 2.— The total mass of the entire population of potentially infalling clouds if they are all given the typical distance on the x axis and are assumed to be 10.5% observable neutral hydrogen (see text). The HI flux used to calculate this total mass is dominated by some of the large complexes like Complex C, so it is more realistic to place the clouds at a distribution of distances which keeps the individual cloud masses below $10^7 M_{\odot}$ as discussed in the text.

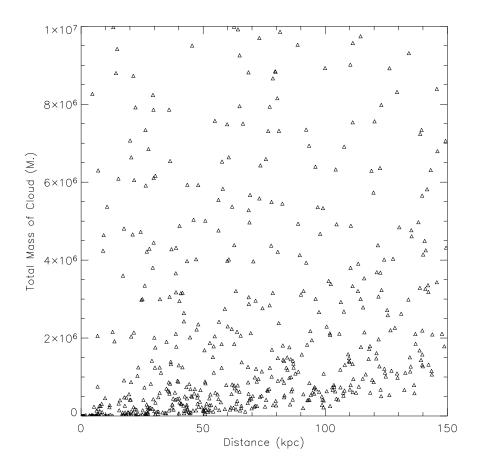


Fig. 3.— An example of the total masses of individual clouds if they are assigned a random distribution of distances below 150 kpc, are 10.5% observable neutral hydrogen, and are confined to have a total mass below $10^7 M_{\odot}$. The total mass in condensed clouds with this data is typically $1.1 - 1.3 \times 10^9 M_{\odot}$.