Study of a detector array for Upward Tau Air-Showers

M. Iori^{a,1}, A. Sergi^a and D. Fargion^a, M. Gallinaro^b, M. Kaya^c

^aUniversity of Rome "La Sapienza" and INFN, Rome, Italy ^bRockfeller University, New York, USA ^cUniversity of Kafkas, Kars, Turkey

Abstract

The cosmic ray spectrum extends to energies above 10^{20} eV. In direct production or acceleration models, as well as by photo-pion interaction high energy cosmic ray flux must contain neutrinos and photons. The latter are absorbed by cosmic radiations while neutrinos are not. The need of a Neutrino Astronomy is compelling. In this paper a study of a detector array designed to measure horizontal τ air-showers emerging from the ground, produced by ν_{τ} interactions with the Earth's crust, is presented. Each array unit is composed of a pair of scintillator tiles mounted on a frame with a front field of view of about $0.1 \ sr$, optimized to distinguish between up-going and down-going crossing particles by their time of flight. The detector array sensitivity, the size of the array and the τ shower identification are discussed. Because of the almost complete mixing of $\nu_{\mu} \rightarrow \nu_{\tau}$ the ultrahigh energy neutrino tau and its minimal consequent tau-airshower rate is estimated; assuming that the neutrino energy spectrum follows a Fermi-like power law E^{-2} , the sensitivity with 3 years of observation is estimated to be about 60 eV $\rm cm^{-2}s^{-1}sr^{-1}$ in the energy range 10^{17-20} eV. This value would provide competitive upper limit with present and future experiments. We found also that, in the same time, this system can observe about one GZK neutrino event per km².

Key words: Astroparticle, ν_{τ} physics

1 Introduction

In the rising era of UHECR astronomy, the understanding of astrophysical phenomena can shed light on the structure and evolution of the Universe. In par-

 $^{^1}$ maurizio.iori@roma1.infn.it

ticular, the observation of ultra-high energy cosmic rays (UHECRs) has raised new questions about their source and their composition. The old Ginzburg scheme (1), according to which cosmic rays come from galactic sources such as supernova remnants or pulsars, has received new attention as they can be possible neutrino sources (2; 3). However Supernova may provide up to PeVs energy accelerations. Cosmic rays are mainly protons and atomic nuclei that are observed to strike the Earth with exceedingly large energies, but lower and lower fluxes. Their energy spectrum extends to energies above 10^{20} eV and is mostly well described by a power law with two kinks, a "knee", where the slope steepens at energies of about 3×10^{15} eV, and an "ankle" at energies of 3×10^{18} eV, where the spectrum flattens. It is generally accepted that most cosmic rays below the knee may come from inside our galaxy while highest energy ones, above the ankle, from extra-galactic sources. However, the origin of UHECR's, i.e. those above the knee, remains a puzzling mystery. Nobody knows with security where they are produced, and no guaranteed source has been detected yet. The idea that high-energy cosmic rays originating in our galaxy and those originating from extra-galactic sources could come from the same kind of source has been suggested (4; 5). The origin of UHECRs above the ankle could be due to particles generated in the cores of Active Galactic Nuclei (AGN), which could then produce neutrinos through interactions of accelerated protons and ions with an accretion disk target surrounding a central black hole (6). In analogy UHECR has been suspected to be produced by GRBs and SGRs sources. However, the UHECR flux is expected to be suppressed after interacting with the cosmic microwave background radiation when cosmic rays have energies above $4 \div 5 \ 10^{19}$ eV. Such a rate drop is generally referred to as the "GZK cutoff" (8), following the Greisen, Zatsepin and Kuzmin proposal. If the GZK cutoff is not confirmed by experiments, new physics must be invoked to understand the origin of these extreme events, and the neutrinos could play a crucial role both as a source (19) as well as a probe.

Indeed neutrinos are often associated with high energy cosmic ray fluxes and, since they interact only weakly, they carry directionality as a characteristic signature of their source. Therefore, high energy neutrino observations are valuable probes of new astronomy. Information is encoded in the energy spectrum, arrival direction, and flavor content of the cosmic neutrinos. The measurement of the neutrino-flavor mixing rate is also important to determine the origin of these particles. These UHE particles may come from very rare exotic sources due to dark matter decay (45) and annihilations (7; 9).

Most experiments can detect neutrinos by looking for the most penetrating up-going lepton tracks (the muons) produced by charged current interaction of parental neutrinos with energies of $10^{11} - 10^{16}$ eV. Neutrino atmospheric secondaries from common cosmic ray flux in this energy range are investigated using several techniques (11; 12; 15).

However a totally novel technique has been proposed based on the peculiar tau decay in flight: the discovery of UHE tau neutrinos at Horizons or Upgoing (Hortaus and Uptaus or Earth-Skimming Neutrinos)(18; 19; 20; 21; 22) whose powerfull air-shower tests the PeV-EeV tau neutrino astronomy. The up-going signature is noise free respect to downward ones.

Indeed the on-going experiments, which are designed to detect particle showers with energies above 10^{19} eV and are sensitive to neutrinos coming from an almost horizontal direction. For example, the Southern site of the Pierre Auger Observatory is able to detect down-going air-showers through photoluminescent light at azimuthal angles of $\theta < 60^{\circ}$, and has also a large acceptance to the showers produced by Earth-skimming neutrinos with energies above 10^{19} eV (16; 17).

None of the experiments devoted to the exploration of neutrino physics or UHECRs, such as Amanda/Icecube (11; 12), Antares, Magic or NuTel, are specifically designed to measure the ν_{τ} flux in the energy region above 10^{18} eV with a large duty cycle (23). The proposed detector array described here is designed with improved sensitivity to measure or set an upper limit on the flux of Earth-skimming tau neutrinos. This measurement will introduce new constraints on the flux of UHECRs, and distinguish between the AGN and the GZK production mechanisms.

The paper is organized as following. In Section 2, the results of simulation studies of atmospheric hadron and inclined τ showers are presented; configuration of the detector array, detector acceptance and predicted event rates are discussed in Sections 3-4. In Sections 5-6, the selection and the reconstruction of the tau showers are studied; Section 7 contains a discussion of the trigger. In Section 8 the results obtained with a 2-detector array prototype installed at the High Altitude Jungfraujoch Laboratory (3600 m a.s.l., Switzerland) are presented.

2 Showers produced by UHE hadrons and ν_{τ} 's

The ability of detecting tau neutrinos increases significantly for neutrinos that enter the atmosphere at large zenith angles, at horizontal or almost below the horizontal direction, traversing a small section of the Earth's crust. In fact, at energies above 10^{18} eV the entire Earth becomes opaque to neutrinos and only horizontal or Earth-skimming high-energy neutrinos can be detected. Neutrinos coming from a vertical direction have a negligible probability to interact with the atmosphere (a ten meter water equivalent screen) and remain mostly invisible to detectors above the ground. When Earth-skimming neutrinos interact, they may generate tau whose interaction lenghts may exceed range in rock of 5-10 km at energies above 10^{17} eV (Fig. 1) (21).

The ratio of the interaction length of the tau traversing the rock divided by the interaction length of the neutrino, $\lambda_{\tau-rock}/\lambda_{\nu}$, is about 1% in the energy interval of 10^{18-19} eV.

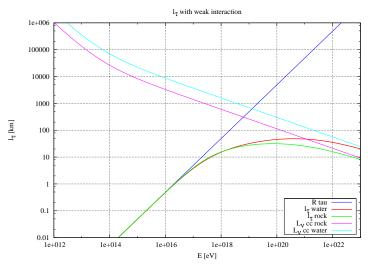


Fig. 1. The neutrino interaction length as a function of the energy for in water and rock and tau range in air, water and rock (21).

The main source of background to the neutrino flux comes from atmospheric protons and muons, and the most difficult experimental challenge comes from separating this background from inclined tau showers. The aim of the study presented in this section is to investigate the shower properties using a Monte Carlo simulation. In fact, the topology of the shower can be used to distinguish UHE neutrinos from the ordinary atmospheric hadron interactions (20; 22; 24; 25).

Ordinary hadrons interact when entering the atmosphere and initiate downgoing air-showers. At large zenith angles ($\theta \simeq 90^{\circ}$) they interact at a distance of about 400 km from the ground, with a maximum development of the shower at approximately 100 km after the interaction occurs. Because of interactions with the atmosphere, at the ground level, most of the electromagnetic component of the shower disappears and only more energetic muons survive. The density of muons coming from protons with an initial energy of 5×10^{18} eV is estimated using the Aires simulation (26) to be of the order of 10^{-2} muons/m². On the other hand, UHE neutrinos interact weakly with protons and nuclei through charged or neutral currents producing leptons or neutrinos with energies of 10^{17-20} eV. When a ν_{τ} interacts through charged current, high energy τ leptons are produced with long decay lengths in the range of 5-50 km which then originate air showers with a small transverse size (a few kms), if occurring near the observer. The arrival direction of the ν_{τ} can also be inferred from the shape of the shower itself. Simulation studies suggest that the time structure and the muon density significantly differs, at ground level in specific geometrical conditions, in τ and hadron showers (see section 5). In this study only the tau hadronic decay modes (for instance, $\tau \to \pi \pi \pi \nu_{\tau}$) have been considered, which are about 64% of all tau decay modes. The shower initiated by a tau lepton decaying into $\pi \pi \pi \nu_{\tau}$ has a density of about 10³ times larger than a horizontal atmospheric proton shower of the same energy and zenith angle due to the long path in the atmosphere.

3 Design of the detector array

In order to detect muons produced by inclined air showers, several detectors pointing at the horizon and arranged in a large surface array must be assembled. The elementary modules, called *towers* (27), can be arranged in a grid with a spacing of distance D (Fig. 2). In a grid with detector spacing D=100 m, for example, the time correlation of the signals from the individual towers of about 300 ns allows the identification of the arrival direction of the shower.

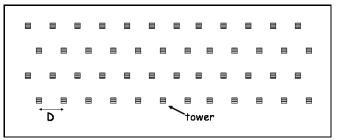


Fig. 2. Schematic aerial top view of a partial detector array. Four rows of twelve towers each are spaced by a distance D (not to scale).

Due to the fact that the Earth-skimming neutrinos are coming from inclined showers, detector arrays pointing at the horizontal direction are more efficient than those pointing at the sky at small zenith angles. Therefore, the location of the detector array, pointing downward on an inclined plane or a mountain slope at large elevation to cover a large solid angle, can substantially increase the detector's acceptance and improve the rejection of background events (Fig. 3). Ground detector arrays have small trigger efficiency for inclined showers close to the 90° zenith angle. They can mostly detect horizontal τ showers generated in the atmosphere.

In order to measure upward moving showers coming from ν_{τ} interactions with the Earth's crust, the detector must be able to distinguish between up-going and down-going particles, and towers can be individually used for this purpose. Each tower (Fig. 11) consists of two parallel scintillator plates placed at a distance of 160 cm and is instrumented with a precision timing measurement

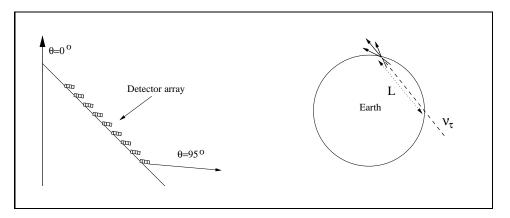


Fig. 3. Schematic drawing (not to scale) of the detector array located on the slope of a mountain along a zenith angle of 95° (left), and pointing at the incoming inclined showers from Earth's skimming neutrinos (right), after traversing a distance L through the Earth's crust.

device that allows to measure the time of impact of a particle passing through the scintillator tiles. The particle direction can be determined and up-going particles can be selected. The charge deposited can also be measured. Results of a tower prototype designed to measure the horizontal flux have been previously reported (27). Further studies to determine the horizontal flux from atmospheric showers have been performed at the Jungfraujoch Laboratory, which is located at 3600 m a.s.l., and are reported in section 8.

The shower shape at ground level has been studied to determine the needed granularity of the detector array, i.e. the distance between towers. The muon density of a 5×10^{18} eV τ shower emerging from the ground is about 10 particles/m², in average, and a minimum of 2 particles/m² at the border of the shower; therefore, using a tile size of 20×20 cm² and assuming a constant shower density, each tower has a probability of 40% and 8% to detect a particle in the core and at the border of the shower, respectively.

Due to the relatively short longitudinal development of the shower (28), the distance between the ground, from where the shower is emerging, and the detector array should be kept short and preferably about 10 km. At increasing ground-to-detector distances the contamination from background events coming from above the horizon also increases. No ν_{τ} regeneration from τ decays has been taken into account (29). The study of the shape of a τ shower at ground level also indicates that two detector arrays located on two nearby hills or slopes of a mountain may improve the acceptance, i.e. using two rectangular arrays separated by a gap.

4 Detector acceptance and predicted event rate

The flux of 10^{18} eV ν_{τ} is estimated to be of the order of $10 \text{ km}^{-2} \text{yr}^{-1} \text{sr}^{-1}$ in the GZK model and about 10^2 larger in the AGN production mechanism (Fig. 4, left). According to these expectations, in order to detect at least 1 event per year, the detector acceptance, defined as *detector sensitivity*, must be of the order of 1-10 km² sr.

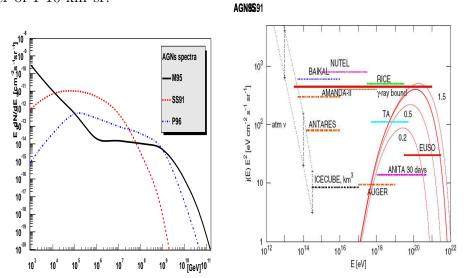


Fig. 4. Energy spectra of the predicted neutrino flux from the AGN model: M95(30), P96(31) and SS91(32) (left); cosmological neutrino flux compared with expected sensitivity to tau neutrino flux for the planned projects (right). From Ref.(33; 34).

The probability that a 10^{18} eV ν_{τ} produces a 10^{17} eV tau emerging from the ground depends of the distance L traversed through the Earth's crust (Fig. 3) and on the tau energy loss in the rock. This probability is calculated as the convolution of the probability that the ν_{τ} interacts before a distance L with the probability that the τ reaches a distance L. Figure 5 shows, considering ν_{τ} flux with E^{-2} power law in the energy range $10^{17} - 10^{20}$ eV, the number of taus reaching the ground, which decreases as the distance L increases. For L=200-300 km, which corresponds to a zenith angle of 92.5°, the conversion efficiency varies from 1.5% to 3% as function of L along the length of the detector array between 10 km and 5 km, respectively (Fig. 6). The conversion efficiency is defined as the probability of getting a tau shower at ground level having a shower maximum close to the detector plane.

The predicted event rate is calculated for a detector array located on a surface inclined at an angle α with respect to the ground (Fig. 9). The solid angle can be improved if the detector array is composed by *units*, each formed by two towers, shown in Fig.11 and positioned nearby (i.e. 60 cm) and parallel to each other. In this case, if each unit has opening angles $\Delta \phi = 40^{\circ}$ and $\Delta \theta =$ 15° and S_{eff} is the effective area defined like the projection of the detector

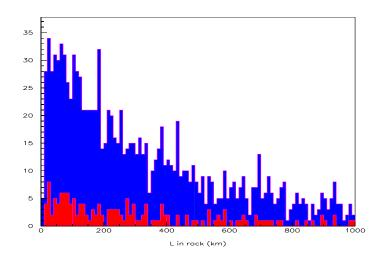


Fig. 5. Neutrino interactions along the Earth's crust where a tau reaches the ground (shaded blue). The red shaded area is the fraction of tau emerging the ground and decay with the maximum of its shower on the detector plane distant 10 km from the emerging point. For ν_{τ} flux is considered a power law E^{-2} in the energy range $10^{17} - 10^{20} eV$.

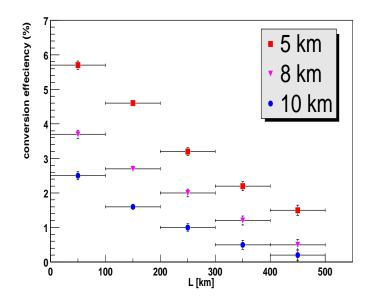


Fig. 6. Conversion efficiency for different ground-to-detector distances (5,8,10 km) as function of distance L, the combined path of ν_{τ} and τ through the Earth's crust. For ν_{τ} flux is considered a power law E^{-2} in the energy range $10^{17} - 10^{20} eV$.

plane to the transverse shower section, we obtain an acceptance of about $S_{eff}0.15 \ km^2 sr$. Assuming that the energy spectrum of cosmological neutrinos follows the power law $d\Phi/dE_{\nu} = 10^{-6}E_{\nu}^{-2}\text{GeV}^{-1}\text{cm}^{-2}\text{s}^{-1}\text{sr}^{-1}$, an integrated flux of $3 \cdot 10^3 \text{km}^{-2} \text{yr}^{-1}\text{sr}^{-1}$ is expected in the energy range $10^{17} - 10^{20}\text{eV}$, which corresponds to approximately 5 events per yr km². Assuming that the neutrino energy spectrum follows a Fermi-like power law E^{-2} , the sensitivity with 3 years of observation is estimated to be about 60 eV cm⁻²s⁻¹sr⁻¹ in the energy range 10^{17-20} eV. This value would provide competitive upper limit with present and future experiments. We found also that, in the same time, this system can observe about one GZK neutrino event per km². It is therefore possible to exclude or confirm several models (AGN-M95(35), MPR(36)) and determine the energy spectrum of UHE neutrinos.

5 Identification of a tau shower

The arrival time of the particles can provide information on the arrival direction of the shower. The ordinary horizontal hadron interaction has a plane wave front since it originates very far from the detector while the τ shower is characterized by a front with a curvature radius $R \approx 10$ km on detector plane (Fig. 7). Therefore, a time measurement of the shower development provides the ability to identify the direction of the reconstructed shower and the decay point. The muon density generated at the detector array from atmospheric hadron showers and from tau showers are compared using the Aires simulation (Fig. 8). In the simulation, the hadron shower arrives at a zenith angle of 89°, while the τ shower emerges from the ground at a zenith angle $\theta = 95^{\circ}$. Both showers have an energy of 5×10^{18} eV and are sampled in a time window of 500 ns.

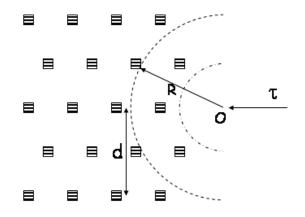


Fig. 7. Schematic drawing of the time propagation through the detector array of a shower originating in the origin O which exhibits a curvature radius R at detector level; d is the distance from the axis of the shower direction.

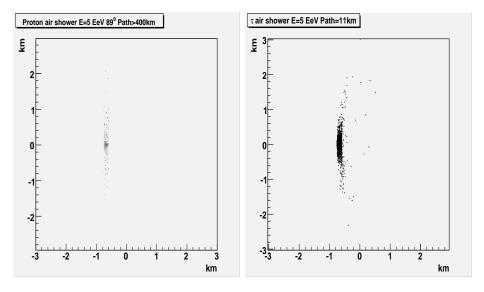


Fig. 8. Muon density produced in a time window of 500 ns at the detector location is estimated using the Aires simulation: atmospheric (left) and τ showers (right) have an energy of 5×10^{18} eV and are coming from the right side of the plots.

Different strategies can be combined to distinguish a τ shower from other particles originating from ordinary UHECRs:

- detector array pointing at different zenith angles (i.e. $\theta = 92^{\circ} 95^{\circ}$) and leaving the possibility to change the azimuth angle of each unit to enlarge the acceptance, (37);
- measure the particle density which is different for a "new" UHECR air shower with a depth² of about 400 g/cm² ($R \approx 10$ km), and an "old" one with a depth larger than 4000 g/cm² (R > 100 km);
- measure the direction of the shower axis and its vertex;
- measure the ratio between the short lived electromagnetic component and the long-lived muons of an air shower (the possibility to distinguish between these two components is still under study).

6 Tau shower reconstruction

A study of the tau shower reconstruction has been performed using Aires (26) and Corsika (38) Monte Carlo simulations. Tau shower Monte Carlo events with a zenith angle $\theta = 95^{\circ}$ have been generated and the detector array is assumed to lie on an inclined plane (i.e. mountain) of 45 degrees and positioned 10 km away from the ground where the τ is emerging. The conclusions are not strongly dependent on theta angle within 5 degrees. In the simulation we consider muons and electrons with energy greater than 300 MeV and 20 MeV

 $^{^{2}}$ The "shower depth" is the distance between the tau decay and the detector.

respectively. The identification of the shower core, if it is inside the array, is estimated by calculating the center of gravity of the shower with an accuracy of about 5 m. This is affected by an additional uncertainty of approximately 50 m due to the direction and inclination of the incoming shower, and to the exponential decrease of particle density. With an angular resolution of less than 1°, the intersection of the shower axis with the Earth's crust can be measured with an uncertainty of approximately 100 m.

The direction of the shower has been evaluated using a least squares fitting technique for a function describing the position (x, y, z) of the front of the shower and the recorded arrival time t_i at the detector site, with respect to the time of decay (t_0) of the tau, by minimizing

$$\chi^2 = \sum_{i=1}^{N} (x_i l + y_i m + z_i k - c(t_i - t_0))^2$$

where the sum includes all the towers and l, m, k are the direction cosines. Using the muons in the shower, the resulting zenith resolution is estimated to be of the order of 0.5° . This result is independent on the size of the subsection of the detector array, when an array grid of at least $100 \times 100 \text{ m}^2$ with spacing D = 25 m is set. It should also be remarked that each tower in the detector array is "blind" to particles coming from a direction that deviates of more than 7.5° from the pointing axis. Furthermore, if the shower is contained in the detector array, the shower front can be used to estimate its radius, i.e. distance of the decay point of the tau (or shower depth), and thus gain a further rejection of background events.

The possibility of detecting showers with the core outside the array will be considered due to the large acceptance of units, although the contamination due to background events may be larger. If the core is outside of the array the reconstruction efficiency is estimated to be of the same order even if not accurately evaluated.

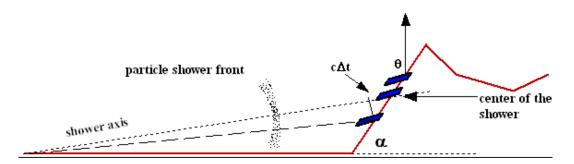


Fig. 9. Schematic drawing of the particle shower front impinging on the detector array.

7 Trigger

The detector array is composed by several units spread over an area of $1\text{km} \times 1\text{km}$. The remote location and the lack of easy communication links requires reliable low power electronics powered by solar panels, and trigger logic at each tower. Trigger algorithms, operating within each tower and between different towers, must be developed to suppress lower energy cosmic ray showers and retain the events of interest. A hierarchical event trigger can be used in order to keep the event rate within the limits of the data acquisition system. Correlation of more towers can provide a further rejection of air showers. Furthermore, the particle multiplicity from UHECRs is larger than in atmospheric showers. The timing information of the front of the shower can also be used to discriminate between the events of interest with short radius ($R \approx 10$ km), and the atmospheric air showers with much larger radius (R > 100km).

Following these criteria it is possible to address different physics issues and select τ showers, muon bundles or large zenith angle atmospheric interactions.

8 Test results with a detector prototype at Jungfraujoch Station, Switzerland

Measurements were performed at the High Altitude Jungfraujoch Station (3600 m a.s.l.) to understand detector characteristics and performance. These studies are also aimed at the understanding of the possible sources of background from inclined atmospheric showers at large zenith angles. The environment of this test was intentionally chosen to be worse than at the final experimental proposed site. At an altitude of 3600 m a.s.l. the electromagnetic component of vertical air showers is larger than at sea level, increasing the probability of contamination from background events. Studies of the detector performance with one module called *tower* at sea level were reported earlier (27).

Towers with different tile sizes have been installed: two are instrumented with tiles of dimensions $12.5 \times 12.5 \times 2$ cm³ and are placed parallel to each other about 50 cm apart, while another tower has tiles of $20 \times 20 \times 1.4$ cm³ and was installed at a distance of 20 m from the other two (Fig.10). The use of tiles with different sizes is aimed at the optimization of detector acceptance and time resolution. NIM and Camac modules with low threshold discriminators, high resolution Time-to-Digital converter (TDC), and Analog-to-Digital converter (ADC) were used to trigger the tracks and measure their time of flight. The readout electronics used in these measurements will be replaced by a customized board installed on each tower for the final design of the detector

array; using TDC-GPX by Acam, with its 80ps resolution, and MATACQ by DAPNIA/CEA, capable of a continuous sampling at 1GHz for 4/8 channels, for a memory depth of about 2500 points, it will be possible to implement a fully multi-hit solution for time, charge and pulse shape analysis within a $2.5\mu s$ window.

Each tower is composed of two parallel tiles (C1 and C2) of Kuraray scintillator mounted on an aluminum frame (Fig.11), and are placed at a distance Lwhich can be varied from 1.4 cm to 200 cm. The distance is set at L=160 cm to distinguish between up-going and down-going tracks and to reduce the background generated by "mini-showers", due to particles traversing the scintillator near the edges (27). The direction of the particles traveling through the tower can be determined by the measurement of the time of flight between the two tiles. The scintillators are read by a Hamamatsu H5873 photomultiplier tube (PMT) directly coupled to the scintillator through an optical connector, and without a light guide in order to minimize the time dispersion of the signal. The PMT has a low-voltage power supply and a transit time spread of less than 0.8 ns.



Fig. 10. Two towers located at the Jungfrajoch High Altitude Station.

8.1 Detector performance

A measurement aimed at determining the time resolution was performed using a single tower pointing at a zenith angle $\theta = 0^{\circ}$ and with a distance between tiles L = 160 cm; the difference of the signal arrival time at each of the two tiles, Δt_{12} , was recorded (Fig. 12). The intrinsic time resolution of the tower is measured by the spread of the distribution $\sigma \simeq 1.2$ ns. A similar time resolution was obtained when the two tiles were placed at a distance L = 1.4 cm.

In order to isolate the particles arriving longitudinally along the axis of the tower, selection cuts are applied to the charge collected by the two photomul-

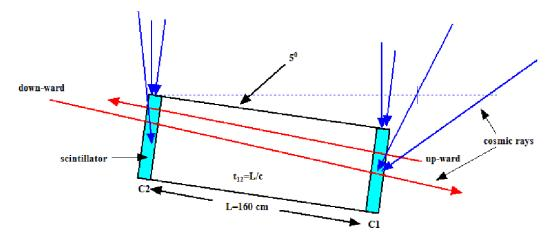


Fig. 11. Schematic view of a tower (not to scale). The up-going, down-going, and vertical tracks shown can be distinguished using the time-of-flight information.

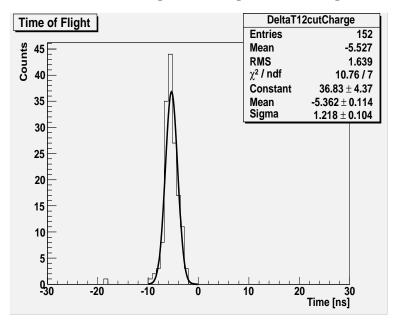


Fig. 12. Difference of time-of-flight (Δt_{12}) between C1 and C2, when the 20×20 cm² tiles are 160 cm apart.

tipliers. Orthogonally-traversing tracks deposit in the scintillator tiles approximately the same amount of energy, within Landau fluctuations. Asymmetrically deposited charges characterize background tracks: very low or very large amounts of deposited charge are associated to tracks traversing near the edges of the scintillator or to multiple tracks, respectively. These cuts were defined using the charge of vertical equivalent muons (CVEM). Data were collected using a coincidence of the signals in C1 and C2 with a gate of 70 ns. The light emitted by the scintillator has a cylindrical symmetry and the time resolution is determined by the first photons that reach the PMT, without any reflection on the edges. Photons hitting the corners of the tile will arrive at the PMT at a later time and, due to the reflections, will have a smaller charge at the

PMT's output.

8.2 Measurements

A measurement of the horizontal cosmic ray flux was performed using one tower with the tiles placed at a distance L=160 cm, and pointing at a zenith angle 95°. Thanks to its good time resolution, each tower is capable of distinguishing the particle direction between up-going and down-going tracks by measuring the time-of-flight between the two tiles. The two peaks at -5 ns and +5 ns correspond to up-going and down-going tracks, respectively (Fig. 13). The contamination of the events outside the two peaks is due to parallel tracks, most likely vertical, or to tracks where the particle hits an "inefficient region", i.e. a corner, of one of the tiles.

The contamination in the flux above 90 degrees is due to muon decays and can be eliminated by absorber material (lead) or, alternatively, by correlating information from distant towers. The suppression provided by the lead block is different for up-going and down-going tracks, and it is due to the shadow of the mountain which remove part of the down-going track flux.

A measurement of the cosmic ray flux was performed using two towers pointing at different zenith angles and compared to results from other experiments (Fig. 14). The detector sensitivity is 10^{-7} cm⁻²sec⁻¹sr⁻¹ at $\theta = 98^{\circ}$.

9 Conclusions

The study and the implementation of a detector array designed to measure the flux from UHE neutrinos has been discussed. Results using a detector prototype have also been presented. In the hypothesis of full mixing of $\nu_{\mu} \rightarrow \nu_{\tau}$, after two years of data-taking with the full detector array, about 10 events could be collected in the energy range $10^{17} - 10^{20}$ eV from AGN tau neutrinos, or an upper limit on the cosmic ray flux, as well as measurements of muon bundles at large zenith angles, could be achieved for other scenarios. Assuming that the neutrino energy spectrum follows a Fermi-like power law E^{-2} , the sensitivity with 3 years of observation is estimated to be about 60 eV cm⁻²s⁻¹sr⁻¹ in the energy range 10^{17-20} eV. This value would provide competitive upper limit with present and future experiments. We found also that, in the same time, this system can observe about one GZK neutrino event per km². Even if we have not investigated accurately cases in which the core of the shower is outside of the array, we expect the reconstruction efficiency not to decrease significantly. The proposed detector array is complementary to other

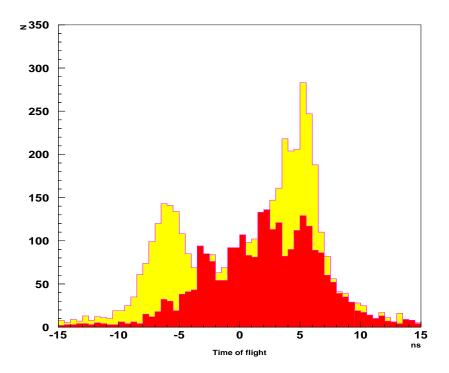


Fig. 13. Time-of-flight difference between two tiles Δt_{12} in a tower pointing at a zenith angle 95° when a lead block of 3-cm thickness is placed in front of one tile (yellow shade) and no lead is present (red shade). The two peaks at -5 ns and +5 ns correspond to up-going and down-going tracks, respectively. The peaks at -3, 0 and 3 ns are due to parallel tracks, most likely vertical, where one of them hits an "inefficient region", i.e. a corner, of one of the tiles.

experiments in this energy range, like Amanda or Antares. It is also more efficient than those experiments using "double-bang" or "lollipop" strategies which suffer from the inefficiency due to the need of detecting the hadronic shower from the initial ν_{τ} , where the τ track and a second cascade must be close to the detector. In terms of energy range, it is comparable to the Auger and NuTel experiments but the former has no large detection efficiency for taus emerging from the ground and the latter has only 10% of the duty cycle. A recent proposal that uses a fluorescence technique (25) will be competitive with this project in terms of detected events if two new telescopes pointing at a long chain of mountains are built.

Acknowledgments

During the writing of this paper we have benefited from discussions with several colleagues; among them J. Russ, J.F. Beacom, M.A. Huang.

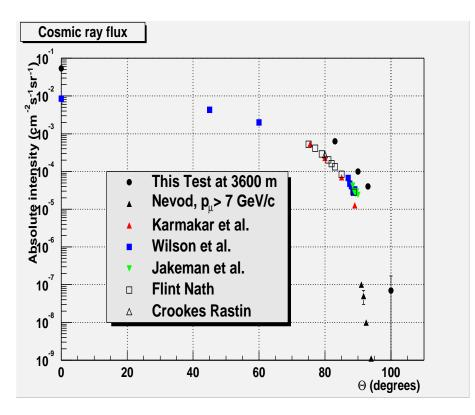


Fig. 14. Measurements of fluxes at several zenith angles in the High Altitude Jungfraujoch Station compared with results from other experiments at sea level, (39; 40; 41; 42; 43; 44).

References

- V.L. Ginzburg and S.I. Syrovatskii, "Origin of cosmic rays", The Macmillan Co., New York (1964).
- [2] S. Nagataki, Astrophys. J. 600 (2004) 883.
- [3] W. Bednarek, Astron. Astrophys. 407 (2003) 1.
- [4] A.D. Erlykin, T. Wibig and A.W. Wolfendale, New Journal of Physics 3 (2001) 18.
- [5] J. Arons, Astrophys. J. 589 (2003) 871.
- [6] W. Bednarek and R. J. Protheroe, Mon. Not. Roy. Astron. Soc. 302 (1999) 373, astro-ph/9802288.
- [7] V.K. Dubrovich, D. Fargion, M.Y. Khlopov. (Astropart. Phys. 22 (2004) 183.
- [8] K. Greisen, Phys. Rev. Lett. 16 (1966) 748; G.T. Zatsepin and V.A. Kuzmin, JETP Lett. 4 (1966) 78.
- [9] D. Elsaesser and K. Mannheim, Astropart. Phys. 22 (2004) 65, astro-ph/0405347.
- [10] M. Tekedat et al. (Agasa Collaboration), Astropart. Phys. 19 (2003) 447.
- [11] P. Niessen (for the Amanda Collaboration), astro-ph/0306209.
- [12] For example, http://icecube.wisc.edu
- [13] T. Abu-Zayyad et al. (High Resolution Fly's Eye Collaboration),

astro-ph/0208243.

- [14] The Pierre Auger Project Design Report by Auger Collaboration, FERMILAB-PUB-96-024.
- [15] D. DeMuth et al., Astropart. Phys. 20 (2004) 533.
- [16] X. Bertou et al., Astropart. Phys. 17 (2002) 183.
- [17] M. M. Guzzo and C. A. Moura, hep-ph/0504270.
- [18] Fargion, A. Aiello, R. Conversano, 26th ICRC, Salt Lake City, USA, HE.6.1.10, pp. 396398(1999)
- [19] D. Fargion, B. Mele, A. Salis. Astrophys. J. 517 (1999) 725, astro-ph/9710029.
- [20] D. Fargion, Astrophys. J. 570 (2002) 909.
- [21] D. Fargion, et. al; Astrophys. J. 613 (2004) 1285, hep-ph/0305128.
- [22] J.L. Feng et al., Phys. Rev. Lett. 88 (2002) 161102.
- [23] E. Zas, astro-ph/0504610.
- [24] J.F. Beacom et al., Phys. Rev. D 68 (2003) 093005.
- [25] Z. Cao, M.A. Huang, P. Sokolsky and Y. Hu, astro-ph/0411677.
- [26] S. J. Sciutto, Aires, "A system for air shower simulations" (v 2.8.0) March 2005.
- [27] M. Iori, A. Sergi and D. Fargion, astro-ph/0409159.
- [28] T. Gaisser and AM Hillas, Proceedings of the 15th ICRC, Plovdiv, Bulgaria, 8 (1977) 353.
- [29] J.F. Beacom, P. Crotty and E. W. Kolb, Phys. Rev. D 66 (2002) 021302.
- [30] K. Mannheim, Astropart. Phys. 3 (1995) 295.
- [31] R. J. Protheroe astro-ph/9607165.
- [32] F. W.Stecker and H. Salamon, Space Sci. Rev. 75 (1996) 341.
- [33] Dmitry, V. Semikoz and Gunter Sigl, JCAP 0404 (2004).
- [34] F. W. Stecker, C. Done, M. H. Salamon, and P. Sommers, Phys. Rev. Lett. 66 (1991) 2697.
- [35] K. Mannheim, Astropart. Phys. 3 (1995) 295.
- [36] J. P. Rachen, R. J. Protheroe, and K. Mannheim, Phys. Rev. D 63 (2001) 023003.
- [37] D. Fargion et. al., astro-ph/0501079
- [38] D. Heck and J. Knapp, "Extensive Air Shower Simulation with Corsika", v 6.204, July 2005.
- [39] Nevod Collaboration 29th Int Conference Pune 2005 101-104.
- [40] N.L. Karmakar A. Paul and N. Chaudhuri, Nuovo Cimento B17 (1973) 173.
- [41] B.C. Wilson, Can. J. Phys. 37 (1959) 19.
- [42] D. Jakeman et al. Can J. Phys. 34 (1956) 432.
- [43] R.W. Flint, R.B. Hicks and S. Standil, Can J. Phys. 50 (1972) 843.
- [44] J.N. Crookes and B.C. Rastin, Nucl. Phys. B39 (1972) 493.
- [45] P. Bhattacharjee, G. Sigl, Physics Report 327(2000) 109-247