The old anticentre open cluster Berkeley 32: membership and fundamental parameters^{\star}

V. D'Orazi¹[†], A. Bragaglia², M. Tosi², L. Di Fabrizio³ and E. V. Held⁴

¹ Dipartimento di Astronomia, Università di Bologna, via Ranzani 1, 40127 Bologna (Italy)

² INAF-Osservatorio Astronomico di Bologna, via Ranzani 1, 40127 Bologna (Italy)

³ Fundación Galileo Galilei - INAF Calle Alvarez de Abreu 70, 38700 Santa Cruz de La Palma, TF (Spain)

⁴ INAF-Osservatorio Astronomico di Padova, vicolo dell'Osservatorio 5, 35122 Padova (Italy)

ABSTRACT

We have obtained medium-low resolution spectroscopy and BVI CCD imaging of Berkeley 32, an old open cluster which lies in the anticentre direction. From the radial velocities of 48 stars in the cluster direction we found that 31 of them, in crucial evolutionary phases, are probable cluster members, with an average radial velocity of +106.7 ($\sigma = 8.5$) km s⁻¹.

From isochrone fitting to the colour magnitude diagrams of Berkeley 32 we have obtained an age of 6.3 Gyr, $(m - M)_0 = 12.48$ and E(B - V) = 0.10. The best fit is obtained with Z=0.008. A consistent distance, $(m - M)_0 \simeq 12.6 \pm 0.1$, has been derived from the mean magnitude of red clump stars with confirmed membership; we may assume $(m - M)_0 \simeq 12.55 \pm 0.1$

The colour magnitude diagram of the nearby field observed to check for field stars contamination looks intriguingly similar to that of the Canis Major overdensity.

Key words: Open clusters and associations: general – open clusters and associations: individual: Berkeley 32 – Hertzsprung-Russell (HR) diagram

1 INTRODUCTION

Open clusters (OCs) are an important population of the disc of our Galaxy and may be used to trace its properties (e.g., spiral structure, kinematics, age and age distribution, metallicity, etc; see Friel 1995 for a review). In particular, by studying the old component of the OC population we may be able to trace the disc properties at all epochs since its formation, and to derive its evolution. The number of known – and well studied – old OCs has steadily grown in recent years; what we still miss is a populous sample analyzed in a complete and homogeneous way to derive the cluster properties like membership, age, distance, reddening, and (detailed) chemical abundances using both photometric and low- and high-resolution spectroscopic data.

We have therefore undertaken a project devoted to precise and homogeneous derivation of the fundamental properties of a large and well chosen sample of old open clusters. The goal of our project is to get insight on the formation and chemical enrichment mechanisms of the Galactic disc. A description of the motivations of our program, and a status report of its photometric part are given in Bragaglia & Tosi (2006).

As part of this project, we present here a study of Berkeley 32 (Be 32), an old anticentre open cluster, with coordinates $\alpha_{2000} = 06^{h}58^{m}07^{s}$, $\delta_{2000} = +06^{\circ}25'43''$, and $l = 208^{\circ}$, $b = +4.4^{\circ}$. We have obtained medium resolution spectra of about 50 stars to derive the membership, as we have recently done for Berkeley 29 (Bragaglia, Held & Tosi 2005), while B, V, I CCD images are used to derive age, distance, reddening, and approximate metallicity.

The cluster has already been studied by several authors. Scott et al. (1995) obtained low-resolution spectra and measured radial velocities of 14 stars, finding that 10 of them were cluster members and obtaining an average velocity of 101 km s⁻¹, with an error of 10 km s⁻¹. These velocities were adopted also by Friel et al. (2002), who determined metallicities - with an individual error of about 0.1 dex - and found an average [Fe/H] = -0.5.

Kaluzny & Mazur (1991) obtained U, B, V and Washington photometry of Be 32; combining different methods, like the Morphological Age Ratio (see Sect. 3), the comparison to well studied clusters like NGC 188 and M 67, and main sequence fitting, they determined that Be 32 has an age of about 6 Gyr, a metallicity [Fe/H] = -0.37 ± 0.05 , reddening E(B - V) = 0.16, and distance modulus $(m - M)_V = 12.95 \pm 0.15$. Richtler & Sagar

^{*} Based on observations made with the Italian Telescopio Nazionale Galileo (TNG) operated on the island of La Palma by the Fundación Galileo Galilei of the INAF (Istituto Nazionale di Astrofisica) at the Spanish Observatorio del Roque de los Muchachos of the Instituto de Astrofisica de Canarias.

[†] E-mail: valentina.dorazi@studio.unibo.it (VDO), angela.bragaglia@bo.astro.it (AB), monica.tosi@bo.astro.it (MT), difabrizio@tng.iac.es (LDF), held@pd.astro.it (EVH)

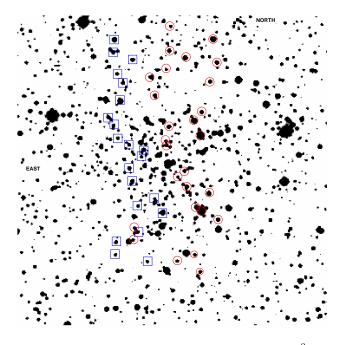


Figure 1. A 20 seconds V exposure on Be 32 ($9.4 \times 9.4 \text{ arcmin}^2$). The stars observed with MOS at DOLORES are indicated by red circles and blue boxes for Mask 1 and 2, respectively.

(2001), working with V, I data, reached similar conclusions; they employed isochrone fitting and red clump luminosity to derive an age of 6.3 Gyr, [Fe/H] ~ -0.20 , E(B - V) = 0.08, and true distance modulus $(m - M)_0 = 12.60 \pm 0.15$. Finally, Hasegawa et al. (2004) observed Be 32 (that they indicate with the alternative name of Biurakan 8) as part of a survey of 14 anticentre clusters; their B, V, I photometry is of somewhat lower quality, and results they derive from isochrone fitting and morphological parameter indicators are not in perfect agreement, but they confirm that Be 32 is among the oldest OCs.

The paper is organized as follows: observations and reductions are described in Section 2, the CMDs are presented in Section 3, together with results on isochrone fitting; the radial velocities and memberships are derived in Section 4; a summary can be found in Section 5.

2 OBSERVATIONS AND DATA REDUCTION

2.1 Photometry

Our data were acquired at the Italian Telescopio Nazionale Galileo, on the Canary Islands, using DOLORES (Device Optimized for the LOw RESolution), a focal reducer capable of imaging and low resolution spectroscopy, on UT 2000 November 26, and UT 2004 February 14. DOLORES mounts a 2k Loral thinned and back-illuminated CCD, with scale of 0.275 arcsec pix⁻¹, and a field of view of 9.4×9.4 arcmin². We observed two fields, one centered on the cluster (see Fig. 1) and a second one about 20 arcmin away, to determine the level of field star contamination.

For each field, Table 1 lists the date of the observation together with the filters used and other relevant information. Seeing conditions were better for the short exposures taken in 2004; however, since this is a rather loose field, even modest seeing did not represent a problem for our photometry. We did not have any shutter

Table 1. Log of the photometric observations.

Filter	Date (dd mm yy)	UT	Exp (sec)	Airmass	Seeing ('')					
Berk	eley 32: α_{2000}	$= 06^{h} 58^{m} 0$	$07^{s}, \delta_{200}$	$00 = +06^{\circ}$	25'43''					
B	26 11 2000	03:39:38	600	1.081	2.34					
B	26 11 2000	03:36:59	40	1.082	2.20					
B	14 02 2004	20:41:59	5	1.210	1.19					
V	26 11 2000	02:47:20	480	1.118	1.79					
V	26 11 2000	02:43:45	20	1.122	1.65					
V	14 02 2004	20:37:08	2	1.223	1.38					
Ι	26 11 2000	03:03:45	480	1.100	1.98					
Ι	26 11 2000	03:01:26	20	1.102	2.06					
Ι	14 02 2004	20:39:33	1	1.216	0.96					
Contr	Control field: $\alpha_{2000} = 06^h 57^m 27^s, \delta_{2000} = +06^{\circ} 08' 26''$									
B	26 11 2000	04:01:50	600	1.085	2.20					
B	26 11 2000	03:56:01	240	1.084	1.93					
B	26 11 2000	03:53:21	40	1.083	1.93					
V	26 11 2000	04:20:18	300	1.094	1.93					
V	26 11 2000	04:16:15	120	1.091	2.06					
V	26 11 2000	04:14:09	20	1.090	2.48					
I	26 11 2000	04:34:15	300	1.105	1.93					
I	26 11 2000	04:30:20	120	1.101	1.93					
Ι	26 11 2000	04:28:00	20	1.099	1.93					

timing problems, since they arise only below 0.1 s with this instrument and even our shortest exposure time was 10 times longer.

The reduction procedure is the same adopted in the other papers of this series, and details can be found e.g., in Tosi et al. (2004) or Di Fabrizio et al. (2005). Standard IRAF¹ routines were utilized for pre-reduction, and the IRAF version of the DAOPHOT-II package (Stetson 1987, Davis 1994) was used with a quadratically varying point spread function (PSF) to derive positions and magnitudes for the stars. Output catalogues for each frame were aligned in position and magnitude, and final (instrumental) magnitudes were computed as weighted averages of the individual values.

Aperture correction to bring the PSF magnitudes on the same scale of the aperture magnitudes, i.e. the same of the standard stars, was computed for each relevant frame. The corrections range from about -0.15 to -0.35 mag.

We observed the standard areas PG0231+051 and Rubin 149 (Landolt 1992) and derived the calibration equations assuming the average extinction coefficients for the site, as given in the site web pages (www.tng.iac.es: $\kappa_B = 0.25$, $\kappa_V = 0.15$, $\kappa_I = 0.07$):

$$B = b + 0.0548 \times (b - v) + 1.464 \ (rms = 0.012)$$
$$V = v - 0.1448 \times (b - v) + 1.294 \ (rms = 0.027)$$
$$V = v - 0.0933 \times (v - i) + 1.270 \ (rms = 0.021)$$
$$I = i + 0.0228 \times (v - i) + 0.846 \ (rms = 0.021)$$

where b, v, i, are the aperture-corrected instrumental magnitudes, after further correction for extinction and for exposure time, and B, V, I are the output magnitudes, calibrated to the Johnson-Cousins standard system.

Finally, we determined our completeness level in each band using extensive artificial stars experiments (see Tosi et al. 2004), whose results are given in Table 2.

¹ IRAF is distributed by the National Optical Astronomical Observatory, which are operated by the Association of Universities for Research in Astronomy, under contract with the National Science Foundation

Table 2. Completeness level for the central and external fields; mag is the calibrated magnitude $(B, V \text{ or } I, \text{ calibrated with the equations given in the text, and assuming <math>b - v$ and v - i = 1).

mag	$c_B c_V c_I$ (central field)			$c_B c_V c_I$ (external field)			
16.00	1.00	1.00	1.00	1.00	1.00	1.00	
16.50	0.97	0.95	0.92	1.00	0.99	0.95	
17.00	0.89	0.87	0.88	0.99	0.98	0.94	
17.50	0.87	0.85	0.85	0.97	0.97	0.92	
18.00	0.80	0.81	0.78	0.97	0.94	0.87	
18.50	0.74	0.69	0.68	0.96	0.93	0.84	
19.00	0.67	0.59	0.54	0.93	0.93	0.73	
19.50	0.52	0.45	0.37	0.91	0.90	0.52	
20.00	0.33	0.28	0.21	0.89	0.86	0.29	
20.50	0.16	0.10	0.09	0.85	0.78	0.11	
21.00	0.07	0.05	0.03	0.69	0.58	0.04	
21.50	0.02	0.01	0.01	0.42	0.32	0.01	
22.00	0.00	0.00	0.00	0.22	0.15	0.00	
22.50	0.00	0.00	0.00	0.07	0.05	0.00	

We also checked out photometry against the studies of Kaluzny & Mazur (1991) and Richtler & Sagar (2001), finding a very good agreement. The stars in common, about 800 with Kaluzny & Mazur (1991) and 1700 with Richtler & Sagar (2001), respectively, cover the whole interval in magnitude and colours. They have a mean difference (our photometry minus literature) of $\Delta B = -0.003 \ (\sigma=0.070), \ \Delta V = -0.015 \ (\sigma=0.061), \ for Kaluzny & Mazur (1991) and \ \Delta I = -0.011 \ (\sigma=0.101), \ \Delta V = +0.015 \ (\sigma=0.072) \ for Richtler & Sagar (2001) (i.e., we are intermediate between the two photometries in V). No trends with magnitude or colour are present.$

2.2 Spectroscopy

The targets for the spectroscopic observations were selected from the preliminary photometry of images taken during our first run, trying to sample the relevant evolutionary phases: red giant branch (RGB), red clump (RC), upper main sequence (MS) and mainsequence Turn-Off (TO) point. We also added two stars near the RGB tip, taken from published catalogues (stars 2 and 4 in Kaluzny & Mazur 1991). These stars are too bright for the exposure times of our first photometric images and only one of them was later completely recovered in our second run. A few probable field stars, based on the preliminary colour-magnitude diagram, were also included as a check. The spectra were acquired using the Multi Object Spectroscopy (MOS) facility of DOLORES on UT February 14, 16, 17 2004; 4 exposures were take with the first mask, and 3 with the second one (see Table 3), using the VPH grism centered on H α and a 1".1 slit (resolution 1.36 Å, or $\mathcal{R} \simeq 4800$). The full wavelength range of our spectra is 680 Å, but in Fig. 2 only a region centred on $H\alpha$ is shown. The configuration is the same already used for Berkeley 29 (Bragaglia et al. 2005), as is the reduction procedure.

Given the much better S/N of most of the present spectra (see Fig. 2 for some representative cases with S/N about 25, 75, 125, 150 from bottom to top), a different strategy was instead adopted to derive the radial velocity (RV). To this end we used the task *rvidlines* in IRAF with a list of about 35 lines, mostly of iron, and comprising $H\alpha$, the only line always visible in all spectra, even at very low S/N and/or high temperature. The formal error of the velocities mea-

Table 3. Log of the spectroscopic observations

MASK	Date (dd mm yy)	UT (beginning)	Exp (sec)	Airmass
mask1_a	14 02 2004	21:12:01	1200	1.146
mask1_b	14 02 2004	21:40:38	1200	1.106
mask1_c	14 02 2004	22:06:15	1800	1.086
mask1_d	14 02 2004	22:42:54	1800	1.081
mask2_a	16 02 2004	02:11:49	1200	1.833
mask2_b	16 02 2004	02:37:07	1200	2.159
mask2_c	17 02 2004	02:11:09	1200	1.868

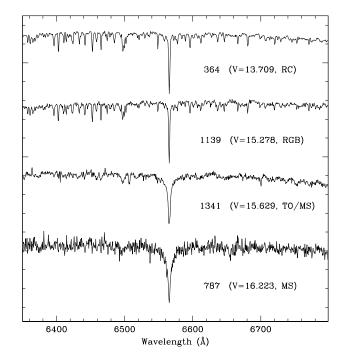


Figure 2. A few representative spectra, shifted for clarity; from top to bottom we show a RC, a RGB and two TO/MS stars

sured by *rvidlines* is of about 5 km s⁻¹. The observed velocities were corrected to heliocentric, and averaged (see Section 4).

3 THE COLOUR-MAGNITUDE DIAGRAMS

The final photometric cluster catalogue² includes 2031 objects; 1541 of them are identified in all 3 filters, 1576 at least in B and V and 1996 at least in V and I. Similarly, the external field catalogue has 1398 objects (1031 of them with magnitudes in all 3 bands, 1069 at least in B and V, and 1348 in V and I). The corresponding CMDs are shown in Fig. 3, where we also anticipate results on membership, described in Sect. 4. Pixel coordinates for all Be 32 stars were transformed to equatorial coordinates using software written by P. Montegriffo; we used a linear relation, and residuals have a rms of about 0.15 arcsec in both coordinates.

Some disc star contamination is noticed in the cluster CMD,

² The catalog can be obtained in electronic form through the BDA (Mermilliod 1995) at http://www.univie.ac.at/webda/new.html

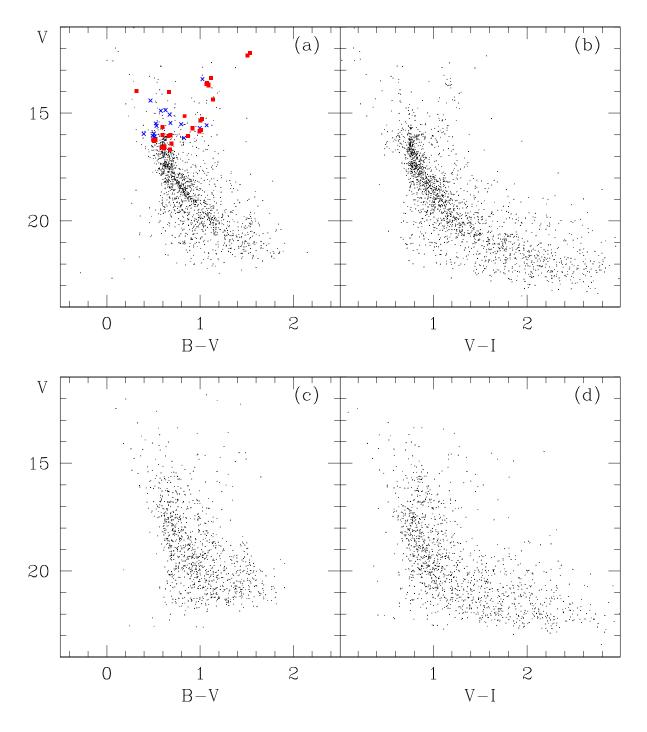


Figure 3. (a) and (b) CMD for Be 32 based on our central field. The main sequence and red clump of the cluster are easily discernible. We indicate, only in (a) for clarity, the position in the CMD of the stars observed with DOLORES; (red) filled squares and (blue) crosses indicate members and non members, respectively, on the basis of their RVs (see Sect. 4). (c) and (d) The CMD for the control field.

yet we are able to locate the TO and RC at $V \simeq 16.0$, $B - V \simeq 0.6$, $V - I \simeq 0.7$, and $V \simeq 13.7$, $B - V \simeq 1.1$, $V - I \simeq 1.2$, respectively. Most stars falling out of the main features are contaminating field objects, but there are a few ones, brighter than the TO and bluer than the RGB, that may instead be blue stragglers; they are worth of further examination. Furthermore, an accurate measurement of the RC mean magnitude is obtained using the 4 RC stars with spectroscopically confirmed membership (see next

Section). We derive $\langle V \rangle = 13.66$ (r.m.s. = 0.05) and $\langle I \rangle = 12.53$ (r.m.s. = 0.04), where the errors are the standard deviations of the measurements.

Be 32 appears to be old; a first measure of its age can be obtained through morphological age indicators, like the Morphological Age Index (MAI: Janes & Phelps 1994), based on the difference in magnitude between the TO and the RC (δV), or the Morphological Age Ratio (MAR: Anthony-Twarog & Twarog 1985), which

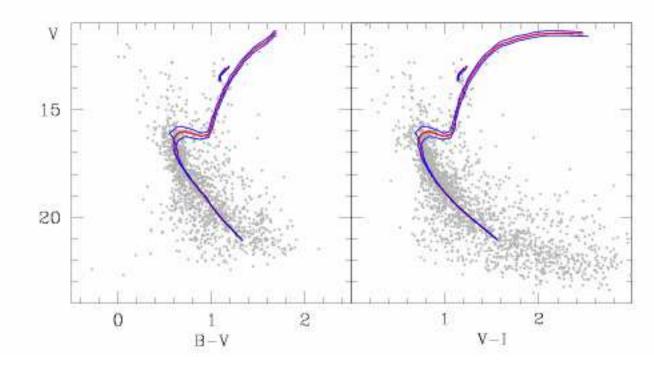


Figure 4. Best fit isochrones for Be 32, obtained with Z = 0.008, E(B - V) = 0.10, $(m - M)_0 = 12.48$, age = 6.3 Gyr. Also shown are the two bracketing ages, 5.0 and 7.9 Gyr, which produce a worse fit.

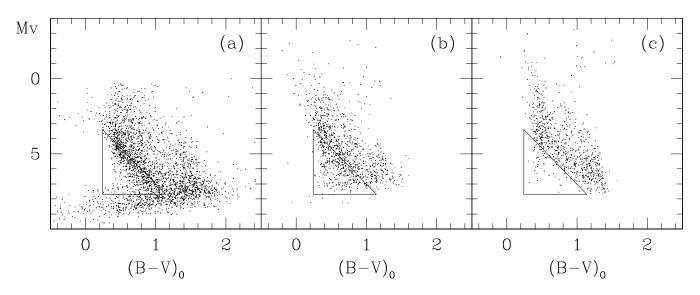


Figure 5. The absolute magnitude versus dereddened colour diagrams for: (a) CMa [using $(m - M)_0=14.5$, E(B - V) = 0.10 from (Bellazzini et al. 2004)], plotting only the fraction of stars implied by the different areas; (b) our external field [using $(m - M)_0=13.4$, E(B - V) = 0.3: this reddening value compares very well with the one derived in the Schlegel et al. 1998 maps, which is 0.295 mag in this direction]; (c) the Besançon model, computed on an equal-area field, shifted as our field and adopting the completeness of our data. The lines on the blue of the MS indicate the regions of the CMDs we are comparing.

also takes into account the difference in colour between the two points. From our data we obtain $\delta V \simeq 2.3$ and $\delta (B - V) \simeq$ 0.65; these figures have an attached uncertainty of about 0.1 mag, since the actual TO and RC points are difficult to locate in a diagram contaminated by field stars (even if we were helped by the membership information of selected stars). They translate into ages of about 6 Gyr using the MAI, and between 5 and 7 Gyr using the original (Anthony-Twarog & Twarog 1985) and the revised (Anthony-Twarog & Twarog 1989) calibrations of the MAR, respectively. Our measure is in good agreement with the age derived both from morphological age parameters and isochrone fitting by Richtler & Sagar (2001). This has to be taken as a first indication of the cluster age, but is substantiated also by the results by Salaris et al. (2004). They calibrated a similar method, that makes also use of information on the metallicity; using the literature values of $\delta V = 2.4$ and [Fe/H]=-0.50, they derived a very similar age of 5.91 Gyr.

We have fitted our data with isochrones, using the models of Bertelli et al. (1994), since they come from the same set of evolutionary tracks that we have already successfully used in our works (Bragaglia & Tosi 2006 and references therein). We tried three different values of metallicity, Z = 0.02 (i.e., solar abundance), Z = 0.008 (corresponding to [Fe/H] $\simeq -0.4$) and Z = 0.004 (corresponding to [Fe/H] $\simeq -0.7$). The first and last sets of isochrones did not fit well our data, while isochrones with Z = 0.008 provided a good fit. This is in agreement with the most recent determination of the cluster metallicity [Fe/H] = -0.50 (Friel et al. 2002).³ The results of the best fit, obtained with E(B - V) = 0.10, $(m - M)_0 = 12.48$ and age = 6.3 Gyr (and Z=0.008), are shown in Fig. 4.

An independent estimate of the distance has been derived by an empirical comparison of the RC in Be 32 with the RC level in open clusters with similar properties and well established distance (see Bragaglia et al. 2005, for details). We chose as template cluster Mel 66, an open cluster for which Sarajedini (1999) reports [Fe/H] = -0.35 and an age 4.5 Gyr, hence quite similar to Be 32. Since the metallicities of Be 32 and Mel 66 are indistinguishable within the uncertainties, there is no need to correct for the dependence of the RC luminosity on metallicity. Instead, we applied a small correction for population effects to the V and I luminosity of the RC assuming that Be 32 is 2 Gyr older than Mel 66, and using the calculations of Girardi & Salaris (2001). The correction is of the order 0.07 mag (for Z = 0.008) and implies luminosities $M_V = 0.81$ and $M_I = -0.27$ for the red clump of Be 32.

With this population correction, and assuming a reddening $E(B-V) = 0.10 \pm 0.05$ from our isochrone fit, we obtained an extinction-corrected distance modulus $(m-M)_0=12.54 \pm 0.16$ using $V_{\rm RC}$ and $(m-M)_0=12.62 \pm 0.09$ from $I_{\rm RC}$, where the errors mainly reflect the uncertainty on the reddening.

These results do not differ very much from the literature ones (see Introduction). We defer any further comparison until a refinement of our results is obtained using a synthetic CMD technique.

The CMD of the external field appears to be composed by (at least) two populations: a broad young main sequence of field stars, crossing diagonally the diagram, and a second more concentrated sequence fainter and bluer than the Be 32 main sequence. The latter does not seem, at first sight, completely ascribable to the "normal" disc population, as described, e.g., by the Besançon Galactic model by Robin et al. (2003). A thorough discussion is beyond the purposes of the present paper (and the possibilities of our data), but we consider it useful to further check whether we could be seeing some extra-disc component. Given the position of our field $(l = 208^{\circ}, b = +4.1^{\circ})$ and the distances involved we cannot have intercepted directly the Monoceros Ring (e.g., Newberg et al. 2002, Ibata et al. 2003). This feature of the Galactic disc has also been suggested (Martin et al. 2004) to be associated to an over density in star counts that could represent the remnant of a dwarf galaxy (Canis Major, CMa). While the existence of the Ring itself is not disputed, the reality of CMa has however been challenged, for instance, by Momany et al. (2004) who attribute the over density to the Galactic Warp. We present in Fig. 5 a comparison of our data [Fig. 5(b)] to what is thought to be the CMD of CMa [(Bellazzini et al. 2004), Fig. 5(a)], and to the modeled disc popu-

 3 Preliminary analysis of the FLAMES-UVES spectra (see next Section) also indicate a metallicity similar to Z = 0.008

lation [Fig. 5(c)]. All CMDs have been scaled to absolute magnitudes and dereddened colours by correcting for the values given in the caption. The apparently better agreement between the CMDs in panels (a) and (b) suggests that we might be seeing a portion of the disrupting CMa (see also Bellazzini et al. 2006).

To say something more definitive, further investigations would be required, involving e.g. precise radial velocities of lower MS stars, to be compared to the ones that are being derived in the direction of CMa and of several Ring positions. As indicated in the next section, our field stars have an average RV of about 43 km s⁻¹ (with an rms of 28 km s⁻¹), similar to that of the disc stars in the same direction, as deduced from the Besançon model (33 km s⁻¹, with an rms of 28). However, our velocities refer to stars much brighter than those of the faint blue CMD feature which might correspond to extra-disc components. The bright stars of our sample are most likely field objects absolutely compatible with the model in Fig. 5(c).

4 RADIAL VELOCITIES: MEMBERSHIP

We obtained RVs for 48 of the 49 objects observed; one star near the TO had very low S/N spectra and we did not determine its RV. We averaged the 4 or 3 values for the stars in Mask1 and Mask2, respectively, after applying the heliocentric corrections. These average values are given in Table 3, together with their r.m.s. The RV for star 1502 was determined independently for both masks (heliocentric RV= 66.92 and 78.37 km s⁻¹ for Mask1 and Mask2, respectively), and we give here the average of the two values. Given the precision expected on the basis of the resolving power, the internal errors of the RV measures, the standard deviations of the means, and this last result, we may safely attach an average error of \pm 5 km s⁻¹ to our velocities.

Results of our RV study are summarized in Fig. 6. Panel (a) shows all the measured RVs, and the derived mean cluster velocity, after elimination of all probable field objects (the limit at RV = 85 km s⁻¹ is equivalent to a 2.5σ clipping). Panel (b) is a histogram indicating the mean RV and the tail of field stars. The average cluster velocity derived from our data is $\langle RV \rangle = 106.7$ km s⁻¹ (rms 8.5 km s⁻¹, 31 stars).

We have six stars in common with Scott et al. (1995), who derived RVs with a precision of about 10 km s⁻¹. The RVs are in good agreement (see Table 3), with an average difference (MOS minus Scott et al. 1995) of about 6 km s⁻¹, that becomes about 3 km s⁻¹ excluding the most discrepant star.

We have used the membership information based on our RVs to select RGB and RC stars to be observed with FLAMES-UVES (R $\simeq 40000$) at the ESO Very Large Telescope in January 2005. The preliminary UVES measurements of the RVs of six stars in common are in very good agreement with the present values (P. Sestito, private communication): Δ RV(MOS-UVES) = 2.53 (σ = 4.92) km s⁻¹, with the difference being dominated by 1 star (without it, we have Δ RV = 0.80, σ = 2.78 km s⁻¹).

5 SUMMARY

We have presented a photometric and spectroscopic study of stars in the old open cluster Berkeley 32. The main results are the following:

(i) Analysis of the cluster CMDs confirms that this is an old,

Table 4. Radial velocities of stars in Berkeley 32. The first column shows the ID number in our photometry, KM and RS indicate the corresponding identifier in Kaluzny & Mazur (1991) and Richtler & Sagar (2001) respectively; RA and Dec are the equatorial coordinates at J2000; RV is the heliocentric radial velocity and σ is the standard deviation from the mean RV; RV_{SFJ} is the radial velocity in Scott et al. (1995). The magnitudes come from our catalogue (except for star 2689 - which we measured only in *B* and *I* - where *B*, *V* come from Kaluzny & Mazur 1991). The last column indicates the membership status (C for cluster member, F for field stars). The ordering reflects the position of the apertures in each of the two masks. Star 1502 was observed in both masks, and the RV given here is the average value.

Star	KM	RS	RA(2000) (h:m:s)	Dec(2000) (d:m:s)	RV (km s ⁻¹)	σ (km s ⁻¹)	$ m RV_{SFJ}$ (km s ⁻¹)	В	V	Ι	М
Mask 1											
345		563	6:58:06.351	6:22:45.72	88.44	9.64		16.804	16.298	15.662	С
18	351	1720	6:58:04.037	6:22:58.04	111.84	6.00		16.728	16.066	15.243	С
408	161	525	6:58:12.034	6:23:26.65	116.47	2.86		17.166	16.581	15.811	С
465	116	488	6:58:11.861	6:23:49.03	39.29	5.43		16.975	16.148	15.241	F
500	49	1243	6:58:01.030	6:24:06.63	39.54	1.29		16.337	15.334	14.275	F
2689	2		6:58:03.398	6:26:49.89	106.57	4.46	102	13.733	12.201		С
550	26	446	6:58:03.840	6:24:30.16	62.76	4.77		14.879	14.412	13.849	F
605	27	416	6:58:02.269	6:24:56.76	104.48	1.75	109	15.511	14.372	13.177	С
1341	57	1179	6:58:05.104	6:25:10.52	105.95	7.00		16.224	15.629	14.888	С
1523	236		6:58:06.244	6:25:28.58	115.92	4.50		17.359	16.682	15.928	С
698	75	357	6:58:05.417	6:25:40.24	107.61	5.18		16.840	15.846	14.798	С
737	16	1685	6:58:06.945	6:25:56.45	106.91	3.07	93	14.672	13.597	12.478	С
787	19	318	6:58:03.095	6:26:16.08	112.61	3.39	87	14.800	13.709	12.564	С
110	82	292	6:58:07.836	6:26:37.71	70.30	4.60		16.359	15.962	15.509	F
1556	4		6:58:03.182	6:24:22.32	104.55	4.04	98	13.830	12.321	10.773	С
895	39	1650	6:58:07.459	6:27:05.82	-22.78	7.70		15.739	15.065	14.326	F
1393	12	1948	6:58:04.223	6:27:17.15	105.69	4.87		14.492	13.375	12.203	С
1535	62	1642	6:58:03.247	6:27:34.16	106.09	3.77		16.620	15.699	14.452	С
1502	58	963	6:58:09.303	6:28:05.80	72.65	5.72		16.120	15.588	14.841	F
169	51	1629	6:58:02.148	6:28:33.11	42.46	5.82		16.002	15.476	14.750	F
173	61	1626	6:58:09.894	6:28:41.84	59.85	2.33		16.690	15.693	14.594	F
1079	167	911	6:58:07.857	6:28:56.51	105.19	2.58		17.164	16.544	15.766	С
1101	35	1616	6:58:01.273	6:29:10.52	74.43	3.88		15.485	14.855	14.068	F
186	22	2220	6:58:05.383	6:29:19.28	85.57	13.81		14.290	13.972	13.506	С
1139	44	1866	6:58:07.474	6:29:32.61	103.20	2.22		16.299	15.278	14.153	С
1183		1851	6:58:01.771	6:29:55.30	30.77	4.47		14.450	13.425	12.282	F
					Mask 2						
343		565	6:58:10.213	6:22:44.68	64.03	4.62		16.585	16.071	15.424	F
364		2269	6:58:14.334	6:22:57.83	105.93	5.04		16.726	16.223	15.573	С
1574	178		6:58:14.227	6:23:22.25	91.45	12.17		17.104	16.410	15.605	С
445	53	1274	6:58:11.509	6:23:41.66	29.41	2.15		16.313	15.515	14.654	F
533	17	456	6:58:08.244	6:24:19.55	109.97	1.18	115	14.754	13.667	12.540	С
57	81	442	6:58:11.428	6:24:32.32	34.31	0.63		16.449	15.945	15.314	F
577	172	1715	6:58:09.296	6:24:46.16	116.44	8.24		17.245	16.633	15.936	С
666	71	1702	6:58:12.186	6:25:20.83	109.10	1.73		16.794	15.783	14.718	С
710	41	1691	6:58:12.586	6:25:44.94	106.39	3.43		15.968	15.135	14.171	С
97	129	1680	6:58:11.008	6:26:06.94	121.55	5.11		16.778	16.254	15.650	С
799	50	2239	6:58:10.734	6:26:21.16	109.96	2.55		16.354	15.348	14.263	С
822	91	302	6:58:12.609	6:26:30.27	123.18	10.31		16.605	16.010	15.276	С
113	97	1661	6:58:14.080	6:26:43.09	109.65	4.59		16.930	16.060	15.056	С
898	99	1027	6:58:14.622	6:27:08.11	45.79	9.66		16.533	16.041	15.412	F
1394	59	238	6:58:15.315	6:27:23.25	73.75	1.25		16.633	15.564	14.415	F
997	18	974	6:58:13.758	6:27:54.78	108.07	4.12	105	14.730	13.661	12.534	С
166	52	1895	6:58:13.477	6:28:29.70	-10.49	3.42		16.138	15.456	14.545	F
1070	96	157	6:58:14.201	6:28:47.59	102.63	3.22		16.697	16.012	15.185	С
183	36	2221	6:58:12.193	6:29:14.95	18.79	5.15		15.463	14.884	14.142	F
1135	64	115	6:58:14.727	6:29:29.77	105.12	3.27		16.621	15.701	14.689	С
199		1605	6:58:14.580	6:29:53.84	94.30	4.85		14.683	14.018	13.252	С

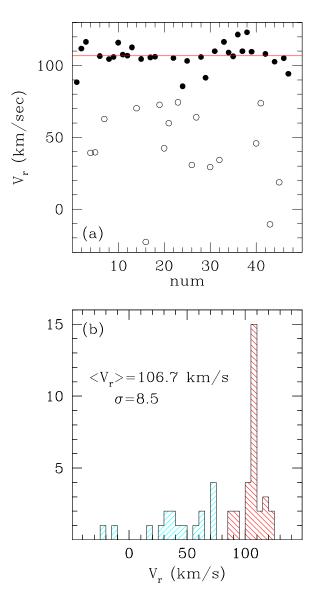


Figure 6. (a) Heliocentric radial velocities for all spectra: filled circles indicate cluster members ($RV > 85 \text{ km s}^{-1}$, and open circles are field stars. (b) Histogram of the RVs; red and light blue shadings of different slanting indicate the cluster and field stars distributions, respectively.

nearby, rather metal-poor cluster (age \simeq 6 Gyr, $(m - M)_0$ = 12.48, E(B - V) = 0.10, Z = 0.008).

(ii) An analysis of the mean luminosity of RC stars provides an independent confirmation of this distance to Be 32, yielding $(m - M)_0 \simeq 12.6 \pm 0.1$.

(iii) The CMD of the comparison field looks similar to the one of CMa, i.e. of the proposed originator of the Anticentre Ring.

(iv) Membership of 48 stars in the cluster directions has been determined on the basis of their RV.

(v) The cluster average RV has been measured: 106.7 km s⁻¹, rms of 8.5 km s⁻¹, based on 31 member stars.

Further work on this interesting cluster is foreseen, starting from the present results: for instance, the information on membership will be useful when analyzing Be 32 with the synthetic CMD technique and the B, V photometry in deriving atmospheric parameters of stars observed with high resolution spectroscopy.

ACKNOWLEDGMENTS

We thank M. Bellazzini and S. Zaggia for valuable discussions on CMa and P. Montegriffo for his very useful software. We gratefully acknowledge the use of the BDA by J.-C. Mermilliod. This project has been partially supported by the Italian MIUR, under PRIN 2003029437.

REFERENCES

- Anthony-Twarog B. J., Twarog B. A. 1985, ApJ, 291, 595
- Anthony-Twarog B. J., Twarog B. A. 1989, AJ, 97, 759
- Bellazzini M., Ibata R., Monaco L., Martin N., Irwin M. J., Lewis G. F. 2004, MNRAS, 354, 1263
- Bellazzini M., Ibata R., Martin N., Lewis G. F., Conn B., Irwin M. J., 2006, MNRAS, in press (astro-ph/0504494)
- Bertelli G., Bressan A., Chiosi C., Fagotto F, Nasi E. 1994, A&A, 106, 275
- Bragaglia A., Tosi M. 2006, AJ, in press (astro-ph/0511020)
- Bragaglia A., Held E. V., Tosi M. 2005, A&A, 429, 881
- Davis L. E. 1994, A Reference Guide to the IRAF/DAOPHOT Package, IRAF Programming Group, NOAO, Tucson
- Di Fabrizio L., Bragaglia A., Tosi M., Marconi G. 2005, MNRAS, 359, 996
- Friel E. D. 1995, ARA&A, 33, 381
- Friel E. D., Janes K. A., Tavarez M., Scott J., Katsanis R., Lotz J., Hong L., Miller N., 2002, AJ, 124, 2693
- Girardi L., Salaris M., 2001, MNRAS, 323, 109
- Hasegawa T., Malasan H. L., Kawakita H., Obayashi H., Kurabayashi T., Nakai T., Hyakkai M., Arimoto N., 2004, PASJ, 56, 295
- Ibata R. A., Irwin M. J., Lewis G. F., Ferguson A. M. N., Tanvir N. 2003, MNRAS, 340, L21
- Janes K. A., Phelps R. L. 1994, AJ, 108, 1773
- Kaluzny J., Mazur B., 1991, AcA, 41, 167
- Landolt A. U. 1992, AJ, 104, 340
- Martin N., Ibata R. A., Bellazzini M., Irwin M. J., Lewis G. F., Denhen W. 2004, MNRAS, 348, 12
- Mermilliod J. C. 1995, D. Egret, M. A. Albrecht eds, Information and On-Line Data in Astronomy, Kluwer Academic Press (Dordrecht), p. 127
- Momany Y., Zaggia S. R., Bonifacio P., Piotto G., De Angeli F., Bedin L. R., Carraro G., 2004, A&A, 421, L29
- Newberg H. J., et al. 2002, ApJ, 569, 245
- Richtler T., Sagar R., 2001, BASI, 29, 53
- Robin A. C., Reylé C., Derrière S., Picaud S., 2003, A&A 409, 523
- Salaris M., Weiss A., Percival S. M., 2004, A&A, 414, 163
- Sarajedini A. 1999, AJ, 118, 2321
- Schlegel D. J., Finkbeiner D. P., Davis M. 1998, ApJ, 500, 525
- Scott J. E., Friel E. D., Janes K. A., 1995, AJ, 109, 1706
- Stetson P. B. 1987, PASP 99, 191
- Tosi M., Di Fabrizio L., Bragaglia A., Carusillo P. A., Marconi G. 2004, MNRAS, 354, 225

This paper has been typeset from a $T_{E}X/\ \mbox{L}^{2}T_{E}X$ file prepared by the author.