# Dynamical Evolution of the TW Hya Association

R. de la Reza<sup>1</sup>, E. Jilinski <sup>1,2</sup> and V. G. Ortega<sup>1</sup> delareza@on.br,jilinski@on.br,vladimir@on.br

# ABSTRACT

Using Galactic dynamics we have determined the age of the low mass post-T Tauri stars TW Hya Association (TWA). To do so we applied the method of Ortega et al. (2002, 2004) to five stars of the association with Hipparcos measured distances (TWA 1, TWA 4, TWA 9, TWA 11, TWA 19). The method is based on the calculation of the past 3D orbits of the stars. Of these stars only TWA 9 presents a quite different orbit so that it does not appear to be a dynamical member of TWA. The four remaining stars have a first maximum orbits' confinement at the age of -8.3  $\pm 0.8$  Myr which is considered the dynamical age of TWA. This confinement fixes the probable 3D forming region of TWA with a mean radius of 14.5 pc. This region is related to the older subgroups of the Sco-Cen OB association, Lower Centaurus Crux (LCC) and Upper Centaurus Lupus (UCL), both with a mean age of about 18 Myr. This dynamical age of TWA and that of the  $\beta$  Pic Moving Group (BPMG) with an age of 11 Myr, also discussed here, introduce a more precise temporal scale for studies of disks evolution and planetary formation around some stars of these associations. Using the retraced orbit of the runaway star HIP 82868 we examine the possibility that the formation of TWA was triggered by a supernova (SN) explosion. It is shown that for the four considered TWA stars, the expansion in volume is a factor of five since their origin to the present state. This is mainly due to the presently more distant star TWA 19.

Subject headings: open clusters and associations: individual moving group (TW Hya,  $\beta$  Pic).

# 1. Introduction

In a seminal paper, Herbig (1978) listed a few T Tauri stars isolated from clouds; he proposed that they could be examples of the long unknown post-T Tauri stars (PTTS). Among these was the K type star TW Hya whose typical T Tauri nature was later disclosed by Rucinski & Krautter (1983). Afterwards, based on far-IR IRAS sources, further T Tauri type stars were discovered in a radius of about 5 degrees around TW Hya (de la Reza et al. 1989). At that time, their relative high Galactic latitudes suggested that these objects could be nearby stars. Rucinski (1992) confirmed the isolation of these stars from clouds and produced independent arguments compatible with their youth. During the initial years of the Pico dos Dias Survey (PDS), based on IRAS sources, new stars were added to this group (Gregorio-Hetem et al. 1992). The studies of this remarkable association have progressed with the facilities of the Hipparcos (astrometry) and the ROSAT (x-rays) observatories. Not only was it possible to confirm their proximity (50 - 60 pc) but also to detect new members. This improvement was the result of the efforts of several research groups; see for instance, Kastner et al. 1997, Jensen, Cohen & Neuhäuser 1998, Soderblom et al. 1998, Weeb et al. 1999, Sterzik et al. 1999, Zuckerman et al. 2001a, Torres et al. 2003, Reid 2003, Song, Zuckerman & Bessell 2003, 2004. For a recent review see: Zuckerman & Song 2004.

In general, the main observational criteria or conditions to establish the association status of a moving group as TWA, or of others such as BPMG, are the following: a) similarity of their

<sup>&</sup>lt;sup>1</sup>Observatório Nacional, Rua General José Cristino 77, São Cristovão, 20921-400, Rio de Janeiro, Brazil.

<sup>&</sup>lt;sup>2</sup>Pulkovo Observatory, Russian Academy of Science, 65, Pulkovo, 196140 St. Petersburg, Russia.

space velocities characterizing the association as a probable coeval moving group b) the same age of their members obtained by means of pre-main sequence Hertzsprung-Russell (HR) evolutionary diagrams c) the presence of spectroscopic features characterizing their youth such as a relative strong Li absorption line and H $\alpha$  lines with moderate emission/absorption or filled-in properties.

In this work we use a different approach to determine the age and the origin of TWA. This is a dynamical approach in which the 3D orbits of the stars are retraced to find the orbits' confinement under the action of a Galactic potential. This methodology has already been used to study BPMG (Ortega et al. 2002, 2004) and the  $\epsilon$  and  $\eta$  Chamaeleontis groups (Jilinski et al. 2005). Two papers (Makarov, Gaume & Andrievsky 2005, and Mamajek 2005) were recently published, discussing the expansion of TWA. In the following sections we shall comment on them and compare their results with those obtained in the present work.

In Section 2 the methodology, the data and the dynamical results of TWA are presented. Section 3 is devoted to the discussion of a possible origin of TWA and finally discussion and conclusions are the subject of Section 4.

#### 2. The Dynamical Evolution of TWA

#### 2.1. The Method

The stars of an unbound young stellar group develop their 3D orbits and change their spatial velocities because of the action of the general gravitational field of the Galaxy. The 3D orbits of the stars are a fundamental element in the scenario we are considering. The latter requires the use of a good, realistic mass model of the gravitational Galactic potential. As stated in our previous work (Ortega et al. 2002) the orbits integrations have been performed using the Galactic potential by Hoogerverf, de Bruijne & de Zeeuw (2001). The parameters predicted by the model are as follows:  $R_{\odot} = 8.5 \text{ Kpc}, V_{\odot} = 219.8 \text{ km s}^{-1}, A = 13.5 \text{ km}$  $s^{-1} \text{ kpc}^{-1} B = -12.4 \text{ km s}^{-1} \text{ kpc}^{-1}$  and  $\rho_0 \sim 0.1$  ${\rm M}_{\odot}~{\rm pc}^{-3}$  where  ${\rm R}_{\odot}$  is the galactocentric distance of the LSR,  $V_{\odot}$  its rotation velocity, A, B the Oort rotation parameters and  $\rho_0$  the local mass density. All these values are consistent in relation to those obtained using data from HIPPARCOS. Some authors (e.g., Maiz-Apellániz 2001, Makarov, Ollin & Teuben 2004) employ the perturbative, linear epicyclic approximation of the equations of motion in which the vertical displacement of the stars takes the form of harmonic oscillations relative to the equatorial plane of the Galaxy. However, in view of the fact that the phenomenon of 3D orbits confinement is very sensitive to the "W" component of the space velocity vector, we prefer to use the full system of the equations of motion. This was also the approach we followed in all our papers mentioned above where more details of the method are given.

# 2.2. The Data for TWA

The 3D trajectories of the stars of the group are integrated backward in time starting from their initial, present positions and velocities in a heliocentric Galactic oriented frame of reference. Since the dynamical determination of the group's age requires the best possible kinematic data we utilize here only Hipparcos measured parallaxes. Of the classified TWA stars only the following five fulfill this condition: HIP 53911 (TWA 1) with distance of 56.4 pc, HIP 55505 (TWA 4) with - 46.7 pc, HIP 57589 (TWA 9) with - 50.3 pc, HIP 61498 (TWA 11) with - 67.1 pc and HIP 57524 (TWA 19) with - 103.9 pc. In our calculations we use the spatial velocities of these stars determined by Reid (2003). These were found by means of the use of Hipparcos astrometric data and observed radial velocities which in general agree better than  $1 \text{ km s}^{-1}$  with those recently observed by Torres et al. (2003). Some relatively small differences exist for stars TWA 11 and TWA 19 for which the values proposed by Torres et al. (2003) have the largest uncertainties equal to  $\pm 2.3$  and  $\pm 3.8$  km  $s^{-1}$  respectively. For TWA 11 Reid's radial velocity value is  $3 \text{ km s}^{-1}$  less than the mean value of Torres et al. (2003), whereas TWA 19 Reid's value is within the mentioned uncertainty of this star.

#### 2.3. The Dynamical age of TWA

Our dynamical calculations were performed for the five TWA classified stars mentioned above. Of these, only TWA 9 escapes confinement if we take its distance as the mean Hipparcos value (50.3 pc). This star was then eliminated as a dynamical member of TWA. The remaining four stars confine well at 8.3 Myr. In Figure 1 (a and b) we present the results of the past 3D orbits evolution of the four TWA here considered stars. The galactic (X,Y,Z) coordinates are positive in the direction of the Galactic center, of Galactic rotation and the North Galactic pole respectively. (X, Y) is the plane through the Sun and (Z,Y) is orthogonal to this plane. In Figure 2 is shown the variation with time of the 3D radius of the spatial distribution of the four TWA stars relative to the group center. The minimum radius of 14.5 pc represents the maximum 3D orbit confinement attained at the age of -8.3 Myr. This radius variation shows that the group formed by these four stars has expanded in volume, from its initial state up to its present state with a radius of 24 pc, by a factor of five. The internal errors in the present work were estimated by realizing 1000 Monte Carlo simulations for each star. This was done by randomly choosing initial values of the space velocities from a Gaussian distribution with mean values equal to the observed ones and a dispersion of 1 km  $s^{-1}$ . The mean radius for the obtained forming region of TWA is of 14 pc. The cumulative effect of the uncertainties for each orbit represents, at the considered birthplace of TWA, an external shell with a thickness of about 2 pc corresponding to a dynamical age error of  $\sim 0.8$  Myr. Typical uncertainties estimated by this method for different past epochs can be seen in Jilinski et al. (2005).

# 3. The Birthplace of TWA

In Figures 3(a and b) we schematically present the dynamical evolution of the centroids of TWA, LCC and UCL in (X,Y,Z). The importance of considering 3D can be seen from the differences in the trajectories of TWA and BPMG: they appear to be fairly similar in the (X,Y) plane however, differences appear in the Z direction (see Figures 4 a and b).

We note that the trajectories of LCC and UCL represent the centroid evolution of hot stars of these subgroups (see Ortega et al. 2004). Differently from the cases of TWA and BPMG, no confinement considerations were done for LCC and UCL. Their past sizes remain then undefined. For practical reasons, we maintained in the past their approximate, presently observed sizes. In any case the confined region for TWA, which we consider to be the birthplace of TWA, appears to be re-

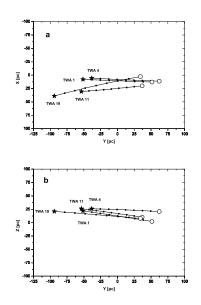


Fig. 1.— Individual orbits of TWA members in the (X,Y) plane (a) and in the (Z,Y) plane (b). Each two point interval corresponds to 1 Myr. The size of the circle is proportional to the uncertainty in the calculated star position at -8.3 Myr.

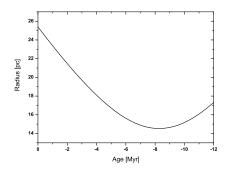


Fig. 2.— Variation with time of the 3D radius of the distribution of stars TWA 1, TWA 4, TWA 11 and TWA 19. The dynamical age (-8.3 Myr) is determined by the maximum 3D confinement at the minimum of the curve.

lated in time and space to both LCC and UCL subgroups. Similar relation between TWA, LCC and UCL subgroups was considered by Mamajek, Lawson & Feigelson (2000) on the basis of a linear extrapolation of velocity vectors in the Galactic plane.

In Ortega et al. (2004) we discussed the possibility that a single SN event could eventually have triggered the formation of BPMG 11 Myr ago. Could a similar event be involved also in the formation of TWA? One way to obtain information about this consists in finding a presently observed hot runaway star that could be the remanescent of a binary star, one of the components of which exploded as a SN. Similarly as in Ortega et al. (2004), using the list of runaway stars in Hoogerwerf, de Bruijne & de Zeeuw (2001), we found that the Be star HIP 82868 could be an interesting candidate for taking part in the triggering of TWA formation. We should note however, that the Hipparcos distance and the radial velocity of HIP 82868 have uncertainties of  $\sim 20\%$  and  $\sim 25\%$ respectively. These uncertainties may produce errors in the past orbit of this star in the sense of either approaching it, or removing it from the TWA forming region. In the former case the triggering mechanism would win in efficiency while in the latter it would lose it almost completely. In any case, it seems advisable to take into account this conjecture as a possible mechanism of triggering TWA. Hereafter, we will consider only the mean values of these two parameters. As in Hoogerwerf et al. (2001) we also found that this runaway star crossed the open cluster IC 2602 some 6 Myr ago. Nevertheless, because this cluster is older than 25 Myr, HIP 82868 can hardly be considered to be related to this cluster. As a matter of fact, several runaway stars studied by Hoogerwerf et al. (2001) crossed one or two different structures during their past lives. As far as the cluster IC 2602 is concerned, we cannot exclude the possibility that some gravitational effect produced by this cluster could have somewhat modified the orbit of HIP 82868, but this will not be considered here. Using the same methodology as described in Section 2, it was found that the 3D orbit of this star was, at -9 Myr, about 90 pc away from the birthplace center of TWA (see Figures 4 and 5). That means that the shock front travelled this distance in about 1 Myr before reaching the region of the TWA formation.

Approximate and reasonable physical conditions can be found for this scenario considering Sedov's relations  $R = 1.17(E_o/\rho_o)^{1/5} t_{SN}^{2/5}$  and  $V_{SN} = (2/5)(R/t_{SN})$  (see, e.g. Boers & Deeming 1984) where R is the radius of the shock front moving with a terminal velocity  $V_{SN}$  and  $t_{SN}$  being the time elapsed since the explosion.  $\rho_o$  is the interstellar density outside the front. For our case, R = 90 pc and  $t_{SN} = 1 \text{ Myr}$  giving  $V_{SN} = 36$ km s<sup>-1</sup>. We can then estimate the energy  $(E_o)$  of the SN for different values of  $\rho_o$ . Choosing a density value corresponding to one H atom  $1 \text{ cm}^{-3}$ we obtain  $E_o = 1.3 \times 10^{51}$  ergs , consistent with the canonical value of  $10^{51}$  value expected for stars with masses of 15 and 25  $M_{\odot}$  or more and with solar abundances (Woosley, Heger & Weaver, 2002). Somewhat smaller but equally realistic values for  $E_o$ , can be obtained admitting smaller interstellar densities resulting from the action of the strong stellar winds of pre-supernova hot OB stars.

We notice that as shown in Figures 4 and 5, the 90 pc 3D distance of the proposed SN relative to the center of the birthplace of TWA is due mainly to the "Z" coordinate. While the TWA birthplace was at the (X,Y) plane, the SN event occurred below this plane (see Figures 4 (a and b)). It is interesting to note that the resulting dynamical evolution of TWA from its origin to its place today follows, even with a small angle, the correct increasing "Z" direction. This is to be expected if the shock front of the SN not only took part in triggering the star formation of TWA, but also produced an extra impulse to the natal cloud making the spatial motions of the unbound stars of the association to follow approximately in the direction of the shock front. We note that the explosion of the SN is considered here to be isotropic and its initial shock front velocity several orders of magnitude larger than the initial velocity of the runaway star. Under these conditions the motion of the shock wave and the runaway star are practically independent.

It is also interesting to note that at the proposed epoch of the SN explosion at -9 Myr, the two stars  $\beta$  Pic and AU Mic pertaining to BPMG with an age of 11 Myr and both with observable disks were far apart from the SN at distances of about 96 pc and 120 pc respectively. This is also the case at the age of -8 Myr during the forma-

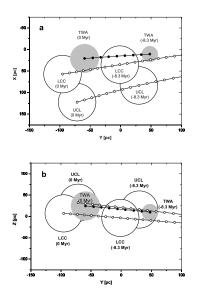


Fig. 3.— Past orbits evolution of LCC, UCL and TWA groups. The orbit of the kinematical center of TWA is shown until the age of 8.3 Myr. Each two point interval corresponds to the motion during 1 Myr.

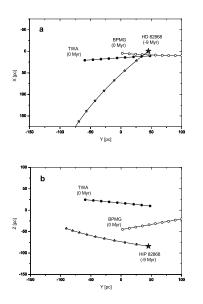


Fig. 4.— Past orbits evolution of the kinematic centers of BPMG, TWA and the runaway Be star HIP 82868 in the same planes as in the Fig. 1. The position of the proposed SN explosion 9 Myr ago is shown as a big star. Each two point-interval corresponds to the motion during 1 Myr.

tion of TWA, when the distances of  $\beta$  Pic and AU Mic to the birthplace center of TWA were respectively about 33 pc and 47 pc. As the shockfront is isotropic, it will attain these stars, specially  $\beta$ Pic. If our scenario of TWA formation is true the disks of these stars, observed today, have somehow been preserved. One possibility of survival could be due to their very small cross sections as compared with the parent cloud of TWA. In Figures 5 (a and b) we show the positions of the stars  $\beta$ Pic and AU Mic together with the birthplace of TWA at the moment of TWA formation and also the position of the runaway star HIP 82868 at the moment of the SN event (-9.0 Myr). The positions of  $\beta$  Pic and AU Mic at -9.0 Myr are also shown.

#### 4. Discussion and Conclusions

At least for quite young stellar groups, the method of retracing the 3D orbits of their stars, using a model of the general Galactic potential allows one to investigate important questions concerning those groups such as finding probable birthplaces, dynamical ages and identifying true group members. In this work, we have explored the dynamical evolution of TWA by considering five TWA classified stars for which Hipparcos distances are known. Of these stars only TWA 9 showed a past orbit different from the rest. This star is then not considered to be a dynamical member of TWA. All the other stars TWA 1, TWA 4, TWA 11 and TWA 19 confine at  $8.3 \pm 0.8$  Myr in a spatial region with an average radius of 14.5 pc. One important consequence, mainly due to the present distant star TWA 19, is that the volume expansion of these four stars is of a mean factor of five. This result can be obtained by comparing the present time volume occupied by these stars with their volume at the origin  $\sim 8.3$  Myr ago. This region appears to be related to past positions of both LCC and UCL subgroups of the Sco-Cen OB Association. We remark that in this study we cannot establish the membership of other possible members of TWA suggested in the literature because they all lack Hipparcos distances. Recently, Makarov et al. (2005) also studied the dynamical expansion of TWA using the epicycle approximation for the equations of motion. Their sample is not completely the same as ours. Even though they considered the stars TWA 1, TWA 4 and TWA 11 which are in our sample, they intro-

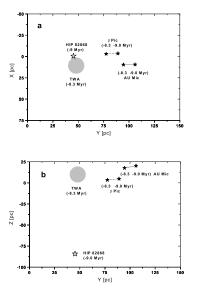


Fig. 5.— Mutual positions of TWA,  $\beta$  Pictoris star and AU Mic at the moment of TWA formation in the (X,Y) and (Y,Z) planes. The position of proposed SN explosion which took place 9 Myr ago is presented as a big white star. The positions of stars the  $\beta$  Pic and AU Mic at 9 Myr ago are also shown.

duced three possible members: HD 139084 (HIP 76629), a member of BPMG according to Zuckerman et al. (2001b), HD 220476 and the star Vega. With this sample they find an expansion age of  $4.7 \pm 0.6$  Myr smaller than ours. By taking into acount the discrepancy between this small expansion age and the isochrone age of TWA, which is between 8 and 10 Myr as found in the literature, Makarov et al. introduced two episodes during the formation to explain the origin of TWA. In a first one, the stars were formed and the parental cloud was maintained intact during some Myrs. In a second one, at 4.7 Myr some external agent removed the gas of the natal cloud, probably by a collision with an another cloud, allowing in this way the stars to begin their motions as independent systems. In our scenario, it is proposed that a possible violent formation of TWA by a SN event could, in favorable conditions, not only form the stars of TWA 8.3 Myr ago, but also disperse the remaining original gas leaving an unbound stellar system since its origin. So the difference of the results of Makarov et al. work and ours can be explained by different adopted methodologies and samples of stars. Mamajek (2005) applies the linear expansion method of Blaauw (1956), which makes use of the proper motions, to a sample of 23 stars (without TWA 19AB) finding only weak evidence for the expansion. He notes, however, that his sample is consistent with a lower limit of 10 Myr for an expansion age.

The fact that TWA 19AB belongs to this young coeval moving group has some other consequences apart from determining the 3D expansion of TWA. Lawson & Crause (2005) propose that TWA consists of two groups, one nearby, younger with an age of about 10 Myr containing stars with longer rotational periods and an older (17 Myr) distant one, associated with LCC and whose stars have shorter rotational periods. The rotational period differences between the stars of those groups are thought to be due to an spin-up process taking place during that age interval. The physical binary TWA19AB, for which they did not measure the period, appears to play an important role as calibrator, because it is the only star in the distant group for which an Hipparcos distance is known. In order to compatibilize the HR ages of TWA 19A (17 Myr) and of TWA 19B (5 Myr) they adopt an ad-hoc hypothesis suggesting that TWA

19B is by itself a binary star with equal luminosity components. Our results indicate that TWA 19AB has a mean age of 8.3 Myr and that this ad-hoc hypothesis is then unnecessary.

If the formation of TWA has been assisted by a SN, we found a possible past location of this event by retracing the 3D orbit of the runaway Be star HIP 83868. We discussed and examined plausible physical conditions supporting this scenario. An isotropic evolution of the SN remnant is also expected to reach the stars AU Mic and especially  $\beta$  Pic both belonging to BPMG. Then, if our scenario of TWA formation is true we conclude that some effect (perhaps tiny cross sections) has contributed to preserve the disks from destruction. Eventual destruction of stellar disks by the action of SN remnants (as far as we know) had not been considered in the literature.

TWA was always considered in the literature as the best "laboratory" for studies of protoplanetary disks and early planetary formation. In fact, some member stars as TW Hya=HIP 53911 (TWA 1). Hen 3.600A (TWA3 A), HIP 55505 (TWA 4) have disks of the T Tauri type and a debris disk of the annular type in the star HIP 61498 (TWA 11A). We recall also that BPMG, with a dynamical age around 11 Myr (Ortega et al. 2002, 2004), has as mentioned before, two stars with debris disks of the " $\beta$  Pic type": the proper  $\beta$  Pic star and the star AU Mic. We can then tentatively suggest that the age of 8.3 Myr marks the onset of debris disks formation, at least for young stars in associations. Presently it is not yet clear which is the typical age characterizing the end of the T Tauri type disks. Recently, Torres et al. (2006) concluded that the spectroscopic binary classical T tauri star V4046 Sgr, containing an important circumbinary disk (Quast et al. 2000, Stempels & Gahm 2004), is probably a member of BPMG.

Concerning planets, a giant one with a mass of 5 M<sub>J</sub> has been detected recently near the brown dwarf star 2MASS WJ 1207334-393254 (Chauvin et al. 2005). This star was proposed by Gizis (2002) to belong to TWA which was confirmed by Mamajek (2005) on the basis of its kinematics. The formation mechanism of this planet is not clear however; it may have been formed either in the disk of the brown dwarf or together with this star. Whatever the involved mechanism, the age of TWA fixes a time scale of this mechanism.

It also indicates that any initial planet building process, as that observed in the disk of the star TW Hya (Wilner et al. 2005), could have been initiated before 8 Myr.

For BPMG there are very strong indications of the presence of hidden planets in the debris disks of  $\beta$  Pic and AU Mic stars (see for example Liu, 2004). Considering that the dynamical age of BPMG is 11 Myr, we can suggest that these planets, if present, were formed before or near this age.

We thank the referee for considerations that improve the presentation of this paper. EGJ thanks MCT Brazil for financial support.

### REFERENCES

Blaauw, A. 1956, ApJ, 123, 408

- Bowers, R.& Deeming, T. 1984, Astrophysics II Interstellar Matter and Galaxies (Boston: Jones & Bartlett) 453
- Chauvin, G.A.-M. Lagrange, C. Dumas, B. Zuckerman, D. Mouillet, I. Song, J.-L. Beuzit, P. Lowrance & Bessell, M.S. 2005, A&A, 438, L29
- de la Reza, R., Torres, C. A. O., Quast, G., Castilho, B. V., & Vieira, G. L. 1989, ApJ, 343, L61

Gizis, J. E. 2002, ApJ, 575, 484

- Gregorio-Hetem, J.; Lepine, J. R. D.; Quast, G. R.; Torres, C. A. O.; de la Reza, R. 1992, AJ, 103, 549
- Herbig, G.H. 1978, in *Problems of Physics and Evolution of the Universe.*, Edited by L.V. Mirzoyan. Yerevan, Publishing House of the Armenian Academy of Sciences, 1978, p.171
- Hoogerwerf, R.; de Bruijne, J. H. J.; de Zeeuw, P. T. 2001, A&A, 365, 49
- Jensen, E. L. N.; Cohen, D. H.; Neuhäuser, R. 1998, AJ, 116, 414
- Jilinski, E.; Ortega, V.G. and de la Reza, R. 2005, ApJ, 619, 945
- Kastner, J. H.; Zuckerman, B.; Weintraub, D. A.; Forveille, T. 1997, Science, 277, 67

- Lawson, W. A.; Crause, L. A. 2005, MNRAS, 357, 1399
- Liu, M. C. 2004, Science, 305, 1442
- Maiz-Apellániz, J. 2001, ApJ, 560, L83
- Makarov, V. V.; Olling, R. P.; Teuben, P. J. 2004, MNRAS, 352, 1199
- Makarov, V. V.; Gaume, R. A.; Andrievsky, S. M. 2005, MNRAS, 362, 1109
- Mamajek, E. E.; Lawson, W. A. & Feigelson, E. D. 2000, ApJ, 544, 356
- Mamajek, E. 2005, in STScI May Symposium, 2-5 May 2005, Baltimore- MD
- Mamajek, E. E. 2005, astro-ph/0507416
- Ortega, V. G.; de la Reza, R.; Jilinski, E.; Bazzanella, B. 2002, ApJ, 575, L75
- Ortega, V. G.; de la Reza, R.; Jilinski, E.; Bazzanella, B. 2004, ApJ, 609, 243
- Quast, G. R.; Torres, C. A. O.; de La Reza, R.; da Silva, L.; Mayor, M. 2000, Proceedings of IAU Symposium No. 200 on The Formation of Binary Stars, held 10-15 April, 2000, in Potsdam, Germany. Edited by Bo Reipurth and Hans Zinnecker, p. 28
- Reid, N. 2003, MNRAS, 342, 837
- Rucinski, S. M.; Krautter, J. 1983, A&A, 121, 217
- Rucinski, S. M. 1992, PASP, 104, 311
- Soderblom et al. 1998, ApJ, 498, 385
- Song, Inseok; Zuckerman, B.; Bessell, M. S. 2003, ApJ, 599, 342
- Song, Inseok; Zuckerman, B.; Bessell, M. S. 2004, ApJ, 603, 804
- Sterzik, M. F.; Alcalá, J. M.; Covino, E; Petr, M. G. 1999, A&A, 346, L41
- Stempels, H. C.; Gahm, G. F. 2004, A&A, 421, 1159
- Torres, G.; Guenther, E. W.; Marschall, L. A.; Neuhäuser, R.; Latham, D. W.; Stefanik, R. P. 2003, AJ, 125, 825

- Torres, C. A. O.; Quast, G. R.; da Silva, L.; de la Reza, R.; Melo, C. H. F.; Sterzik, M. F. 2006, to be submitted to the A&A
- Webb, R. A.; Zuckerman, B.; Platais, I.; Patience, J.; White, R. J.; Schwartz, M. J.; McCarthy, C. 1999, ApJ, 512, L63
- Wilner, D.J.; D'Alessio, P.; Calvet, N.; Claussen, M. J.; Hartmann, L. 2005, ApJ, 626, L109
- Woosley, S. E., Heger. A. & Weaver, T. A. 2002, Rev. Mod. Phys. 74, 1015
- Zuckerman, B.; Song, Inseok. 2004, ARA&A, 42, 685
- Zuckerman, B.; Webb, R.A.; Schwartz, M.; Becklin, E.E. 2001a, ApJ, 549, L233
- Zuckerman, B.; Song, I.; Bessell, M.S.; Webb, R.A. 2001b, ApJ, 562, L87

This 2-column preprint was prepared with the AAS IATEX macros v5.2.