# The Truncated Disk of CoKu Tau/4

Paola D'Alessio<sup>1</sup>, Lee Hartmann<sup>2</sup>, Nuria Calvet <sup>2</sup>, Ramiro Franco-Hernández<sup>1</sup>, William J. Forrest<sup>3</sup>, Ben Sargent<sup>3</sup>, Elise Furlan<sup>4</sup>, Keven Uchida<sup>4</sup>, Joel D. Green<sup>3</sup>, Dan M. Watson<sup>3</sup>, Christine H. Chen<sup>5</sup>, F. Kemper<sup>6</sup>, G.C. Sloan<sup>4</sup>, Joan Najita<sup>7</sup>

p.dalessio@astrosmo.unam.mx

## **ABSTRACT**

We present a model of a dusty disk with an inner hole which accounts for the Spitzer Space Telescope Infrared Spectrograph observations of the low-mass pre-main sequence star CoKu Tau/4. We have modeled the mid-IR spectrum (between 8 and 25  $\mu$ m) as arising from the inner wall of a disk. Our model disk has an evacuated inner zone of radius  $\sim 10$  AU, with a dusty inner "wall", of half-height  $\sim 2$  AU, that is illuminated at normal incidence by the central star. The radiative equilibrium temperature decreases from the inner disk edge outward through the optically-thick disk; this temperature gradient is responsible for the emission of the silicate bands at 10 and 20  $\mu$ m. The observed spectrum is consistent with being produced by Fe-Mg amorphous glassy olivine and/or pyroxene, with no evidence of a crystalline component. The mid-infrared spectrum of CoKu Tau/4 is reminiscent of that of the much older star TW Hya, where it has been suggested that the significant clearing of its inner disk is due to planet formation. However, no inner disk remains in CoKu Tau/4, consistent with the star being a weak-emission (non-accreting) T Tauri star. The relative youth of CoKu Tau/4 ( $\sim 1 \text{ Myr}$ ) may indicate much more rapid planet formation than typically assumed.

<sup>&</sup>lt;sup>1</sup>Centro de Radioastronomía y Astrofísica, Ap.P. 72-3 (Xangari), 58089 Morelia, Michoacán, México

<sup>&</sup>lt;sup>2</sup>Harvard-Smithsonian Center for Astrophysics, 60 Garden St., Cambridge, MA 02138, USA.

<sup>&</sup>lt;sup>3</sup>Department of Physics and Astronomy, University of Rochester, Rochester, NY 14627-0171

 $<sup>^4\</sup>mathrm{Center}$  for Radiophysics and Space Research, Cornell University, Space Sciences Building, Ithaca, NY 14853-6801

<sup>&</sup>lt;sup>5</sup>National Research Council Resident Research Associate, Jet Propulsion Laboratory, M/S 169-506, California Institute of Technology, 4800 Oak Grove Drive, Pasadena, CA 91109

<sup>&</sup>lt;sup>6</sup>Department of Physics and Astronomy, UCLA, 405 Hilgard Avenue, Los Angeles, CA 90095-1562

<sup>&</sup>lt;sup>7</sup>NOAO, 50 North Cherry Avenue, Tucson, AZ 85719.

Subject headings: planetary systems: formation, protoplanetary disks, stars: premain sequence, circumstellar matter

#### 1. Introduction

The formation of planets around young stars is thought to involve the eventual clearing of the natal dusty protoplanetary disks, as planets accrete and sweep out material. Coagulation and accretion processes are expected to occur fastest in inner disk regions, where surface densities are higher and orbital periods shorter (e.g., Wuchterl, Guillot, & Lissauer 2000, and references therein). An observational signature of inner disk gaps or holes would be the reduction or elimination of emission from hot dust, corresponding to a decrease in the short-wavelength infrared emission.

The low-mass pre-main sequence star CoKu Tau/4 exhibits a spectral energy distribution (SED) with properties suggesting a substantial dusty disk with an evacuated inner region; strong infrared excess emission is detected at wavelengths  $\gtrsim 10~\mu m$ , with little or no excess over photospheric fluxes at shorter wavelengths, as shown by observations with the Infrared Spectrograph (IRS) on the Spitzer Space Telescope (Forrest et al. 2004). The interpretation is that CoKu Tau/4 has a dusty disk which is mostly cleared of small dust grains inside a radius of 10 AU. The qualitative nature of the SED of CoKu Tau/4 is reminiscent of that of the Classical T Tauri stars TW Hya (Calvet et al. 2002; Uchida et al. 2004), GM Aur (Marsh & Mahoney 1992, 1993; Rice et al. 2003), and the Herbig Ae star HD 100546 (Bouwman et al. 2003). Quillen et al. (2004) suggest that the inner disk hole in CoKu Tau/4 might be produced by a relatively low-mass planet; if this is the case, CoKu Tau/4 is particularly interesting because its relative youth ( $\sim 1~{\rm Myr}$  vs. 10 Myr for TW Hya; Webb et al. 1999), places severe constraints on planetary formation (e.g., Wuchterl et al. 2000, and references therein).

In this paper we present radiative transfer models of CoKu Tau/4 which account for the IRS spectrum and other constraints on the SED. We confirm our previous estimate of the disk inner radius (Forrest et al. 2004), and show that the observed 10  $\mu$ m silicate emission feature is likely to be produced in the hot outer layer of the disk "wall" facing the star, without requiring any small dust inside the inner hole. We also comment on the dust compositions consistent with the observations.

# 2. Stellar properties, extinction, and SED

CoKu Tau/4 is a weak-emission T Tauri star (WTTS) of spectral type of M1.5 (Cohen & Kuhi 1979), with no detectable short wavelength (UV) excess and an H $\alpha$  equivalent width  $\sim 1.8$  Å (Cohen & Kuhi 1979). We assume a distance of 140 pc to the star, based on its location in the Taurus-Auriga molecular cloud (Kenyon, Dobrzycka, & Hartmann 1994).

To estimate the stellar parameters, we need to quantify the extinction to the star. Cohen & Kuhi (1979) found  $A_V = 0.94 \pm 0.29$  from their spectral type determination, adoption of the standard reddening law, and using fluxes from their scanner spectra in wavelength regions near 5400, 6000, and 6700 Å. However, such a low extinction is not consistent with relatively recent observations of near-infrared colors. Kenyon & Hartmann (1995; KH95) find J - H = 1.10, and the 2MASS catalog yields J - H = 1.08, while from Table A4 of KH95, the unreddened color of an M1.5 star should be J - H = 0.67. Using an extinction law with  $R_V \sim 3.6$ , as indicated by the recent study of Calvet et al. (2004), this would suggest  $A_V \sim 3$ . The H - K colors suggest slightly larger extinctions, but the latter result is much more sensitive to errors in photometry and extinction laws than the result obtained from the J - H colors.

Recent optical spectra of CoKu Tau/4 from the FAST spectrograph on the Fred L. Whipple 1.5m telescope on Mt. Hopkins (discussed in Kenyon et al. 1998) were inspected. Although conditions were not photometric, comparison with other stars observed on the same night indicate a much redder spectrum than shown by Cohen and Kuhi (1979), roughly consistent with  $A_V \sim 3$ , in agreement with the values of extinction inferred from 2MASS colors. For the purposes of this paper we therefore adopt  $A_V = 3$ . Further optical monitoring of CoKu Tau/4 would be desirable.

Following KH95, we assign a stellar effective temperature of  $T_* = 3720$  K to CoKu Tau/4. For  $A_V = 3$  we find a stellar luminosity of approximately  $L_* = 0.61$  L $_{\odot}$ , with an error of order 20% or more given possible variability and the uncertainty in extinction corrections. (According to 2MASS, J = 10.16, while KH95 cite J = 10.37.) Evolutionary tracks from Siess, Dufour, & Forestini (2000) give a mass of  $M_* \sim 0.5$  M $_{\odot}$  and the age of  $\sim 1.2$  Myrs for the central star, while those of Baraffe et al. (1998), give 0.66 M $_{\odot}$  and 1.6 Myrs, respectively. Both ages are consistent with that of the rest of the population of Taurus,  $\sim 1$  - 2 Myrs (Hartmann 2003).

There are two alternatives for the cause of the high extinction observed towards CoKu Tau/4, either of interstellar/intercloud origin, or, if CoKu Tau/4 were an edge-on disk, of local origin. However, edge-on disks are underluminous, because the direct light from the star gets heavily extinguished, so the optical spectrum is stellar scattered light (D'Alessio et al. 1999).

This scattered component is fainter than the stellar direct flux because the scattering region does not cover  $4\pi$  steradians. A correction of  $A_V=3$  applied to this scattered light component would still leave the star underluminous; however, with  $A_V=3$  and its current IR magnitudes, the properties of CoKu Tau/4 agree with those of the low-mass population of Taurus. In addition, the large constrast between 10 and 20  $\mu m$  in CoKu Tau/4 is much larger than predicted in high inclination disks with emission in 10  $\mu m$  (Pascucci et al. 2004)

We then adopt the hypothesis that the extinction towards CoKu Tau/4 is interstellar/intercloud; the presence of a scattered light nebulosity  $\sim 1$ ' from CoKu Tau/4 (D. Padgett, unpublished) supports the assumption that it is located in a high density region of the molecular cloud. With this assumption, the IRS spectrum must also be corrected for extinction. Figure 1 shows the IRS spectrum corrected using two different reddening laws, one proposed by Draine (2003) and the other one by Moneti et al. (2001) based on observations from Lutz (1999) and 10 and 18  $\mu$ m profiles from Simpson (1991). Between 1.2 and 8  $\mu$ m, the reddening law proposed by Moneti et al. (2001) agrees, within the uncertainties, with the reddening law recently determined using IRAC data (Indebetouw et al. 2004). The overall features of the spectrum shown in Forrest et al. (2004) are preserved, namely, a steep, roughly photospheric spectrum shortward of about 8  $\mu$ m, the weak silicate feature at 10  $\mu$ m, the steep rise between 14 and 20  $\mu$ m, and the flattening of the emission to longer wavelengths. The shape of the 10  $\mu$ m silicate feature is slightly dependent upon the extinction law used. The flux error at each wavelength was derived by taking half of the absolute value of the difference in flux from the spectra independently obtained at the two nod positions of the telescope for each order of Short-Low (SL; 5.2-14  $\mu$ m,  $\lambda/\Delta\lambda \sim 90$ ) and Long-Low (LL; 14-38  $\mu$ m,  $\lambda/\Delta\lambda \sim 90$ ) (See Forrest et al. 2004).

Figure 2 also shows fluxes from 2MASS and long-wavelength measurements from IRAS from Strom et al. (1989), which may be contaminated by extended emission. For comparison we show a synthetic stellar spectrum from Bruzual & Charlot (1993) for  $T_*$ =3720 K,  $R_*$  = 1.9 R<sub> $\odot$ </sub>, and  $M_*$  = 0.5 M<sub> $\odot$ </sub>, along with the median SED of Classical T Tauri stars in the Taurus Association (D'Alessio et al. 1999), scaled to the flux in the H band. It is evident that the mid infrared emission of CoKu Tau 4 is significantly less than those of typical Taurus stars whose disks lack inner holes. In contrast, the flux levels in the 20-35  $\mu$ m region are relatively bright compared with the median Taurus SED. Our task is to explain this spectrum.

#### 3. Model

We have constructed models for CoKu Tau/4 that are similar to the one calculated for TW Hya (Calvet et al. 2002; Uchida et al. 2004). The basic model for TW Hya is that of a fairly massive Classical T Tauri disk truncated at an inner radius of about 4 AU (Calvet et al. 2002); at this radius the optically-thick disk is frontally-illuminated by the central star. A major difference between TW Hya and CoKu Tau/4 is that the former object exhibits clear evidence for gas accretion onto the star (Muzerolle et al. 2000; Batalha et al. 2002). The SED of TW Hya also exhibits a substantial excess at 10  $\mu$ m and even some small excess emission at wavelengths as short as  $\sim 5 \mu m$  (Sitko, Lynch, & Russell 2000). Calvet et al. (2002) interpreted these results to mean that there is a small amount of optically-thin dust and gas interior to the optically-thick disk wall, which accounts for the hotter dust emission and the accreting gas. In contrast, CoKu Tau/4 is a WTTS, with a small  $H_{\alpha}$  equivalent width consistent with stellar chromospheric emission; the accretion rate in this system must be extremely small, if present at all (Muzerolle et al. 2000). In addition, the SED of CoKu Tau/4 is consistent with purely stellar photospheric emission at wavelengths  $\lambda \lesssim 8$  $\mu$ m (Forrest et al. 2004). As discussed in the previous section, there are uncertainties at the  $\sim 20\%$  level in extrapolating the photospheric continuum from shorter wavelengths to the IRS range; however, the spectral slope at the short-wavelength end of the IRS spectrum is clearly consistent with being purely photospheric, as are IRAC colors of this object between 3.6 and 8  $\mu$ m (Hartmann 2004, personal communication).

Thus, we model CoKu Tau/4 as a central star with the properties described in §2 surrounded by an optically-thick, truncated disk, with an inner wall at a radius  $R_{\text{wall}}$ . Inside this radius the disk is optically thin; in §3.4 we estimate the maximum amount of dust in the inner hole or gap consistent with the spectrum. Outside  $R_{\text{wall}}$  there is a disk which might contribute to the SED at wavelengths longer than 25  $\mu$ m. At  $R = R_{\text{wall}}$ , the disk receives radiation frontally from the central star; as we detail in the following discussion, the wall appears to be responsible for most, if not all, of the excess emission detected by IRS.

#### 3.1. Treatment of the inner disk "wall"

The wall is the transition between the inner optically thin disk or gap and the outer disk. We assume that it is uniform in the vertical direction and solve its radial structure. Closer to the star, the wall has an optically thin atmosphere, and its radial optical depth increases with radius. Figure 3 shows schematically the structure of this wall.

The temperature distribution of the wall is calculated using the procedure described by

Calvet et al. (1991, hereafter CPMD; 1992), which has been successfully applied to calculate the radial structure of the wall at the dust sublimation radius in disks around Classical T Tauri Stars by Muzerolle et al. (2003). Since we relax some approximations made in previous papers, we write the equations in detail.

We assume that the stellar radiation penetrates the wall with an angle zero between the incident direction and the normal to the wall's surface, and that the radial thickness of its atmosphere is negligible compared to its distance to the central star. The incident radiation field is separated into two wavelength ranges, one characteristic of the disk (related quantities have subindex "d") and one characteristic of the incident stellar radiation (quantities with subindex "s"). In order to find an analytical solution for the wall radial distribution of temperature, we assume that the opacities are constant in the wall atmosphere and that scattering of stellar radiation is isotropic. We also assume that there is no heating source other than the incident and scattered stellar radiation. At every depth into the wall atmosphere the net outward radial flux at the disk frequency range is equal to the absorbed radiative flux at the stellar frequency range (see CPMD), i.e, the Eddington flux ,  $H_d$ , is given by

$$H_d(\tau_s) = \frac{F_0}{4\pi} \alpha [(1 + C_1)e^{-\tau_s} + C_2 e^{-\beta \tau_s}]$$
 (1)

where  $\alpha = 1 - w$ , w is the mean albedo to the stellar radiation ( $w = \sigma_s/\chi_s$ ),  $\beta = (3\alpha)^{1/2}$ ,  $F_0 = L_*/4\pi R_{\text{wall}}^2$  and  $\tau_s$  is the total mean optical depth to the stellar radiation in the incident direction (i.e., along rays parallel to the disk mid-plane, perpendicular to a cylindrical surface at  $R = R_{\text{wall}}$ ). The constants in equation (1) are given by

$$C_1 = -\frac{3w}{1 - \beta^2},\tag{2}$$

$$C_2 = \frac{5w}{\beta[1 + (2\beta/3)](1 - \beta^2)}. (3)$$

The zeroth moment of the transfer equation can be written as (Mihalas 1978),

$$\frac{dH_d}{d\tau_d} = J_d - S_d \tag{4}$$

where  $\tau_d$  is the total mean optical depth at the disk frequency range,  $S_d$  is the local source function and  $J_d$  is the mean intensity. CPMD assume strict LTE, i.e.,  $S_d = B_d = \sigma_R T_d^4/\pi$ , where  $\sigma_R$  is the Stefan-Boltzmann constant. Here, we include a term corresponding to the

emissivity by scattering at the disk frequency range, i.e.,

$$S_d = (\kappa_d B_d + \sigma_d J_d) / (\kappa_d + \sigma_d), \tag{5}$$

assuming isotropic scattering (Mihalas 1978). With this source function, the zeroth moment of the transfer equation is given by

$$B_d = J_d - \frac{\chi_d}{\kappa_d} \frac{dH_d}{d\tau_d}.$$
 (6)

where  $\chi_d = \kappa_d + \sigma_d$ .

Using the Eddington approximation for the disk radiation field, the first moment of the transfer equation is

$$\frac{dJ_d}{d\tau_d} = 3H_d \tag{7}$$

where we have defined  $q = \chi_s/\chi_d$ . Integrating  $J_d$  from equation (7), using  $J_d(0) = 2H_d(0)$  as the boundary condition, and substituting it along with  $dH_d/d\tau_d$  from equation (1) into equation (6), the temperature as a function of  $\tau_d$  can be written as

$$T_d(\tau_d)^4 = \alpha \frac{F_0}{4\sigma_R} [C_1' + C_2' e^{-q\tau_d} + C_3' e^{-\beta q\tau_d}]$$
(8)

where

$$C_1' = (1 + C_1)\left(2 + \frac{3}{q}\right) + C_2\left(2 + \frac{3}{\beta q}\right)$$
 (9)

$$C_2' = (1 + C_1) \left( \frac{q\chi_d}{\kappa_d} - \frac{3}{q} \right) \tag{10}$$

$$C_3' = C_2 \beta \left( \frac{q \chi_d}{\kappa_d} - \frac{3}{q \beta^2} \right) \tag{11}$$

The temperature at the innermost radius of the wall, at the top of the wall atmosphere where  $\tau_d = \tau_s = 0$ , is  $T_0$ , can be used to define the wall's radius,

$$R_{\text{wall}} = \left[ \frac{\alpha L_*}{16\pi\sigma_R} (1 + C_1) \left( 2 + q \frac{\chi_d}{\kappa_d} \right) + C_2 \left( 2 + \beta q \frac{\chi_d}{\kappa_d} \right) \right]^{1/2} \frac{1}{T_0^2}.$$
 (12)

We use  $T_0$  as an input parameter to characterize the atmosphere of the wall. The value of  $R_{\text{wall}}$  follows from  $T_0$  and the adopted dust properties, using equation (12). The mean opacity

in the disk wavelength range is calculated using the Planck function evaluated at  $T_0$  as the weighting function, and the mean opacity in the stellar wavelength range is calculated using the Planck function at  $T_*$ . We use Planck means in order to have the correct temperature in the optically thin layers of the wall atmosphere (Mihalas 1978).

The minimum temperature of the wall is obtained when  $\tau_d \to \infty$  and it is given by

$$T_{min} = \left[\alpha \frac{F_0}{4\sigma_R} C_1'\right]^{1/4} \tag{13}$$

Figure 4 shows the temperature as a function of the disk mean optical depth (measured from the innermost radius of the wall toward larger radii) for two models with the same value of  $T_0$  but different kind of silicate:  $Mg_{0.5}$  Fe<sub>0.5</sub> olivine and  $Mg_{0.8}$  Fe<sub>0.2</sub> pyroxene. Both models, with appropriated values for the disk inclination angle and the wall height, reproduce the observed spectrum of CoKu Tau/4(see §3.3). The temperature of the wall as a function of optical depth depends on the monochromatic absorption coefficient of the dust through the quantity q, so it has to be calculated for every dust composition attempted to fit the spectrum. However, for a given composition, the temperature is independent of the total dust to gas mass ratio, since this ratio affects the heating and the cooling of the grains in the same way, canceling out.

We have calculated the asymmetry factor g for Mg Fe olivine and pyroxene, the materials that provide the best fit to the observed spectrum (see §3.3), assuming grains are compact spheres and using the method developed by Wiscombe (1979). We note that the asymmetry factor g of these ingredients decrease with wavelength. In particular, for a maximum grain size  $a_{max} = 0.25 \ \mu\text{m}$ ,  $g \sim 0.6$  for  $\lambda = 0.55 \ \mu\text{m}$  and  $g \sim 0.2$  for  $\lambda = 1.22 \ \mu\text{m}$ . Taking a Planck mean of the g factor using the Planck function evaluated at the stellar effective temperature as the weighting function, the mean asymmetry factor for scattering of stellar radiation is  $\langle g \rangle \sim 0.3$ . This justifies the assumption of isotropic scattering ( $g \sim 0$ ) we have used to find an analytical solution for the temperature distribution in the disk.

## 3.2. Spectrum of the wall

Accounting for the limb brightening produced by the temperature inversion in the wall atmosphere, we calculate the emergent intensity for each surface element of the wall as seen in the plane of the sky. The geometry is described in detail in the Appendix. Here we briefly outline the required expressions.

The cosine of the angle between the normal to the surface of the wall and the line of sight is given by

$$\cos\Theta = \sin i \sin \theta \tag{14}$$

where i is the angle between the disk rotation axis and the line of sight and  $\theta$  is such that the coordinate X in the plane of the sky is  $X = R_{\text{wall}} \cos \theta$ . Each element in the visible surface of the wall has a thermal emergent intensity given by

$$I_{\nu} = \frac{1}{\cos\Theta} \int_{0}^{\infty} B_{\nu}[T_{d}(\tau_{d})] e^{-\tau_{\nu}/\cos\Theta} d\tau_{\nu}$$
 (15)

where  $\tau_{\nu} = \tau_d(\kappa_{\nu}/\chi_d)$ . The emergent flux is calculated by integrating the emergent intensity over solid angle on the visible surface of the wall. The limits for the integral are given in the Appendix.

Using the intensity given by the equation (15) we obtain a limb brightening effect because rays that pierce the limb of the wall (i.e.,  $x \sim R_{wall}$ , see Figure 9) have an optical depth equal unity in layers with higher temperature than rays that intersect the wall closer to the center (i.e.,  $x \sim 0$ ). This effect would be neglected if the thermal emergent intensity is approximated as isotropic and evaluated at  $\cos \Theta = 1$  with the expression

$$I_{\nu} \approx \int_{0}^{\infty} B_{\nu}[T_{d}(\tau_{d})]e^{-\tau_{\nu}}d\tau_{\nu}. \tag{16}$$

In this approximation, the emergent flux is calculated by multiplying the total intensity by the total solid angle subtended by the visible side of the wall, which at a distance d from the observer is given by

$$\Omega_{\text{wall}} = 2\cos i \left(\frac{R_{\text{wall}}}{d}\right)^2 \left(\delta\sqrt{1-\delta^2} + \sin^{-1}\delta\right) \quad \text{if} \quad \delta < 1$$
(17)

$$\Omega_{\text{wall}} = \pi \left(\frac{R_{\text{wall}}}{d}\right)^2 \cos i \quad \text{if} \quad \delta \ge 1$$
(18)

where

$$\delta = \frac{H_{\text{wall}}}{R_{\text{wall}}} \tan i, \tag{19}$$

and  $H_{\text{wall}}$  the (vertical) height of the wall photosphere (measured from the midplane, in the vertical direction). Equations (17) and (18) are consistent with the solid angle portion of the expressions used by Dullemond, Dominik & Natta (2001) to calculate the flux of an isothermal wall.

Limb brightening effects are important when trying to fit a high resolution spectrum as those of Spitzer-IRS. For instance, we find that taking into account limb brightening the temperature  $T_0$  required to fit the spectrum is smaller by 5 K than the one in the approximated solution, increasing the wall radius by 10 %. In turn, this translates into a height of the wall 20% smaller than the one inferred for the approximated solution. Even more important, the shape of the 20  $\mu m$  region of the spectrum only can be fitted with the detailed model; the approximated model shows an emission deficit for all the compositions we have tried (described in §3.3). The 20  $\mu m$  flux deficit of the approximated model compared to the observed spectrum could be wrongly interpreted as the lack of additional unknown opacity sources.

## 3.3. Dust properties

We use a mixture of grains composed of silicate with mass fraction  $\zeta_{sil} = 0.0034$ , organics with  $\zeta_{org} = 0.001$ , and troilite with  $\zeta_{troi} = 7.68 \times 10^{-4}$ . The grains are assumed to be spheres. We adopt the standard MRN grain size distribution  $n(a) \sim a^{-3.5}$  (Mathis, Rumpl & Nordsieck 1977), between minimum radius  $a_{min}$  and maximum radius  $a_{max}$ . The opacity is calculated using the Mie theory with a code developed by Wiscombe (1979). Optical constants for the organics are taken from Pollack et al. (1994, hereafter P94) and for troilite from P94 and Begemann et al. (1994). Sublimation temperatures  $T_{sil} = 1400 \text{ K}$ ,  $T_{org} = 425 \text{ K}$ , and  $T_{troi} = 680 \text{ K}$  are adopted.

The shape of the 10  $\mu$ m silicate band and the position of the peak in the spectrum of CoKu Tau/4 indicates that the grains responsible for the emission are small. We adopt  $a_{min} = 0.005 \ \mu$ m and  $a_{max} = 0.25 \ \mu$ m, which are consistent with ISM grains (Draine & Lee 1984). If grains were larger than this, then the peak of the silicate emission would broaden to longer wavelengths than observed.

We have considered several possibilities for the composition of the silicate (see Henning et al. 1999<sup>1</sup>). The observed 10  $\mu$ m band is smooth and narrow, with no evidence of the substructure characteristic of crystalline components such as enstatite, forsterite and silica (e.g., Uchida et al. 2004), suggesting the silicate should be glassy and amorphous. In particular, the shape of the observed 10  $\mu$ m band allows us to rule out glassy bronzite (with optical constants from Dorschner et al. 1988), crystalline bronzite (optical constants from Henning & Mutschke 1997), crystalline silicate of mean cosmic composition Mg<sub>0.50</sub> Fe<sub>0.43</sub> Ca<sub>0.03</sub> Al<sub>0.04</sub> SiO<sub>3</sub> (optical constants from Jäger et al. 1994), oxygen rich and oxygen deficient

<sup>1</sup>http://www.astro.uni-jena.de/Laboratory/Database/jpdoc/index.html

circumstellar silicate (optical constants from Ossenkopf et al. 1992), and the absorption coefficient proposed by Draine (2003<sup>2</sup>) for interstellar medium dust. The Draine(2003) mixture and the oxygen rich and deficient circumstellar silicate from Ossenkopf et al. (1992) produce an excess flux at the 10 - 13  $\mu$ m wavelength range and a deficit at longer wavelengths compared to the CoKu Tau/4 spectrum. The model spectrum calculated for glassy silicate of mean cosmic composition Mg<sub>0.50</sub> Fe<sub>0.43</sub> Ca<sub>0.03</sub> Al<sub>0.04</sub> SiO<sub>3</sub> (optical constants from Jäger et al. 1994) fits well the 10  $\mu$ m band, but the shape of the spectrum between 20 and 30  $\mu$ m is different from the observed one. Figure 5 shows some examples of the synthetic spectra of models that we have considered do not fit the observed spectrum. It is important to mention that we have changed the temperature  $T_0$ , inclination angle and height of the wall in the ranges described below and we have not found any combination of parameters for these compositions that produces a good fit to the observed spectrum.

On the other hand, amorphous Mg-Fe glassy olivine (Mg<sub>0.5</sub> Fe<sub>0.5</sub> SiO<sub>4</sub>) and glassy pyroxene (in particular, Mg<sub>0.95</sub> Fe<sub>0.05</sub> SiO<sub>3</sub> and Mg<sub>0.8</sub> Fe<sub>0.2</sub> SiO<sub>3</sub>) with optical constants from Dorschner et al. (1995), produce a reasonable fit to the spectrum. In particular, the pyroxene has a broader  $10\mu$ m band than the observed one but fits the spectrum for  $\lambda > 18 \mu$ m better than the olivine. On the other hand, the shape of the 10  $\mu$ m band predicted for the olivine is in better agreement with the observed spectrum. We find that if olivine or pyroxene has less magnesium then the resulting model spectrum has a flatter 10  $\mu$ m band compared to the observed one. However, we are not considering both olivine and pyroxene, nor the effect of the grains shape and porosity, which could affect the shape of the bands. Thus, given the errors and our limited set of compositions, we only conclude that both, glassy olivine and glassy pyroxene can be present in the wall of CoKu Tau/4, and that there is no evidence of a crystalline component. Figures 6 and 7 show examples of the model spectra calculated for each of these ingredients that fit reasonably well the observed spectrum.

For each grain composition we calculate the temperature distribution using equation (8) and, in order to fit the observed spectrum, we vary the disk inclination angle and the height of the wall, which are properties not constrained by other means. Thus, for each composition we have calculated a small grid of wall models, for  $T_0 = 130$ , 135, 140, 145, 150, 155 and 160 K,  $\cos i = 0.25$ , 0.35, 0.45, 0.55, 0.65 and 0.75,  $H_{wall} = 200$ , 220, 240, 260, 280 and 300  $R_*$  (i.e., 1.77, 1.95, 2.13, 2.3, 2.48 and 2.66 AU). Assuming that gas and dust have the same temperature at the wall, we can evaluate a characteristic vertical gas scale height as  $h_{wall} = c_s(T_0)/\Omega_k(R_{wall}) = 1.05(T_0/140K)^{1/2}(R/10AU)^{3/2}$ , thus, the wall height we are trying span from 1.5 to 2.5 times  $h_{wall}$ . The values of  $H_{wall}/h_{wall}$  are consistent with the

<sup>&</sup>lt;sup>2</sup>http://www.astro.princeton.edu/ draine/dust/dustmix.html

height where the optical depth to the stellar radiation becomes unity times the local gas scale height at  $\sim 10$  AU, in a non-truncated accretion disk.

Table 1 summarizes the parameters that best fit the observed spectrum for each composition and for the two different reddening laws, Draine's and Moneti's. In this table, olmg50 referes to  $Mg_{0.5}$  Fe<sub>0.5</sub> SiO<sub>4</sub>, pyrmg95 to  $Mg_{0.95}$  Fe<sub>0.05</sub> SiO<sub>3</sub> and pyrmg80 to  $Mg_{0.8}$  Fe<sub>0.2</sub> SiO<sub>3</sub>. Given the uncertainties in the reddening law, dust composition and disk inclination angle, we can conclude that the hole has a radius  $R_{wall}$  between 9 and 12 AU, or  $R_{wall} = 10.5 \pm 1.5$  AU, corresponding to a maximum temperature in the atmosphere of the wall between 140 and 150 K. If Draine's reddending law is used or the silicate dust is dominated by olivine, the resulting wall is slightly colder and farther away than when the Moneti's law is used or the dust is dominated by pyroxene. In each case, a different set of disk inclination angles and wall heights are required to fit the observed spectrum. The inclination angle is not well constrained from the comparison between the synthetic spectrum, however for different compositions, inclination angles, temperatures and reddening laws, we have a robust estimate of the height of the wall relative to its radius,  $H_{wall}/R_{wall} \approx 0.22 \pm 0.02$ .

#### 3.4. Limits on dust in the inner disk

In this section, we quantify an upper limit of the dust mass in the inner hole of CoKu Tau/4. The dust mean temperature is calculated assuming radiative equilibrium between the dust grains and the stellar radiation field. We assume the inner hole, filled with gas and small grains, has a constant optical depth at 10  $\mu$ m (measured from the midplane to the surface of the disk) as a function of radius. The mass in dust in the inner disk is given by

$$M_{sil}^{hole} \approx 6.6 \left(\frac{\tau_{10\mu m}}{\kappa_{10\mu m}}\right) \left(\frac{\zeta_{sil}}{0.0034}\right) \left(\frac{R_{wall}}{10 \ AU}\right)^2 \text{lunar masses},$$
 (20)

For olivine Mg<sub>0.5</sub> Fe<sub>0.5</sub> SiO<sub>4</sub>, with a  $a_{max} = 0.25 \mu \text{m}$ , the absorption coefficient at the 10  $\mu \text{m}$  peak is  $\kappa_{10\mu\text{m}} = 9 \text{ cm}^2 \text{ g}^{-1}$ , assuming a silicate dust to gas mass ratio  $\zeta_{sil} = 0.0034$ . Thus, for  $\tau_{10\mu\text{m}} = 0.01$ , and a wall radius  $R_{wall} \sim 10 \text{ AU}$ , the mass in silicates in the inner hole is 0.007 lunar masses.

The left panel of Figure 8 shows the contribution to the SED of the dust in the hole (assuming a sublimation temperature  $T_{sil} = 1400 \text{ K}$ ) for different values  $\tau_{10\mu\text{m}}$ . The temperature of the hottest dust grains inside this inner hole is such that the emissivity is larger at 10  $\mu$ m than at 20  $\mu$ m, in contrast to the observed spectrum. The only way to compensate for this effect is to assume a particular radial dependence of  $\tau_{10\mu\text{m}}$ , for instance, if  $\tau_{10\mu\text{m}}$  is

Table 1: Parameters for the wall

	Moneti's law				Draine's law			
Silicates	$T_0$	$R_{wall}$	$\cos i$	$H_{wall}/R_{wall}$	$T_0$	$R_{wall}$	$\cos i$	$H_{wall}/R_{wall}$
	K	AU			K	AU		
olmg50	145	11.0	0.35	0.22/0.24	140	12.1	0.35	0.20/0.22
			0.45	0.21/0.22			0.45	0.2/0.22
			0.55	0.21/0.22			0.55	0.20
			0.65	0.22			0.65	0.20
	150	10.1	0.35	0.21	145	11.0	0.25	0.21/0.22
			0.45	0.21			0.35	0.19/0.21
			0.55	0.21				
pyrmg95	140	10.3	0.45	0.24	140	10.3	0.35	0.22
			0.55	0.24/0.26			0.45	0.21
			0.65	0.24			0.55	0.21/0.22
	145	9.4	0.25	0.28			0.65	0.21/0.22
			0.35	0.23/0.24			0.75	0.22
			0.45	0.23/0.24	145	9.3	0.25	0.21
			0.55	0.23			0.35	0.19/0.21
			0.65	0.23			0.45	0.19
	150	8.6	0.25	0.23/0.25				
			0.35	0.21				
			0.45	0.21				
pyrmg80	140	10.4	0.35	0.25	135	11.4	0.45	0.23
			0.45	0.24			0.55	0.23
			0.55	0.24	140	10.4	0.25	0.24/0.25
			0.65	0.25			0.35	0.22
	145	9.4	0.35	0.23/0.24			0.45	0.20/0.22
			0.45	0.23			0.55	0.20
			0.55	0.23			0.65	0.22
	150	8.7	0.35	0.20/0.22			0.75	0.22
					145	9.4	0.25	0.23
							0.35	0.19/0.21
							0.45	0.19
							0.55	0.19

very small in the hole and increases rapidly at  $R \sim R_{\rm wall}$  (which is precisely how the wall is defined). For these small grains, we find that the upper limit in the mass of silicates in the inner disk is  $M_{sil}^{hole} < 0.0007$  lunar masses. A higher mass than this limit would distort the 10  $\mu$ m silicate band.

The right panel of Figure 8 illustrates the effect of increasing the maximum grain size. For a fixed value of the optical depth at 10  $\mu$ m,  $\tau_{10\mu\rm m}=0.01$ , we show the spectrum of the interior for different maximum grain sizes. Since the absorption coefficient at 10  $\mu$ m decreases with  $a_{max}$ , each spectrum corresponds to a different silicate mass. If grains are larger, the mass limit increases. For instance, if the grains in the inner hole have  $a_{max}=10$   $\mu$ m, then  $M_{sil}^{hole}<0.0013$  lunar masses.

There are not enough constraints on the properties of the whole disk, but speculating that before the gap formation it was a typical  $\alpha$ -irradiated disk with  $\dot{M}=10^{-8}~\rm M_{\odot}~\rm yr^{-1}$  and  $\alpha=0.01$ , the mass in gas of the unperturbed inner region (for  $R<10~\rm AU$ ) is  $M_{gas}=3\times10^{-3}~\rm M_{\odot}$ . For the adopted silicate dust to gas mass ratio, one would expect to find  $M_{sil}^{hole}=250~\rm lunar$  masses in the hole. The lost mass in grains could be locked in larger bodies or could have been accreted by the star. In the first case, bodies would have grown to  $\sim 30~\rm km$  to account for this mass, assuming that the same power law holds even for this huge size.

#### 3.5. The outer disk contribution

Given the uncertainty of the flux at 60  $\mu$ m and that there is only an upper limit for the flux at 1.3 mm ( $F_{\nu} < 15$  mJy, Osterloh & Beckwith 1995), it is difficult to constrain the outer disk.

The wall treatment assumes plane-parallel geometry. We therefore estimate that the heated wall region has a radial thickness  $\Delta R \lesssim H_{\rm wall}$ , where  $H_{\rm wall}$  is the thickness of the wall photosphere. Then, measured either radially or vertically,

$$\tau_d \sim \kappa_d \Sigma$$
. (21)

If we estimate  $\kappa_d \sim 2 \text{ cm}^2 \text{ g}^{-1}$  (see §3.3), then

$$\tau_d \sim \Sigma(\text{cgs}).$$
 (22)

Our disk models with typical parameters for T Tauri stars ( $\dot{M} \sim 10^{-8} \rm M_{\odot} \, yr^{-1}$ ,  $\alpha = 0.01$ ) yield  $\Sigma \sim 10 \rm g \, cm^{-2}$  at 10 AU, so  $\tau_d \sim 10$ , consistent with our optically-thick wall treatment but low enough not to contribute significantly at 1.3 mm (the mass of the wall is only  $\sim 10^{-4} \rm M_{\odot}$ ). Of course, the disk structure might be quite different, with a pile-up of material at the

disk wall (a ring); in this case we can limit the amount of mass present, depending upon the adopted opacity, assuming that the wall and the disk are optically thin, taking the Rayleigh-Jeans limit, and taking the minimum temperature of the wall,  $T_{min} \sim 85 \text{ K}$  (equation 13) as the maximum temperature of the disk,

$$\left(\frac{M_{disk}}{0.001 \text{M}_{\odot}}\right) < \left(\frac{F_{\nu}}{15 \text{mJy}}\right) \left(\frac{\kappa_{1.3 \text{mm}}}{0.01 \text{cm}^2 \text{ g}^{-1}}\right)^{-1} \left(\frac{T_{min}}{85 \text{ K}}\right)^{-1}$$
 (23)

where the adopted opacity corresponds to a maximum grain size  $\sim 1$  mm. Smaller or bigger maximum grain sizes would imply a higher mass given the same flux. To better constrain the outer disk, it would be very useful to measure the fluxes at 70  $\mu$ m and longer wavelengths.

## 4. Origin of the hole in CoKu Tau 4

What is the origin of the central clearing in the CoKu Tau/4 disk? Processes such as grain coagulation and disk accretion are expected to play a role in preferentially reducing the opacity of the inner disk relative to the outer disk due to both the high surface densities and shorter orbital periods in this region. So, as alluded to earlier (cf. section 3.4), a possible explanation for the observed SED is that grain growth has led to the production of bodies up to 30 km in size, rendering the inner disk optically thin. Whether or not models of disk accretion and grain growth can reproduce in detail the observed SED of CoKu Tau/4 is an interesting topic for future study.

In the context of the model presented here, we show that the observed SED of CoKu Tau/4 is consistent with a dramatic decrement in the dust opacity at a radial distance of 10 AU. An interesting interpretation of this structure is that the growth of large bodies has reached an advanced state, producing a planet with a mass large enough to open a substantial gap, allow the interior material to accrete onto the star, and prevent through orbital resonances the progress toward the star of disk material further out. This effect has been suggested as the reason for central clearings in disks around T Tauri stars (e.g., Marsh & Mahoney 1992, 1993) and debris disks (Jura et al. 1993; Backman, Gillett & Low 1986). We consider this also to be the most probable origin for the clearing in CoKu Tau/4; in fact, the case for planet formation is somewhat stronger than in the older systems, after considering several alternatives as follows.

Radiation pressure or Poynting-Robertson effect. In an optically thin disk of this size, the lifetime of dust grains 10 AU from a star like CoKu Tau/4 due to these effects would be about  $10^5$  years (see, e.g. Chen & Jura 2001, or Burns, Lamy & Soter 1979). In a disk optically thick to most of the starlight, the time scales are substantially longer (>> 1

Myr), as the material would have to be removed an optical depth at a time. The outer disk of CoKu Tau/4 is quite optically thick even in the mid infrared; so are the inner disks around most other Classical T Tauri stars. Thus these effects are very unlikely to be important here. Even if they were, they would not naturally lead to a very sharp edge.

Sharp change in gravitational field at 10 AU (see Duschl 1989). This effect, which has been invoked to explain the central clearings in galactic nuclei, could be used here if the disk were self-gravitating at r > 10 AU; the inner part would fall in and be accreted by the star on the viscous time scale (about  $10^5$  years; Quillen et al. 2004). However, the limit on the mass of the CoKu Tau/4 disk from millimeter-wave observations (Osterloh and Beckwith 1995),  $10^{-3} M_{\odot}$ , is too small for the disk to be self-gravitating.

Radial grain segregation. In debris disks around A stars young enough for some gas still to be present, it has been predicted that the combined effects of radiation pressure and gas drag would lead to central clearings in the distribution of small grains (Takeuchi and Artymowicz 2001). The radiative requirements are similar to those of radiation pressure and Poynting-Robertson drag, though; in the present case the disk is too optically thick, and the star too cool, for this process to produce a central clearing within 1 Myr.

Stellar companion. Were CoKu Tau/4 to have a stellar or planetary companion, a clear gap would be produced on timescales shorter than the 1 Myr stellar age, if the accretion timescale were sufficiently short, and if the companion were sufficiently massive both to open a gap in the disk (i.e., if its Hill radius were to exceed the original half-density thickness of the disk), and to prevent migration. Accretion of the inner-disk material would take place on the viscous timescale of 10<sup>5</sup> years, which is indeed sufficiently short. A terrestrial-size planet would be unable to produce a gap or prevent migration. A stellar companion could do both. No such companion has yet been observed. The visible and infrared properties of CoKu Tau/4 are accurately consistent with a single M1.5 pre-main-sequence star; a companion star is constrained to have luminosity of at most a small fraction of that of the M1.5 star, for which the luminosity is already small on the scale of stars. Thus it is not impossible that the central clearing has been produced and maintained by a very low-mass star which has so far escaped detection. The range of stellar masses for this to work is so narrow, however, that this seems less likely an option than a substellar companion.

A companion in a wide range of masses in the giant planet or brown dwarf regime would produce such an empty, sharp-edged clearing as we see. Upon formation of the companion, material further out than the strongest orbital resonances would be held up by frequent collisions at these resonances until the mass held up were similar to the mass of the companion. Material inside these resonances would simply be accreted on the viscous time scale. Quillen et al. (2004) have recently simulated the dynamics of a CoKu Tau/4-like disk

that undergoes giant-planet formation, and found that clearings like the one observed were produced for companions as small as 0.1 Jupiter masses.

Observations can be used to test the scenario proposed in this paper to interpret the spectrum of CoKu Tau/4. For instance, molecular line observations could probe whether the outer disk is gaseous; continuum millimeter observations can be used to quantify the outer disk mass; spatially resolved images could confirm that there is a sharp decline in the dust column density around 10 AU and might reveal whether the disk has the non-axisymmetric structure that is expected to be induced by the planet (e.g., Quillen et al. 2004).

## 5. Discussion and Summary

The spectrum of CoKu Tau/4 is consistent with that expected from a disk truncated at an inner radius  $\sim 10$  AU. No detectable material is in the inner hole; the spectrum indicates at most 0.0007 lunar masses of small silicate grains in the inner hole region. Even though CoKu Tau/4 is much younger than TW Hya, the hole in its inner disk is larger and apparently more evacuated of dust and gas (judged by the lack of near-infrared dust emission and gaseous accretion), and its outer disk appears to be much less massive. This comparison clearly indicates that age is not the sole parameter in determining disk evolution. That other parameters influence the properties of pre-main sequence disks has been clear for some time. For example, nearly half the stars in Taurus lack inner disks, some (but not necessarily all) of which can be explained by the presence of perturbing binary companions (e.g., Mathieu et al. 2000, and references therein).

Because it seems likely that even binary systems once possessed accretion disks (see, e.g., Bate, Bonnell, & Bromm 2003), there must be a wide range of evolutionary timescales for protoplanetary disks. The reasons for this range of timescales are not clear, but we conjecture that initial angular momentum could play a crucial role; disks of similar mass but much smaller initial radii are more likely to fragment and to coagulate faster (given higher initial disk surface densities). This conjecture predicts that the outer radius of the CoKu Tau/4 disk is small; observational efforts to explore this possibility should be made. In any case, given the low disk mass estimate, CoKu Tau/4 may be a system observed just barely before the initial disk material disappears.

Finally, to summarize our results, we find that an inner disk wall at  $R \sim 10$  AU with a half-height  $H_{\rm wall} \sim 2$  AU, is responsible for the observed excess between 8 and 30  $\mu$ m. This inner wall has an optically thin atmosphere, closer to the star, with a temperature decreasing with radius. The highest temperature of the wall is  $\sim 145$  K, but decreases rapidly to  $\sim 85$ 

K in the deepest layers. Both the 10 and 20  $\mu$ m bands emerge from the optically thin hotter layers. The spectrum for  $\lambda > 20$   $\mu$ m emerges from the optically thick layers of the wall. At even longer wavelengths the whole wall becomes optically thin, and it is expected that the outer disk dominates the SED. Using an upper flux limit at 1.3 mm (Osterloh & Beckwith 1995), and assuming that the wall is so optically thin at this wavelength that it does not contribute to the flux, we estimate the mass of the outer disk to be less than 0.001  $M_{\odot}$  for a maximum grain size of 1 mm. The central star dominates the spectrum at  $\lambda < 8$   $\mu$ m.

From an analysis of the 10  $\mu$ m feature, we find that most of the dust in the wall should be glassy Fe Mg olivine and/or pyroxene, with no evidence of a crystalline component. We believe this represents the initial, unprocessed state of the dust in the disk that formed around CoKu Tau/4 .

## 6. Appendix

The coordinate system x, y and z is centered on the star, the z axis is the disk rotation axis, and the plane (x, y) is the disk midplane. We use also cylindrical coordinates R,  $\theta$  and z. The wall is a cylinder with radius  $R_{\text{wall}}$  and total height  $2H_{\text{wall}}$ . Points on the wall surface have coordinates z,  $x = R_d \cos \theta$  and  $y = R_d \sin \theta$ . We use another coordinate system X, Y, Z, also centered on the star, where Z is along the line of sight and (X, Y) is the plane of the sky. Both systems coincide when the disk is pole-on. The transformation between coordinate systems is

$$x = X \tag{24}$$

$$y = Y\cos i - Z\sin i \tag{25}$$

$$z = Y\sin i + Z\cos i \tag{26}$$

or

$$X = x \tag{27}$$

$$Y = y\cos i + z\sin i \tag{28}$$

$$Z = z\cos i - y\sin i \tag{29}$$

The normal to the cylinder farthest wall (which is the one the observer will see) is

$$\hat{n} = -\hat{R} = -\cos\theta \hat{x} - \sin\theta \hat{y} \tag{30}$$

thus, the cosine between the line of sight

$$\hat{Z} = -\sin i \,\,\hat{y} + \cos i \,\,\hat{z},\tag{31}$$

and the normal to the visible surface of the wall is

$$\cos\Theta = \hat{Z} \cdot \hat{n} = \sin i \sin \theta \tag{32}$$

A surface element of the visible area is  $dA = dX dY = -R_d \sin \theta d\theta dY$ . To find the limits of the visible surface, we have to define two ellipses (given by the projections of the upper and lower tops of the wall; see Figure 9). For the upper ellipse

$$\frac{Y_{up}}{R_d} = \pm \cos i \sqrt{1 - X^2 / R_d^2} + \frac{H}{R_d} \sin i$$
 (33)

For the lower ellipse,

$$\frac{Y_{down}}{R_d} = \pm \cos i \sqrt{1 - X^2 / R_d^2} - \frac{H}{R_d} \sin i$$
 (34)

Which can be written also in terms of  $\theta$ , using  $X = x = R_d \cos \theta$ ,

$$\frac{Y_{up}}{R_d} = \pm \cos i \sin \theta + \frac{H}{R_d} \sin i \tag{35}$$

$$\frac{Y_{down}}{R_d} = \pm \cos i \sin \theta - \frac{H}{R_d} \sin i \tag{36}$$

Both ellipses intersect at critical angles:  $\theta_c$  and  $\pi - \theta_c$ , where  $\theta_c$  is given by

$$-\cos i \sin \theta_c + \frac{H}{R_d} \sin i = \cos i \sin \theta_c - \frac{H}{R_d} \sin i \tag{37}$$

$$\sin \theta_c = \frac{H}{R_d} \tan i = \delta \tag{38}$$

Depending on the inclination angle i, both ellipses can intersect if  $\delta < 1$  or not if  $\delta > 1$  (see Figure 9). If  $\delta > 1$ , then the integration region is defined by the upper ellipse and

 $Y_{up}^- < Y < Y_{up}^+, \ 0 < \theta < \pi.$  If  $\delta < 1$ , there are two regions: if  $0 < \theta < \sin^{-1} \delta$  then  $Y_{up}^- < Y < Y_{up}^+$  but if  $\sin^{-1} \delta < \theta < \pi/2$  then  $Y_{up}^- < Y < Y_{down}^+$ .

This work is based on observations made with the Spitzer Space Telescope, which is operated by the Jet Propulsion Laboratory, California Institute of Technology under NASA contract 1407. Support for this work was provided by NASA through Contract Number 1257184 issued by JPL/Caltech and through the Spitzer Fellowship Program, under award 011 808-001. PD and RFH acknowledge grants from CONACyT and DGAPA. NC and LH acknowledge support by NSF grant AST-9987367 and NASA grant NAG5-10545. FK akcnowledges support provided by NASA through the Spitzer Felloship Program, under award 011 808-001.

#### REFERENCES

Backman, D. E., Gillett, F. C., & Low, F. J. 1986, Advances in Space Research, 6, 43

Baraffe, I., Chabrier, G., Allard, F., Hauschildt, P.H. 1998, A&A, 337, 403

Batalha, C., Batalha, N. M., Alencar, S. H. P., Lopes, D. F., & Duarte, E. S. 2002, ApJ, 580, 343

Bate, M. R., Bonnell, I. A., & Bromm, V. 2003, MNRAS, 339, 577

Begemann, B., Dorschner, J., Henning, T., Mutschke, H., & Thamm, E. 1994, ApJ, 423, 71

Begemann, B., Henning, T., Mutschke, H., & Dorschner, J. 1995, Planet. Space Sci., 43, 1257

Bohren, C. F. & Huffman, D. R. 1983, New York: Wiley, 1983

Bouwman, J., de Koter, A., Dominik, C., & Waters, L. B. F. M. 2003, A&A, 401, 577

Bruzual A., G. & Charlot, S. 1993, ApJ, 405, 538

Burns, J. A., Lamy, P. L., & Soter, S. 1979, Icarus, 40, 1

Calvet, N., Patiño, A., Magris, G., & D'Alessio, P. 1991, ApJ, 380, 617.

Calvet, N., Magris, G., Patiño, A., & D'Alessio, P. 1992, Rev. Mex. Astronom. Astrofís., 24, 27

Calvet, N., D'Alessio, P., Hartmann, L., Wilner, D., Walsh, A., & Sitko, M. 2002, ApJ, 568, 1008

Calvet, N., Muzerolle, J., Briceño, C., Hernández, J., Hartmann, L., Saucedo, J.L., & Gordon, K.D. 2004, AJ(in press)

Chen, C. H. & Jura, M. 2001, ApJ, 560, L171

Cohen, M. & Kuhi, L. V. 1979, ApJS, 41, 743

D'Alessio, P., Calvet, N., Hartmann, L., Lizano, S. and Cantó, J. 1999, ApJ, 527, 893 (Paper II)

Dorschner, J., Friedemann, C., Guertler, J., & Henning, T. 1988, A&A, 198, 223

Dorschner, J., Begemann, B., Henning, T., Jäger, C., & Mutschke, H. 1995, A&A, 300, 503

Draine, B. T. & Lee, H. M. 1984, ApJ, 285, 89

Draine, B. T. 2003, ARA&A, 41, 241

Dullemond, C. P., Dominik, C., & Natta, A. 2001, ApJ, 560, 957

Duschl, W. J. 1989, MNRAS, 240, 219

Forrest et al. 2004, ApJS, 154, 443

Hartmann, L. 2003, ApJ, 585, 398

Henning, T., Begemann, B., Mutschke, H., & Dorschner, J. 1995, A&AS, 112, 143

Henning, T. & Mutschke, H. 1997, A&A, 327, 743

Henning, Th., Il'In, V. B., Krivova, N. A., Michel, B., & Voshchinnikov, N. V. 1999, A&AS, 136, 405

Indebetouw, R. et al. 2004, ApJ, submitted, astro-ph/0406403

Jäger, C., Mutschke, H., Begemann, B., Dorschner, J., & Henning, T. 1994, A&A, 292, 641

Jura, M., Zuckerman, B., Becklin, E. E., & Smith, R. C. 1993, ApJ, 418, L37

Kenyon, S. J., Dobrzycka, D. and Hartmann, L. 1994, AJ, 108, 1872

Kenyon, S.J., & Hartmann, L. 1995, ApJS, 101,117 (KH95)

Kenyon, S. J., Brown, D.I., Tout, C.A. & Berlind, P., 1998, AJ, 115, 2491

Lutz, D. 1999, The Universe as Seen by ISO, ed. P. Cox, & M. F. Kessler, ESA-SP 427, 623

Marsh, K. A. & Mahoney, M. J. 1992, ApJ, 395, L115

Marsh, K. A. & Mahoney, M. J. 1993, ApJ, 405, L71

Mathieu, R. D., Ghez, A. M., Jensen, E. L. N., & Simon, M. 2000, Protostars and Planets IV, 703

Mathis, J. S., Rumpl, W., & Nordsieck, K. H. 1977, ApJ, 217, 425

Mathis, J. S. 1989, LPI Contributions, 691, 48

Mihalas, D. 1978, Stellar Atmospheres (San Francisco:Freeman)

Moneti, A., Stolovy, S., Blommaert, J. A. D. L., Figer, D. F., & Najarro, F. 2001, A&A, 366, 106

Muzerolle, J., Calvet, N., Briceño, C., Hartmann, L., & Hillenbrand, L. 2000, ApJ, 535, L47

Muzerolle, J., Calvet, N., Hartmann, L., & D'Alessio, P. 2003, ApJ, 597, L149

Ossenkopf, V., Henning, T., & Mathis, J. S. 1992, A&A, 261, 567

Osterloh, M. & Beckwith, S. V. W. 1995, ApJ, 439, 288

Pascucci, I., Wolf, S., Steinacker, J., Dullemond, C. P., Henning, T., Niccolini, G., Woitke, P., & Lopez, B. 2004, A&A, 417, 793

Pollack, J. B., Hollenbach, D., Beckwith, S., Simonelli, D. P., Roush, T. & Fong, W. 1994, ApJ, 421, 615 (P94)

Posch, T., Kerschbaum, F., Mutschke, H., Dorschner, J., & Jäger, C. 2002, A&A, 393, L7

Quillen, A. C., Blackman, E. G., Frank & A., Varniére, P. 2004, ApJ, 612, L137

Rice, W. K. M., Wood, K., Armitage, P. J., Whitney, B. A., & Bjorkman, J. E. 2003, MNRAS, 342, 79

Siess, L., Dufour, E., & Forestini, M. 2000, A&A, 358, 593

Simpson, J. P. 1991, ApJ, 368, 570

Sitko, M. L., Lynch, D. K., & Russell, R. W. 2000, AJ, 120, 2609

- Strom, K. M., Strom, S. E., Edwards, S., Cabrit, S., & Skrutskie, M. F. 1989, AJ, 97, 1451
- Takeuchi, T. & Artymowicz, P. 2001, ApJ, 557, 990
- Uchida, K. I. et al., 2004, ApJS, 154, 439
- Webb, R. A., Zuckerman, B., Platais, I., Patience, J., White, R. J., Schwartz, M. J., & McCarthy, C. 1999, ApJ, 512, L63
- Wiscombe, W.J., 1979, Mie scattering calculations: advances in technique and fast, vector-speed computer codes, NCAR/TN-140 + STR, National Center for Atmospheric Research, Boulder, Colo.
- Wuchterl, G., Guillot, T., & Lissauer, J. J. 2000, Protostars and Planets IV, 1081
- Zinner, E. K., Caillet, C., & El Goresy, A. 1991, Earth and Planetary Science Letters, 102, 252

This preprint was prepared with the AAS IATEX macros v5.2.

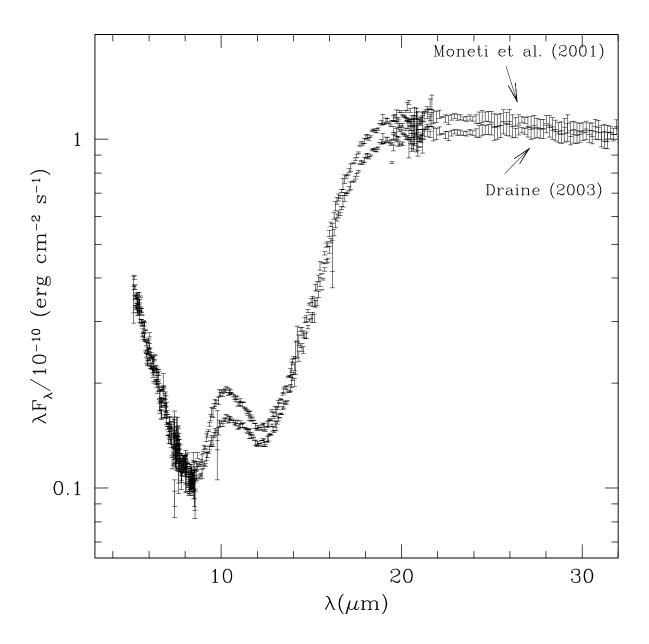


Fig. 1.— Spectrum of Co Ku Tau 4 corrected using reddening laws by Draine (2003) and Moneti et al. (2001) assuming  $A_V$ =3. The IRS fluxes are shown by error bars wich represent the observed error, estimated as half of the absolute value of the difference in flux from the spectra independently obtained at the two nod positions of the telescope for each order of Short-Low and Long-Low.

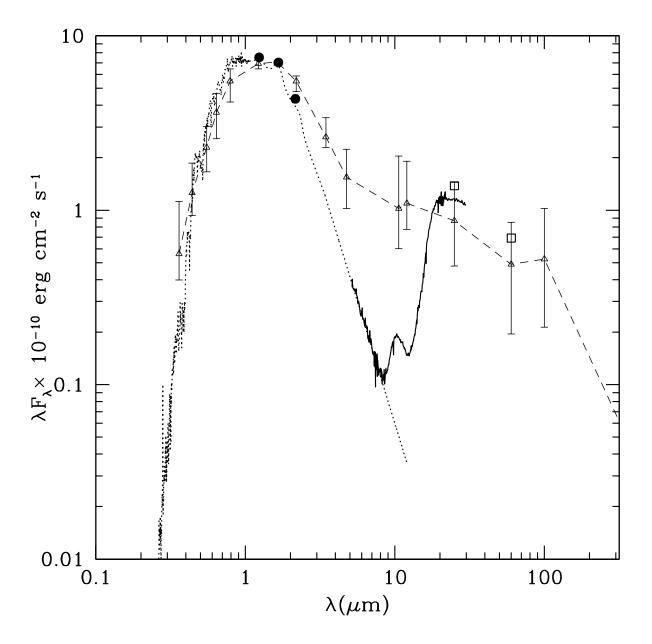


Fig. 2.— Spectral energy distribution of CoKu Tau/4 (squares from Strom et al. 1989; circles from 2MASS; IRS portion from Forrest et al. 2004) corrected using the reddening law by Moneti et al. (2001) with  $A_V=3$ , compared to the median SED of Classical T Tauri stars in Taurus (triangles and dashed line). The error bars of the median points represent the quartiles (D'Alessio et al. 1999). We also show a synthetic spectrum for the central star taken from Bruzual & Charlot (1993), for  $T_*=3720$  K and  $R_*=1.9$  R<sub> $\odot$ </sub>.

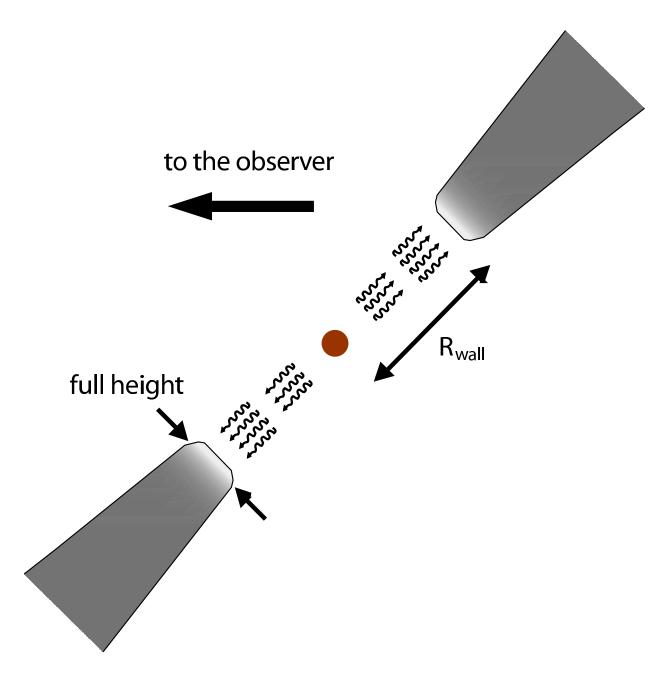


Fig. 3.— Schematic representation of the truncated disk in Co Ku Tau 4.

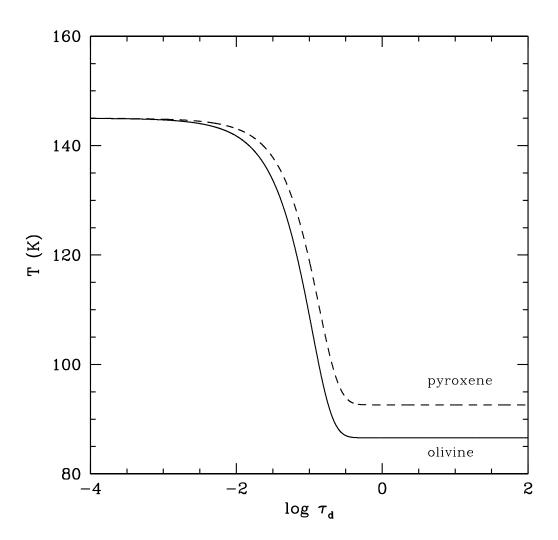


Fig. 4.— Radial distribution of temperature for wall models whose synthetic spectrum fits the observed CoKu Tau/4 spectrum. Both models have  $T_0 = 145$  K, one contains  $Mg_{0.5}$   $Fe_{0.5}$  olivine (solid line) and the other one has  $Mg_{0.8}$   $Fe_{0.2}$  pyroxene (dashed line), to illustrate the effect of the different silicate compositions on the temperature distribution.

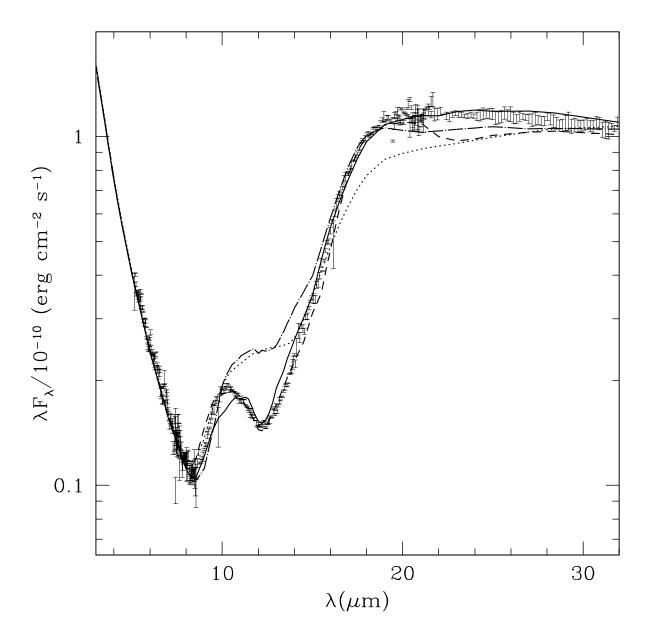


Fig. 5.— Spectra of wall models calculated using different optical constants: silicates from Draine(2003) (dotted line) for  $H_{wall}$  =280  $R_*$ ; glassy silicate of mean cosmic composition Mg<sub>0.50</sub> Fe<sub>0.43</sub> Ca<sub>0.03</sub> Al<sub>0.04</sub> SiO<sub>3</sub> (dashed line) with optical constants from Jäger et al. (1994) and  $H_{wall}$  =240  $R_*$ ; glassy bronzite (solid line) with optical constants from Dorschner et al. (1988) and  $H_{wall}$  = 240  $R_*$ ; oxygen rich circumstellar silicates (dot-dashed line) with optical constants from Ossenkopf et al. (1992) and  $H_{wall}$  = 320  $R_*$ . In all these models  $T_0$  =145 K and cos i = 0.55. The synthetic spectra are compared to the spectrum of CoKu Tau/4 corrected using Moneti's reddening law.

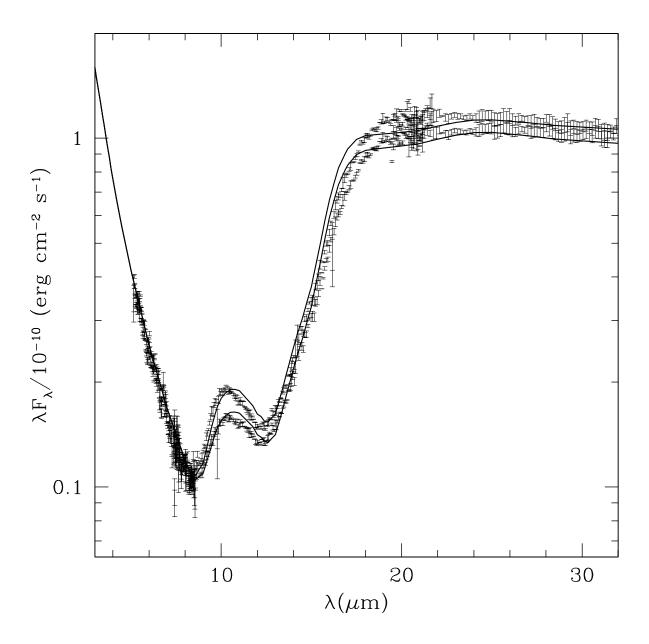


Fig. 6.— Examples of wall model spectra (solid lines) that fit to the observed spectrum of CoKu Tau/4 corrected by the reddening laws of Draine (2003) (model parameters:  $T_0 = 140 \text{ K}$ ,  $\cos i = 0.45$  and  $H_{wall} = 280 R_*$ ) and Moneti et al. (2001) (model parameters:  $T_0 = 145 \text{ K}$ ,  $\cos i = 0.45$  and  $H_{wall} = 260 R_*$ ). The dust consists of small grains ( $a_{max} = 0.25 \mu \text{m}$ ) of glassy olivine, with 50 % Fe and 50 % Mg, with a small amount of organic and troilite grains (see §3.3).

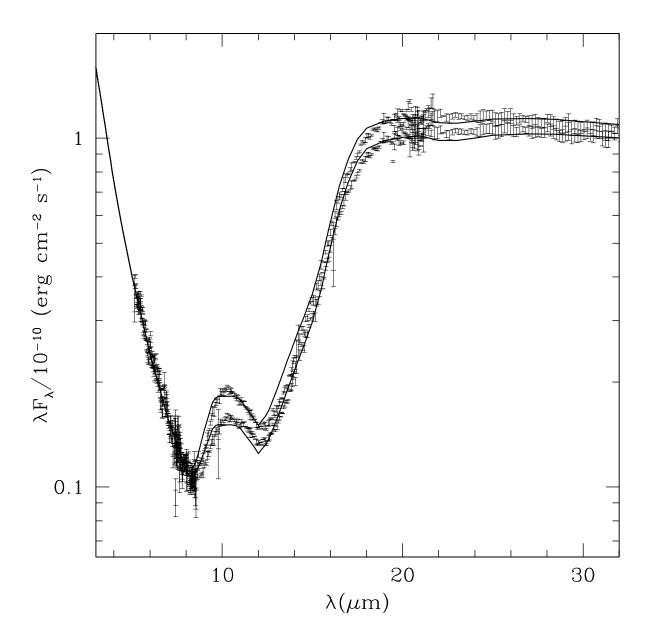


Fig. 7.— Example of wall models spectra (solid lines) that fit to the observed spectrum of CoKu Tau/4 corrected by the reddening laws of Draine (2003) (model parameters:  $T_0 = 140$  K,  $\cos i = 0.45$  and  $H_{wall} = 240$   $R_*$ ) and Moneti et al. (2001) (model parameters:  $T_0 = 145$  K,  $\cos i = 0.45$  and  $H_{wall} = 240$   $R_*$ ). The dust consists of small grains ( $a_{max} = 0.25$   $\mu$ m) of glassy pyroxene, with 20 % Fe and 80 % Mg, with a small amount of organic and troilite grains (see §3.3).

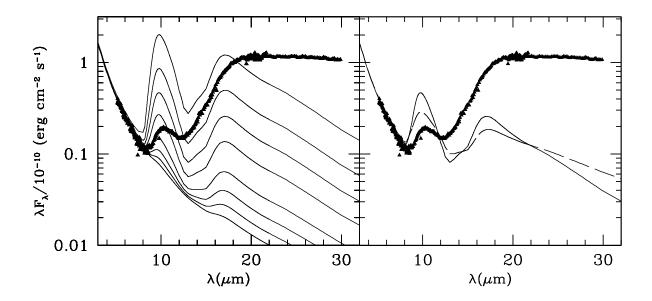


Fig. 8.— Spectrum of dust in the inner disk compared to the IRS spectrum of Co Ku Tau 4 corrected using the reddening law by Moneti et al. 2001. The adopted dust is composed by glassy olivine, with 50 % Fe and 50 % Mg. Left panel: for  $a_{max}=0.25~\mu{\rm m}$  and each curve corresponds to a different total silicate mass  $M_{sil}^{hole}=0.00015,\,0.0004,\,0.0007,\,0.0005,\,0.0015,\,0.004,\,0.007,\,0.015$  and 0.04 lunar masses (corresponding to  $\tau_{10\mu{\rm m}}=0.0002,\,0.0005,\,0.001,\,0.002,\,0.005,\,0.01,\,0.02,\,0.05,\,$  from bottom to top). Right panel: for  $\tau_{10\mu{\rm m}}=0.01$ ; each curve corresponds to a different maximum grain size  $a_{max}=0.25$  (solid line), 10 (long-dashed line) (corresponding to  $M_{sil}^{hole}=0.007$  and 0.013 lunar masses, respectively). Biger maximum grain sizes, for the same optical depth at 10  $\mu{\rm m}$ , produce a similar spectrum than the case for  $a_{max}=10~\mu$  m, but for a different total dust mass. For instance,  $a_{max}=1$  cm corresponds to 0.36 lunar masses,  $a_{max}=1$  m, to 3.6 lunar masses. In each of these cases,  $a_{min}=0.005~\mu{\rm m}$  and the exponent of the size distribution is p=3.5.

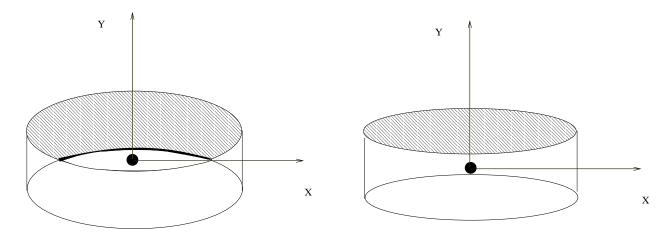


Fig. 9.— Schematic representation of the visible surface of the wall (dashed surface) as seen by the observer for two inclination angles, one corresponding to  $\delta < 1$  (the star is visible) and the other one to  $\delta > 1$  (the star is invisible).