# I. Kreykenbohm<sup>1,2</sup>, K. Pottschmidt<sup>3,2</sup>, P. Kretschmar<sup>3,2</sup>, A. La Barbera<sup>4</sup>, L. Sidoli<sup>5</sup>, J. Wilms<sup>6</sup>, S. Fritz<sup>1</sup>, A. Santangelo<sup>4</sup>, W. Coburn<sup>7</sup>, W. A. Heindl<sup>8</sup>, R. E. Rothschild<sup>8</sup>, and R. Staubert<sup>1</sup>

<sup>1</sup>Institut für Astronomie und Astrophysik – Astronomie, University of Tübingen, Germany

<sup>2</sup>INTEGRAL Science Data Center, ISDC, 1290 Versoix, Switzerland

<sup>3</sup>Max-Planck-Institut für extraterrestrische Physik, Giessenbachstr. 1, 85740 Garching, Germany

<sup>4</sup>IASF CNR Palermo, Italy

<sup>5</sup>IASF Milano, Italy

<sup>6</sup>Department of Physics, University of Warwick, Coventry, CV7 1AL, UK

<sup>7</sup>Space Sciences Laboratory, University of California, Berkeley, Berkeley, CA, 94702-7450, U.S.A.

<sup>8</sup>CASS, University of California, San Diego, La Jolla, CA 92093, U.S.A.

#### ABSTRACT

We present observations of the High Mass X-ray Binary GX301-2 taken during the Galactic Plane Scan (GPS) with INTEGRAL following our RXTE observations (Kreykenbohm et al., 2004). The optical companion of GX 301-2 is the B1Ia+ hypergiant Wray 977 with a luminosity of  $1.3 \times 10^6 \,\mathrm{L_{\odot}}$ and a mass of  $\sim 48 \,\mathrm{M}_{\odot}$  making the system one of the most massive X-ray binaries known. The system was observed 24 times during the GPS thus covering many orbital phases including the pre-periastron flare. The source is clearly detected in all INTE-GRAL instruments in most pointings. The derived X-ray light curves show strong variability on all timescales. Depending on the orbital phase of the pointings, the luminosity changes by factor of more than 10 during the pre-periastron flare compared to other pointings. Furthermore, broad band spectra using all instruments available on INTEGRAL are compared with data taken by the RXTE instruments PCA and HEXTE (using the same data as in Kreykenbohm et al., 2004).

#### 1. WRAY 977 AND GX 301-2

GX 301-2 consists of a 1.4 M<sub> $\odot$ </sub> neutron star orbiting the early B-emission line star Wray 977. The neutron star is an accreting X-ray pulsar with a rotational period of~685 s and a magnetic field strength of ~4 × 10<sup>12</sup> G (derived from the measurement of a cyclotron line at ~35 keV, Kreykenbohm et al., 2004). While Parkes et al. (1980) classify Wray 977 as a B2 Iae supergiant, Kaper et al. (1995) reclassify it as a B1 Ia+ hypergiant, derive a distance of d= 5.3 kpc, opposed to ~1.8 kpc, and a higher lower mass limit of ~48 M<sub> $\odot$ </sub>. The latter authors also estimate a mass-loss via wind ( $v_{\infty} = 400 \,\mathrm{km \, s^{-1}}$ ) of

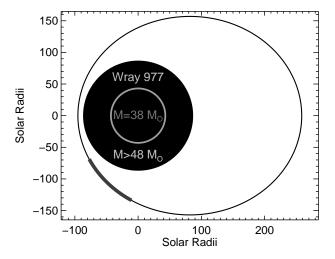


Figure 1. Sketch of the system GX 301-2 / Wray 977 based on the parameters of Kaper et al. (1995). The approximate position of the pre periastron flare is shown in grey. The inner circle represents the size of Wray 977 when using the more conservative values given by Parkes et al. (1980).

 $\sim 10^{-5} \,\mathrm{M_{\odot}/yr}$  which is one of the highest wind-massloss rates known. This dense wind can supply the accreting neutron star even over a large distance (e.g., apastron) with enough material to explain the observed luminosity of  $\sim 10^{37} \,\mathrm{erg \ s^{-1}}$ .

The orbit of the neutron star has a period of  $41.498\pm0.007$  days (Koh et al., 1997) and an eccentricity of 0.472. Shortly before periastron passage, the neutron star passes through the atmosphere at a height of ~0.1 R<sub>\*</sub> above Wray 977 (see Fig. 1). This gives rise to a significant fraction of the X-rays being reflected by the stellar companion. Furthermore it also intercepts a gas stream from the optical companion resulting in periodic extended flares which



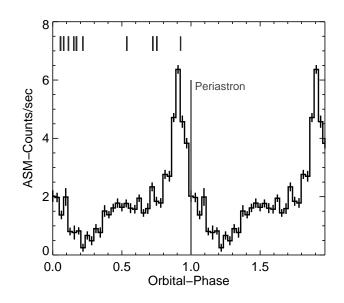


Figure 2. Folded light curve (FLC) using all available data (starting in 1996 until now) on GX 301-2 of the All Sky Monitor on board RXTE. The light curve has been folded with the orbital period of 41.498 d (Koh et al., 1997). The periastron passage has been extrapolated based on the ephemeris of Koh et al. (1997). For clarity the folded light curve is shown twice. The dashes above the light curve indicate orbital phases during which INTEGRAL observed GX 301-2.

are centered shortly before periastron passage (see Figs. 1, 2, and Pravdo et al., 1995). After the periastron passage the X-ray activity reaches a minimum to increase slowly over the orbit with a possible second maximum at apastron (Leahy, 1991, 2002). During the pre-periastron flare, GX 301-2 can be 25 times brighter than in quiescence and the source is very variable: brightness changes by a factor of two within one hour are not uncommon (Rothschild & Soong, 1987; Kreykenbohm et al., 2004). Following the periastron passage is an extended low which is probably due to the optical companion almost eclipsing the neutron star.

The spectrum of GX 301-2 is usually modeled by a power law modified at higher energies by an exponential cutoff and photoelectric absorption at lower energies. The spectrum is further modified by an additive iron fluorescence line at 6.4 keV and a cyclotron resonant scattering feature (CRSF) at  $\sim 38$  keV.

## 2. DATA

GX 301-2 was observed several times by *INTE-GRAL* during the Galactic Plane Scan (GPS). We obtained 24 Science Windows (ScWs) during which GX 301-2 was in the field of view (FOV) of *IS-GRI* and *SPI*. Since the FOV of *JEM-X* is considerably smaller, the source was only visible in 2 ScWs. The observations cover almost all orbital



Figure 3. ISGRI image (energy band 20-40 keV) of GX 301-2 using GPS data. This observation was taken during the extended low following the periastron passage (MJD 52668.42). The position of GX 301-2 is indicated by a circle.



Figure 4. ISGRI image (energy band 20-40 keV) of GX 301-2 using GPS data. This observation was taken during a pre-periastron flare (MJD 52700.47): GX 301-2 was ~4 times brighter than in most other ScWs and over 10 times brighter than during the extended low (note the bright spot).

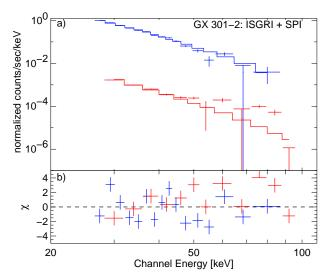


Figure 5. **a** Data (exposure time  $\sim$ 55 ksec) and folded model of the spectrum of GX 301-2 (top: ISGRI, bottom: SPI). **b** Residuals of the fit.

phases, but are mostly concentrated around orbital phase ~0.1 (see Fig. 2), where the source is relatively dim. In the ScWs taken when GX 301-2 is in the extended low around orbital phase 0.2, the source is only marginally detected. Fortunately, we also have one observation during the pre-periastron flare. (see Fig. 3 and Fig. 4). During this pre-periastron flare the luminosity of the source increased by a factor of ~10: compare Fig. 4 and Fig 3 when the source was in the extended low.

## 3. SPECTRA

We derived spectra for all ScWs for SPI and ISGRI using OSA version 3.0 which were then combined to obtain spectra of higher statistical quality. To model the resulting spectra, we used several models including a single power-law, a power-law modified by an exponential cutoff (in XSPEC: cutoffpl), and a power-law modified at higher energies by the Fermi-Dirac cutoff (FDCO, Tanaka, 1986):

$$I_{\text{NS(E)}}(E) = A_{\text{PL}} \frac{E^{-\Gamma}}{\exp\left((E - E_{\text{Cut}})/E_{\text{F}}\right) + 1} \qquad (1)$$

The conventional high energy cutoff of White et al. (1983) cannot be used as it produces line like residuals at the cutoff energy (Kreykenbohm et al., 1999). While the FDCO and the cutoffpl produce almost identical results in terms of resulting parameters (see Table 1) and  $\chi^2$ , simpler models like a single power law cannot describe the data at all. The resulting parameters show clearly that low energy coverage is required: for the FDCO model, the cutoff energy could not be determined and had to be fixed to a typical value.

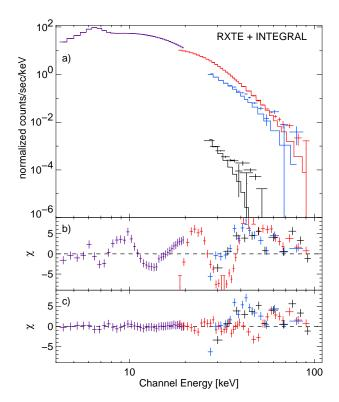


Figure 6. **a** Data and folded model (partial covering model plus a CRSF; see text for details) of GX 301-2using instruments of RXTE (PCA, 3 keV-20 keV, and right, top: HEXTE, 20-80 keV) and INTE-GRAL (right, middle: ISGRI and right, bottom: SPI). **b** residuals for fit without a CRSF and **c** residuals when including a CRSF at  $34.0\pm0.5 \text{ keV}$  with a width of  $4.2\pm0.5 \text{ keV}$  and a depth  $\tau = 0.14\pm0.01$ .

To get coverage at energies below  $\sim 25$  keV, we used a 200 ksec *RXTE* observation taken in 2000 covering most of the pre-periastron flare and the periastron passage (Kreykenbohm et al., 2004). Since a power law plus cutoff cannot describe the spectrum of GX 301-2 below  $\sim 20$  keV (Kreykenbohm et al., 2001), we used an absorbed partial covering model (PC; as described by Kreykenbohm et al., 2004) to simultaneously fit *INTEGRAL* and *RXTE* data (see Table 1). The high values for the high as well as the less absorbed component show that the neutron star is indeed deeply embedded in the dense stellar wind of the optical companion.

At higher energies, the *HEXTE* and the *INTEGRAL* instruments do not agree very well, as shown in Fig. 6. While the *HEXTE* clearly shows the presence of a cyclotron feature at  $\sim$ 35 keV, there is only an indication for a feature at the same energy in the *ISGRI* data. Due to remaining calibration issues we are not able at this moment to confirm the cyclotron scattering feature with the *ISGRI* data. To clearly detect the CRSF in *SPI* data, significantly more data are required.

Table 1. Fit results. The models in use are a power law + Fermi-Dirac cutoff (FDCO), the cutoffpl, and a partial covering model (PC).

	Integral	Integral	Integral
			+ RXTE
	FDCO	cutoffpl	$\mathbf{PC}$
$N_{\mathrm{H},1}$			$28.9^{+0.3}_{-0.4}$
$N_{\mathrm{H},2}$			$238_{-12}^{+15}$
$E_{\rm Cut}$	20  fix		$19.7^{+0.5}_{-3.0}$
$E_{\rm F}$	$21.6^{+1.7}_{-1.8}$	$20.5^{+1.2}_{-1.7}$	$5.7^{+0.1}_{-0.1}$
Г	$3.7^{+0.7}_{-0.4}$	$3.1^{+1.0}_{-0.6}$	$0.4^{+0.1}_{-0.1}$
$E_{\rm C}$			$33.7^{+0.6}_{-0.4}$
$\sigma_{ m cyc}$			$7.5_{-0.4}^{+0.5}$
$ au_{ m cyc}$			$0.28_{-0.02}^{+0.06}$

### REFERENCES

- Kaper L., Lamers H.J.G.L.M., Ruymaekers E., et al., 1995, Astron. Astrophys. 300, 446
- Koh D.T., Bildsten L., Chakrabarty D., et al., 1997, Astrophys. J. 479, 933
- Kreykenbohm I., Coburn W., Wilms J., et al., 2001, In: Jansen F., TBD (eds.) Proc. 'New Visions of the X-ray Universe in the XMM-Newton and Chandra Era'. ESA SP-488, ESTEC, The Netherlands
- Kreykenbohm I., Kretschmar P., Wilms J., et al., 1999, Astron. Astrophys. 341, 141
- Kreykenbohm I., Wilms J., Coburn W., et al., 2004, Astron. Astrophys. submitted
- Leahy D.A., 1991, Mon. Not. R. Astron. Soc. 250, 310
- Leahy D.A., 2002, Astron. Astrophys. 391, 219
- Parkes G.E., Mason K.O., Murdin P.G., Culhane J.L., 1980, Mon. Not. R. Astron. Soc. 191, 547
- Pravdo S.H., Day C.S.R., Angelini L., et al., 1995, Astrophys. J. 454, 872
- Rothschild R.E., Soong Y., 1987, Astrophys. J. 315, 154
- Tanaka Y., 1986, In: Mihalas D., Winkler K.H.A. (eds.) Radiation Hydrodynamics in Stars and Compact Objects. IAU Coll. 89, Springer, Heidelberg, p. 198
- White N.E., Swank J.H., Holt S.S., 1983, Astrophys. J. 270, 711