The Fragmentation of Pre-enriched Primordial Objects

V. Bromm^{1,3}, A. Ferrara², P. S. Coppi³ and R. B. Larson³

- ¹Institute of Astronomy, Madingley Road, Cambridge CB3 0HA, England
- ²Osservatorio Astrofisico di Arcetri, Largo E. Fermi 5, 50125 Firenze, Italy
- ³Department of Astronomy, Yale University, New Haven, CT 06520-8101, U.S.A.

16 November 2018

ABSTRACT

Recent theoretical investigations have suggested that the formation of the very first stars, forming out of metal-free gas, was fundamentally different from the presentday case. The question then arises which effect was responsible for this transition in the star formation properties. In this paper, we study the effect of metallicity on the evolution of the gas in a collapsing dark matter mini-halo. We model such a system as an isolated 3σ peak of mass $2 \times 10^6 M_{\odot}$ that collapses at $z_{coll} \simeq 30$, using smoothed particle hydrodynamics. The gas has a supposed level of pre-enrichment of either $Z = 10^{-4} Z_{\odot}$ or $10^{-3} Z_{\odot}$. We assume that H_2 has been radiatively destroyed by the presence of a soft UV background. Metals therefore provide the only viable cooling at temperatures below 10⁴K. We find that the evolution proceeds very differently for the two cases. The gas in the lower metallicity simulation fails to undergo continued collapse and fragmentation, whereas the gas in the higher metallicity case dissipatively settles into the centre of the dark matter halo. The central gas, characterized by densities $n_{\rm H} \gtrsim 10^4 {\rm cm}^{-3}$, and a temperature, $T \simeq 90 {\rm K}$, which closely follows that of the cosmic microwave background, is gravitationally unstable and undergoes vigorous fragmentation. We discuss the physical reason for the existence of a critical metallicity, $Z_{crit}\sim 5\times 10^{-4}Z_{\odot}$, and its possible dependence on redshift. Compared to the pure H/He case, the fragmentation of the $Z=10^{-3}Z_{\odot}$ gas leads to a larger relative number of low-mass clumps.

Key words: cosmology: theory – early universe – galaxies: formation – stars: formation – hydrodynamics.

1 INTRODUCTION

One of the grand challenges in modern astrophysics is to understand how the cosmic "dark ages" ended, and to elucidate the nature of the first luminous objects (e.g., Rees 1999; Barkana & Loeb 2001). Recently, various authors have addressed the properties of the very first generation of stars through numerical simulations of the collapse and fragmentation of primordial clouds, consisting of dark matter (DM) and metal-free, pure H/He gas (Abel et al. 1998; Bromm, Coppi, & Larson 1999, 2001; Nakamura & Umemura 1999; Abel, Bryan, & Norman 2000). In the context of hierarchical models of structure formation, these so-called Population III stars are expected to form in halos of mass $\sim 10^5 - 10^6 M_{\odot}$, collapsing at $z \simeq 20 - 30$ (Tegmark et al. 1997). The threedimensional numerical investigations have suggested that Population III stars were rather massive, perhaps even very massive with $M_* \geq 100 M_{\odot}$ (Bromm et al. 1999, 2001; Abel et al. 2000). Based on two-dimensional studies, Nakamura & Umemura (2001) have hypothesized a bimodal initial mass function (IMF) for the first stars, with one mode favoring very massive stars, and the other leading to 'normal' stars of mass $\sim 1 M_{\odot}$. The existence of a high characteristic mass scale has a robust explanation in the microphysics of cooling due to $\rm H_2$ which is the main coolant in the absence of metals.

Although important uncertainties remain, mostly deriving from the poorly understood physics of the protostellar feedback, it seems plausible that the formation of Population III stars was qualitatively different from present-day (Population I) star formation. The question, therefore, arises: How did the transition in the star formation properties take place, and what is the physics responsible for it? In this paper, we investigate the arguably most important effect: the presence of a trace amount of heavy elements. These metals were likely injected into the gas during a preenrichment event, since self-enrichment is rendered highly implausible due to the blowaway of any remaining gas after the first (Pop. III) stars have exploded as SNe, given the relatively small binding energy of Population III DM halos (Ciardi et al. 2000).

We here consider the limiting case in which all the H_2

has been radiatively destroyed by the presence of a soft UV background. $\rm H_2$ molecules are very vulnerable to photons with energies below the Lyman limit. Even before the universe has been reionized, a pervasive, soft UV radiation field could therefore have been established (e.g., Ciardi et al. 2000). Metals consequently provide the only cooling at temperatures $T \lesssim 10^4 \rm K$.

Other important roles in modifying the physics of star formation might be attributable to magnetic fields, or to the onset of turbulence. Both these effects are believed to be unimportant in the formation of the very first stars (e.g., Loeb 1998), but it will be interesting to explore their role in forming the second generation of stars in future work.

Previous work on this question has focused on the chemical and thermal history of the gas, employing a simple one-zone model for the dynamical evolution of the collapsing cloud (e.g., Silk 1977; Yoshii & Sabano 1980; Lin & Murray 1992; Nishi & Tashiro 2000; Omukai 2000). Following the collapse to the point where the gas becomes opaque, Omukai (2000) argues that the resulting mass of the protostellar core is independent of metallicity. The final stellar mass, however, is expected to have no direct relation to the initial (core) mass, and is mainly determined by the continued accretion onto the protostellar core. Our approach, based on full three-dimensional numerical simulations of a collapsing primordial cloud, allows for the creation of sink particles and is thus well suited to address the complex physics of accretion.

The paper is organized as follows. In §2, we present our numerical methodology. The choice and justification for the initial conditions, and the results of the simulation are discussed in §3. We summarize our findings, and address their implications in the final section.

2 NUMERICAL METHOD

The evolution of the dark matter and gas components is calculated with a version of TREESPH (Hernquist & Katz 1989), combining the smoothed particle hydrodynamics (SPH) method with a hierarchical (tree) gravity solver (see Bromm, Coppi, & Larson 2001 for further details). Here, we discuss the additions to the code which are necessary for the investigation of low metallicity gas. These are a method to treat the radiative cooling of the gas, and a technique to create sink particles. The thermal evolution of the gas is governed by the equation:

$$\frac{\mathrm{D}u}{\mathrm{D}t} = \frac{P}{\rho^2} \frac{\mathrm{D}\rho}{\mathrm{D}t} + \frac{\Gamma - \Lambda}{\rho} \tag{1}$$

where D/Dt is the usual Lagrangian time derivative, P and ρ are the gas pressure and density, u is the specific internal energy (in erg g⁻¹), and Γ and Λ are the contributions from radiative heating and cooling, respectively (in units of erg cm⁻³ s⁻¹). The first term on the right-hand side describes adiabatic cooling due to expansion or heating due to compression. We now discuss the relevant radiative processes.

We use the cooling function of Ricotti, Ferrara & Miniati (1997) which includes cooling by fine structure and metastable lines of C, N, O, Fe, S, and Si. Ionization equilibrium is supposed to be maintained by cosmic rays that we assume to be associated with the heavy element production

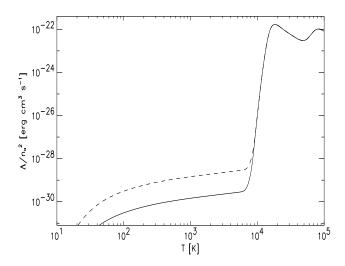


Figure 1. Cooling function for gas which is enriched with a trace amount of metals. Shown is the cooling rate (in units of erg cm³ s⁻¹) vs. temperature, assuming a hydrogen density of $n_{\rm H}=1$ cm⁻³. Solid line: $Z=10^{-4}Z_{\odot}$. Dashed line: $Z=10^{-3}Z_{\odot}$.

by SNe. The (primary) cosmic ray ionization rate is scaled from the Galactic value, $\zeta_{CR}=1.8\times10^{-17}~{\rm s}^{-1}$ (McKee 1995), by the factor Z/Z_{\odot} , where Z_{\odot} is the solar metallicity. The same scaling with Z is used to derive the dust-to-gas ratio, which we take locally to be equal to 1/160. Again, the rationale is that dust at high redshift can only be formed in the ejecta of primordial Type II SNe (Todini & Ferrara 2001); hence, its production occurs simultaneously with the injection of heavy elements into the intergalactic medium (IGM). Dust, however, is only marginally important for the cooling (via electron recombinations on positively charged grains) at the low heavy element abundances we are interested in. In Figure 1, we show the resulting cooling function for two different metallicities.

Since radiative cooling to temperatures below that of the cosmic microwave background (CMB), $T_{\rm CMB} = 2.7\,{\rm K}(1+z)$, is thermodynamically not possible, we write for the cooling term

$$\Lambda = \Lambda(T) - \Lambda(T_{\text{CMB}}) \quad . \tag{2}$$

For $T < T_{\rm CMB}$, radiative cooling consequently turns into heating. This approximate treatment ensures that $T \geq T_{\rm CMB}$, unless cooling proceeds via adiabatic expansion. At $z \gtrsim 30$, gas temperatures are therefore limited to $T \gtrsim 90$ K, justifying the neglect of cooling due to molecules, such as CO, which would become important only at lower temperatures.

Due to the assumed complete destruction of H₂ in the presence of a soft UV field, hydrogen molecules do not contribute to the cooling of the gas. Prior to reionization there are almost no ionizing photons, and we consequently ignore heating due to photo-ionization.

We include heating due to the photo-electric effect on dust grains. This is consistent with our assumption that all the $\rm H_2$ has been destroyed by the presence of a soft UV background, since the photo-electric heating is mostly due to photons in the same spectral range. We write the

heating due to the photo-electric effect as $\Gamma = an$, with $a = a_{\odot}(Z/Z_{\odot})$. For the local value of the heating constant, we choose $a_{\odot} \simeq 10^{-24} \epsilon \text{ erg s}^{-1}$, with a heating efficiency of $\epsilon \simeq 0.05$ (Wolfire et al. 1995). As we discuss later, this effect is not very important for the evolution of the gas.

We have devised an algorithm to merge SPH particles in high-density regions in order to overcome the otherwise prohibitive time-step limitation, as enforced by the Courant stability criterion. To follow the simulation for a few dynamical times, we allow SPH particles to merge into more massive ones, provided they exceed a predetermined density threshold, $n_{th} \simeq 10^6 \ {\rm cm}^{-3}$. More details of the merging algorithm are given in Bromm et al. (2001).

3 THE SIMULATIONS

3.1 Initial Conditions

Within a hierarchical cosmogony, the very first stars are expected to form out of $3-4\sigma$ peaks in the random field of primordial density fluctuations. The early (linear) evolution of such a peak, assumed to be an isolated and roughly spherical overdensity, can be described by the top-hat model (e.g., Padmanabhan 1993). We use the top-hat approximation to specify the initial DM configuration, where we choose the background universe to be described by the critical Einstein-de Sitter (EdS) solution with density parameters: $\Omega_{\rm DM}=0.95,~\Omega_{\rm B}=0.05,$ and Hubble constant $h=H_0/(100~{\rm km~s^{-1}~Mpc^{-1}})=0.5.$ In this paper, we investigate the fate of a 3σ peak of total mass $2 \times 10^6 M_{\odot}$, corresponding to $10^5 M_{\odot}$ in baryons which is close to the cosmological Jeans mass (Couchman & Rees 1986). On this mass scale, the standard Cold Dark Matter (CDM) scenario predicts a present-day r.m.s. overdensity of $\sigma_0(M) \simeq 16$, with a normalization $\sigma_8 = 1$ on the $8h^{-1}$ Mpc scale. Then, one can estimate the redshift of collapse (or virialization) from: $1 + z_{coll} = 3\sigma_0(M)/1.69$, leading to $z_{coll} \simeq 30$.

Recent observations (see Barkana & Loeb 2001 and references therein) have presented evidence for a flat universe with $\Omega_m=1-\Omega_\Lambda=0.3$, thus rendering the EdS universe increasingly implausible. At high redshifts ($z\gtrsim 10$), however, the standard CDM model deviates only slightly from the more realistic Λ CDM case, and serves as a useful template for all hierarchical models of structure formation. The results presented in this paper mainly rely on the cooling physics of the gaseous component, and are not likely to change significantly, if these more realistic cosmological parameters are adopted.

Our simulation is initialized at $z_i=100$, by performing the following steps. The collisionless DM particles are placed on a cubical Cartesian grid, and are then perturbed according to a given power spectrum $P(k)=Ak^n$, by applying the Zeldovich approximation (Zeldovich 1970) which also allows to self-consistently assign initial velocities. The power-law index is set to n=-3 which is the asymptotic small-scale behaviour in the standard CDM model (Peebles 1993). To fix the amplitude A, we specify the initial variance of the fluctuations

$$\sigma_i^2 = A \sum k^n \quad . \tag{3}$$

The summation is over all contributing modes, where the

minimum wavenumber is given by the overall size of the Cartesian box, and k_{max} by the Nyquist frequency. Choosing $\sigma_i^2 \simeq 0.1$, the rms fluctuation at the moment of collapse is

$$\sigma(z=30) = \left(\frac{1+z_i}{1+z}\right)\sigma_i \simeq 1 \quad . \tag{4}$$

This choice ensures that the substructure develops on a similar timescale as the overall collapse of the background medium. Next, particles within a (proper) radius of $R_i=150$ pc are selected for the simulation. The resulting number of DM particles is here $N_{\rm DM}=14123$. Finally, the particles are set into rigid rotation and are endowed with a uniform Hubble expansion (see also Katz 1991). Angular momentum is added by assuming a spin-parameter $\lambda=L|E|^{1/2}/(GM^{5/2})=0.05$, where L,E, and M are the total angular momentum, energy, and mass, respectively.

The collisional SPH particles ($N_{\rm SPH}=65536$) are randomly placed to approximate a uniform initial density. The random sampling inevitably introduces shot-noise. The DM particles were set up on a regular grid specifically to avoid the unphysical shot-noise distribution which could mask the desired physical power spectrum. For the gas, however, the presence of the shot noise is not a big problem, since the gas mass is initially slightly smaller than the Jeans mass. Therefore, sound waves will efficiently wipe out all initial density disturbances. The SPH particles are endowed with the same Hubble expansion and rigid rotation as the DM ones. For the initial gas temperature, we adopt the value (see Tegmark et al. 1997): $T_{gas,i} \simeq 200$ K.

We carry out two simulations: Run A having a metallicity of $Z=10^{-3}Z_{\odot}$, and Run B one of $Z=10^{-4}Z_{\odot}$. These two values bracket those derived from QSO absorption line studies of the low column density Ly α forest at $z\sim 3$ (Pettini 1999). They are also close to those expected to be associated with the reionization process. Otherwise, the two runs have identical initial conditions.

3.2 Results

The evolution of the collapsing clouds separates into two distinct stages. Leading up to the virialization of the DM, the two simulations behave very similarly, and the evolution is rather insensitive to metallicity. Once the gas has reached a roughly pressure-supported state in the potential of the DM halo, the subsequent evolution bifurcates, resulting in continued collapse and fragmentation for Run A, and in failure to do so for Run B. We now discuss these two stages in turn.

3.2.1 Virialization of Dark Matter Halo

In response to the initially imprinted density fluctuations, the DM develops a marked substructure. The gas does not 'feel' the potential wells of these subcondensations, however, since it cannot cool sufficiently during these early evolutionary phase. Instead, due to adiabatic compression, $T \propto n^{2/3}$, the gas reaches temperatures of $\sim 10^4$ K. At this point, very efficient cooling due to the excitation of hydrogen lines sets in (see Fig. 1), and maintains the gas at this temperature upon further compression. At the end of the virialization process, the gas has reached a state of rough pressure sup-

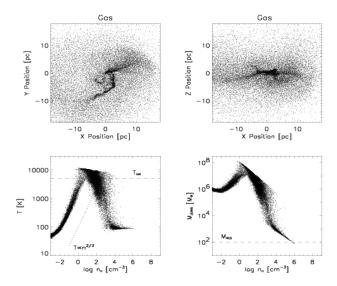


Figure 2. Run A: Morphology and gas properties at z=30.5. Top row: The remaining gas in the diffuse phase. Left panels: Face-on view. Right panels: Edge-on view. The size of the box is 30 pc. It can be seen that the gas has dissipatively settled into a central, disk-like configuration. Lower-left panel: Temperature vs. hydrogen number density. Lower-right panel: Jeans mass (in units of M_{\odot}) vs. hydrogen number density (in units of cm⁻³).

port with typical gas temperatures close to the virial temperature

$$T_{vir} = \frac{GMm_{\rm H}}{2k_{\rm B}R_{mir}} \sim 5000 \text{ K}$$
 (5)

where $R_{vir} \simeq 100$ pc is the virial radius, G is Newton's constant, $k_{\rm B}$ Boltzmann's constant, and $m_{\rm H}$ the mass of a hydrogen atom. To estimate the corresponding gas density, n_{vir} , we consider the baryonic Jeans mass

$$M_J = 3 \times 10^7 M_{\odot} \left(\frac{T}{5000 \text{ K}}\right)^{3/2} \left(\frac{n_{\rm H}}{1 \text{ cm}^{-3}}\right)^{-1/2}$$
 (6)

and assume that it has to be approximately equal to the total mass of the halo. Here, $n_{\rm H}$ denotes the hydrogen number density. From imposing $M_J \sim 2 \times 10^6 M_{\odot}$, one then finds $n_{vir} \simeq 10^{2.5}~{\rm cm}^{-3}$. Heating due to the photo-electric effect is never important, neither during virialization, nor during the later, baryon-dominated stages. From here on, the further evolution strongly depends on the level of trace metal enrichment.

3.2.2 Further Collapse and Fragmentation of the Gas

We first discuss Run A. Cooling in this case is efficient enough to allow further collapse. In Figure 2, we show the gas morphology and the corresponding thermodynamic state at z=30.5. As can be seen, the gas has dissipatively settled into a disk-like central configuration. This disk is horizontally supported by rotation. In the presence of a DM halo, one expects a contraction by a factor of $1/\lambda \simeq 20$ for rotational support. The size of the disk, as shown in Figure 2, is in good agreement with this prediction. It is also evident that the disk is subject to a bar-mode (m=2) instability. By examining the $T-n_{\rm H}$ plane (lower-left panel in Fig. 2), one can see that the gas efficiently cools from $\sim 10^4$ K down

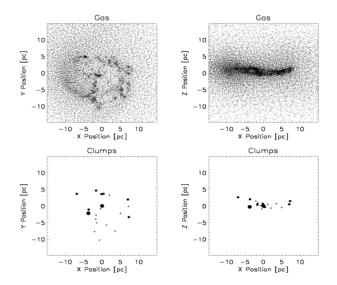


Figure 3. Run A: Morphology at z=28. Top row: The remaining gas in the diffuse phase. Bottom row: Distribution of clumps. Dot sizes are proportional to the mass of the clumps. Left panels: Faceon view. Right panels: Edge-on view. The size of the box is 30 pc. It can be seen that the gas has undergone vigorous fragmentation.

to the value set by the CMB floor, $T_{min} \simeq T_{\rm CMB} = 86$ K. During this rapid cooling, the gas remains rather smooth. The gravitationally unstable disk-material, however, subsequently undergoes vigorous fragmentation (see Figure 3).

We next turn to Run B, and to its rather different fate. In Figure 4, we show the situation at $z \simeq 28$. In contrast to the corresponding situation for Run A (Figure 3), no further collapse, and no fragmentation has occurred. Instead, the gas remains in pressure support, and lingers at temperatures close to T_{vir} . Only much later, as the result of slow but inexorable residual cooling, two high density clumps form at the very centre of the roughly spherical gas configuration (see Figure 5). Run B, therefore, presents an example of what Ciardi et al. (2000) have termed 'dark object', a halo which has failed to produce anything luminous in it.

To summarize, in Run A, the gas becomes effectively self-gravitating, leading to continued collapse and fragmentation, whereas in Run B, the gas does not. To see this more clearly, we compare in Figure 6 the cooling timescale, $t_{cool} \simeq (n_{\rm H}k_{\rm B}T)/\Lambda$, with the freefall time, $t_{ff} \simeq (Gm_{\rm H}n_{\rm H})^{-1/2}$ (Rees & Ostriker 1977). Whether the gas can reach higher densities due to its self-gravity is decided at the end of the DM virialization process, with the gas having $T \sim 5000~{\rm K}$ and $n_{\rm H} \sim 10^{2.5}~{\rm cm}^{-3}$. For these values, one has $t_{cool} \simeq t_{ff}$ for Run A, and $t_{cool} > t_{ff}$ for Run B. Consequently, the gas in Run B is not able to cool any further and to reach higher densities.

We now give an analytical estimate for the value of the critical metallicity, Z_{crit} , which discriminates between the two cases discussed above. Evaluating the cooling function (see Fig. 1) at T=5000 K, we have

$$\Lambda(Z) \simeq 3 \times 10^{-30} {\rm erg~cm^{-3}~s^{-1}} \left(\frac{Z}{10^{-4} Z_{\odot}} \right) \left(\frac{n_{\rm H}}{1 {\rm cm^{-3}}} \right)^2 \ . (7)$$

The adiabatic heating, $\Gamma_{ad} = \frac{P}{\rho} \frac{\mathrm{D}\rho}{\mathrm{D}\mathrm{t}} \simeq \frac{P}{t_{ff}}$, can be written as

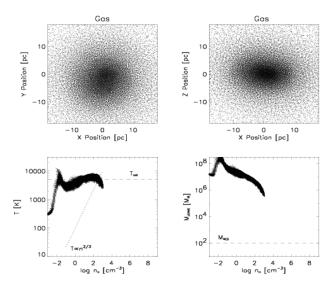


Figure 4. Run B: Morphology and thermodynamic properties of the gas at z=28. The convention of Fig. 2 is adopted for the rows and columns.

$$\Gamma_{ad} \simeq 10^{-24} \text{erg cm}^{-3} \text{ s}^{-1} \left(\frac{T}{5000 \text{K}} \right) \left(\frac{n_{\text{H}}}{300 \text{cm}^{-3}} \right)^{3/2} .$$
 (8)

Equating the two terms yields $Z_{crit} \simeq 5 \times 10^{-4} Z_{\odot}$, in accordance with the results of our simulations.

We finally address the dependence of Z_{crit} on the redshift of collapse, z_{coll} , and the total mass of the halo, M. The gas temperature and density at the end of the DM virialization are expected to obey the relations $T \sim T_{vir} \propto M^{2/3}(1 + z_{coll})$ and $n_{\rm H} \propto \rho_{vir} \propto (1 + z_{coll})^3$, respectively (e.g., Padmanabhan 1993). Assuming $\Lambda \propto T^{1/2}$ for $10^2 \lesssim T \lesssim 10^4$ K, inserting the virial relations into equations (7) and (8), and normalizing to the case treated in this paper, one approximately finds

$$Z_{crit} \simeq 5 \times 10^{-4} Z_{\odot} \left(\frac{M}{2 \times 10^6 M_{\odot}}\right)^{\frac{1}{3}} \left(\frac{1 + z_{coll}}{31}\right)^{-1} .$$
 (9)

This relation is only valid for halos with $T_{vir} < 10^4$ K. We plan to test this analytical prediction with future simulations.

3.2.3 Comparison with the Z = 0 Case

Since Bromm et al. (1999,2001) have investigated the case of zero-metallicity gas with initial conditions that are otherwise very similar to those adopted here, it is instructive to compare our $Z=10^{-3}Z_{\odot}$ simulation with the pure H/He case. In the previous papers, the formation of H₂ was allowed for, whereas here we have considered the limiting case of maximum negative feedback which is supposed to destroy all H₂.

The first difference occurs during the virialization of the DM. In marked contrast to the simulations presented in this paper, the DM fluctuations do imprint their signature onto the gaseous component if H_2 is the main coolant. These DM induced condensations act as the seeds for the subsequent fragmentation of the gas. The basic reason for this difference is the boost in the formation of H_2 due to the

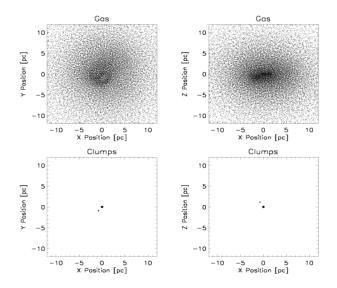


Figure 5. Run B: Morphology at z=22.7. The convention of Fig. 3 is adopted for the rows and columns.

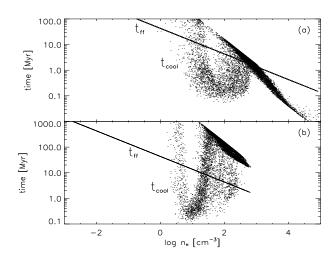


Figure 6. The criterion for continued collapse. Freefall timescale (solid line) and cooling timescale (dotted symbols) vs. hydrogen number density (in cm⁻³). Timescales are in units of 10^6 yr. Shown is the situation briefly after the virialization of the DM, at $z \simeq 30.5$. (a) Run A: The cloud succeeds in undergoing continued collapse due to efficient cooling, $t_{cool} \sim t_{ff}$, at $\log n_{\rm H} \simeq 2.5$. (b) Run B: Here, $t_{cool} > t_{ff}$ at $\log n_{\rm H} \simeq 2.5$, and the gas fails to undergo continued collapse.

density and temperature enhancement in the DM subcondensations. Such a chemistry-related feedback is absent in the $Z=10^{-3}Z_{\odot}$ case.

The second, crucial, difference derives from the fact that cooling remains efficient at densities $n_{\rm H} \gtrsim 10^4~{\rm cm}^{-3}$, provided the gas has been enriched to $Z \geq Z_{crit}$. As can be seen in Figure 2 (lower-left panel), the gas evolves isothermally up to the threshold density of $n_{th} = 10^6~{\rm cm}^{-3}$. H₂ cooling, on the other hand, saturates at $n_{\rm H} \gtrsim n_{crit} \simeq 10^3 - 10^4~{\rm cm}^{-3}$, where n_{crit} marks the transition from NLTE to LTE level populations. By comparing the distribution of M_J vs.

 $n_{\rm H}$ in Figure 2 (lower-right panel) to the equivalent Figure 3 (panel (c)) in Bromm et al. (1999), it can be seen that there is no characteristic mass scale in the $Z=10^{-3}Z_{\odot}$ case. Such a characteristic scale would correspond to a pileup of SPH particles in the diagram due to long evolutionary timescales. In the pure H/He case, on the other hand, there is a preferred mass scale of $M\sim 10^3 M_{\odot}$.

The overall range of clump masses, $10^2 < M_{Cl} < 10^4 M_{\odot}$, is similar in the pure H/He and $Z = 10^{-3} Z_{\odot}$ simulations, although the relative number of low-mass clumps is significantly higher for the pre-enriched case. These low-mass clumps have masses close to the resolution limit of the simulation (Bate & Burkert 1997)

$$M_{res} \simeq M_{\rm B} \left(\frac{2N_{neigh}}{N_{\rm SPH}}\right) \simeq 100 M_{\odot} , \qquad (10)$$

where $N_{neigh} \simeq 32$ denotes the number of SPH particles within a smoothing kernel. Obviously, clumps cannot have masses smaller than M_{res} . The most massive clumps form with initial masses close to the Jeans mass, $M_J \sim 750 M_{\odot}$, evaluated at the density, $n_{\rm H} \simeq 10^4~{\rm cm}^{-3}$, where the bulk of the freely-falling gas reaches the CMB temperature floor, $T_{min} \simeq 86~{\rm K}$ (see Fig. 2).

Later on, clumps gain in mass through accretion from surrounding gas, and through occasional mergers with other clumps. An investigation of the possible subfragmentation of a clump lies beyond the resolution limit of our simulation. It is worth emphasising that the spectrum of clumps is different from the *stellar* spectrum (i.e., the IMF), and it is not possible to directly derive the latter from the former. However, the qualitative trend that the relative number of low-mass clumps increases with metallicity is suggestive of the possible regulation of the IMF by the gas metal enrichment. To further constrain the clump mass spectrum, and eventually the stellar IMF, higher resolution studies will be necessary.

The fact that the minimum temperature enforced by the CMB could imply larger Jeans masses at high redshift has already been pointed out by Larson (1998). The role of the CMB in setting the minimum temperature points to the possible importance of z_{coll} in setting an evolving mass scale for cosmic star formation (see Bromm & Clarke 2001 for a discussion of this effect).

4 SUMMARY AND CONCLUSIONS

We have discussed the evolution of primordial star-forming objects in the context of the standard CDM model for structure formation. The studied clouds are pre-enriched to a level of 10^{-4} and $10^{-3}Z_{\odot}$, consistent with observations of the IGM, and collapse close to $z_{coll} \sim 30$. We find that the evolution proceeds very differently in the two cases. The gas in the higher metallicity run can efficiently cool, and consequently collapse to a disk-like configuration. The disk material is gravitationally unstable and fragments into a large number (~ 25) of high-density clumps. In marked contrast to this case, the gas in the lower metallicity simulation cannot efficiently cool, and therefore remains in the post-virialization, pressure-supported state in a roughly spherical configuration. Such a system constitutes an example of a 'dark object', as discussed by Ciardi et al. (2000).

These results indicate the existence of a critical metallicity, $Z_{crit} \simeq 5 \times 10^{-4} Z_{\odot}$, below which the presence of heavy elements does not significantly influence the evolution of a primordial cloud. The value of the critical metallicity might be parameter dependent, being larger at lower z and in more massive halos. To account for the observed abundance pattern in metal-poor stars, Wasserburg & Qian (2000) have hypothesized an initial, prompt enrichment episode due to a generation of very massive stars. According to their model, these stars would have formed in gas with $[Fe/H] \lesssim -3$. This nucleosynthetic evidence for a critical metallicity is consistent with our result which is based on the physics of star formation.

Our investigation has treated the case of a low mass halo, of mass $\sim 10^6 M_{\odot}$, and the question naturally arises of what happens in more massive ones. Is there still a critical metallicity, and if so, what would be its numerical value? In addressing these questions, one can argue that halos with virial temperatures in excess of $\sim 10^4$ K are much less dependent on a level of pre-enrichment in order to form stars. The gas in these halos can initially cool through line-excitation of atomic hydrogen, and in the later stages of molecular hydrogen. Even if not present initially, or if completely destroyed in the shocks associated with the virialization process, H₂ is expected to be efficiently formed in the postshock regions of these systems (e.g., Shapiro & Kang 1987). Due to their larger binding energy, these halos can experience multiple episodes of self-enrichment. Whether there is a strong change in the star formation properties, once this internal enrichment exceeds a certain value, cannot be answered without simulating the evolution of such a high- T_{vir} halo.

Although there remain important uncertainties with regard to our findings, we conclude by discussing their potential implications. If indeed stars which formed from extremely low metallicity gas, with $Z < Z_{crit}$, were predominantly massive, this would entail short stellar-evolutionary timescales, $t_{evol} \sim 10^6$ yr. Consequently, it is not expected to find any extremely low-metallicity stars which are still 'alive' today. This prediction is consistent with observations of metal-poor halo stars, having $Z \geq 10^{-4} Z_{\odot}$ (Beers 2000). Assuming that massive Pop. III stars end their lives in massive black holes (MBHs), with typical mass $\sim 10^3 M_{\odot}$, Madau & Rees (2001) have identified high- σ peaks of mass $\sim 10^6 M_{\odot}$, collapsing at $z \simeq 20 - 30$, as the sites of their formation. As is suggested in this paper, MBHs could only have formed early in the history of the universe, out of gas with $Z < Z_{crit}$.

If stars more massive than $\sim 250 M_{\odot}$ buried their metal production in collapsing to a black hole (Fryer, Woosley, & Heger 2001), how did the IGM get enriched to a level of $Z>Z_{crit}$, enabling the subsequent formation of 'normal', low mass stars? The answer to this question has to await the precise determination of whether the majority of Population III stars has masses below or above the threshold mass for the complete collapse into a black hole, and a better understanding of how the metals are expelled from the star forming halo (e.g., Madau, Ferrara, & Rees 2001).

ACKNOWLEDGMENTS

We would like to thank Lars Hernquist for making available to us a version of TREESPH. Support from the NASA ATP grant NAG5-7074 is gratefully acknowledged. VB thanks the Osservatorio di Arcetri for its hospitality during the completion of this work. This work has been partially supported by the EC RTN network "The Physics of the Intergalactic Medium".

REFERENCES

Abel T., Anninos P., Norman M.L., Zhang Y., 1998, ApJ, 508, 518

Abel T., Bryan G.L., Norman M.L., 2000, ApJ, 540, 39

Barkana R., Loeb A., 2001, Physics Reports, 349, 125

Bate M.R., Burkert A., 1997, MNRAS, 288, 1060

Beers T.C., 2000, in "The First Stars", ESO Astrophysics Symposia, ed. A. Weiss, T. Abel, V. Hill (Berlin: Springer), 3

Bromm V., Coppi P.S., Larson R.B., 1999, ApJ, 527, L5

Bromm V., Coppi P.S., Larson R.B., 2001, ApJ, in press (astro-ph/0102503)

Bromm V., Clarke C.J., 2001, MNRAS, submitted

Ciardi B., Ferrara A., Governato F., Jenkins A., 2000, MNRAS, 314, 611

Couchman H.M.P., Rees M.J., 1986, MNRAS, 221, 53

Fryer C.L., Woosley S.E., Heger A., 2001, ApJ, 550, 372

Hernquist L., Katz N., 1989, ApJS, 70, 419

Katz N., 1991, ApJ, 368, 325

Larson R.B., 1998, MNRAS, 301, 569

Lin D.N.C., Murray S.D., 1992, ApJ, 394, 523

Loeb A., 1998, in ASP Conf. Series 133, "Science with the Next Generation Space Telescope", ed. E. Smith & A. Koratkar (San Francisco: ASP), 73

Madau P., Ferrara A., Rees M.J., 2001, ApJ, 555, 92

Madau P., Rees M.J., 2001, ApJ, 551, L27

McKee C.F., 1995, in ASP Conf. Series 80, "The Physics of the Interstellar Medium and Intergalactic Medium", ed. A. Ferrara, C.F. McKee, C. Heiles, P.R. Shapiro (San Francisco: ASP), 292

Nakamura F., Umemura M. 1999, ApJ, 515, 239

Nakamura F., Umemura M. 2001, ApJ, 548, 19

Nishi R., Tashiro M., 2000, ApJ, 537, 50

Omukai K., 2000, ApJ, 534, 809

Padmanabhan T., 1993, Structure Formation in the Universe (Cambridge: Cambridge Univ. Press)

Peebles P.J.E., 1993, Principles of Physical Cosmology (Princeton: Princeton Univ. Press)

Pettini M., 1999, in "Chemical Evolution from Zero to High Redshift", ESO Astrophysics Symposia, ed. J.R. Walsh, M.R. Rosa (Berlin: Springer), 233

Rees M.J., Ostriker J.P., 1977, MNRAS, 179, 541

Rees M.J., 1999, in AIP Conf. Proc. 470, After the Dark Ages: When Galaxies Were Young (the Universe at 2 < z < 5), ed. S.S. Holt & E. Smith (Woodbury: AIP), 13

Ricotti M., Ferrara A., Miniati F., 1997, ApJ, 485, 254

Shapiro P.R., Kang H., 1987, ApJ, 318, 32

Silk J., 1977, ApJ, 211, 638

Tegmark M., Silk J., Rees M.J., Blanchard A., Abel T., Palla F., 1997, ApJ, 474, 1

Todini P., Ferrara A., 2001, MNRAS, 325, 726

Wasserburg G.J., Qian Y.-Z., 2000, ApJ, 529, L21

Wolfire M.G., Hollenbach D., McKee C.F., Tielens A.G.G.M., Bakes E.L.O., 1995, ApJ, 443, 152

Yoshii Y., Sabano Y., 1980, PASJ, 32, 229

Zeldovich Y.B., 1970, A&A, 5, 84