The SBF Survey of Galaxy Distances. IV. SBF Magnitudes, Colors, and Distances¹

John L. Tonry²

Institute for Astronomy, University of Hawaii, Honolulu, HI 96822 Electronic mail: jt@ifa.hawaii.edu

Alan Dressler

Carnegie Observatories, 813 Santa Barbara St., Pasadena, CA 91101

John P. Blakeslee³

Dept. of Physics, University of Durham, South Road, Durham, DH1 3LE, United Kingdom

Edward A. Ajhar²

Kitt Peak National Observatory, National Optical Astronomy Observatories, P. O. Box 26732, Tucson, AZ 85726

André B. Fletcher

MIT Haystack Observatory, Off Route 40, Westford, MA 01886

Gerard A. Luppino

Institute for Astronomy, University of Hawaii, Honolulu, HI 96822

Mark R. Metzger

Caltech Astronomy Dept, MS 105-24, Pasadena, CA 91125

Christopher B. Moore

Harvard-Smithsonian Center for Astrophysics, 60 Garden St., Cambridge, MA 02140

¹Observations in part from the Michigan-Dartmouth-MIT (MDM) Observatory.

²Guest observers at the Cerro Tololo Inter-American Observatory and the Kitt Peak National Observatory, National Optical Astronomy Observatories, which are operated by AURA, Inc., under cooperative agreement with the National Science Foundation.

³Current address: Department of Physics and Astronomy, Johns Hopkins University, Baltimore, MD 21218

ABSTRACT

We report data for I band Surface Brightness Fluctuation (SBF) magnitudes, (V-I) colors, and distance moduli for 300 galaxies. The Survey contains E, S0 and early-type spiral galaxies in the proportions of 49:42:9, and is essentially complete for E galaxies to Hubble velocities of 2000 km s⁻¹, with a substantial sampling of E galaxies out to 4000 km s^{-1} . The median error in distance modulus is 0.22 mag.

We also present two new results from the Survey. (1) We compare the mean peculiar flow velocity (bulk flow) implied by our distances with predictions of typical cold dark matter transfer functions as a function of scale, and find very good agreement with cold, dark matter cosmologies if the transfer function scale parameter Γ , and the power spectrum normalization σ_8 are related by $\sigma_8\Gamma^{-0.5} \approx 2 \pm 0.5$. Derived directly from velocities, this result is independent of the distribution of galaxies or models for biasing. The modest bulk flow contradicts reports of large-scale, large-amplitude flows in the ~ 200 Mpc diameter volume surrounding our Survey volume. (2) We present a distanceindependent measure of absolute galaxy luminosity, \overline{N} , and show how it correlates with galaxy properties such as color and velocity dispersion, demonstrating its utility for measuring galaxy distances through large and unknown extinction.

Subject headings: galaxies: distances and redshifts — galaxies: clusters: individual (Virgo, Centaurus) – cosmology: distance scale – cosmology: large-scale structure of universe

1. Introduction: A Brief History of SBF

The *I*-band Surface Brightness Fluctuation (SBF) Survey was undertaken to measure accurate distances to nearby galaxies in the expectation of tying Cepheid distances to the farfield Hubble flow and substantially improving our knowledge of the local velocity field. The Survey was inaugurated with the work of Tonry, Ajhar, & Luppino (1990), who measured VRISBF magnitudes with the Kitt Peak 4m telescope for 14 early-type galaxies, mostly members of the Virgo cluster. Tonry (1991) followed with the first fully empirical, though provisional, calibration of the method, based on the Cepheid distance to M31 and the color dependence of the *I*-band SBF magnitude \overline{m}_I for Fornax cluster galaxies observed with the 4 m telescope at Cerro Tololo. The data collection has spanned a decade now, with most of the recent northern data coming from the MDM 2.4 m on Kitt Peak and the southern data coming from the Las Campanas 2.5 m. A recent review of SBF can be found in Blakeslee, Ajhar, & Tonry (1999).

The present series of papers began with Tonry et al. (1997, hereafter SBF-I), which detailed how the SBF survey data from different telescopes and observing runs were intercompared and brought into a homogeneous system, and how error estimates were derived. In SBF-I, a new *I*-band calibration with a significantly different zero point was presented, and various methods were used to tie to the far-field Hubble flow in order to derive the Hubble constant. Tonry et al. (2000, SBF-II) used the SBF survey data to construct a parametric flow model which included infall into the Virgo and the Great Attractors, a residual quadrupole, an overall dipole (bulk flow of the sample), the cosmic thermal velocity dispersion, and the Hubble constant, all as free parameters. SBF-II also revised the zero point by using the latest Cepheid distances tabulated by Ferrarese et al. (2000) and the new DIRBE/IRAS Galactic extinction estimates from Schlegel, Finkbeiner, & Davis (1998). Blakeslee et al. (1999, SBF-III) used the same data set to compare the measured SBF peculiar velocities to predictions that derived from the galaxy density field measured by flux-limited redshift surveys, under the assumption that light traces mass with a linear biasing prescription. This comparison yielded values for both the Hubble constant and $\beta \equiv \Omega^{0.6}/b$, where Ω is the matter density and b is the linear bias of the observed galaxies.

In addition to the *I*-band ground-based survey, there have been a number of recent SBF efforts in the F814W filter of WFPC2 on the Hubble Space Telescope (HST). Ajhar et al. (1997) gave the initial calibration of the method for this filter. Lauer et al. (1998) measured SBF distances to four brightest cluster ellipticals at distances of $\sim 5000 \,\mathrm{km \, s^{-1}}$, and Pahre et al. (1999) measured the distance to NGC 4373 in the Hydra-Centaurus supercluster.

Recently, SBF measurements in near-infrared bandpasses have been added. Jensen, Luppino, & Tonry (1998a, 1998b) measured K-band SBF distances to galaxies in the Virgo, Fornax, Eridanus, Centaurus, and Coma clusters. Another HST study (Jensen et al. 2000, in preparation) calibrates the F160W near-infrared NICMOS filter for use with SBF and samples the Hubble flow out to $10,000 \,\mathrm{km \, s^{-1}}$. The use of SBF in stellar population synthesis has received renewed interest of late (e.g. Liu, Charlot, & Graham 2000; Blakeslee, Vazdekis, & Ajhar 2000), both as a means for probing stellar populations and as an independent check of the Cepheid distance scale. These efforts underscore the importance of a solid empirical calibration of the method.

In this paper, we present and discuss the data from our *I*-band SBF distance survey and present two new results based on these data.

2. The Galaxy Sample

Because it was our intent to make this survey as homogeneous as possible our observations

span the entire sky, except for incomplete sampling of the zone of avoidance. It is difficult to make a really quantitative statement of our selection function, because SBF observability depends strongly on the atmospheric seeing, and we were quite limited by the availability of telescope time at the many facilities that were used to conduct this study. However, as a guide, we can compare with the RC3: Figure 1 shows how the cumulative counts rise with redshift in the SBF sample and the RC3. These are counts of galaxies with $B_T \leq 12.5$, which includes about 63% of the galaxies in the SBF survey. We are nearly complete in E galaxies to a Hubble velocity of $2000 \,\mathrm{km \, s^{-1}}$ and have sampled a very substantial fraction even to $4000 \,\mathrm{km \, s^{-1}}$. The higher incompleteness for S0's compared to E's reflects both the added difficulty of adequate modeling of disk + bulge for some S0 galaxies and the fact that we chose not to observe many of the S0's in groups where we already had distances to elliptical galaxies. We have succeeded in measuring SBF magnitudes in only a few spiral galaxies, mostly ones with large, smooth bulges, and they are mostly at nearby distances where Cepheid observations are possible.

Figure 2 displays the distribution of galaxies in reddening-corrected (V-I) color. The colors used here (those in Table 1) are derived from the regions of the galaxies in which the SBF analyses were performed. Overall, the mean color is $\langle V-I\rangle_0 = 1.145$ and the rms dispersion is 0.06 mag. The ellipticals follow a more or less Gaussian color distribution centered at $(V-I)_0 = 1.165$ with a dispersion of only 0.04 mag. The blue tail extending to (V-I) < 1.0 is comprised mainly of S0 galaxies.

3. Calibration Issues

We described in SBF-I how we brought all of the photometry onto a common system and how we validated our error estimates for (V-I)and \overline{m}_I through multiple observations. Groups of galaxies were used to establish the slope of the

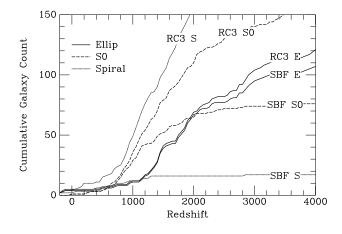


Fig. 1.— The cumulative counts of galaxies with $B_T \leq 12.5$ are shown for the RC3 (upper curves) and the SBF survey (lower curves). The three sets of curves show counts of E, S0, and Sa and Sb spiral galaxies with $T \leq 3$.

 $\overline{m}_{I}-(V-I)$ relationship, and we compared the relative group distances with those from other distance estimators to demonstrate the apparent universality of the $\overline{m}_{I}-(V-I)$ relationship. By comparison with the extant Cepheid distances we also chose a zero point for the $\overline{M}_{I}-(V-I)$ relation and reported that the relations for ellipticals, S0 galaxies and spiral bulges are indistinguishable with the present data.

In SBF-II, we described our switch from the older Burstein & Heiles (1984) H I-derived extinction estimates to the new Schlegel, Finkbeiner, & Davis (1998, hereafter SFD) extinctions based on the DIRBE/IRAS maps. The SFD values are preferable because of their greater homogeneity over the sky and greater angular resolution, and they are probably more accurate (see SFD). The change affects our reductions of both \overline{m}_I and (V-I) to extinction-free values. Despite an overall shift in E(B-V) of nearly 0.02 mag, there was little change to the distance estimates for most galaxies because our zero point also comes from galaxies with revised extinction estimates. Nevertheless, these values for \overline{m}_I and (V-I)should *not* be mixed with previously published

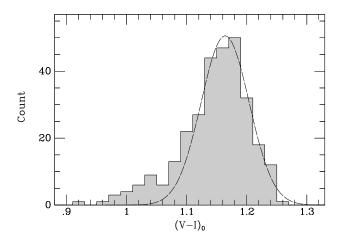


Fig. 2.— The (V-I) distribution of SBF survey galaxies, represented by the shaded histogram. The dashed curve shows for comparison a Gaussian of mean (V-I) = 1.16 and dispersion 0.04 mag.

data without due attention to the differing assumptions about extinction.

The zero point for the $\overline{M}_{I}-(V-I)$ relation continues to be a work in progress, unfortunately, as we discuss in detail in SBF-II. While there is concurrence that the slope of the $\overline{M}_{I}-(V-I)$ relation derived in SBF-I is accurate, uncertainty in the zero point remains at the 0.1 mag level. Essentially, the SBF zero point can be calibrated using Cepheid distances or theory. The Cepheid distances can be applied to SBF measurements either galaxy by galaxy or through group association of galaxies with Cepheid distances to other galaxies with SBF distances. SBF-II adopted the former approach and derived

$$\overline{M}_I = -1.74 \pm 0.08 + (4.5 \pm 0.25)[(V-I)_0 - 1.15]$$
(1)

using the HST Key Project Cepheid distances (Ferrarese et al. 2000). The validity of this equation has been tested for colors in the range of $0.95 < (V-I)_0 < 1.30$. Our zero point is based on the median value for six spirals with both Cepheid and SBF measurements; using a similar approach and a weighted average, Ferrarese

et al. (2000) derived a zero point of -1.79 ± 0.09 .

The uncertainty in the SBF zero-point is illustrated by comparing these values to the result of the group-association method. As we discuss in SBF-II, using a group association between Cepheid-bearing spirals and early-type galaxies with SBF measurements results in a significant change in the zero point to -1.61 ± 0.03 . The fainter group-based calibration points to either systematically brighter SBF magnitudes for spiral bulges or, as found by Kelson et al. (2000) in the context of the fundamental plane calibration, a systematic offset for the Key Project spirals to lie in front of the ellipticals in the same groups. Additional data will be needed to resolve the cause of this discrepancy and thereby firm up the SBF calibration.

We emphasize that the error bars given here do *not* include the systematic uncertainty in the Cepheid zero point, estimated by Mould et al. (2000) to be ± 0.16 mag, which allows for ± 0.13 mag of uncertainty in the adopted LMC distance modulus of 18.50 mag. This uncertainty should be taken seriously, since the distance to the LMC remains controversial. At the time of this writing, Freedman et al. (2000) are preparing a major revision in the Cepheid distance scale based on a reassessment of the LMC distance from seven independent means, an improved PL relation based on the new, large sample of LMC Cepheids from the OGLE Project, and a small metallicity dependence for the PL relation. Application of these new Cepheid distances to our six calibrating galaxies will make our SBF calibration fainter by ~ 0.1 mag with a corresponding rise in the Hubble constant of about 5%.

A final example of the continuing uncertainty in the SBF calibration comes from its derivation purely from stellar evolution theory and population synthesis. Worthey (1993a, 1993b, 1994) was the first to accurately reproduce the empirical slope of the $\overline{M}_{I}-(V-I)$ relation; these models gave a theoretical zero point of -1.81(see SBF-I), consistent with the value in eq. (1) from the Cepheid calibration. Liu et al. (2000) use an updated version of the Bruzual & Charlot (1993) models with the isochrones of Bertelli et al. (1994) and find a similar *I*-band zero point value of -1.79. These authors revised the AGB evolution in their models because the original Bruzual & Charlot AGB prescription gave a \overline{M}_{I} zero point significantly fainter than the empirical result. The uncertainty in modeling the AGB is a lingering problem for the theoretical derivation of the *I*-band zero point and will be an even bigger problem for the K band. Indeed, a fully independent re-derivation by Blakeslee et al. (2000) using new models based on the latest isochrones from the Padua group (Girardi et al. 2000) and empirical color-temperature transformations has yielded a value that is significantly different. They reproduce the observed fluctuation colors well and also match the empirical I-band slope, but find a zero point of -1.47, i.e., 0.27 mag brighter than in eq. (1). The discrepancy drops to 0.14 mag for the SBF-II group calibration, and then would essentially disappear for the revised Key Project Cepheid scale referred to above. As Blakeslee et al. discuss, the theoretical uncertainty also reflects a moderate sensitivity to the uncertain details of stellar evolution, for example, the distribution and lifetimes of stars on the red giant branch.

Although we look forward to advances in stellar evolution theory that will allow a robust theoretical SBF zero point, this is not likely to happen soon. For now, the empirical zero point appears more reliable.

4. The Data

Table 1 presents colors, fluctuation magnitudes, and distance moduli of the galaxies in the SBF sample. The columns are (1) galaxy name; (2) right ascension (J2000) from the RC3; (3) declination (J2000); (4) redshift (km s^{-1} , CMB reference frame); (5) morphological T type; (6) group number as defined by the Faber et al. (1989 7S); (7) B band extinction adopted from

6

SFD; (8) (V-I) color measured at radii indicated in column 11, error, and number of contributing measurements; (9) I band fluctuation magnitude, error, and number of contributing measurements; (10) distance modulus using eq. (1)for \overline{M}_I as a function of (V-I), including all sources of error except systematic error in the zero point; (11) mean annular radius (arcsec) contributing to the SBF measurement, ratio of the innermost contributing radius to the mean, and ratio of the outermost contributing radius to the mean; (12) observation quality, as defined in SBF-II: $Q = \log_2[N_e(\overline{m})/\text{PD}^2]$, where $N_e(\overline{m})$ is the number of electrons that would be detected in the image from an object of magnitude \overline{m} , and PD is the product of the full-width at halfmaximum of the point spread function (PSF) in arcseconds and the CMB frame velocity in units of 1000 $\rm km\,s^{-1}$ (so $\rm PD^2$ is proportional to the metric area within a resolution element); (13) "PD" value defined above; and (14) \overline{N}_I , discussed below. Note that the seeing (in arcseconds) of the observation can be derived as PD divided by the CMB velocity in units of $1000 \,\mathrm{km \, s^{-1}}$, except that galaxies within 3° of NGC 4486 and with heliocentric velocity less than $2400 \,\mathrm{km \, s^{-1}}$ were assigned a PD velocity of $1350 \,\mathrm{km \, s^{-1}}$, galaxies within 2° of NGC 4709 and with heliocentric velocity between 3800 and $4800 \,\mathrm{km \, s^{-1}}$ were assigned a PD velocity of $3100 \,\mathrm{km \, s^{-1}}$, and other galaxies with a negative redshift were assigned a velocity of $10 \,\mathrm{km \, s^{-1}}$.

Table 2 adds a few galaxies whose distances are potentially biased either because the seeing was poor for the distance (PD > 2.7) or the quality was poor (Q < 0). These observations were deemed unacceptable for use in SBF-II, but we include them here despite the potential for bias they do provide at least crude distances and because the photometry is good. (The data of Table 2 might also be useful to further study of the degree of bias present in this data set.) We also include NGC 3413 in this table because it is a very dusty galaxy and its color is significantly bluer than our empirical calibration allows. NGC 4627 has likewise been relegated to this table for being too blue. We still lack adequate photometry to provide colors for NGC 1331, NGC 3522, and IC 5269. The columns in this table are the same as with Table 1. We stress that these data should be used with caution and should not be mixed with the observations from Table 1.

Tables 1 and 2 are available in digital form from http://www.ifa.hawaii.edu/~jt/SBF in table.good and table.poor.

Table 3 gives values for \overline{m} in different bandpasses. The columns are mostly self explanatory, but the second column lists the mean radius (in arcsec) where the fluctuation magnitudes and colors were measured in NGC 205. These data come from a single observing run (M0893; see SBF-I for details), and although they are subjected to the same calibration as the other data, some of the \overline{m}_I will not be identical to Table 1. We hope, however, that the internal consistency of these data will be better than by using the average \overline{m}_I from Table 1 and therefore the fluctuation colors will be more accurate. Note that these data make it obvious that NGC 404 is not a member of the Local Group, but lies at a distance of about 3 Mpc.

Table 4 gives "group average" distances for the galaxy defined in SBF-I. In particular, the membership criteria are based on position on the sky and redshift, not necessarily the group assignment made by the 7S, although we give the group number defined by the 7S that most closely corresponds to the SBF groups. The distance errors do not take any account of the extent of the group, hence are probably unrealistically small. It would now probably be appropriate to select the groups with some knowledge of the SBF distances (this would have been circular in SBF-I); what we present here is only meant as a rough guide to group properties. More precise group distances can be derived from better group definitions and from Table 1.

5. The Local Velocity Field

Using the data just presented, we made a first effort to extract the peculiar velocities in SBF-II (where we fit a parametrized model) and SBF-III (where we match the flow field inferred from IRAS galaxy counts). The important results from those papers are that we prefer the value for H_0 of 74 ± 4 from SBF-III (but dependent on the Cepheid zero point as described above). We find in SBF-III that $\beta_I = \Omega^{0.6}/b_I = 0.42$ for the IRAS 1.2 Jy survey (Fisher et al. 1995), and $\beta_O = 0.26$ for the "Optical Redshift Survey" (Santiago et al. 1995), which is consistent with $b_{IRAS} = 1, b_{opt} = 1.6$, and $\Omega_M = 0.25 \pm 0.05$.

Because of the interest over the last five years in even larger flows on very large scales (e.g., Lauer & Postman 1994; Hudson et al. 1999; Willick 1999), we wish to expand here on the result in SBF-II which contradicts these claims. Basically, the evidence is that, according to our SBF model, the major part of the CMB dipole is generated within a volume $V \leq 5000 \,\mathrm{km \, s^{-1}}$. This means that to accept the existence of these larger bulk flows in a volume that is much larger than this (but includes it) is to find that our subvolume is basically at rest with respect to the CMB while material around that volume is, on average moving with a high velocity (\geq $600 \,\mathrm{km \, s^{-1}}$). This situation implies an improbable, if not impossible, spectrum of initial fluctuations, very different from the scale-free power spectrum that underlies cold-dark-matter (CDM) models.

In contrast, our measure of the bulk flow as a function of scale within our SBF Survey volume is in good agreement with theoretical predictions of typical cold-dark-matter (CDM) models based on a scale-free power spectrum, as we now show. The "SBF-II model" gives us a smooth measure of mean velocity and velocity dispersion throughout the survey volume, which is valid within |SGX|, |SGY| < 50 Mpc, and |SGZ| < 25 Mpc. Figure 3 illustrates how well a

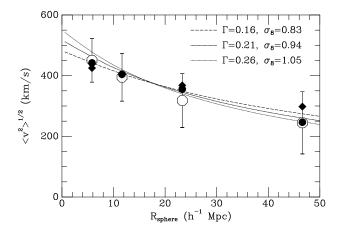


Fig. 3.— The bulk flow observed and predicted in top-hat spheres of radius R is shown for typical CDM models of the power spectrum (curves), a simulated universe with a $\Gamma = 0.21, \sigma_8 = 0.94$ CDM power spectrum (large open points), and for the SBF-II observations (circles for SBF-II model, diamonds for Willick and Batra variant). The simulated universe encompasses many volumes equal to that of the SBF-II survey, and the rms variation in bulk flow seen from volume to volume is shown as error bars on the open points. Note that the radius is expressed in terms of h^{-1} Mpc for consistency with what is normally found in the literature. The rollover in the data points at $R < 10h^{-1}$ Mpc is caused by the limited spatial resolution of the SBF-II model.

typical CDM power spectrum matches the mean bulk flows of these data.

The points are generated by computing the SBF-II model velocity with respect to the CMB, averaged over cubes of varying size. The RMS of all the cubes within the survey volume gives us a bulk flow on that scale. We assign an effective spherical radius to the cube size by matching the volume of the sphere to that of the cube. The rolloff in the bulk flow data points at $R < 10h^{-1}$ Mpc is inherent in the parametrized model.

Willick and Batra (2000) have recently reexamined the SBF survey data and compared the peculiar velocities with those expected from the IRAS density distribution. In addition, they redetermined parameters for the SBF-II model, and the bulk flows from the Willick and Batra model are also shown in Figure 3 to give a sense of the uncertainty inherent in the interpolation of the SBF peculiar velocities by this parametric model.

For comparison we also plot curves showing the bulk flow expected from a typical CDM power spectrum, using the parametrization of Bardeen et al. (1986) of the CDM transfer function and a flat cosmology with $\Omega_M = 0.3$, $\Omega_{\Lambda} =$ 0.7. These transfer functions require a spatial scale parameter $\Gamma \sim \Omega_M h$ and a normalization which is commonly supplied by σ_8 , the rms mass fluctuation between spherical volumes of radius $8 h^{-1}$ Mpc. We find that typical shape parameters of $\Gamma = 0.16, 0.21, \text{ and } 0.26$, and corresponding normalizations of $\sigma_8 = 0.83, 0.94, \text{ and } 1.05$ match these observations of bulk flows very well.

We find negligible difference whether we use a cube window function or a top-hat, with side and radius related as above. To demonstrate this we show in Figure 3 open points which come from a numerical simulation of a universe with the $\Gamma = 0.21$ and $\sigma_8 = 0.94$ CDM power spectrum and random phases. The bulk flows in this simulation were computed in disjoint cubes precisely in the same way as the data were treated (with the same assignment of top-hat radii). Since the simulated universe encompassed a volume which was 8192 times as large as the SBF survey volume, it was also possible to assess the cosmic variance in bulk flow expected when velocity is measured within the finite SBF survey volume. This RMS variation, represented by the error bars on the simulation points in Figure 3, demonstrates that it will not be easy to put stringent limits on the CDM transfer function shape parameter Γ or normalization σ_8 individually, but that the combination $\sigma_8 \Gamma^{-0.5}$ is fairly well constrained at $\sigma_8 \Gamma^{-0.5} \approx 2 \pm 0.5$. This combination comes from the constraint these data

place on the slope of the power spectrum between $k \sim 0.2h \,\mathrm{Mpc}^{-1}$, which contributes to σ_8 , and $k \sim 0.04h \,\mathrm{Mpc}^{-1}$ which contributes to bulk flows. The (one sigma) error bar is dominated by the cosmic variance expected in the rather small SBF survey volume. The value of this measurement, of course, is that it is directly sensitive to the mass fluctuations on scales of $50-200h^{-1}$ Mpc without any recourse to galaxy distribution or bias models.

In summary, the data of the SBF Survey seem completely compatible with conventional models of the formation of large scale structure, in contrast to the implications of even larger scale flows that have been reported.

6. Distance Independent Absolute Luminosities: \overline{N}

Developing more accurate ways of measuring absolute luminosity for galaxies that is independent of distance is obviously important for a wide range of astronomical issues. SBF is another, we believe, major step in that program. In the course of this study we have investigated a further parameterization which is, in addition, independent of photometric calibration or extinction as well. This measure of the absolute luminosity comes from the ratio of the total apparent flux from the galaxy and the flux provided by the fluctuation signal. We express this in terms of magnitudes as the difference between the fluctuation magnitude and the total magnitude of the galaxy:

$$\overline{N} = \overline{m} - m_T. \tag{2}$$

We call \overline{N} the "fluctuation star count:" it amounts to $+2.5 \log_{10}$ of the total luminosity of the galaxy in units of the luminosity of a typical giant star.

We give values for \overline{N} in the last columns of Tables 1 and 2. The total magnitudes were derived from the SBF survey photometry. A program written by B. Barris fitted a modified Sersic model (i.e., $\exp(-r^{1/n})$) and a sky offset to the azimuthally averaged profile (after removal

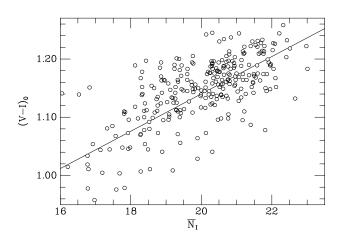


Fig. 4.— The (V-I) color of SBF galaxies is shown as a function of \overline{N} .

of stars and companion galaxies). The extrapolation to infinity was converted to a total apparent magnitude. The difference between this total magnitude and the fluctuation magnitude yields \overline{N} . As is well known, this extrapolation can be quite uncertain because of the great extent of galaxies at low surface brightness; probably for this reason there are occasionally significant discrepancies between our total magnitudes in the I band and B_T values from the RC3 (which generally are derived forcing n to be 4). Therefore, we urge care in use of values of I_T recovered from the values we give for \overline{N} .

Not surprisingly, this absolute luminosity correlates with color; Figure 4 shows the dependence of (V-I) on \overline{N} . This correlation is approximated by

$$(V-I) = 0.50 + 0.032\overline{N} \tag{3}$$

The slope of the relation is so shallow that a very large error in \overline{N} has negligible effect on the prediction of (V-I) (a huge error of 0.5 mag in \overline{N} corresponds to an error of only 0.016 mag in (V-I)). The scatter in (V-I) for all galaxies is approximately 0.04 mag. If we restrict ourselves to only bona-fide elliptical galaxies with the best measurements of \overline{m}_I (error less than 0.30 mag) and (V-I) (error less than 0.02 mag), the scatter decreases slightly to 0.03 mag. Inasmuch as the median error of the (V-I) values used is 0.015 mag, this means that the intrinsic scatter in the prediction of (V-I) from \overline{N} may be as small as 0.025 mag. This corresponds to an RMS uncertainty of only 0.02 mag in E(B-V), which suggests that this is a promising way to measure extinctions.

For example, by measuring the I fluctuations in a galaxy which is hidden behind 3 mag of extinction, one could establish \overline{N} independent of the extinction, derive $(V-I)_0$ with an accuracy of 0.025 mag, \overline{M}_I with an uncertainty of 0.11 mag, A_I with an accuracy of 0.04 mag, and hence an SBF distance which has an error of only 0.12 mag from extinction. Although there is some covariance in the final answer from the use of \overline{m}_I for both the intrinsic color and the distance modulus, the slope of (V-I) with \overline{N} is so shallow that the covariance is very mild.

The direct use of (V-I) to estimate \overline{M}_I is operationally difficult both because of the sensitivity to dust extinction and also the necessity for very accurate photometry. Use of \overline{N} eases these requirements considerably.

In practice, this means that it is not necessary to go through (V-I) at all to estimate the absolute \overline{M}_I , although some color information or estimate of dust extinction is eventually necessary to get a distance modulus. In order to demonstrate how \overline{M}_I depends on \overline{N} we must once again resort to groups so that \overline{m}_I differs from \overline{M}_I by only an offset. Figure 5 shows values for \overline{m}_I in eight groups as a function of \overline{N} . The lines are all drawn using the SBF distance modulus to the group based on the (V-I) measure of \overline{M}_I and the relation

$$\overline{M}_I = -1.74 + 0.14(\overline{N} - 20). \tag{4}$$

Again, there is some covariance between \overline{M}_I derived this way and \overline{m}_I , but this correlation has such a shallow slope that a distance modulus derived this way will suffer little in accuracy.

We do not want to suggest that use of \overline{N}

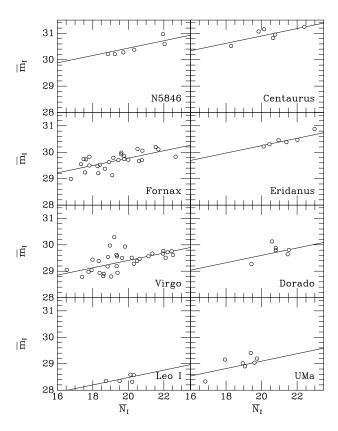


Fig. 5.— The fluctuation magnitude \overline{m}_I for SBF galaxies in eight selected groups is shown as a function of \overline{N}_I . The lines are *not* fitted to the data, but are drawn with a slope of 0.14 and zero points according to the SBF distance of the group derived from (V-I) and \overline{m}_I .

should supplant the use of (V-I) to derive \overline{M}_I . Use of (V-I) has a solid basis on stellar populations whereas \overline{N} correlates with \overline{M}_I for similar reasons that elliptical galaxies fall on a fundamental plane, and potentially has unpleasant systematic problems. Although the relation between \overline{M}_I and \overline{N} shown in Figure 5 appears to track the relation between \overline{M}_I and (V-I) in eight different groups, it would not be surprising if the $\overline{M}_I-\overline{N}$ relation has environmental or type dependencies. We offer \overline{N} mainly as a simple and easy way to get a fairly reliable distance, and believe that it is a worthy subject for study in its own right. For example, Figure 6 illus-

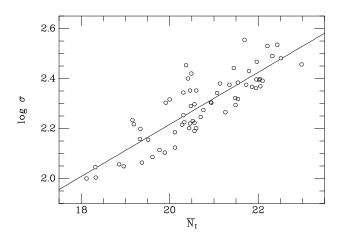


Fig. 6.— The velocity dispersion of elliptical SBF galaxies is shown as a function of \overline{N}_I .

trates the rather tight correlation between \overline{N} and central velocity dispersion, tabulated by Prugniel and Simien (1996):

$$\log \sigma = 2.22 + 0.10 \,(\overline{N} - 20). \tag{5}$$

7. Lessons Learned and Future SBF Possibilities

The SBF Survey was an unexpectedly large project. We condensed a total of 7828 CCD frames taken over 65 observing runs to 2646 independent images, comprising a total of 1022 hours of exposure time. Unfortunately, most of the integration time was spent on observations which eventually did not contribute to measurements of \overline{m}_I . Either the seeing was superseded by a later observation or the time was spent on photometry, as discussed below. The total observing time that resulted in the \overline{m}_I measurements of Table 1 amounted to only 370 hours.

Figure 7 shows the distribution of seeing during these observations.

Obviously, good seeing and high throughput are the keys to successful SBF measurements. If, for example, we were to take advantage of better seeing to redo the present survey, reaching PD = 1.3 by collecting 10 e⁻ per \overline{m}_I with a highresistivity, near IR sensitive CCD and a wider-

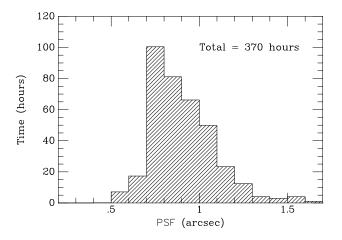


Fig. 7.— The number of hours of exposure time is shown as a function of seeing for the observations which eventually contributed to the tabulated values for \overline{m}_I .

bandpass, high throughput I filter (gaining us about a factor of two in sensitivity), we could redo the entire survey in about 100 hours on a 2.4-m telescope. Furthermore, this set of would distance measurements would be a factor of two better, with a median error in \overline{m}_I of ~0.12 mag.

Figure 8 shows the distribution of seeing we would require for this project.

Another major lesson learned concerned photometry. It is clear in hindsight that I-band SBF is very color sensitive, since the K and M giants that dominate the fluctuations are very red and have strong variations in (V-I) color. As a result, excellent photometry is mandatory for SBF. Our adopted program of "fitting in" photometric observations into our \overline{m}_I observations was not efficient. It would have been far better to devote all the good-seeing time on large telescopes for \overline{m}_I measurements and collect all the photometry on a few photometric, well-calibrated nights with a 1-m class telescope, with a common filter and CCD. As discussed in SBF-I, we encountered a particular problem calibrating I-band photometry with Tektronix CCDs which Sirianni et al. (1998) suggest is due to reflections from the mounting glass. This results in a large halo

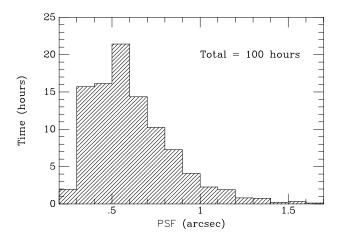


Fig. 8.— The number of hours of exposure time is shown as a function of seeing for a new set of observations which would improve the error in \overline{m}_I to a median of 0.12 mag.

around the psf which affects points sources (standard stars) more than extended sources (target galaxies).

Finally, better software could have helped. We certainly learned how best to carry out SBF reductions throughout the project, but software which was more automated would have meant that improvements could be easily applied to already reduced data. Some aspects of the software could stand improvement even today, particularly galaxy fitting. Improved analytic models of systems with embedded disks, for example, highly inclined S0 galaxies, would doubtless add more galaxies with good SBF determinations, since removal of such large-scale features is essential for a good measurement of the power spectrum on smaller scales. Our software is available on request to aid in the development of more refined SBF reduction packages.

These lessons would have greatly eased and improved our ground-based *I*-band SBF survey that we spent a decade completing, but we also believe that the true potential of the SBF technique lies ahead with new tools and applications. Our successful SBF observations have mostly been limited to galaxies with distances $D \leq 40$

Mpc. With the increased aperture size and better delivered image quality of the new generation of large telescopes it should be possible to push considerably further: in 0.4'' seeing it will be straightforward to get excellent measurements out beyond 50 Mpc. This is an interesting range for measuring large scale flows, near enough that an individual measurement has very good accuracy ($< 200 \,\mathrm{km \, s^{-1}}$), yet far enough to sample more than our local volume. (We also note that the accuracy of the distances we present here is limited mostly by observing conditions; we believe it would even be worthwhile to redo our survey given far superior observing conditions. Figure 8 is similar to the seeing distribution hoped for on the new generation of telescopes, and an aperture larger than 2.4-m would reduce the necessary exposure times proportionately.

Recent improvements in size and characteristics in IR arrays have opened the door for the SBF technique. It is possible that the near-IR will ultimately prove more powerful: the amplitude of the SBF signal is 20–40 times larger, the seeing is usually much better, and dust in the target galaxy is less of a problem. On the other hand, the much brighter sky detracts from these advantages, and there are concerns about variations in the stellar population, galaxy to galaxy, that may be more difficult to calibrate. Whereas the I-band is dominated by light from every main sequence star as it climbs the giant branch, in the K-band there is significant contribution from rarer AGB stars, which could make distance measurements sensitive to stochastic variations in intermediate-age populations. There is also substantial doubt as to whether near-IR SBF magnitudes for elliptical galaxies are more than a one-parameter family. According to Blakeslee et al. (2000), the stellar population models indicate that, at low metallicities, near-IR SBF magnitudes depend mainly on age, while integrated color depend mainly on metallicity. At higher metallicities, the SBF amplitudes plateau, leading to a more complicated relation between color

and \overline{M} . Depending upon the mixture of ages and metallicities occurring in actual galaxies, this relation might or might not be a simple one. Thus, an accurate characterization of near-IR SBF for a large and diverse sample of galaxies could be extremely important from the standpoint of both stellar population and distance studies.

The next generations of HST instruments (ACS, WFC3) should be superb for SBF surveys. The imaging quality of HST makes it possible to get good *I*-band SBF distances at 10,000 km s⁻¹. These new cameras will be much more sensitive in the red than WFPC2, so the exposure times will be shorter. The field of view will also be greater, giving more surface area for the measurement. Using the NICMOS camera SBF in the *H*-band can reach 10,000 km s⁻¹ in a single orbit, and a modern IR array in WFC3 would be even faster and better.

SBF has the potential to provide an accurate, unbiased chart of large-scale structure — defined by mass rather than galaxies — closer than $10,000 \,\mathrm{km \, s^{-1}}$. Apart from cosmological studies of H_0 , large scale flows, local inhomogeneities, biasing of galaxy density with respect to mass, this will provide an important data for understanding the physics of galaxy formation by relating galaxy properties to the large-scale distribution of dark matter. No longer limited by our inability to convert fluxes and angles to luminosities and distances, we will add needed precision into studies of the history of star formation and structure for the nearest galaxies, those that we can study best.

It is with great sadness that we acknowledge the tragic death of our good friend and colleague Jeffrey Willick during the preparation of this paper. Jeff's contributions to the study of largescale flows have been an important influence on our work; he will be sorely missed.

We remain grateful to all our friends who have helped us collect these data over the years. Paul Schechter in particular has contributed many observations and much advice. Discussions with Nick Kaiser about variance of variance were extremely helpful. Thanks are due to Brian Barris for providing us with profile fits and magnitudes. This work was supported primarily by NSF grant AST9401519.

REFERENCES

- Ajhar, E. A., Lauer, T. R., Tonry, J. L., Blakeslee, J. P., Dressler, A., Holtzman, J. A., & Postman, M. 1997, AJ, 114, 626
- Bardeen, J.M., Bond, J.R., Kaiser, N., Szalay, A.S. 1986, ApJ, 304, 15.
- Bertelli, G., Bressan, A., Chiosi, C., Fagotto, F. & Nasi, E. 1994, A&AS, 106, 275
- Blakeslee, J. P., Ajhar, E. A., & Tonry, J. L. 1999, in Post-Hipparcos Cosmic Candles, eds.
 A. Heck & F. Caputo (Boston: Kluwer Academic Publishers), 181
- Blakeslee, J.P., Davis, M. Tonry, J.L., Dressler, A. & Ajhar, E.A. 1999, ApJ, 527, L73 (SBF-III)
- Blakeslee, J.P., Vazdekis, A. & Ajhar, E.A. 2000, MNRAS, in press (astro-ph/0008218)
- Bruzual, G. A. & Charlot, S. 1993, ApJ, 405, 538
- Burstein, D., & Heiles, C. 1984, ApJS, 54, 33 (BH)
- de Vaucouleurs, G., de Vaucouleurs, A., Corwin,
 H. G., Jr., Buta, R. J., Paturel, G., & Fouqué,
 P. 1991, Third Reference Catalog of Bright Galaxies (New York: Springer-Verlag) (RC3)
- Faber, S. M., Wegner, G., Burstein, D., Davies, R. L., Dressler, A., Lynden-Bell, D., & Terlevich, R. J. 1989, ApJS, 69, 763. (7S)

Ferrarese, L., et al. 2000, ApJ, 529, 745

Fisher, K.B., Huchra, J.P., Strauss, M.A., Davis, M., Yahil, A., & Schlegel, D. 1995, ApJS, 100, 69

Freedman, W. L. et al. in preparation.

- Girardi, L., Bressan, A., Bertelli, G. & Chiosi, C. 2000, A&AS, 141, 371
- Herrnstein, J. R., et al. 1999, Nature, 400, 539

- Hudson, M. J., Smith, R. J., Lucey, J. R., Schlegel, D. G., & Davies, R. L. 1999, ApJ, 512, L79
- Jensen, J. B., Luppino, G. A., & Tonry, J. L. 1998a, ApJ, 505, 111
- Jensen, J. B., Luppino, G. A., & Tonry, J. L. 1998b, ApJ, 510, 71

Kelson, D., et al. 2000, ApJ, 529, 768

- Laney, C. D. & Stobie, R. S. 1994, MNRAS, 266, 441
- Lauer, T. R., & Postman, M. 1994, ApJ, 425, 418
- Lauer, T. R., Tonry, J. L., Postman, M., Ajhar, E. A., & Holtzman, J. A. 1998, ApJ, 499, 577
- Layden, A. C., Hanson, R. B., Hawley, S. L., Klemola, A. R. & Hanley, C.J. 1996, AJ, 112, 2110
- Liu, M.C., Charlot, S. & Graham, J.R. 2000, ApJ, in press (astro-ph/0004367)

Maoz, E., et al. 1999, Nature, 401, 351

Mould, J. R., et al. 2000, ApJ, 529, 786

Pahre, M. A., et al. 1999, ApJ, 515, 79

- Prugniel, P., & Simien, F., 1996 A&AS, 309, 749.
- Santiago, B.X., Strauss, M.A., Lahav, O., Davis, M., Dressler, A., & Huchra, J.P. 1995, ApJ, 446, 457
- Scaramella, R., Baiesi-Pillastrini, G., Chincarini, G., Vettolani, G., & Zamorani, G. 1989, Nature, 338, 562
- Schlegel, D. J., Finkbeiner, D. P., & Davis, M. 1998, ApJ, 500, 525 (SFD)
- Sirianni, M., Clampin, M., Hartig, G.F., Rafal, M.D., Ford, H.C., Golimowski, D.A., Tremonti, C., Illingworth, G., Blouke, M.M.,

Lesser, M.P., Burmester, W., Kimble, R.A., Sullivan, P.; Krebs, C.A., Yagelowicz, J., 1998, Proc. SPIE Vol. 3355, 608.

Tonry, J.L. 1991, ApJ, 373, L1.

- Tonry, J.L., Ajhar, E.A., & Luppino, G.A. 1990, AJ, 100, 1416.
- Tonry, J. L., Blakeslee, J. P., Ajhar, E. A., & Dressler, A. 1997, ApJ, 475, 399 (SBF-I)
- Tonry, J. L., Blakeslee, J. P., Ajhar, E. A., & Dressler, A. 2000, ApJ, 530, 625 (SBF-II)
- Willick, J. A. 1999, ApJ, 522, 647
- Willick, J.A. & Batra, P. 2000, ApJ, submitted, astro-ph/0005112
- Worthey, G. 1993a, ApJ, 409, 530
- Worthey, G. 1993b, ApJ, 418, 947
- Worthey, G. 1994, ApJS, 95, 107

This 2-column preprint was prepared with the AAS ${\rm IAT}_{\rm E}{\rm X}$ macros v4.0.

TABLE 1 SBF DATA

Calavy	B٨	Dec	2101	Т	Grn	4 -	(V-I)	-	(m-M)	$\langle r \rangle$	Q	PD	\overline{N}_{I}
Galaxy	RA		v_{CMB}		Grp	AB	. ,	\overline{m}_I	. ,	$\langle r \rangle$	•		
N7814	0.813	16.146	684	2	0	0.19	1.245 0.017 2	29.29 0.10 2	30.60 0.14	$36\ 0.4\ 2.4$	8.3 E 4	0.51	20.3
N0063 N0147	$4.440 \\ 8.298$	11.449	803 456	0	$0 \\ 282$	$0.48 \\ 0.75$	0.979 0.018 2	$\begin{array}{c} 28.85 \ 0.31 \ 1 \\ 22.13 \ 0.15 \ 2 \end{array}$	$31.36\ 0.33$ $24.44\ 0.16$	$24\ 0.6\ 1.3$	$5.4 \\ 9.9$	$\begin{array}{c} 1.14 \\ 0.01 \end{array}$	17.8 12.6
	8.298 9.742	48.508	-456	-5	$\frac{282}{282}$	$0.75 \\ 0.79$	1.024 0.009 3			$35\ 0.0\ 5.0$			$13.6 \\ 14.2$
N0185	9.742 10.675	48.338	-494	-5 6			1.051 0.017 4	21.83 0.13 3	24.02 0.16	$43\ 0.0\ 4.1$	9.9	0.01	
N0221		40.865	-494	-6	$282 \\ 282$	$\begin{array}{c} 0.35 \\ 0.35 \end{array}$	1.133 0.007 6	22.73 0.05 3	24.55 0.08	$30\ 0.0\ 5.9$	9.9	0.01	$15.6 \\ 21.6$
N0224 N0274	$10.685 \\ 12.758$	41.269	$-590 \\ 1390$	3 -3	282	$0.35 \\ 0.24$	$\begin{array}{c} 1.231 \ 0.007 \ 5 \\ 1.135 \ 0.020 \ 2 \end{array}$	$\begin{array}{c} 23.03 \ 0.05 \ 3 \\ 29.64 \ 0.45 \ 1 \end{array}$	24.40 0.08	$51 \ 0.0 \ 3.4$ $33 \ 0.7 \ 1.4$	$9.9 \\ 3.0$	0.01	18.8
N0274 N0404	12.758 17.363	-7.058 35.718	-332	-3 -3	0	$0.24 \\ 0.25$	$1.135\ 0.020\ 2$ $1.054\ 0.011\ 2$	$29.04 \ 0.45 \ 1$ $25.40 \ 0.07 \ 2$	$31.45 \ 0.47$ $27.57 \ 0.10$	$23\ 0.0\ 3.8$	$\frac{5.0}{9.9}$	$\begin{array}{c} 1.68 \\ 0.01 \end{array}$	16.0 16.9
N0404 N0448	17.303 18.816	-1.625	-552 1589	-3	0	0.25 0.26	$1.034\ 0.011\ 2$ $1.132\ 0.029\ 1$	$30.58 \ 0.33 \ 1$	$32.41 \ 0.35$	$18\ 0.4\ 1.6$	$\frac{9.9}{4.3}$	1.41	10.9 19.3
N0448 N0524	21.199	-1.025 9.539	2091	-3 -1	0	0.20 0.36	$1.132 \ 0.029 \ 1$ $1.221 \ 0.010 \ 3$	30.48 0.19 1	$32.41 \ 0.35$ $31.90 \ 0.20$	$64\ 0.7\ 1.4$	$\frac{4.3}{2.6}$	$1.41 \\ 1.65$	19.3 21.6
N0524 N0584	21.133 22.837	-6.868	1566	-1 -5	26	$0.30 \\ 0.18$	$1.221 \ 0.010 \ 3$ $1.157 \ 0.009 \ 4$	29.82 0.19 2	$31.30 \ 0.20$ $31.52 \ 0.20$	$23\ 0.3\ 3.4$	$\frac{2.0}{3.1}$	$1.03 \\ 1.41$	21.0 20.6
N0596	23.217	-7.033	1509	-4	26 26	0.10 0.16	$1.137 \ 0.003 \ 4$ $1.135 \ 0.008 \ 5$	29.89 0.08 2	$31.69\ 0.10$	$31\ 0.2\ 2.5$	3.1	1.51	20.0 20.3
N0636	24.778	-7.513	1504	-5	26 26	0.10	1.156 0.008 5	30.65 0.14 1	$32.37 \ 0.16$	$19\ 0.4\ 3.0$	3.8	1.13	20.0 20.6
N0720	24.110	-13.739	1438	-5	20	0.07	$1.214 \ 0.009 \ 4$	30.76 0.15 1	$32.21 \ 0.17$	$32\ 0.2\ 1.8$	4.0	1.09	20.0 21.7
N0821	32.088	10.996	1433	-5	0	0.47	$1.196\ 0.022\ 1$	30.38 0.13 1	$31.91\ 0.17$	$30\ 0.5\ 2.2$	5.3	1.00	20.9
N0855	33.515	27.877	338	-5	0 0	0.31	1.015 0.018 1	$27.59\ 0.14\ 2$	$29.94\ 0.17$	$19\ 0.5\ 1.8$	9.6	0.23	16.2
N0891	35.638	42.347	305	3	Õ	0.28	$1.142\ 0.017\ 1$	27.83 0.11 1	$29.61 \ 0.14$	94 0.5 1.9	9.6	0.36	19.3
N0936	36.907	-1.155	1176	-1	0	0.15	1.213 0.010 3	30.35 0.28 1	31.81 0.28	49 0.7 1.3	5.4	0.94	21.8
N0949	37.704	37.136	381	3	0	0.25	$0.958 \ 0.011 \ 2$	$27.65 \ 0.16 \ 1$	30.26 0.18	$35 \ 0.6 \ 1.2$	9.3	0.44	17.0
N1023	40.100	39.063	432	-3	0	0.26	$1.193 \ 0.017 \ 2$	$28.74 \ 0.13 \ 3$	30.29 0.16	$45 \ 0.1 \ 3.9$	9.5	0.25	20.9
N1052	40.270	-8.256	1242	-5	207	0.12	$1.213 \ 0.010 \ 3$	$29.98 \ 0.26 \ 2$	$31.44\ 0.27$	$46 \ 0.4 \ 1.7$	3.5	1.48	20.8
N1162	44.733	-12.399	2126	-5	29	0.21	$1.173 \ 0.032 \ 1$	$31.44\ 0.27\ 1$	$33.08\ 0.31$	$18 \ 0.4 \ 3.3$	1.8	1.91	20.6
N1172	45.400	-14.837	1472	-4	29	0.28	$1.112 \ 0.032 \ 1$	$29.75 \ 0.13 \ 1$	$31.66\ 0.20$	$23 \ 0.3 \ 2.5$	3.8	1.40	19.4
N1199	45.910	-15.614	2512	-5	29	0.23	$1.188 \ 0.012 \ 3$	$31.03\ 0.32\ 1$	$32.60\ 0.32$	$28 \ 0.3 \ 2.1$	0.9	2.03	20.9
N1201	46.035	-26.068	1548	-2	0	0.07	$1.178 \ 0.009 \ 3$	$29.91 \ 0.29 \ 1$	$31.53\ 0.30$	$44 \ 0.7 \ 1.4$	1.9	2.04	20.5
N1209	46.513	-15.612	2429	-5	29	0.16	$1.198 \ 0.010 \ 3$	$31.24\ 0.22\ 1$	$32.77 \ 0.23$	$20 \ 0.4 \ 2.9$	1.7	1.72	21.1
N1297	49.809	-19.101	1383	-2	0	0.12	$1.187 \ 0.018 \ 2$	$30.70 \ 0.41 \ 1$	$32.28\ 0.42$	$44 \ 0.7 \ 1.4$	3.4	1.42	20.3
N1316	50.673	-37.208	1657	-2	31	0.09	$1.132 \ 0.016 \ 2$	$29.83 \ 0.15 \ 2$	$31.66\ 0.17$	$110\ 0.3\ 2.2$	1.9	1.79	22.7
I1919	51.508	-32.896	1058	-3	31	0.06	$1.108 \ 0.018 \ 1$	$29.38 \ 0.14 \ 1$	$31.31 \ 0.17$	$16\ 0.4\ 1.8$	5.5	0.85	18.7
N1332	51.572	-21.336	1316	-3	32	0.14	$1.222 \ 0.010 \ 4$	$30.38 \ 0.16 \ 1$	$31.80\ 0.18$	$37 \ 0.4 \ 1.6$	4.1	1.01	21.4
N1336	51.630	-35.714	1344	-3	31	0.05	$1.124 \ 0.032 \ 1$	$29.53 \ 0.15 \ 2$	$31.38\ 0.21$	$34 \ 0.2 \ 1.7$	3.7	1.45	18.4
E358-006	51.824	-34.527	1234	-4	31	0.04	$1.068 \ 0.020 \ 2$	$29.24 \ 0.31 \ 1$	$31.35\ 0.32$	$13 \ 0.6 \ 2.2$	4.8	0.97	17.6
N1339	52.027	-32.286	1252	-4	31	0.06	$1.134 \ 0.012 \ 3$	$29.79 \ 0.35 \ 1$	$31.61 \ 0.35$	$20 \ 0.4 \ 1.5$	4.2	0.95	19.2
N1344	52.080	-31.068	1086	-5	31	0.08	1.135 0.011 3	29.67 0.29 2	31.48 0.30	$27 \ 0.3 \ 2.2$	5.0	0.97	20.6
N1351	52.645	-34.853	1420	-3	31	0.06	1.148 0.016 2	29.86 0.13 1	31.61 0.16	26 0.3 2.2	3.8	1.12	19.8
N1366	53.472	-31.193	1186	-2	31	0.07	1.095 0.018 1	29.63 0.27 1	31.62 0.29	$22\ 0.7\ 1.4$	3.6	1.48	18.9
N1373	53.745	-35.171	1272	-4	31	0.06	1.085 0.013 2	29.74 0.46 1	31.78 0.47	11 0.7 1.4	2.7	2.05	17.5
N1375	53.819	-35.266	660	-2	31	0.06	1.070 0.019 1	29.48 0.09 3	31.58 0.13	$23\ 0.3\ 2.5$	8.2	0.51	18.3
N1374	53.820	-35.226	1284	-5	31	0.06	1.146 0.016 2	29.72 0.10 1	31.48 0.13	$37\ 0.2\ 3.1$	4.3	1.00	20.0
E358-025	53.889	-32.465	1346	-3	$\frac{31}{31}$	$\begin{array}{c} 0.04 \\ 0.05 \end{array}$	1.034 0.018 1	28.99 0.24 1	31.25 0.26	$23\ 0.7\ 1.3$	$2.4 \\ 4.2$	2.07	16.8
N1379	54.014	-35.441 -34.976	1297	-5 -2	31 31	0.05 0.08	$1.143 \ 0.019 \ 1$ $1.197 \ 0.019 \ 1$	29.74 0.11 1	$31.51 \ 0.15$	41 0.2 2.8	$\frac{4.2}{0.8}$	$1.00 \\ 2.67$	19.8
N1380 N1381	$54.112 \\ 54.131$	-34.970 -35.294	$1732 \\ 1640$	-2 -2	31	0.08	$1.197 \ 0.019 \ 1$ $1.189 \ 0.018 \ 1$	$\begin{array}{c} 29.70 \ 0.15 \ 2 \\ 29.71 \ 0.19 \ 1 \end{array}$	$31.23 \ 0.18$ $31.28 \ 0.21$	$\begin{array}{c} 49 \ 0.3 \ 2.4 \\ 24 \ 0.6 \ 1.2 \end{array}$	$\frac{0.8}{3.1}$	$\frac{2.07}{1.16}$	$20.8 \\ 19.4$
N1386	54.131 54.193	-35.294 -35.999	815	-2 -1	31	0.00 0.05	$1.109 \ 0.018 \ 1$ $1.101 \ 0.018 \ 1$	$29.13\ 0.13\ 1$ $29.13\ 0.23\ 1$	$31.28\ 0.21$ $31.09\ 0.25$	$46\ 0.6\ 1.3$	$5.1 \\ 5.3$	$1.10 \\ 1.26$	$19.4 \\ 19.1$
N1380A		-33.999 -34.739	1485	-1 -2	31		$1.101 \ 0.018 \ 1$ $1.138 \ 0.018 \ 1$			$23\ 0.6\ 1.3$			19.1 18.3
N1387		-35.506	1192	-3	31		$1.208 \ 0.047 \ 2$		$31.54\ 0.26$	$26\ 0.3\ 2.2$		1.16	
N1382	54.236 54.285	-35.195	$1152 \\ 1652$	-3	31		1.106 0.013 2	29.83 0.30 2	$31.34 \ 0.20$ $31.77 \ 0.31$	$18\ 0.4\ 2.1$		2.58	17.8
N1389		-35.745	841	-3	31		$1.100\ 0.013\ 2$ $1.145\ 0.019\ 1$	29.92 0.16 1	31.68 0.18	$18\ 0.4\ 2.1$ $26\ 0.6\ 2.4$		0.91	$17.0 \\ 19.6$
N1399		-35.449	1314	-5	31		$1.145 \ 0.015 \ 1$ $1.227 \ 0.016 \ 2$	30.11 0.13 1	$31.50\ 0.16$	$46\ 0.2\ 2.6$	3.8		21.7
N1395		-23.028	1568	-5	32		$1.227 \ 0.010 \ 2$ $1.215 \ 0.010 \ 4$	30.47 0.14 2	$31.90\ 0.10$ $31.91\ 0.16$		2.9	1.34 1.49	21.7 22.0
N1411		-44.100	910	-3	0		$1.210\ 0.010\ 4$ $1.107\ 0.018\ 1$	29.54 0.23 1	$31.48\ 0.25$	$30\ 0.5\ 2.0$	4.9	1.40	19.4
N1411 N1404		-35.593	1817	-5	31		$1.224 \ 0.016 \ 2$	30.20 0.16 1	$31.40 \ 0.20$ $31.61 \ 0.19$	$45\ 0.3\ 2.7$	2.0	2.00	21.5
N1400		-18.689	409	-3	32		$1.170 \ 0.009 \ 4$	30.46 0.32 3	$32.11\ 0.33$	$34\ 0.4\ 2.3$	9.6	0.32	21.0 21.0
N1407		-18.581	1627	-5	32		1.222 0.010 4	$30.88 \ 0.25 \ 1$	32.30 0.26	$31\ 0.2\ 1.9$	2.9	1.42	21.0 23.0
N1419		-37.512	1456	-5	31		1.110 0.018 1	$29.50\ 0.22\ 1$	$31.42\ 0.24$	$22\ 0.7\ 1.4$		1.63	17.8
N1427		-35.393	1326	-4	31	0.05	$1.152\ 0.018\ 1$	$30.13\ 0.22\ 1$	31.86 0.24	$42 \ 0.4 \ 1.4$		1.45	20.5
N1426		-22.110	1313	-5	32		1.161 0.009 4			29 0.2 2.0		1.27	20.1
				~			10					=.	

TABLE 1—Continued

	Galaxy	RA	Dec	v_{CMB}	Т	Grp	A_B	(V-I)	\overline{m}_I	(m-M)	$\langle r \rangle$	Q	PD	\overline{N}_I
12006 58.618 -55.967 122 -5 31 0.05 1.183 0.018 129.90 0.27 131.69 0.29 14.7 4.8 110 0.05 1280 0.06 129.00 0.20 128.02 22 53.33 4.0 4.0 55.35 N1537 63.421 -71.646 1300 -3 210 0.05 1128 1.07 110.90 10.80 0.18 13.40 1.18 24.03.24 3.5 1.13 3.15 1.13 3.16 1.14 0.16 1.14 0.16 1.14 0.18 1.14 0.16 1.14 0.16 1.14 0.16 1.14 0.16 1.14 1.12 1.15 1.14 0.16 1.16 1.14 0.16 1.16 1.14 0.16 1.16 1.16 1.16 1.16 1.16 1.16 1.16 1.16 1.16 1.16 1.16 1.16 1.16 1.16 1.16 1.16 1.16 1.16 1.1	N1439	56.210	-21.922			32	0.13	$1.131 \ 0.009 \ 4$	30.30 0.13 1	32.13 0.15	$28 \ 0.3 \ 2.1$	3.3	1.25	20.4
N1527 62.002 -17.897 1117 -3 0 0.05 1.230 0.016 2.29.00 0.01 31.28 0.22 2.5 3.2 3.4 4.0 0.05 31.30 31.30 31.36 13.36 13.36 13.45	E358-059	56.264	-35.973		-3	31	0.04	$1.081 \ 0.016 \ 2$	$29.55 \ 0.18 \ 1$	$31.60\ 0.20$	$13 \ 0.6 \ 2.3$	6.4	1.02	17.3
N1533 66.464 -65.12 74.4 -3 211 0.07 1.198 0.018 1 0.166 0.3 40 0.1 1.193 0.61 1.10 1.10 1.11 1.12 0.05 N1537 63.421 -31.646 1300 -32 211 0.05 1.168 0.016 2.984 0.161 31.83 0.19 20.0.2 0.3 31.31 1.15 N1556 64.043 -55.781 1256 -2 211 0.05 1.162 0.062 2.981 0.151 31.40 0.21 35.10 22 1.03 0.16 2.985 0.14 31.40 0.21 35.10 22 1.03 2.16 22 1.03 2.16 23.11 2.16 2.16 2.16 2.16 2.16 2.16 2.16 2.16 2.16 2.16 2.16 2.16 2.16 2.16 2.16 2.16 2.16 2.16 3.116 2.16 2.16 2.16 2.16	I2006			1252		31	0.05		$29.99\ 0.27\ 1$	$31.59\ 0.29$	$45 \ 0.7 \ 1.4$		1.45	
N1543 65.180 57.737 1065 -2 211 0.12 1.173 0.06 29.84 0.16 1.183 0.19 0.0 0.10 0.00 0.12 0.15 0.15 0.00 0.12 0.15 0.00 0.12 0.15 0.00 0.2 0.84 0.01 1.13 0.15 0.00 0.2 0.94 0.14 1.13 0.01 2.0 0.3 1.13 0.15 N1576 66.004 5.5027 1568 0.01 1.12 0.016 2 9.94 0.14 1.17 0.016 2 9.94 0.14 1.13 0.17 2.0 3.1 0.15 0.14 0.11 0.03 0.11 0.10 1.13 0.11 0.10 1.12 0.11 0.1														
N1547 66.421 31.646 1300 -3 210 0.01 1.068 0.018 2 9.84 0.161 31.83 0.14 0.04 3.0 0.17 20.5 N1553 66.4043 55.761 1266 -2 211 0.05 1.169 0.016 2.984 0.141 31.44 0.17 20.2.2 0.3 31.31 21.5 N1566 66.907 -55.027 1508 -2 211 0.04 1.171 0.062 2.927.0131 30.92 0.16 10.6 2.032 2.16 1.04 1.172 2.05 2.11 0.04 1.172 2.05 2.01 2.02 1.01 1.04 0.01 2.03 2.01 2.01 2.01 2.03 0.01 2.05 1.01 2.03 0.01 2.05 1.01 2.03 0.01 2.00 1.01 2.01 2.01 2.01 0.01 2.02 2.01 2.01 1.01 2.02 2.00 2.01														
N1549 63.938 55.592 1128 -5 211 0.05 1.169 0.010 2 99.40 1.01 1.01 2.03 2.1 1.05 N1574 65.496 -56.97 1.025 -3 211 0.07 1.162 0.06 2 99.70 1.31 3.0.2 0.2 3.3 4.1 4.0 1.01 2.08 N1254 66.007 -55.07 215.0 2.2 211 0.04 1.171<0.016 2 9.013 3.0.920.16 21 0.4.2.8 2.1 1.03 2.2 2.0 3.0.6 0.1 1.0.7 1.1.6 2.0.013 2.2 9.0.13 3.0.4 1.0.4 2.2 2.0 2.0 2.0 1.0.3 1.0.0 4.3 3.0.4 0.0.1 3.0.4 0.0.1 1.0.4 0.0.13 1.0.4 0.0.15 1.0.6 2.0 2.0 1.0.3 0.0.2 1.0.3 0.0.0.1 1.0.4 0.0.3 1.0.2 0.0.2 1.0.2 0.0.2														
N1553 66.404 55.781 1256 -2 211 0.05 1.162 0.016 2 98.0 0.14 31.4 0.12 30 1.10 0.05 N1596 66.907 -55.027 1508 -2 211 0.07 1.162 0.06 2.980 0.16 31.49 0.21 30.42 1.02 2.03 2.04 2.04 2.04 2.04 2.04 2.04 2.04 2.04 2.04 2.03 2.06 2.03 2.04 2.03 2.04 2.04 2.03 2.05 1.05 1.04 1.04 2.05 1.05 1.04 2.04 2.04 1.04 2.05 1.06 1.04 2.06 1.04 2.06 1.04 2.06 1.04 2.06 1.04 2.06 1.04 2.06 1.04 2.06 2.07 1.04 1.04 2.06 1.04 2.06 2.01 1.04 2.06 2.01 1.06 1.04 2.01 1.04 2.01														
N1574 66.549 56.5467 1025 73 211 0.07 1.171 0.016 2 93.01.91 3.0.92 10.10 2.8.2 2.7 13.14 0.021 23.2 12.1 10.1 12.2 10.1 2.2 11.0 0.1 11.11 10.10 2.2 27.1 13.15 0.1 12.2 10.0 2.2 2.2 2.1 10.1 11.0 10.1 11.0 11.1 11.0 11.0 11.0 11.0 11.1 11.0														
N1596 66.907 55.027 1508 -2 211 0.04 1.71 0.016 2 9.27 10.01 2 9.23 10.192 -26.753 213 -1 0 0.53 1.249 0.011 31.15 0.251 32.51 0.28 10.71 2.4 2.4 2.1 2.3 2.1 2.2 2.3 2.1 1.1 2.1 1.1 2.1 1.1 2.1 1.1 2.1 1.1 2.1 1.1 2.1 1.1 2.1 1.1 2.1 1.1 2.1 1.1 2.1 1.1 2.1 1.1 2.1 2.1 2.1 1.1 2.1 1.1 2.1 2.1 2.1 2.1 2.1 2.1 2.1 <t< td=""><td></td><td></td><td></td><td></td><td></td><td></td><td></td><td></td><td></td><td></td><td></td><td></td><td></td><td></td></t<>														
N2271 100.718 -23.476 2724 -3 0 0.53 12.43 0.021 13.15 0.21 13.16 0.11 10.71.4 2.6 2.03 0.03 N2235 105.669 -28.697 2408 -5 0 0.51 1.164 0.014 2 30.36 0.141 32.04 0.03 15.0.51.9 2.1 1.16 2.13 1.10 0.03 1.3 1.01 1.07.1.4 2.13 1.21 1.21 1.24 1.3 1.07.1.5 1.16 1.13 1.16 1.13 1.14 1.14 1.14 1.14 1.14 1.14 1.14 1.14 1.14 1.14 1.14 1.13 1.14 1.13 1.14 1.13 1.14 1.13 1.14 1.13 1.14 1.														
N2283 101.929 -26.753 2135 -1 0 0.52 127.013 2 981.0401 31.104.014 11.07.14 2.6 2.03 2.03 N2380 110.980 -27.529 1963 -2 0 1.32 1.110.0004 30.140.351 32.050.35 150.51.9 2.1 1.63 21.2 P200-021 113.486 -50.442 1140 -5 10 0.75 1.146.0018 12.930.0181 30.60.02 41.07.15 4.0 1.43 2.0 N2549 124.473 57.803 1159 -2 0.02 1.050.0103 30.550.42 2.00.43 28.04.16 1.1 2.2 2.2 2.2 1.0 1.3 1.0 1.4 1.4 0.05 1.2 2.2 1.0 1														
N2325 105.669 -28.697 24.08 -5 0 0.51 1.164 0.04 23.6 0.11 1.24 1.33 0.10 0.090 -75.05 1.16 0.12 1.10 0.090 3.01 0.05 1.16 0.12 1.03 0.06 0.04 1.06 0.05 1.280 0.015 1.36 0.02 1.07 0.04 1.03 0.07 0.16 1.07 0.02 1.03 0.01 1.36 0.02 1.06 0.03 0.01 1.36 0.02 1.03 0.01 0.02 1.03 0.01 0.02 1.03 0.01 0.02 1.03 0.01 0.28 0.02 1.03 0.01														
N2880 110.980 -27.529 1963 -2 0 1.32 1.110 0.009 4 0.1.35 1.35 0.5 1.35 1.46 0.1.35 1.36 0.2.5 1.37 1.46 0.1.35 1.36 0.0.55 1.290 0.15 1.36 0.0.2 1.36 0.0.27 1.30.46 0.144 1.34 0.0 1.34 0.0 1.34 0.0 1.34 0.0 1.34 0.0 1.34 0.0 1.34 0.0 1.34 0.0 1.34 0.0 1.34 0.0 1.34 0.0 1.34 0.0 1.34 0.0 1.34 0.0 1.34 0.0 1.14 0.0 1.34 0.34 3.0 1.34 0.34 3.0 1.34 3.0 1.33 3.0 1.33 1.34 3.0 1.34 0.34 1.34 0.34 3.0 3.0 3.0 1.34 3.0 3.0 1.33 3.0 3.0 3.0 3.0 3.0 3.0														
12311 124690 -25.371 2090 -5 0 0.62 1.136 0.021 30.40 0.41 31.84 0.20 19 0.43.0 2.3 2.09 20.00 N2592 126.783 25.971 2213 -5 0 0.26 1.205 0.010 3 0.55 0.42 3.26 0.68 28 0.71 4 1.5 1.22 1.98 N2634 133.171 3.417 6.067 2160 1.41 1.07015 27.68 0.55 1.29.44 0.64 4.07 1.4 1.42 0.42 1.14 0.21 3.262 0.68 4.07 1.4 1.42 0.44 0.43 1.44 0.43 0.46 0.44 1.44 0.43 1.44 0.43 1.44 0.43 1.44 0.43 1.44 0.43 1.44 0.43 1.44 0.44 1.43 1.05 0.27 1.80 0.31 1.80 0.31 1.80 0.31 1.80 0.21 1.44 0.41 1.35 0.27 1.80 1.65 1.43 1.14 </td <td>E208-021</td> <td>113.486</td> <td>-50.442</td> <td></td> <td></td> <td>0</td> <td>0.75</td> <td></td> <td>$28.90\ 0.18\ 1$</td> <td>$30.66 \ 0.20$</td> <td></td> <td>4.0</td> <td>1.43</td> <td>19.5</td>	E208-021	113.486	-50.442			0	0.75		$28.90\ 0.18\ 1$	$30.66 \ 0.20$		4.0	1.43	19.5
N2549 124.743 57.803 1159 -2 0 0.28 1.63 0.012 28.20 0.21 3.05 0.28 1.23 0.5 0.22 22.65 0.42 23.05 0.43 28.04 1.6 1.1 2.26 1.98 N2634 133.171 3.3417 640 3 0 0.14 1.147 0.010 28.95 0.341 1.81.80 68 0.01 1.041 0.010 28.95 0.341 3.140 60.62 4.07 1.4 1.5 2.22 2.09 N2689 133.63 -3.067 2126 -2 273 0.09 1.120.051 30.42 2.55 0.40 2.0 0.32 1.163 0.021 30.42 2.00 0.32 2.55 0.40 0.32 2.4 0.37 1.80 0.62 2.96 0.25 4.03 1.18 0.62 1.31.80 0.50 1.52 0.015 1.30.60 2.99 0.25 5.4 0.32 1	N2434	113.715	-69.284	1440	-5	212	1.07	$1.098 \ 0.055 \ 1$	$29.70\ 0.15\ 1$	$31.67 \ 0.29$	$27 \ 0.3 \ 2.2$	4.1	1.43	20.6
N2592 126,783 25,971 2213 -5 0 0.26 1.205 0.013 30.55 0.42 32.60 0.68 24.07.14 1.5 2.22 20.9 N2683 133.171 33.417 640 3 0 0.14 1.147 0.015 1 27.68 0.351 29.44 0.36 48.07.15 5.4 0.4 0.4 0.4 0.41 0.103 28.95 0.34 31.18 0.34 60.0 2.2 23 0.09 1.152 0.051 30.42 0.31 1.83 0.03 2.85 0.34 2.15 0.27 1.80 0.4 6.2 1.6 0.9 1.152 0.051 30.42 0.41 32.15 0.32 2.4 1.4 0.03 1.88 0.023 2.84 0.23 2.4 0.14 1.37 0.23 1.88 0.23 1.88 0.30 1.8 0.4 1.37 0.3 1.5 0.6 1.4 1.33 1.82 <t< td=""><td>I2311</td><td>124.690</td><td>-25.371</td><td>2090</td><td>-5</td><td>0</td><td>0.62</td><td>$1.136 \ 0.027 \ 1$</td><td>$30.04 \ 0.14 \ 1$</td><td>$31.84\ 0.20$</td><td>$19\ 0.4\ 3.0$</td><td>2.3</td><td>2.09</td><td>20.0</td></t<>	I2311	124.690	-25.371	2090	-5	0	0.62	$1.136 \ 0.027 \ 1$	$30.04 \ 0.14 \ 1$	$31.84\ 0.20$	$19\ 0.4\ 3.0$	2.3	2.09	20.0
N2634 132.105 73.967 2309 -5 283 0.09 1.154 0.021 30.90 67.1 32.62 0.68 24.07, 1.4 1.5 2.2 20.9 N2683 133.171 33.417 640 3 0 0.14 1.147 0.015 1 29.46 0.36 48 0.7, 1.5 5.4 0.49 19.1 N2695 133.613 -3.067 2126 -2 273 0.08 1.183 0.041 1.32,027 18.0 1.64 2.0 1.83 0.91 1.25,0.01 3.042 0.14 1.32,0.07 1.60 1.62 1.61 0.74 20.3 N2768 137.07 60.039 1483 -5 1.5 0.09 1.150 0.015 1.30.06 0.29 1.31.80 0.31 1.62 2.0 1.8 1.80 0.00 1.81.80 0.06 0.29 1.31.80 0.35 0.14 1.414 0.015 1.30.06 0.29 1.31.80 0.35 0.14 1.31.90 0.05 1.31.80 0.35 0.16 1.31.80 <	N2549	124.743	57.803	1159	-2	0	0.28	$1.163\ 0.012\ 2$	$28.82\ 0.27\ 1$	$30.51 \ 0.28$	$33 \ 0.7 \ 1.3$	3.0	1.39	18.9
N2683 133.171 33.417 640 3 0 0.14 1.147 0.015 1 27.68 0.35 1 29.44 0.36 48 0.7 1.5 5.4 0.74 20.3 N2695 133.613 -3.067 2126 -2 273 0.09 1.152 0.051 30.96<0.32														
N2681 133.388 51.315 868 0 0 0.101 1.041 0.01013 28.95 31.18 0.34 60 62.24 61.1 0.74 0.03 N2699 133.613 -3.067 2126 -5 273 0.09 1.152 0.051 29.96 0.25 54.0 20.03 29 34.1 34.4 1.32 1.375 0.42 1.44 1.32 1.042 1.044 0.271 29.98 0.201 31.75 0.42 4.04 1.33 1.04 1.37 0.03 N2778 138.102 35.028 2260 -5 216 0.09 1.150 0.0191 27.82 0.23 1.288 0.23 1.288 0.23 1.288 0.23 1.203 0.50 1.171 31.80 35 6.6 2.14 2.08 N2856 140.678 -2.316 2.281 1.31 0.03 1.010 0.191 2.937 0.231 1.306 0.231 1.306														
N2695 133.613 -3.067 2126 -2 273 0.08 1.183 0.051 1 30.96 0.22 3.255 0.40 20.32.9 3.1 1.64 20.3 N2699 133.953 -3.128 2128 -5 273 0.09 1.124 0.021 3.042 0.214 32.152 0.18 0.144 0.021 3.044 0.22 2.946 0.25 54 0.32 2.946 0.25 54 0.32 2.946 0.55 1.04 1.01 0.065 1.194 0.019 2.035 1 2.037 0.03 1.05 0.11 1.148 0.019 2.035 1 2.04 1.6 2.9 1.1 1.04 1.1 1.04 0.011 2.995 0.201 31.76 0.2 2.04 1.6 2.9 1.1 1.04 1.01 1.14 1.046 0.14 31.66 0.24 1.05 2.01 1.31.70 0.22 2.04 1.6 2.9 1.1 <td></td>														
N2699 133.953 -3.128 2128 -5 273 0.09 1.152 0.051 1 30.42 0.141 32.15 0.27 18 0.4.16 2.2 1.68 19.3 N2768 137.907 60.039 1483 -5 215 0.19 1.144 0.021 12.28.00 2.9.6 0.25 4.0 1.7 2.0.3 N2778 138.002 35.028 2250 -5 216 0.09 1.150 0.015 1 0.0.351 2.9.6 0.25 4.0 3.3 1.18 1.89 N2787 139.829 69.203 763 -1 0 0.57 1.194 0.015 1 2.9.8 0.20 21.0.3 2.8 0.6 2.14 2.0.8 N2865 142.966 62.400 1677 -3 215 0.14 1.148 0.015 1 30.60.201 31.86 0.24 1.6 2.0 1.13 1.04 0.12 31.86 0.24 1.6 2.0 1.3 1.06 0.24 1.06 2.1 1.13 <t< td=""><td></td><td></td><td></td><td></td><td></td><td></td><td></td><td></td><td></td><td></td><td></td><td></td><td></td><td></td></t<>														
N2768 137.907 60.039 1483 -5 215 0.19 1.148 0.0271 29.98 0.201 31.75 0.24 24 0.71 3.4 0.96 21.0 N2778 138.102 35.028 220 -5 20.05 12 0.023 29.96 0.023 13.80 0.3 1.80 0.3 1.80 0.35 0.6 1.3 3.3 1.18 1.80 0.57 1.94 0.019 2 0.937 0.36 35 0.6 1.3 3.3 1.18 1.94 N2860 140.878 -23.163 2897 -5 284 0.36 1.105 0.019 2.937 0.36 0.56 1.19 1.448 0.92 1.10 1.70 2.04 1.00 2.04 1.70 2.04 1.6 2.1 1.14 1.14 0.15 1.14 0.16 1.020 1.10 1.10 0.23 1.30 0.23 1.30 1.022 1.01 1.01 1.01 1.01 1.01 1.01 1.01 1.01 1.01 1.01 1.01 <td></td>														
N2784 138.078 -24.173 1014 -2 0 0.93 1.188 0.023 1 28.40 0.23 2 29.96 0.25 54 0.3 2.2 4.4 1.37 20.33 N2778 138.120 35.028 25.026 -5 216 0.09 1.150 0.015 1 30.00 29.03 35 35 20.37 35 20.37 35 20.37 35 20.37 35 20.37 35 20.37 35 20.37 35 20.34 1.08 0.03 1.05 0.019 2 30.95 0.1 1 30.95 0.1 31.70 0.21 22.04 1.6 2.0 1.31 19.4 N2904 142.570 -30.384 2649 -3 0 0.54 1.201 0.011 30.36 0.16 0.381 0.36.012 31.70 0.21 30.71 1.88 N305 1.45.01 0.21 30.70 1.201 0.31 1.36.0.23 31.70 1.20 0.11 1.00.19 2.95.0.25 1.31 0.30.71														
N2778 138.102 35.028 2250 -5 216 0.09 1.150 0.015 1 30.06 0.291 31.80 0.30 18 0.5 2.0 1.5 2.07 1.87 N2865 140.878 -32.163 2897 -5 284 0.6 1.105 0.192 30.95 0.1 31.80 0.0 21 0.32.8 0.6 2.14 20.8 N2865 140.878 -3.334 209 0 0.54 1.201 0.041 1 30.60 0.21 31.60 0.24 37.0 2.04 1.6 2.9 1.31 1.94 N2974 145.652 58.852 1466 -2 0 0.07 1.100 0.019 1 28.96 0.23 1.30.80 0.27 30.71.3 1.0 2.03 1.31 0.83 2.297 1.373 1.0 0.39 1.073 0.021 2.343 0.221 30.43 0.52 7.0 2.4 2.7 1.71 1.8 N3031 148.809 69.067 46 2 0 <td></td>														
N2787 139.829 69.203 763 -1 0 0.57 1.194 0.019 1 27.82 0.35 1 29.37 0.36 35 0.6 1.3 3.3 1.18 18.9 N2865 140.878 -23.163 2897 -5 284 0.36 1.105 0.019 2 30.95 0.17 1 32.88 0.20 21 0.3 2.8 0.6 2.14 20.8 N2860 142.570 -30.384 2694 -3 0 0.54 1.201 0.041 1 30.36 0.14 2 31.86 0.24 19 0.3 2.2 1.7 2.07 19.3 N2974 145.652 58.852 1466 -2 0 0.07 1.110 0.019 1 29.62 0.26 1 31.71 0.28 25 0.71 1.4 2.7 1.71 1.88 N3055 148.637 -28.297 1373 -1 0 0.39 1.073 0.023 1 28.40 0.21 30.43 0.25 27 0.6 2.2 2.5 1.98 1.79 N3051 148.637 -28.297 1373 -1 0 0.39 1.070 0.017 2 31.25 0.30 31 0.5 2.0 1.0 2.6 2.2 2.73 0.30 31 0.5 2.0 1.0 2.6 2.2 2.3 0.30 31 0.														
N2865 140.878 -23.163 2897 -5 284 0.36 1.105 0.019 2 30.95 0.17 1 32.89 0.02 21 0.3 2.8 0.6 2.14 20.8 N2804 142.570 -30.384 2694 -3 0 0.54 1.201 0.041 1 30.66 0.122 13.66 0.4 1.9 0.22 1.7 2.07 1.9 N2974 145.632 -3.700 2266 -5 0 0.03 1.203 0.015 1 30.16 0.23 1 31.66 0.4 1.0 2.23 1.93 N3032 148.033 29.237 1842 -2 0 0.07 1.10 0.019 2.85 0.221 30.43 0.25 0.7 1.71 1.88 N3056 148.637 -28.297 1373 -1 0 0.39 1.073 0.021 2.37 0.30 31 0.5 0.16 2.32 1.21 N30.43 0.25 0.7 0.26 72 0.02 4 9.9 </td <td></td>														
N2880 142.396 62.490 1677 -3 215 0.14 1.148 0.015 1 29.95 0.20 1 31.70 0.21 22 0.4 1.6 2.9 1.31 19.4 N2904 142.570 -30.384 2694 -3 0 0.54 1.201 0.041 1 30.36 0.14 2 31.86 0.24 19 0.3 2.2 1.7 2.07 19.3 N2974 145.639 -3.700 2266 -5 0 0.07 1.100 0.019 1 28.95 0.25 1 30.87 0.27 30.7 1.3 1.0 2.23 19.3 N3032 148.033 29.237 1842 -2 0 0.07 1.073 0.019 1 29.62 0.26 1 31.71 0.28 25 0.7 1.4 2.7 1.71 18.8 N3031 148.637 -28.927 1373 -1 0 0.35 1.187 0.011 3 26.38 0.25 3 2.76 0.22 2.0 1.0 2.6 2.0 1.0 2.6 2.1 1.0 2.0 2.0 2.0 2.0 2.0 2.0 2.0 2.0 2.0 2.0 2.0 2.0 2.0 2.0 2.0 2.0 2.0 2.0														
N2904 142.570 -30.384 2694 -3 0 0.54 1.201 0.041 1 30.36 0.14 2 31.86 0.24 19 0.3 2.2 1.7 2.07 19.3 N2974 145.639 -3.700 2266 -5 0 0.23 1.203 0.015 1 30.16 0.23 1 31.66 0.24 37.0 6 2.4 0.6 2.15 21.0 N2950 145.652 58.852 1466 -2 0 0.07 1.107 0.019 1 28.95 0.25 1 30.87 0.27 33 0.7 1.3 1.0 2.23 19.3 N3052 148.637 -28.297 1373 -1 0 0.39 1.073 0.023 1 28.34 0.22 1 30.43 0.25 27 0.6 2.2 2.5 1.98 17.9 N3078 149.602 -26.926 2837 -5 219 0.31 1.209 0.017 2 31.25 0.29 2 32.73 0.30 31 0.5 2.0 10 2.6.27 1.3 1.0 2.6.2 2.1 30.3 2.6 1.6 2.23 2.1.2 N3073 150.216 55.620 1317 -3 0 0.4 1.007 0.019 1 30.26 0.92 1 32.64 0.93 17 0.7 1														
$ \begin{array}{cccccccccccccccccccccccccccccccccccc$														
N3032 148.033 29.237 1842 -2 0 0.07 1.073 0.019 1 29.62 0.26 1 31.71 0.28 25 0.7 1.4 2.7 1.71 18.8 N3056 148.637 -28.297 1373 -1 0 0.39 1.073 0.023 1 28.34 0.22 1 30.43 0.25 27 0.6 2.2 2.5 1.98 17.9 N3078 149.602 -26.926 2837 -5 219 0.31 1.209 0.172 31.25 0.221 23 0.3 2.6 1.6 2.23 2.12 N3073 150.216 55.620 1317 -3 0 0.44 1.007 0.011 30.66 0.92 1 32.64 0.03 17 0.7 1.5 1.83 N3077 150.838 68.734 95 0 0 0.29 1.044 0.052 2.581 0.101 2.803 0.31 46 0.42 9.9 0.9 1.71 N3136 151.51.71<					-5	0	0.23					0.6	2.15	21.0
N3056 148.637 -28.297 1373 -1 0 0.39 1.073 0.023 1 28.34 0.22 1 30.43 0.25 27 0.6 2.2 2.5 1.98 17.9 N3031 148.890 69.067 46 2 0 0.35 1.187 0.011 2 36.38 0.25 3 27.96 0.26 72 0.0 2.4 9.9 0.04 20.8 N3078 149.602 -66.926 2837 -5 219 0.31 1.209 0.17 31.25 0.292 32.73 0.30 31 0.5 0.1 2.64 0.93 17 0.7 1.5 1.64 0.092 1 32.64 0.93 17 0.7 1.5 1.83 N3077 150.838 68.734 95 0 0 0.29 1.044 0.015 2 5.81 0.10 1 2.64 0.33 2 4.0 1.5 1.83 1.55 1.5 1.5 1.5 1.5 1.5 1.5 1.5 1.5	N2950	145.652	58.852	1466	-2	0	0.07	$1.110\ 0.019\ 1$	$28.95 \ 0.25 \ 1$	$30.87 \ 0.27$	$33 \ 0.7 \ 1.3$	1.0	2.23	19.3
N3031 148.890 69.067 46 2 0 0.35 1.187 0.011 3 26.38 0.25 3 27.96 0.26 72 0.0 2.4 9.9 0.04 20.8 N3078 149.602 -26.926 2837 -5 219 0.31 1.209 0.017 2 31.25 0.29 2 32.73 0.30 31 0.5 2.0 1.6 2.23 21.2 N3073 150.216 55.620 1317 -3 0 0.04 1.007 0.019 1 30.66 0.921 32.64 0.93 17 0.7 1.3 1.9 1.51 18.3 N3071 150.838 68.734 95 0 0 0.29 1.044 0.052 25.81 0.011 28.03 0.31 46 0.42.9 9.9 0.09 17.1 N3136 151.451 -67.378 1823 -5 44 1.03 1.095 0.32 29.96 0.11 31.46 0.19 17 0.4 3.4 1.52 19.6	N3032	148.033	29.237	1842	-2	0	0.07	$1.073 \ 0.019 \ 1$	$29.62 \ 0.26 \ 1$	$31.71\ 0.28$	$25 \ 0.7 \ 1.4$	2.7	1.71	18.8
$ \begin{array}{cccccccccccccccccccccccccccccccccccc$	N3056	148.637	-28.297	1373	-1	0	0.39	$1.073 \ 0.023 \ 1$	$28.34\ 0.22\ 1$	$30.43 \ 0.25$	$27 \ 0.6 \ 2.2$	2.5	1.98	17.9
N3087 149.787 -34.225 2976 -4 218 0.45 1.164 0.019 2 31.04 0.18 1 32.72 0.21 23 0.3 2.6 1.6 2.23 21.2 N3073 150.216 55.620 1317 -3 0 0.04 1.007 0.019 1 30.26 0.92 1 32.64 0.93 17 0.7 1.3 1.9 1.51 18.3 N3077 150.838 68.734 95 0 0.29 1.044 0.015 2 25.81 0.10 1 28.03 0.13 46 0.4 2.9 9.9 0.09 17.1 N3115 151.309 -7.719 1054 -3 0 0.20 1.183 0.016 28.34 0.064 29.93 0.9 54 0.3 2.1.2 N3136 N3136 151.451 -67.378 1823 -5 44 0.81 1.164 0.033 2 29.96 0.11 31.64 0.19 17 0.41.4 3.1 1.52 1.96 <td>N3031</td> <td>148.890</td> <td>69.067</td> <td></td> <td></td> <td></td> <td></td> <td>$1.187 \ 0.011 \ 3$</td> <td>$26.38 \ 0.25 \ 3$</td> <td>$27.96 \ 0.26$</td> <td></td> <td>9.9</td> <td></td> <td></td>	N3031	148.890	69.067					$1.187 \ 0.011 \ 3$	$26.38 \ 0.25 \ 3$	$27.96 \ 0.26$		9.9		
$ \begin{array}{cccccccccccccccccccccccccccccccccccc$														
N3077150.83868.73495000.291.0440.015225.810.10128.030.13460.42.99.90.0917.1N3115151.309-7.7191054-300.201.1830.01628.340.06429.930.09540.3.3.24.40.9520.8N3136151.451-67.3781823-5441.031.0950.033229.960.1131.950.22320.51.93.51.3921.2N3136152.555-67.0051949-4440.811.1640.033229.960.11231.640.19170.43.43.11.5219.6N3156153.1713.1311651-22520.151.0110.011529.380.13131.750.14170.41.41.85N326155.86419.8991601-5450.101.1780.015130.250.23131.860.24230.51.92.71.3320.5N3250156.635-39.9433189-5460.441.2260.019331.750.1431.600.20250.41.71.21.792.00N3257157.196-35.6583344-3460.331.1290.041131.160.221<														
N3115 151.309 -7.719 1054 -3 0 0.20 1.183 0.010 6 28.34 0.06 4 29.93 0.09 54 0.3 3.2 4.4 0.95 20.8 N3136 151.451 -67.378 1823 -5 44 1.03 1.095 0.033 2 29.96 0.15 1 31.95 0.22 32 0.5 1.9 3.5 1.39 21.2 N3136B 152.555 -67.005 1949 -4 44 0.81 1.164 0.033 2 29.96 0.11 2 31.64 0.19 17 0.4 3.4 3.1 1.52 19.6 N3156 153.171 3.131 1651 -2 252 0.15 1.011 0.011 5 29.38 0.17 1 32.66 0.18 23 0.2 3.0 3.8 0.85 21.5 N3226 156.635 -39.943 3189 -5 46 0.44 1.226 0.019 31.75 0.14 31.60 0.22 2.5														
N3136 151.451 -67.378 1823 -5 44 1.03 1.095 0.033 2 29.96 0.15 1 31.95 0.22 32 0.5 1.39 21.2 N3136B 152.555 -67.005 1949 -4 44 0.81 1.164 0.033 2 29.96 0.11 2 31.64 0.19 17 0.4 3.4 3.1 1.52 19.6 N3156 153.171 3.131 1651 -2 252 0.15 1.011 0.011 5 29.38 0.131 31.75 0.14 17 0.4 1.3 1.52 19.6 N3193 154.604 21.895 1696 -5 45 0.10 1.178 0.015 1 30.25 0.23 1 31.86 0.24 23 0.5 1.33 20.5 N3226 156.635 -39.943 3189 -5 46 0.44 1.226 0.019 31.75 0.14 2 31.5 1.7 2.7 1.33 20.5 N3257 157.19														
$ \begin{array}{cccccccccccccccccccccccccccccccccccc$														
N3156 153.171 3.131 1651 -2 252 0.15 1.011 0.011 5 29.38 0.13 1 31.75 0.14 17 0.4 1.7 3.0 1.34 18.5 N3193 154.604 21.895 1696 -5 45 0.11 1.174 0.009 4 31.03 0.17 1 32.66 0.18 23 0.2 3.0 3.8 0.85 21.5 N3226 155.864 19.899 1601 -5 45 0.10 1.178 0.015 1 30.25 0.23 1 31.86 0.24 23 0.5 1.9 2.7 1.33 20.5 N3250 156.635 -39.943 3189 -5 46 0.44 1.226 0.019 3 31.75 0.14 2 33.15 0.17 27 0.3 2.2 1.6 2.14 22.1 N3245 156.826 28.508 1657 -2 0 0.11 1.139 0.023 1 29.81 0.16 1 31.60 0.20 25 0.4 1.7 1.2 1.79 20.0 N3257 157.196 -35.658 3344 -3 46 0.36 1.209 0.034 1 31.16 0.22 1 32.53 0.27 26 0.3 2.3 1.7 2.32 21.2 N3268 157.503														
N3193 154.604 21.895 1696 -5 45 0.11 1.174 0.009 4 31.03 0.17 32.66 0.18 23 0.2 3.8 0.85 21.5 N3226 155.864 19.899 1601 -5 45 0.10 1.178 0.015 1 30.25 0.23 1 31.86 0.24 23 0.5 1.9 2.7 1.33 20.5 N3250 156.635 -39.943 3189 -5 46 0.44 1.226 0.019 3 31.75 0.14 2 33.15 0.17 27 0.3 2.2 1.6 2.14 22.1 N3245 156.826 28.508 1657 -2 0 0.11 1.139 0.023 1 29.81 0.16 1 31.60 0.20 25 0.4 1.7 1.2 1.79 20.0 N3257 157.196 -35.658 3344 -3 46 0.36 1.209 0.034 31.16 0.268 0.26 15 0.5 2.0 1.2														
N3226 155.864 19.899 1601 -5 45 0.10 1.178 0.015 1 30.25 0.23 1 31.86 0.24 23 0.5 1.9 2.7 1.33 20.5 N3250 156.635 -39.943 3189 -5 46 0.44 1.226 0.019 3 31.75 0.14 2 31.5 0.17 27 0.3 2.2 1.6 2.14 22.1 N3245 156.826 28.508 1657 -2 0 0.11 1.139 0.023 1 29.81 0.16 1 31.60 0.20 25 0.4 1.7 1.2 1.79 20.0 N3257 157.196 -35.658 3344 -3 46 0.33 1.192 0.041 31.13 0.18 32.68 0.26 15 0.5 0.0 1.2 2.61 19.8 N3258 157.226 -35.606 3129 -5 46 0.45 1.189 0.023 2 31.14 0.25 9 0.5 1.9 1.7														
N3250 156.635 -39.943 3189 -5 46 0.44 1.226 0.019 3 31.75 0.14 2 33.15 0.17 27 0.3 2.2 1.6 2.14 22.1 N3245 156.826 28.508 1657 -2 0 0.11 1.139 0.023 1 29.81 0.16 1 31.60 0.20 25 0.4 1.7 1.2 1.79 20.0 N3257 157.196 -35.658 3344 -3 46 0.33 1.192 0.041 1 31.13 0.18 1 32.68 0.26 15 0.5 2.0 1.2 2.61 19.8 N3258 157.226 -35.606 3129 -5 46 0.36 1.209 0.034 1 31.06 0.21 32.53 0.27 26 0.3 3.1.7 2.32 21.2 N3268 157.503 -35.325 3084 -5 46 0.45 1.189 0.023 2 31.14 0.25 9 0.5 1.9 1.7														
N3245 156.826 28.508 1657 -2 0 0.11 1.139 0.023 1 29.81 0.16 1 31.60 0.20 25 0.4 1.7 1.2 1.79 20.0 N3257 157.196 -35.658 3344 -3 46 0.33 1.192 0.041 1 31.13 0.18 1 32.68 0.26 15 0.5 2.0 1.2 2.61 19.8 N3258 157.226 -35.606 3129 -5 46 0.36 1.209 0.034 1 31.06 0.22 1 32.53 0.27 26 0.3 3.1 2.9 1.2 2.1 2.2 2.12 N3268 157.503 -35.325 3084 -5 46 0.45 1.189 0.023 2 31.14 0.22 1 32.71 0.25 9 0.5 1.9 1.7 1.85 21.6 N3318 159.315 -41.628 3071 3 0 0.34 1.073 0.101 30.08 0.22 132 <t< td=""><td></td><td></td><td></td><td></td><td></td><td></td><td></td><td></td><td></td><td></td><td></td><td></td><td></td><td></td></t<>														
N3257 157.196 -35.658 3344 -3 46 0.33 1.192 0.041 1 31.13 0.18 1 32.68 0.26 15 0.5 2.0 1.2 2.61 19.8 N3258 157.226 -35.606 3129 -5 46 0.36 1.209 0.034 1 31.06 0.22 1 32.53 0.27 26 0.3 2.3 1.7 2.32 21.2 N3268 157.503 -35.325 3084 -5 46 0.45 1.189 0.023 2 31.14 0.22 32.71 0.25 9 0.5 1.9 1.7 1.85 21.6 N3318 159.315 -41.628 3071 3 0 0.34 1.073 0.101 30.61 0.19 32.70 0.49 18 0.3 3.1 2.06 20.1 N3368 161.688 11.821 1252 2 57 0.11 1.145 0.015 1 30.08 0.22 132 0.7 1.3 1.7 1.63 20.2														
N3258 157.226 -35.606 3129 -5 46 0.36 1.209 0.034 1 31.06 0.22 1 32.53 0.27 26 0.3 2.3 1.7 2.32 21.2 N3268 157.503 -35.325 3084 -5 46 0.45 1.189 0.023 2 31.14 0.22 32.71 0.25 9 0.5 1.9 1.7 1.85 21.6 N3318 159.315 -41.628 3071 3 0 0.34 1.073 0.101 30.61 0.19 32.70 0.49 18 0.3 2.3 1.1 2.06 20.1 N3368 161.688 11.821 1252 2 57 0.11 1.145 0.015 1 30.68 0.22 132 0.7 1.3 1.7 1.63 20.2 N3377 161.924 13.983 1038 -5 57 0.15 1.114 0.009 2 30.25 0.09 42 0.2 3.7 4.8 0.89 19.5 1.59 20.3														
N3268 157.503 -35.325 3084 -5 46 0.45 1.189 0.023 2 31.14 0.221 32.71 0.25 9 0.5 1.9 1.7 1.85 21.6 N3318 159.315 -41.628 3071 3 0 0.34 1.073 0.101 1 30.61 0.191 32.70 0.49 18 0.3 2.3 1.1 2.06 20.1 N3368 161.688 11.821 1252 2 57 0.11 1.145 0.015 1 28.32 0.20 1 30.08 0.22 132 0.7 1.3 1.7 1.63 20.2 N3377 161.924 13.983 1038 -5 57 0.15 1.114 0.009 4 28.35 0.06 3 0.22 0.7 1.4 0.89 19.5 N3379 161.958 12.582 1274 -5 57 0.10 1.193 0.015 1 28.57 0.07 30.12 0.11 57 0.2 3.1 2.4 1.59														
N3318 159.315 -41.628 3071 3 0 0.34 1.073 0.101 1 30.61 0.191 32.70 0.49 18 0.3 2.3 1.1 2.06 20.1 N3368 161.688 11.821 1252 2 57 0.11 1.145 0.015 1 28.32 0.20 1 30.08 0.22 132 0.7 1.3 1.7 1.63 20.2 N3377 161.924 13.983 1038 -5 57 0.15 1.114 0.009 4 28.35 0.06 3 30.25 0.09 42 0.2 3.7 4.8 0.89 19.5 N3379 161.958 12.582 1274 -5 57 0.10 1.193 0.015 1 28.57 0.07 30.12 0.11 57 0.2 3.1 2.4 1.59 20.3														
N3377 161.924 13.983 1038 -5 57 0.15 1.114 0.009 4 28.35 0.06 3 30.25 0.09 42 0.2 3.7 4.8 0.89 19.5 N3379 161.958 12.582 1274 -5 57 0.10 1.193 0.015 1 28.57 0.07 30.12 0.11 57 0.2 3.1 2.4 1.59 20.3		159.315			3	0	0.34		$30.61 \ 0.19 \ 1$			1.1	2.06	20.1
$N3379 \qquad 161.958 12.582 \qquad 1274 -5 \qquad 57 0.10 1.193 \ 0.015 \ 1 28.57 \ 0.07 \ 2 30.12 \ 0.11 57 \ 0.2 \ 3.1 2.4 1.59 20.3 2.4 1.59 20.3 2.4 1.59 20.3 2.4 1.59 20.3 2.4 1.59 2.5 $	N3368	161.688	11.821	1252	2	57	0.11	$1.145 \ 0.015 \ 1$	$28.32\ 0.20\ 1$	30.08 0.22	$132 \ 0.7 \ 1.3$	1.7	1.63	20.2
			13.983	1038	-5	57	0.15			30.25 0.09			0.89	19.5
N3384 162.072 12.630 1080 -3 57 0.11 1.151 0.018 1 28.59 0.10 1 30.32 0.14 63 0.3 2.4 3.9 1.24 20.1														
	N3384	162.072	12.630	1080	-3	57	0.11	$1.151 \ 0.018 \ 1$	$28.59\ 0.10\ 1$	$30.32 \ 0.14$	$63 \ 0.3 \ 2.4$	3.9	1.24	20.1

TABLE 1—Continued

N3414 162.818 27.976 174 1.2 1.06 200 1.30.27 32.01 32.01 33.02 1.41 1.2 1.66 206 N3459 165.076 13.902 1045 1 0 0.014 0.080 12 23.18 0.102 23.044 0.15 1.20 1.33.02 20.03.21 1.7 2.07 2.37 1.7 2.07 2.37 1.7 2.07 2.37 1.01	Galaxy	RA	Dec	v_{CMB}	Т	Grp	A_B	(V-I)	\overline{m}_I	(m-M)	$\langle r \rangle$	Q	PD	\overline{N}_{I}
Nats 163.703 17.622 1407 0 0 0.14 1.080 0.015 12.08 0.15 49.04 1.4 9.06 18.3 N3555 165.30 -26.756 1.845 5 1.54 0.01 1.01 0.01 3.01 3.01 1.01 1.15 1.01 2.11 2.11 2.11 2.11 2.11 2.11 2.11 2.11 1.11	N3412					57	0.12	1.111 0.015 1	28.35 0.11 1	$30.27 \ 0.14$	40 0.6 2.2		1.40	18.7
Na489 165.076 1.3902 1041 0.07 1.041 0.021 2.8.18 0.01 2.0.401 2.0.2 2.0.32 1.1.7 2.6.7 2.3.0 0.021 2.0.33 0.0.2 2.0.32 1.1.7 2.6.7 2.3.0 1.1.7 2.6.7 2.3.0 1.1.51 0.1.6 3.1.54 0.1.8 2.0.0 2.1.54 0.0.0 1.1.11	N3414	162.818	27.976		-2	0	0.10	$1.149\ 0.019\ 1$	$30.27 \ 0.32 \ 1$	$32.01 \ 0.33$			1.66	20.6
N3557 167.400 -37.538 3337 -5 154 0.43 1.183 0.016 1 1.20 1 2 2 4 0.00 1 1.100 0.16 1.151 0.15 0.01 1 2.93 0.16 1.151 0.15 0.01 1 2.93 0.16 1.151 0.15 0.01 1 1.158 0.29 7.0 1.158 0.29 7.0 1.158 0.29 7.0 1.158 0.29 7.0 1.158 0.16 1.158 0.01 1.158 0.01 1.158 0.01 1.158 0.01 1.158 0.01 1.158 0.01 1.158 0.01 1.158 0.01 1.158 0.01 1.158 0.01 1.158 0.01 1.158 0.01 1.158 0.02 1.01 1.01 1.01 1.01 1.158 1.158 0.16 1.151 0.01 1.01 1.01 1.01 1.01 1.01 1.01 1.01 1.01 <th< td=""><td>N3457</td><td></td><td></td><td></td><td>0</td><td>0</td><td>0.14</td><td>$1.098 \ 0.015 \ 1$</td><td>$29.60\ 0.13\ 2$</td><td>$31.58\ 0.15$</td><td>$17 \ 0.5 \ 2.1$</td><td>3.4</td><td>1.32</td><td></td></th<>	N3457				0	0	0.14	$1.098 \ 0.015 \ 1$	$29.60\ 0.13\ 2$	$31.58\ 0.15$	$17 \ 0.5 \ 2.1$	3.4	1.32	
N3585 166.320 -26.756 184.6 -5 285 1.10 0.016 2 9.81.0.61 3.154.0.18 27.0.4.6 4.4 1.11 1.111 1.11	N3489													
Na599 168.864 18.113 1102 -2 48 0.09 1.112 0.012 2 9.63.01 1.15.8 0.29 8.0.71 6.1.1 1.111 1.111														
N3605 169.195 18.018 1029 -5 48 0.09 1.18 0.024 2 97.027 1 18.192 8.07 1.11 18.11 N3600 166.945 18.149 1530 -5 48 0.09 1.156 0.000 1.16 0.022 27 38 0.02 20.5 N3610 160.605 5.877 1922 -5 281 0.04 1.108<0.015														
N3607 169.225 18.053 129.2 48 0.09 1.152 0.000 1.150 0.000 1.130 0.14 20.2 27 38 1.40 21.4 N3610 160.608 58.787 1922 -5 281 0.04 1.108 0.015 1 30.69 0.21 1.318 0.14 20 2.1 1.40 2.22 21.0 1.410 0.031 1 2.12 23.2 20.40 27 1.4 1.6 2.03 2.22 21.0 3.23 1.41 0.03 2.32.3 0.14 1.03 2.23 2.04 27 1.4 1.6 2.03 1.140 0.000 1.23 3.03 2.1 2.1 1.03 2.0 2.0 1.140 1.000 3.03 0.21 1.33 2.0 2.0 1.18 0.03 1.22 0.02 1.000 1.22 0.012 1.31 0.012 1.31 0.012 1.31 0.012 1.31 0.012 <														
N3608 169.245 18.149 153 -5 48 0.09 1.156 0.009 2.97 32.01 13.65 0.22 1.38 0.92 2.05 N3610 160.651 58.001 22.16 -5 281 0.04 1.08 0.015 1 2.97 3.21 0.13 1.51 0.24 2.0 1.4 1.0 0.015 1 3.03 0.23 1.1 1.6 0.03 2.22 1.0 1.0 0.015 1 3.1.51 0.24 5 0.0 1.1 1.10 0.005 3.0.3 0.21 1 2.26 0.7 1.4 1.6 0.03 2.22 1.0 1.1 0.01 3.0.3 0.24 1.2 0.01 1.2 0.005 1.0.2 0.006 1.2 0.006 2.20 0.1 1.1 0.01 3.0.3 0.24 2.0 1.3 1.3 1.3 0.02 2.27 1.7 1.7 1.2 1.2 0.013 <td< td=""><td></td><td></td><td></td><td></td><td></td><td></td><td></td><td></td><td></td><td></td><td></td><td></td><td></td><td></td></td<>														
N3610 160.608 58.787 1922 -5 281 0.04 1.108.0015 1 29.70.201 31.850.201 32.32.04 27.01.4 60.7 22.2 1.0 N3626 170.015 18.358 1815 -1 48 0.09 1.009.015 1 30.60.21 31.61.024 52.0.7.1.4 1.6 2.03 12 1 32.10.024 50.2.1.3 1.11.0 1.01.2 30.30.0241 32.10.024 50.2.2.3 3.1 1.49 1.23 N3641 170.286 3.165 1874 -5 52 0.31 1.140.015 30.30.0241 32.20.028 20.2.2 2.7 1.51 1.21 1.00 1.30.50.013 1.31.0.012 31.140.04 20.2.22 2.7 1.51 1.31.0 1.31.140.04 20.2.2 2.7 1.51 1.31.0 1.31.0 1.31.0 1.31.0 1.31.0 1.31.0 1.31.0 1.31.0 1.31.0 1.31.0 1.31.0 1.31.0 1.31.0 1.31.0 1.31.0 1.31.0														
N3613 169.651 58.001 2216 -5 281 0.05 1.75 0.015 18.369 170.278 3.236 164 0.09 0.09 0.015 18.358 170.278 3.236 167 -5 50 0.19 1.140 0.009 130.37 0.121 321.6 0.13 25 0.3 3.3 1.48 1.43 1.23 0.30 0.211 321.6 0.13 25 0.3 2.3 1.1 1.49 21.3 N3641 177.345 -2.616 1874 -5 150 0.01 1.124 0.015 30.30 1.31 82.02.8 2.0 7.1 1.51 2.0 1.21 31.05 1.30 2.0 2.0 2.0 2.0 2.0 2.0 1.0 2.0 2.0 2.0 2.0 1.0 2.0 1.0 2.0 2.0 1.0 2.0 2.0 1.0 2.0 2.0 1.0 2.0 2.0 1.0 2.0 2.0 1.0														
N3626 ITO.015 18.358 1815 -1 48 0.09 1.009 0.015 12 13 0.21 13 0.21 1.21 0														
N3640 ITO.278 3.236 ITO 1 1 0 0 1 1 0 1 2 0 1 <th1< th=""> <th1< th=""> 1</th1<></th1<>														
N3641 170 286 3.195 2130 -5 50 0.18 1.131 0.012 3 0.30 0.21 0.32 0.6 1.5 1.50 0.6 1.51 0.016 1.24 0.015 1 0.30 0.101 3.22.6 0.28 26 0.32 2.7 1.51 0.104 N3928 177.759 -28.806 1933 -5 52 0.30 1.194 0.055 1 0.021 0.121 0.130 2.2 2.7 1.51 1.01 N3928 177.759 -28.806 1933 -5 50 0.01 1.125 0.013 2.28.58 0.163 1.31.4 0.40 1.02 2.2 1.63 1.03 1.03 0.014 2.8.30 0.11 1.06 0.2 2.5 1.63 1.31 0.10 0.11 2.20 1.13 0.01 2.8.30 0.11 0.16 1.31 0.12 1.13 0.11 2.20 1.13 0.11 2.20														
N3818 175 489 -6.156 1874 -5 153 0.16 1.124 0.051 3 0.904 32.80 0.61 32.60 0.28 26 0.32 2 7 1.50 1.50 1.09 0.051 3 1.56 0.051 1.056 0.051 3 1.26 0.28 2.6 0.2 2.7 1.51 21.0 N3928 177.759 28.806 1933 5 55 0.03 1.096 0.151 29.16 0.631 3.11.4 0.44 20.06 2.2 2.1 1.51 0.103 N3908 179.460 55.468 1202 2 155 0.07 1.151 0.0101 28.80 0.307 3.06 0.28 2.0 1.13 0.63 1.13 0.63 1.13 0.63 1.13 0.63 1.13 0.63 1.13 0.63 1.13 0.60 2.8 0.11 0.20 1.15 0.16 1.15 0.13 2.20 </td <td></td>														
N3928 177.759 -28.806 1953 -52 0.36 1.194 0.051 29.16 0.631 31.80 0.28 20.2 2.8 1.7 1.7 946 48.681 1187 3 155 0.09 1.026 0.015 2.9.16 0.631 31.41 0.64 20.6 2.2 2.5 1.47 17.9 N3941 178.251 0.136 1506 -2 0 0.99 0.978 0.0101 2.8.58 0.28 10.70.51 2.04 2.8 1.03 1.03 0.7 1.010 2.8.30 3.027 1 3.05 0.28 1.07 1.4 0.28 1.07 1.4 7.0 8.0 1.3 1.0.3 1.0.2 2.2 1.4 1.89 1.5 1.4 1.8 1.8 1.5 1.6 1.01 0.015 1.28 0.021 3.0.3 3.0.21 1.4 1.2 2.6 1.3 1.1 1.1 1.1 1.1 1.1 1.1 1	N3818													
N3928 177.946 48.681 1187 3 155 0.09 1.096 0.015 1 28.58 0.16 1 30.43 0.18 48 0.1 1.9 1.3 1.63 19.3 N3941 178.250 36.987 1215 -2 0 0.09 9.78 0.010 4 28.80 0.30 1 31.31 0.06 0.28 11 0.5 2.0 4.2 2.33 16.8 N3990 179.460 55.454 1202 -2 155 0.07 1.140 0.011 3 29.20 0.18 1 30.67 0.28 26 0.7 1.3 4.7 0.86 19.3 N4026 179.857 50.962 1077 -2 155 0.99 1.174 0.013 29.01 0.21 31.62 0.28 20.7 1.4 1.2 2.6 19.3 N4105 18.167 -47.62 222 2 -5 49 0.62 1.171 0.017 20.47 0.14 31.29 0.25 50.20 1.28 4.1.89 21.5 N4113 18.2.378 43.681 1070 -1 155 0.06 1.164 0.012 20.47 0.21 31.48 0.4 30.3	N3904	177.305	-29.276	2095	-5	52	0.31	$1.156 \ 0.055 \ 1$	$30.55 \ 0.13 \ 1$	$32.26\ 0.28$	$26 \ 0.3 \ 2.2$	2.7	1.51	21.0
N3941 178.230 36.987 1215 -2 0 0.09 1.125 0.010 2 28.80 0.010 1 30.43 0.18 48 0.1 1.9 1.3 1.63 19.3 1.63 19.3 1.63 19.3 1.63 19.3 1.63 19.3 1.61 1.62 0.60 1.62 0.20 0.13 1.60 0.26 1.67 1.47 0.66 1.60 0.015 1.28 0.21 1.30 0.21 3.16.20 3.20 0.11 1.61 0.21 3.00 3.40 0.1 3.40 0.1 3.40 0.1 1.50 0.60 1.61 0.015 1.20 0.21 3.06 0.23 3.06 0.1 1.50 0.1 1.51 0.11 1.51 0.11 1.51 0.11 1.51	N3923	177.759	-28.806	1953	-5	52	0.36	$1.194 \ 0.055 \ 1$	$30.26\ 0.12\ 1$	$31.80\ 0.28$	$42 \ 0.2 \ 2.8$	2.7	1.50	21.9
10745 178.551 0.136 1506 -2 0 0.99 0.978 0.014 28.80 30.021 31.31 0.30 17 0.61 2.2 155 0.07 1.151 0.019 1 30.06 0.28 11 0.5 2.0 12 155 0.07 1.194 0.015 1 30.06 0.28 10.75 0.9 2.0 18 30.75 0.9 2.0 1.8 30.75 0.9 2.0 1.8 30.75 0.9 2.0 1.131 0.30 2.0 2.0 0.18 30.75 0.9 2.0 1.131 0.031 2.9 0.20 1.311 0.307 0.03 2.0 1.131 0.031 2.0 2.0 2.13 30.0 1.14 30.16 1.189 1.15 0.06 1.164 0.013 2.90 0.21 30.3 1.016 1.290 0.21 7.2 30 1.015 1.904 0.017 1.30.100 1.24 4.0 1.8 1.04 1.015 1.904 0.01 1.14 1.0101 2.0 2.0 <t< td=""><td>N3928</td><td>177.946</td><td>48.681</td><td>1187</td><td>3</td><td>155</td><td>0.09</td><td>$1.096 \ 0.015 \ 1$</td><td>$29.16\ 0.63\ 1$</td><td>$31.14\ 0.64$</td><td>$20 \ 0.6 \ 2.2$</td><td>2.5</td><td>1.47</td><td>17.9</td></t<>	N3928	177.946	48.681	1187	3	155	0.09	$1.096 \ 0.015 \ 1$	$29.16\ 0.63\ 1$	$31.14\ 0.64$	$20 \ 0.6 \ 2.2$	2.5	1.47	17.9
N3990 179.401 55.459 879 -3 155 0.07 1.151 0.019 1 28.33 0.27 1 30.06 0.28 11 0.5 0.4 2 0.98 16.8 N3998 179.486 55.454 1202 -2 155 0.09 1.174 0.011 29.00 0.26 13.067 0.28 26.07 1.4 1.2 2.66 19.3 N4030 180.145 -17.842 1886 -5 5 0.02 1.113 0.021 29.71 0.21 3.24 0.18 2.2 0.7 1.4 1.2 2.66 1.3 3.0 0.21 1.8 2.1 1.4 1.8 2.4 1.89 2.5 1.0 1.14 0.012 2.0.26 1.3 3.0 0.6 1.16 0.012 2.9.4 0.17 3.1 1.6 0.1 1.8 3.0 1.3 1.0 1.1 1.0 1.1 1.0 1.0 1.0 1.0 1.0 1.0 1.0 1.0 1.0 1.0 1.0 1.0 1.0 </td <td>N3941</td> <td>178.230</td> <td>36.987</td> <td>1215</td> <td></td> <td>0</td> <td>0.09</td> <td>$1.125 \ 0.013 \ 2$</td> <td>$28.58\ 0.16\ 1$</td> <td></td> <td>$48 \ 0.1 \ 1.9$</td> <td>1.3</td> <td>1.63</td> <td>19.3</td>	N3941	178.230	36.987	1215		0	0.09	$1.125 \ 0.013 \ 2$	$28.58\ 0.16\ 1$		$48 \ 0.1 \ 1.9$	1.3	1.63	19.3
N3998 179.486 55.454 1202 -2 155 0.07 1.194 0.011 3 29.20 0.61 1 30.75 0.19 34 0.3 2.6 2.4 1.35 19.7 N4026 179.857 50.962 1077 -2 155 0.09 1.174 0.015 1 29.01 0.21 30.87 0.28 26 0.7 1.3 4.7 0.86 19.6 N4105 181.670 -29.762 2222 -5 49 0.26 1.171 0.017 2 30.47 0.14 1 32.12 0.17 34 0.6 1.3 39 120 19.1 N4125 182.030 65.173 1445 -5 54 0.08 1.174 0.011 2 20.02 0.24 1 31.89 0.25 50.2 1.7 2.3 1.86 2.9 1.01 1.89 0.5 1.8 1.91 1.18 1.91 1.18 1.118 1.1														
N4026 179.857 50.962 1077 -2 155 0.09 1.174 0.015 1 29.04 0.26 1 30.67 0.23 22 0.7 1.3 4.7 0.86 19.6 N4103 181.670 -29.762 222 -5 49 0.26 1.171 0.017 2 30.47 0.14 13.62 0.23 34 0.61.3 39 1.20 19.1 N4111 181.670 -29.672 222 -5 49 0.26 11.74 0.112 30.47 0.24 1.3.89 0.25 52 0.21 7.2 31.66 1.99 N4138 182.378 43.688 107 -2 155 0.05 1.181 0.151 29.02 0.221 30.69 0.24 33 0.71.3 6.3 0.30 1.38 1.94 N4143 182.402 42.536 1207 -2 155 0.05 1.181 0.171 1.86 0.221 30.0121 30.0121 30.0121 30.0121 30.0121 30.0111 30.0111 30.0														
N4033 180.145 -17.842 1886 -5 53 0.20 1.113 0.023 1 13.62 0.21 31.62 0.23 20.71.4 1.2 2.56 19.3 N4105 181.670 -29.762 2222 -5 49 0.26 1.171 0.017 30.80 0.23 34 0.61 3.9 1.20 19.1 N4112 182.030 65.173 1455 -5 54 0.08 1.174 0.011 2 0.020 1 31.89 0.25 52 0.10 1.89 N4133 182.402 42.536 1207 -2 155 0.05 1.181 0.015 1 30.00 30.7 3 0.6 1.01 18.9 N4143 182.402 42.536 1207 -2 155 0.05 1.117 0.017 1 30.60 21 30.90 18 30.7 1.6 30.1 1.30 0.018 30.90 18 30.3 2.2 1.9 2.0 1.04 1.024 23.40 1.61 1.020														
N4105 181.670 -29.762 222 -5 49 0.26 1.171 0.017 2 30.47 0.14 1 32.12 0.17 34 0.2.18 2.4 1.89 21.5 N4111 181.761 43.067 1045 -5 54 0.08 1.174 0.011 2 30.26 0.241 31.89 0.25 52 0.2 7 2 3.6 2.4 8.6 2.9 0.02 0.251 30.70 0.26 37 0.6 1.2 3.0 1.01 18.9 2.5 2.02 1.06 0.24 3.0 1.08 1.83 1.04 1.83 1.04 1.83 1.04 1.17 1.010.17 2 3.06 0.21 3.06 0.21 3.06 0.12 1.00 1.18 0.011 1.17 0.166 0.02 3.06 0.12 1.00 1.117 0.012 1.29.57 0.18 1.30.90 0.18 3.0 3.0 0.12 1.14 1.012 2.93.10 1.03 0.22 1.0 1.28 2.33 1.03 <td< td=""><td></td><td></td><td></td><td></td><td></td><td></td><td></td><td></td><td></td><td></td><td></td><td></td><td></td><td></td></td<>														
N4111 181.761 43.067 1045 -1 155 0.06 1.096 0.015 1 28.90 0.22 30.88 0.23 34 0.6 1.3 3.9 1.20 19.1 N4125 182.378 43.688 1070 -1 155 0.6 1.164 0.013 2 20.20 2.55 30.70 0.66 1.23 0.01 1.89 9.3 0.0 0.5 1.181 0.015 1 29.40 0.21 30.69 0.24 33 0.7 1.3 6.3 0.81 1.83 N4203 183.772 33.198 1399 -3 0 0.05 1.195 0.015 1 29.40 0.21 30.69 0.24 33 0.7 1.6 0.8 1.26 0.7 N4251 184.741 47.34 664 4 0 0.07 1.134 0.023 1.275 0.18 31.46 0.23 30.3 2.1 2.2 1.68 0.44 1.33 0.02 40 1.8 0.62 2.4 1.65 1.12														
N4125 182.030 65.173 1455 -5 54 0.08 1.174 0.011 2 30.26 0.24 1 31.89 0.25 52 0.2 1.7 2.3 1.86 21.9 N4133 182.402 42.536 1070 -1 155 0.05 1.181 0.151 2.941 0.171 31.010 92.40 33 0.7 1.3 6.3 0.41 1.38 1.481 N4130 182.402 42.536 1309 -3 0 0.05 1.195 0.015 1.994 0.015 30.90 0.18 39<0.3.2.2														
N4138 182.378 43.688 1070 -1 155 0.06 1.164 0.013 2 29.02 0.25 1 30.70 0.26 37 0.6 1.2 30. 1.01 18.9 N41430 182.640 30.402 538 -2 55 0.05 1.181 0.0171 2 260 0.21 30.69 0.24 30 71.3 6.3 0.81 183.71 N4203 183.772 33.198 1399 -3 0 0.05 1.195 0.019 1 29.57 0.181 31.66 0.2 35 0.32 1.9 1.26 20.7 N4251 184.543 28.176 1367 -2 55 0.10 1.117 0.012 2.937 0.18 130.014 103 0.7 1.32 0.16 1.75 0.012 2.931 137 6.6 2.27 1.0 1.28 2.03 1.138 0.02 2.02 2.7 1.0 1.28 2.3 1.30.70 0.0 0.1 1.30 0.01 1.05 0.12 <t< td=""><td></td><td></td><td></td><td></td><td></td><td></td><td></td><td></td><td></td><td></td><td></td><td></td><td></td><td></td></t<>														
N4143 182.402 42.536 1207 -2 155 0.05 1.181 0.015 1 29.41 0.171 31.01 0.9 24 0.4 1.8 3.0 1.38 1.94 N4150 182.640 30.402 538 -2 55 0.05 1.071 0.0171 28.60 0.221 30.69 0.24 33 0.71.3 6.3 0.81 18.3 N4203 183.772 33.198 1399 -3 0 0.05 1.117 0.015 1 20.57 0.18 1 31.46<0.20														
N4150 182.640 30.402 538 -2 55 0.08 1.071 0.017 1 28.60 0.22 1 30.69 0.24 33 0.7 1.3 6.3 0.81 18.3 N4203 183.772 33.198 1399 -3 0 0.05 1.195 0.019 1 29.36 0.15 1 30.90 0.18 39 0.3 2.2 1.9 1.26 20.7 N4251 184.533 28.176 1367 -2 55 0.10 1.117 0.015 1 29.57 0.18 1 31.46 0.20 35 0.3 2.5 2.9 1.41 20.0 N4258 184.741 47.304 664 4 0 0.07 1.134 0.023 1 27.50 0.08 2 29.31 0.14 103 0.7 1.7 6.3 0.61 21.1 N4261 184.845 5.827 2557 -5 150 0.08 1.258 0.014 2 31.25 0.18 1 31.03 0.20 40 0.4 1.8 5.9 0.66 20.4 N4281 185.087 29.311 1371 -5 55 0.11 1.178 0.017 3 29.37 0.18 1 30.98 0.19 18 0.6 2.2 2.4 1.65 1.8.3 N4383 185.087														
N4203 183.772 33.198 1399 -3 0 0.05 1.195 0.019 1 29.36 0.15 1 30.90 0.18 39 0.3 2.2 1.9 1.26 20.7 N4251 184.741 47.304 664 4 0 0.07 1.117 0.012 125.7 0.18 1 31.46 0.03 0.7 1.736 0.08 2.257 0.18 1 31.46 0.02 1.01 1.02 2.9 1.01 103 0.7 7.6 0.68 1.258 0.014 2 2.50 1.8 31.40 0.02 40 0.4 1.8 5.0 0.66 2.4 N4261 185.067 75.373 1765 -5 98 0.16 1.175 0.017 30.47 0.18 30.98 0.9 31 0.2 40 0.4 1.8 0.6 2.2 1.68 2.4 1.65 1.63 1.65 0.10 2.907 0.15 30.78 0.17 31 0.7 1.4 0.0 1.15 0.012 2.														
N4251 184.533 28.176 1367 -2 55 0.10 1.117 0.015 1 29.57 0.18 1 31.46 0.20 35 0.3 2.5 2.9 1.41 20.0 N4258 184.741 47.304 664 4 0 0.07 1.134 0.021 27.50 0.082 29.31 0.14 103 0.71 7.63 0.66 21.1 N4261 184.845 5.827 257 -5 150 0.08 1.258 0.012 31.25 0.18 1 31.03 0.0 4.1.8 5.9 0.66 20.4 N4278 185.087 29.311 1371 -5 55 0.11 1.178 0.012 29.07 0.15 30.98 0.19 18 6.6 2.2 4 1.65 1.83 N4336 185.897 6.082 1653 -5 0.11 1.200 0.015 29.37 0.18 130.08 10 1.5 1.7 1.94 N4339 185.893 6.082 1653 -5														
N4261 184.845 5.827 2557 -5 150 0.08 1.258 0.014 2 31.25 0.18 1 32.50 0.19 25 0.2 2.7 1.0 1.28 22.3 N4278 185.030 29.280 938 -5 55 0.12 1.161 0.012 29.34 0.18 1 31.03 0.20 40 0.4 1.8 5.9 0.66 20.4 N4281 185.067 75.373 1765 -5 98 0.16 1.175 0.017 30.47 0.31 32.09 0.3 0.3 1.1 2.2 1.68 20.4 N4283 185.087 29.311 1371 -5 55 0.11 1.178 0.012 29.07 0.15 1.07.8 0.17 31.0.98 0.19 18 0.62 2.4 1.65 1.83 N4365 186.116 7.318 1592 -5 150 0.09 1.222 0.17 30.14 0.14 1 31.55 0.12 1.18 0.17 1.90 0.061	N4251				-2							2.9		
N4278 185.030 29.280 938 -5 55 0.12 1.161 0.012 4 29.34 0.18 1 31.03 0.20 40 0.4 1.8 5.9 0.66 20.4 N4291 185.076 75.373 1765 -5 98 0.16 1.175 0.017 1 30.47 0.31 1 32.09 0.32 33 0.3 2.1 2.2 1.68 20.4 N4283 185.087 29.311 1371 -5 55 0.11 1.178 0.010 3 29.37 0.18 1 30.98 0.19 18 0.62 2.2 2.4 1.65 18.3 N4346 185.867 46.994 977 -2 0 0.06 1.158 0.012 2 29.07 0.15 1 30.78 0.17 31 0.71.4 4.0 1.00 1.1 N4336 186.116 7.318 1592 -5 150 0.09 1.222 0.017 1 30.14 0.14 1 31.55 0.17 35 0.3 2.5 3.0 1.35 21.8 N4386 186.122 75.530 1698 -2 0 0.17 1.196 0.019 1 30.63 0.48 1 32.16 0.49 34 0.6 1.3 2.4 1.87 20.3 N4379 186.312 15	N4258	184.741	47.304	664	4	0	0.07	$1.134 \ 0.023 \ 1$	$27.50\ 0.08\ 2$	$29.31 \ 0.14$	$103 \ 0.7 \ 1.7$	6.3	0.61	21.1
$ \begin{array}{cccccccccccccccccccccccccccccccccccc$	N4261	184.845	5.827	2557	-5	150	0.08	$1.258 \ 0.014 \ 2$	$31.25\ 0.18\ 1$	$32.50\ 0.19$	$25 \ 0.2 \ 2.7$	1.0	1.28	22.3
$ \begin{array}{cccccccccccccccccccccccccccccccccccc$	N4278	185.030	29.280	938	-5	55	0.12	$1.161 \ 0.012 \ 4$	$29.34 \ 0.18 \ 1$	$31.03 \ 0.20$	$40 \ 0.4 \ 1.8$	5.9	0.66	20.4
N4346 185.867 46.994 977 -2 0 0.06 1.158 0.012 2 29.07 0.15 1 30.78 0.17 31 0.7 1.4 4.0 1.00 19.1 N4339 185.893 6.082 1653 -5 56 0.11 1.200 0.015 1 31.08 0.18 21 0.5 2.1 1.1 2.07 19.4 N4365 186.116 7.318 1592 -5 150 0.09 1.222 0.017 1 30.14 0.14 1 31.55 0.17 35 0.3 2.5 1.0 1.35 0.17 1.196 0.019 3 0.63 0.48 1 32.16 0.49 34 0.6 1.35 0.28 0.4 1.87 20.3 N4374 186.265 12.887 1375 -5 56 0.17 1.191 0.085 29.77 0.092 31.32 0.11 2.0 2.0 N4391 1.66.312 4.64 1.42 1.88 N4391 186.312 1.56 0.31 <td>N4291</td> <td>185.076</td> <td>75.373</td> <td>1765</td> <td></td> <td>98</td> <td>0.16</td> <td>$1.175 \ 0.017 \ 1$</td> <td>$30.47 \ 0.31 \ 1$</td> <td>$32.09\ 0.32$</td> <td>$33 \ 0.3 \ 2.1$</td> <td></td> <td>1.68</td> <td>20.4</td>	N4291	185.076	75.373	1765		98	0.16	$1.175 \ 0.017 \ 1$	$30.47 \ 0.31 \ 1$	$32.09\ 0.32$	$33 \ 0.3 \ 2.1$		1.68	20.4
$\begin{array}{cccccccccccccccccccccccccccccccccccc$	N4283													
$\begin{array}{cccccccccccccccccccccccccccccccccccc$														
$ \begin{array}{cccccccccccccccccccccccccccccccccccc$														
$\begin{array}{cccccccccccccccccccccccccccccccccccc$														
$\begin{array}{cccccccccccccccccccccccccccccccccccc$														
$ \begin{array}{cccccccccccccccccccccccccccccccccccc$														
$ \begin{array}{cccccccccccccccccccccccccccccccccccc$														
$ \begin{array}{cccccccccccccccccccccccccccccccccccc$														
$ \begin{array}{cccccccccccccccccccccccccccccccccccc$														
$ \begin{array}{c ccccccccccccccccccccccccccccccccccc$														
$ \begin{array}{cccccccccccccccccccccccccccccccccccc$	N4406													
$ \begin{array}{cccccccccccccccccccccccccccccccccccc$	N4419													
$ \begin{array}{cccccccccccccccccccccccccccccccccccc$	N4441													
N4460 187.192 44.863 782 -1 0 0.08 1.011 0.015 1 27.54 0.17 1 29.91 0.19 33 0.7 1.4 5.6 0.88 16.8 N4458 187.241 13.243 1001 -5 56 0.10 1.140 0.011 2 29.39 0.09 1 31.18 0.12 15 0.4 1.8 6.8 0.66 18.3 N4459 187.250 13.979 1553 -1 56 0.20 1.187 0.015 1 29.47 0.21 1 31.04 0.22 37 0.2 1.9 3.5 1.11 20.6	N4434													
$ \begin{array}{cccccccccccccccccccccccccccccccccccc$	I3370	186.904	-39.338	3276	-5	35	0.40	$1.185 \ 0.022 \ 3$	$30.56\ 0.14\ 1$	$32.14\ 0.17$	$19\ 0.3\ 2.2$	0.9	2.69	20.9
$N4459 \qquad 187.250 \qquad 13.979 \qquad 1553 -1 \qquad 56 0.20 1.187 0.015 1 29.47 0.21 1 31.04 0.22 37 0.2 1.9 3.5 1.11 20.6 0.20 0.1187 0.015 1 29.47 0.21 1 31.04 0.22 37 0.2 1.9 3.5 1.11 20.6 0.20 0.1187 0.015 1 0.015 1 0.015 0.20 0.015 0.01$	N4460	187.192	44.863		-1	0		$1.011 \ 0.015 \ 1$	$27.54\ 0.17\ 1$	$29.91\ 0.19$	$33 \ 0.7 \ 1.4$	5.6	0.88	16.8
	N4458					56							0.66	
N4468 187.380 14.050 1232 -3 56 0.20 1.045 0.015 1 28.79 0.11 1 31.00 0.14 19 0.5 2.0 3.1 1.35 17.4	N4459													
	N4468	187.380	14.050	1232	-3	56	0.20	$1.045 \ 0.015 \ 1$	$28.79\ 0.11\ 1$	$31.00\ 0.14$	$19 \ 0.5 \ 2.0$	3.1	1.35	17.4

TABLE 1—Continued

	Galaxy	RA	Dec	v_{CMB}	Т	Grp	A_B	(V-I)	\overline{m}_I	(m-M)	$\langle r angle$	Q	PD	\overline{N}_{I}
N4476 IS7.495 I2.448 2296 3 56 0.12 1.048 0.017 20 0.2 21 1.40 1.71 4.5 N4486 IS7.777 I2.330 1624 56 0.10 1.44 0.013 2.02 2.01 31.03 1.66 31.3 3.4 0.74 2.2 N4486 IS7.771 IS.30 1.20 -5 6 0.01 1.36 0.01 3.04 0.01 2.05 1.0 0.01 2.05 1.0 0.01 2.05 0.1 1.180 0.01 2.05 0.1 1.180 0.01 2.20 0.1 0.01 2.20 0.01 1.0 0.01 2.20 0.01 1.0 0.01 2.20 0.01 1.0 0.01 2.20 0.01 1.0 0.01 2.20 0.01 1.0 0.01 2.20 0.01 1.0 0.1 2.20 0.01 1.0 0.01 1.0 0.01 1.0 0.01	N4472	187.444	7.999	1346	-5	56	0.10	1.218 0.011 3	29.62 0.07 2	31.06 0.10	$65 \ 0.2 \ 2.7$	3.8	1.08	22.5
N4478 187.572 12.329 171 -5 56 0.11 1.164 0.019 2.962 0.26 1.320 12 0.06 1.42 0.02 1.244 0.012 2.905 0.13 1.320 0.15 15 61 3.3 44 0.74 2.22 N4458 187.718 167.70 149 -2 56 0.01 1.189 0.013 2.328 0.031 1.160 1.1 1.160 1.1 1.160 1.1 1.160 1.1 <th< td=""><td>N4473</td><td>187.453</td><td>13.430</td><td></td><td>-5</td><td>56</td><td>0.12</td><td>$1.158 \ 0.012 \ 2$</td><td>$29.28 \ 0.11 \ 1$</td><td>30.98 0.13</td><td>$35 \ 0.3 \ 2.2$</td><td>2.5</td><td>1.62</td><td>20.3</td></th<>	N4473	187.453	13.430		-5	56	0.12	$1.158 \ 0.012 \ 2$	$29.28 \ 0.11 \ 1$	30.98 0.13	$35 \ 0.3 \ 2.2$	2.5	1.62	20.3
N4480 187.707 12.390 162.2 -4 66 0.10 1.244 0.012 2 9.72 0.14 2 3.03 1.44 1.74 N4489 187.718 16.730 1290 -5 60 0.11 1.040 0.015 2.93.80 0.081 3.11.0 0.11 2.70 2.5 3.2 0.92 2.11 N45261 185.567 1.30 64 1.18 0.010 2.93.70 0.70 1.31 1.14.02 46 0.43 2.10 1.97 N4548 188.866 1.4.47 1.88 0.15 1.15 0.013 2.90.3 0.11 3.01.0.2 2.00.7 0.13 1.01 0.012 2.90.3 0.011 2.00 2.20.4 0.43 2.10 1.77 1.80 0.61 3.22 0.97 1.10 1.00 2.20.4 1.01 1.20 1.11 1.03 0.14 1.30 1.01 1.20 1.77 1.81 0.13 1.11 1.00 2.20 <th< td=""><td></td><td></td><td></td><td></td><td></td><td></td><td></td><td></td><td></td><td></td><td></td><td></td><td></td><td></td></th<>														
N4489 I87.718 I6.759 I29 -5 60 12 1.046 0.15 1 2.905 0.13 31.20 0.15 15 66 1.3 31 1.48 1.19 1.20 1.20 1.20 2.20 2.20 1.20 1.20 1.20 2.20 2.20 2.20 1.21 <th1.21< th=""> 1.21 <th1.21< th=""></th1.21<></th1.21<>														
N444 187.851 25.774 165.3 -5 25 0.09 1.139 0.010 2.328 0.081 31.16 0.11 27 0.2 2.5 3.2 0.91 20.6 N4531 188.567 1.3076 345 -1 56 0.10 1.188 0.01 2.947 0.3 0.3 0.1 2.1 1.9 2.0 N4546 188.867 -3.74 1.03 5.5 0.0 0.15 1.156 0.012 2.903 0.0 1.0 0.15 1.156 0.012 2.903 0.0 2.204 1.6 3.5 1.1 1.8 0.0 2.204 1.6 3.5 1.1 1.8 0.0 3.1 3.5 1.5 1.1 1.4 0.0 0.1 2.0.3 0.1 1.0 1.8 0.1 1.4 1.6 1.0 1.0.3 1.1.0 1.1 2.0 1.1 2.0 1.1 1.3 1.1 1.1 1.1 1.1 1.1 <td></td>														
N4526 188.512 7.700 949 -2 56 0.10 1.188.0021 4 2.98.4 0.201 7 2.31.1 4.0.2 46.0.2.38 5.3 0.02 21.1 N4548 188.860 14.497 844 3 56 0.16 1.148.019 1 2.94.3 0.11 30.74.0.20 34.0.4.17 3.2 1.91 1.91 N4546 188.873 -3.74.1 1.39 30.74.0.20 34.0.4.17 3.2 1.91 1.91 1.04.1 30.74.0.20 34.0.15 3.1.3.0.21 2.9 1.91 1.91 1.91 1.90.17 2.20.41.7 3.2 1.61 1.83 N4551 188.906 12.265 150 1.52 0.11 2.93.70.11 3.03.20 2.01 1.20.01.7 2.0.4.7 3.2 1.2 1.83 N4561 189.086 2.98.99 1.20 0.98 1.12 1.01 1.01 1.01 1.01 1.11 1.02 2.01 1.20 0.01 3.1.1 0.22 1.11 1.94 <td< td=""><td></td><td></td><td></td><td></td><td></td><td></td><td></td><td></td><td></td><td></td><td></td><td></td><td></td><td></td></td<>														
N453 188.667 130.76 345 1.5 6 0.16 1.100.0015 1 29.70 33 1.42 0.4 1.42 1.42 1.42 1.42 1.42 1.42 1.42 1.42 1.42 1.42 1.15 1.15 1.165 1.165 1.165 1.165 1.165 1.16 1.161 1.111 1														
N4548 ISS.860 14.497 S84 3 56 0.16 1.148 0.019 2.903 0.15 0.031 2.903 0.019 2.903 0.013 2.203 0.013 2.203 0.013 2.203 0.013 2.203 0.013 2.203 0.013 2.203 0.013 2.203 0.013 2.203 0.013 2.203 0.013 2.203 0.013 2.203 0.013 2.203 0.013 2.203 0.013 2.203 0.013 2.203 0.011 2.203 0.011 3.223 0.017 2.203 0.011 3.030 0.14 50 0.32 7.3 2.3 2.01 1.21 0.013 1.011 0.002 1.011 3.030 0.011 3.1.10 2.20 0.32 5.5 2.02 5.6 0.3 2.3 0.011 3.1.71 0.22 2.03 2.011 3.030 0.201 3.1.71 0.21 2.12 1.03 1.031 0.31 2.01 2.03 2.02														
N4450 188.873 3.374 1.395 3.3 0 0.15 1.155 0.013 2.203 0.10 3.0 0.20 3.0 0.20 3.0 0.20 1.0 1.11 1.84 U07777 188.886 73.675 1.300 -5 56 0.00 1.152 0.010 2.234 0.16 2.2.097 1.8 0.6.1 2.2.097 1.8 0.6.1 2.2.097 1.8 0.6.1 2.2.097 1.8 0.6.1 2.2.097 1.8 0.6.1 2.2.097 1.8 0.6.1 1.2.5 0.1.5 1.2.1 0.015 2.3.0 0.11 1.1.2 0.015 3.0.10 0.21 3.0.11 3.0.30 0.14 59.37 0.1.2 1.2.5 0.15 1.2.1 1.2.2 0.13 3.0.30 0.12 1.2.2 0.3.2 1.2.1 1.2.5 0.21 2.2.1.2 0.3.3 0.0.3 0.1.2 0.1.2 1.3.1 1.3.3 0.3.3 0.3.3 0.3.3 <th0.3.3< th=""> <th0.3.3< th=""> <th0.3.3< <="" td=""><td></td><td></td><td></td><td></td><td></td><td></td><td></td><td></td><td></td><td></td><td></td><td></td><td></td><td></td></th0.3.3<></th0.3.3<></th0.3.3<>														
N4550 158.879 12.221 719 .2 56 0.17 1.078 0.011 2 8.94 0.18 1 10.020 22.04.16 3.5 1.1 1.8. N4551 188.909 12.266 1536 -5 56 0.17 1.170 0.009 3 29.54 0.16 2 31.19 0.17 22.0.41.7 3.8 1.05 1.8.9 N4552 188.916 12.557 606 -5 56 0.15 1.161 0.009 3 29.19 0.16 2 31.01 0.12 60.3.2 3.2 1.2 1.2 0.01 1.3 1.01 0.14 3.01 0.2 1.3 1.02 2.0 3.2 1.2 1.9 1.3 1.00 1.3 1.01 1.0 1.0 1.0 1.1 1.0 2.0 2.3 1.1 1.1 1.0														
N4551 188 909 12.266 1.56 0.5 56 0.17 1.17 0.00 2.24.4 0.16 2.1 3.3 1.05 1.35 0.05 N4555 189.066 25.989 1527 3 235 0.07 1.128 0.021 2.9.37 0.11 3.12.0.17 54 0.6.1.2 3.2 1.9.3 N4564 189.013 1.14.39 1504 -5 56 0.15 1.161 0.013 3.17 0.23 3.2.3 1.12 1.18 0.15 3.0.10 2.0.3 1.1 1.9.7 S22-0.38 18.9.576 -1.1.63 1.483 1 0 0.2 1.17 1.7.5 0.0.12 2.9.50 0.10 1.9.50 1.10 1.0.7 4.2 1.0.6 1.0.6 N4600 100.049 1.2.39 1.137 2.0 0.1.2 1.141 0.17 2.3.5 1.15 N.0.2 N4620 100.049 1.2.34 1.11.4 0.01 2.														
N4552 188.916 125.57 660 .5 56 0.18 1.194 0.015 1 39.30 1.4 50.30 1.2 2.03 0.11 31.21 0.17 20.30 0.11 31.21 0.17 20.33 0.11 31.21 0.17 20.38 0.17 20.38 0.17 20.38 0.17 20.38 0.17 20.38 0.17 20.38 0.11 31.21 0.17 22 20.38 1.1 0.02 31.7 1.02 28 0.3 6 1.12 1.07 22 20.35 1.2 1.98 0.5 1.21 1.01 1.33 4.01 3.6 1.18 3.01 28 0.28 0.6 1.12 0.01 1.21 0.01 3.34 0.13 1.01 0.2 1.01 1.01 0.2 1.01 0.23 2.02 30.22 30.02 30.02 30.02 30.02 30.02 30.02 30.02 30.02 30.02 30.02 30.02														
N4664 189.113 11.439 1504 -5 56 0.15 1.161 0.0051 30.08 0.17 26 0.3 7.3 1.12 19.3 M4589 189.377 74.155 2066 -2 56 0.09 1.127 0.015 31.00 0.20 31.71 0.22 28.03 2.5 1.2 1.98 20.5 E322-038 189.57 -41.501 3428 -3 8 0.66 1.242 0.012 2.352 0.011 2.933 0.22 0.75 0.011 2.933 0.20 0.8 0.71 2.965 0.41 1.39 0.011 2.965 0.41 1.39 0.40 1.0 1.4 2.6 0.2 2.11 M4621 190.510 1.64.02 18.37 9.40 5.5 6.14 1.172 0.012 2.944 0.20 1.31.31 0.20 4.23 2.02 2.14 M4621 190.510 1.64.41 3.35 0.51														
N4589 189.357 74.195 2040 -5 98 0.12 1.180 0.015 1 20.10 1.17 0.22 8.8 3.5 1.2 1.98 20.5 N4578 189.576 41.501 3428 -3 58 0.56 1.242 0.051 31.5 0.525 1 32.48 0.34 0.11 0.22 2.7 20.1 N4690 190.094 31.20 11.37 -2 0 0.22 1.175 0.011 2.955 0.84 0.75 1.7 1.66 1.60 13633 190.316 11.387 940 0 56 0.14 1.139 0.011 2.95 0.44 0.9 1.64.4 1.44 1.44 1.139 0.012 2.95 0.18 1.05.1 0.24 0.24 0.34.04.5 110.52.0 2.8 1.26 1.06.1 1.30 0.21 2.32.00.21 3.14.02.1 1.4 2.14 1.30 1.23 1.14.9 0.23 <	N4565	189.086	25.989	1527	3	235	0.07	$1.128 \ 0.027 \ 1$	$29.37 \ 0.11 \ 1$	$31.21 \ 0.17$	$54 \ 0.6 \ 1.2$	3.2	0.99	21.1
N4578 189.378 9.555 2626 -2 56 0.09 1.127 0.015 1 29.50 0.101 13.44 0.13 26 0.4 3.0 3.6 1.2 1.0.7 K4594 189.997 -11.623 1443 1 0 0.22 1.175 0.031 2 28.32 0.10 1 29.35 0.23 0.07 1.5 1.7 1.6 1.6 1.04 2.16 N4600 190.094 3.120 1137 -2 0 0.12 1.141 0.017 1 27.55 0.20 1 2.933 0.22 0.0 7.1 7.6 1.6 1.6 1.6 1.042 1.048 0.017 1 2.050 0.41 1 3.04.03 1.6 0.7 2.0 2.8 1.6 1.1 1.4 1.017 0.18 1 3.134 0.3 1.4 1.4 2.6 2.1 1.1 1.1 1.017 0.18 1 3.14 0.30 1.6 0.7 1.4 1.0 1.1 1.1 1.1 1.1 1.1 1.1 1.1 1.1 1.1 1.1 1.1 1.1 1.1 1.1 1.1	N4564	189.113	11.439	1504	-5	56	0.15	$1.161 \ 0.009 \ 3$	$29.19\ 0.16\ 2$	$30.88 \ 0.17$	$26 \ 0.3 \ 2.7$	3.2	1.12	19.3
Bigson Bigson<	N4589	189.357	74.195	2040	-5	98	0.12	$1.180 \ 0.015 \ 1$	$30.10\ 0.20\ 1$	$31.71 \ 0.22$	$28 \ 0.3 \ 2.5$	1.2	1.98	20.5
N4504 189.997 -11.623 1483 1 0 0.22 1.175 0.031 2 2.8.2 0.10 2.9.30 0.2.2 30 0.7.1.5 1.7 1.66 1.60 13653 190.316 11.377 940 0 56 0.14 1.139 0.017 1 29.30 0.22 30 0.7.1.5 1.7 1.60 N4621 190.499 12.943 1511 -2 56 0.13 1.048 0.011 32.967 0.18 1.31.01.02 48.023 2.2 1.62 1.42 N4616 190.571 -40.642 4880 -4 59 0.55 1.196 0.21 2.31.65 0.21 1.31.65 0.21 1.33 0.13 32.80 1.2 1.23 1.31 0.15 3.1.29 1.73 N4636 190.0707 2.688 1.45 0.64 1.188<0.25	N4578	189.378	9.555	2626		56			$29.50\ 0.10\ 1$	$31.34\ 0.13$	$26 \ 0.4 \ 3.0$	3.6	1.12	19.7
N4600 190.094 3.120 1137 -2 0 0.12 1.141 0.017 1 27.55 0.20 1 29.33 0.22 30 0.7 1.5 1.7 1.66 16.0 13653 190.316 11.387 940 0 56 0.14 1.138 0.011 29.05 0.44 0.291 31.64 0.03 16 0.71 2.3 1.51 18.0 N4620 190.501 11.647 780 -5 56 0.14 1.172 0.018 2 29.67 0.18 31.31 0.20 48 0.2 3.2 2.5 1.62 21.4 N4638 190.099 11.433 1484 -3 56 0.11 1.149 0.013 2 29.93 0.251 13.168 0.02 2.10 3.3 1.29 21.7 N4649 190.019 1.151 11.01 1.55 10.21 1.100 0.015 2.82 0.171 3.05 0.19 0.04 1.15 0.42 2.32 0.18 1.35 0.16 1.50 1.50 1.66 1.51 1.50 1.51 1.00 1.50 4.50 1.9 0.41.15			-41.501											
I3653 190.316 11.387 940 0 56 0.14 1.139 0.017 1 29.44 0.241 30.84 0.45 11 0.5.20 2.8 1.28 16.5 N4620 190.499 12.943 1511 -2 56 0.13 1.048 0.0191 29.47 0.18 1 31.31 0.20 48 0.2 3.2 2.5 1.62 21.4 N4616 190.571 -40.642 4880 -4 59 0.55 1.196 0.021 2 31.45 0.21 32.98 0.24 17 0.41.8 1.4 2.3 2.02 1.23 N4636 190.707 2.688 1286 -5 152 0.12 1.232 0.022 2 29.46 0.11 1 30.83 0.13 43 0.2 3.6 3.3 1.29 21.7 N4649 190.918 11.549 1430 -5 56 0.14 1.154 0.015 1 28.82 0.17 1 30.54 0.19 20.04.1.7 0.3 0.41.5 0.4 2.06 N4660 191.35 11.191 1451 -5 56 0.14 1.154 0.015 1 28.82 0.17 1 30.55 0.14 0.41.8 2.4 8.04 1.60 1.55 1.67 1.61 <td></td>														
N4620 190.499 12.943 1511 -2 56 0.13 1.048 0.019 1 29.47 0.18 1 31.64 0.30 16 0.71 - 2.3 1.51 18.0 N4610 190.571 -40.642 4880 -4 59 0.55 1.196 0.021 2 29.46 0.11 1 30.80 2.2 20.67 0.14 3.0 1.08 0.26 20.7 0.4 1.8 1.4 2.3 0.21 3 30.13 3 30.23 6 33 1.23 1.98 N4636 190.070 2.688 1.28 0.12 1.232 0.022 2 29.46 0.11 1 30.83 0.13 30.23.6 33 1.29 1.7 N4649 190.918 1.1549 1.450 -5 60 1.14154 0.015 1 28.82 0.17 1 30.654 0.19 20.41.18 1.2 2.4 1.84 N4660 192.150 -5.801 1.51 0.13 1.157 0.010 3 28.64 0.12 1 30.65 0.14 1.0 3.2.1 7.7 7.9 3.2.1 7.7 1.9 0.8 N4667 192.208 -4.1.714 28.94 2.86 0.12 1														
N4621 190.510 11.647 780 -5 56 0.14 1.172 0.018 2 9.67 0.18 1 31.31 0.20 48 0.2.3 2.5 1.62 21.4 N4636 190.571 -40.642 4880 -4 59 0.55 1.196 0.021 2 31.45 0.2 62 0.7 1.4 3 3 193 18.8 0.26 60.7 1.4 3 3 1.23 0.012 2.936 0.011 3 30.3 30.23.6 3.3 1.29 1.7 N4649 190.918 11.430 143 -5 56 0.12 1.232 0.023 2 9.600.91 31.130.15 35.02.19 3.8 0.8 66 1.7 3.65 1.9 1.20 2.0 1.188 0.25 3.88 0.16 1.0 30.41.15 1.0 3.129 1.0 30.61 11.0 3.0.65 1.9 30.61 1.1 2.0 8.48 1.4 3.3 1.0 1.0 1.1 30.65 1.1 30.61														
N4616 190.571 -40.642 4880 -4 59 0.55 1.196 0.021 2 31.45 0.21 1 32.98 0.24 17 0.4 1.8 1.4 2.36 20.3 N4636 190.670 2.688 1.268 5 1.233 0.012 2.936 0.01 3.083 0.13 3.02 2.01 3.083 0.13 3.02 2.01 3.083 0.13 3.02 2.17 3.04 2.02 2.076 0.09 1 3.13 0.15 3.02 1.0 2.0 2.023 2 2.976 0.09 1 3.13 0.15 1.0 2.1 1.00 0.015 1 3.054 1.0 2.0 1.6 0.04 1.0 2.1 1.00 0.015 1 2.88 0.17 3.056 0.19 3.04 1.0 2.1 1.2 2.46 1.0 1.0 1.0 1.1 1.0 1.1 3.0 1.0 1.0 1.0<														
N4638 190.699 11.443 1484 -3 56 0.11 1.149 0.013 2 99.80.25 1 31.68 0.26 26 0.7 1.43 .0 1.23 10.83 0.11 30.83 0.13 30.22 2.6 0.11 1 30.83 0.13 30.22 1.6 0.11 1 30.83 0.15 35 0.2 1.6 0.83 0.13 30.22 2.6 0.11 1 30.83 0.13 30.22 1.6 0.15 35 0.2 1.5 0.12 1.232 0.023 2.976 0.09 1 1.0 0.6 1.1.1 0.6 1.11 1.15 0.12 1.124 0.054 0.19 2.6 0.17 1.0 0.15 0.4 2.18 0.4 1.054 1.0 1.0 0.151 2.8 2.0 1.0 0.15 1.0 0.15 1.0 1.157 1.0 1.0 0.15 1.0 0.1 1.10 0.11 3.0 1.0 1.0 1.0 1.0 1.0 1.0 1.0 1.0														
$ \begin{array}{cccccccccccccccccccccccccccccccccccc$														
N4649 190.918 11.549 1430 -5 56 0.12 1.232 0.023 2 29.76 0.09 1 31.13 0.15 35 0.2 1.9 3.8 0.86 22.4 N4664 191.041 -41.750 2883 -4 58 0.64 1.188 0.025 2 30.80 0.13 1 32.38 0.18 17 0.3 2.5 1.9 2.13 2.66 N4664 191.824 -2.727 1451 -5 56 0.14 1.154 0.015 1 28.68 0.17 1 30.54 0.19 30 0.4 1.5 0.4 2.68 18.4 E322-088 192.091 -41.714 2895 -2 58 0.48 1.157 0.010 3 28.64 0.12 1 30.35 0.14 41 0.3 2.1 1.7 2.68 1.82 N4696 192.08 -41.311 3248 -4 58 0.49 1.167 0.023 2 30.52 0.42 1 32.18 0.44 10 0.5 2.1 2.7 1.99 1.83 N4709 192.517 -41.382 4339 -5 59 0.51 1.99 0.021 1 31.22 0.21 1 32.76 0.32 1 0.7 1.3 2.1 1.67 1.82 1.84 1.85 <														
N4645 191.041 -41.750 283 -4 58 0.64 1.188 0.025 2 30.82 0.13 1 32.38 0.18 17 0.3 2.5 1.9 2.13 20.6 N4660 191.35 11.191 1451 -5 56 0.14 1.154 0.015 1 28.82 0.17 1 30.54 0.19 30.04 1.5 0.4 2.68 18.4 F322-088 192.091 -41.714 2895 -2 58 0.48 1.56 0.034 1 31.07 0.65 1 32.78 0.67 34.04 1.8 1.2 2.46 19.8 N4696 192.208 -41.311 3248 -4 58 0.49 1.203 0.014 3 31.25 0.15 2 32.75 0.17 57 0.3 2.1 0.7 2.53 22.4 F322-101 192.317 -41.66 2343 0 58 0.49 1.167 0.023 2 30.52 0.421 32.18 0.44 10.05 2.1 2.7 1.82 1.83 N4705 192.517 -41.382 4939 -5 59 0.51 1.199 0.011 4 31.22 0.221 32.74 0.23 26.02.3.0 2.4 1.82 1.88 N4736 192.79 <t< td=""><td></td><td></td><td></td><td></td><td></td><td></td><td></td><td></td><td></td><td></td><td></td><td></td><td></td><td></td></t<>														
N4660 191.135 11.191 1451 -5 56 0.14 1.154 0.015 1 28.82 0.17 1 30.54 0.19 20.04 1.7 2.3 1.67 18.6 N4684 192.091 -41.714 2895 -2 58 0.48 1.156 0.034 1 31.07 0.65 1 30.4 4.1.8 1.2 2.68 1.4 M4696 192.150 -5.801 1561 .5 151 0.13 1.157 0.010 3 2.64 0.12 30.5 1.4 10.05 1 2.75 0.7 7.03 2.1 7.2 1.99 1.83 N4705 192.612 2.5500 1502 2 0 0.5 1.209 0.021 3.217 0.21 3.61 0.42 0.5 1.099 0.11 3.125 0.81 1<0.36.1.4														
N4684 191.824 -2.727 1940 -1 151 0.12 1.100 0.015 1 28.68 0.17 30.65 0.19 30 0.4 1.5 0.4 2.68 18.4 B320-988 192.100 -41.714 2895 -2 58 0.48 1.156 0.034 1 30.70 0.65 1 32.78 0.7 57 0.32 0.7 77 0.7 1.07 1.09 18.3 N4696 192.208 -41.313 3248 -4 58 0.49 1.203 0.014 31.25 0.52 2.75 0.7 70.13 0.7 7.5 0.21 0.7 1.99 18.3 N4709 192.517 -41.382 4939 -5 59 0.51 1.199 0.011 30.61<0.34														
N4697 192.150 -5.801 1561 -5 151 0.13 1.157 0.010 3 28.64 0.12 30.35 0.14 41 0.3 2.1 1.7 2.19 20.8 N4696 192.208 -41.311 3248 -4 58 0.49 1.203 0.014 3 31.25 0.15 2 32.75 0.17 57 0.3 1.07 2.53 22.4 B322-101 192.517 -41.382 4939 -5 59 0.51 1.199 0.0121 31.22 0.21 32.74 0.23 26 0.23.0 2.4 1.80 21.8 N4736 192.723 41.119 540 2 0 0.05 1.090 0.0151 28.90 0.81 130.87 0.02 26 0.3 1.8 1.8 N4733 192.779 10.912 1237 -4 56 0.09 1.090 1.29 1.21 31.13 0.41 33 0.3 1.6 1.7 1.82 0.20 N4754 193.074 11.314 <td></td>														
N4696192.208-41.3113248-4580.491.203 0.014 331.25 0.15 232.75 0.1757 0.3 2.10.72.5322.4E322-101192.391-41.05623430580.491.167 0.023 230.52 0.42 132.18 0.4410 0.5 2.12.71.9918.3N4709192.517-41.3824939-5590.511.199 0.011 431.22 0.22 130.74 0.2326 0.2 3.02.41.8021.9N4725192.61225.5001502200.051.209 0.023 129.14 0.32 130.61 0.3427 0.7 1.32.11.8221.8N4736192.72341.119540200.081.071 0.017 126.49 0.15 228.58 0.18123 0.6 1.46.20.5219.3N4731192.77910.9121237-4560.091.099 0.015 128.90 0.18 130.87 0.2026 0.3 2.73.91.0318.6N4742192.950-10.4551669-500.181.045 0.017 228.74 0.13 130.95 0.1633 0.5 1.82.11.8418.5N4754193.07411.3141705-3560.141.178 0.011 229.51 0.12 131.13 0.1433 0.3 2.61.71.8220.2N4753193.055-1.1991635000.151.087 0.02 131.02 0.01 32.69 0.2227 0.5 2.21.11.671.4E323.034193.558-41.2044542<	E322-088	192.091	-41.714	2895	-2	58	0.48	$1.156 \ 0.034 \ 1$	$31.07 \ 0.65 \ 1$	$32.78\ 0.67$	$34 \ 0.4 \ 1.8$	1.2	2.46	19.8
$ \begin{array}{cccccccccccccccccccccccccccccccccccc$	N4697	192.150	-5.801	1561	-5	151	0.13	$1.157 \ 0.010 \ 3$	$28.64 \ 0.12 \ 1$	$30.35 \ 0.14$	$41 \ 0.3 \ 2.1$	1.7	2.19	20.8
N4709192.517-41.3824939-5590.511.1990.011431.220.22132.740.23260.20.41.8021.9N4725192.61225.5001502200.051.2090.023129.140.32336.10.34270.71.32.11.8221.8N4736192.72341.119540200.081.0710.01726.490.15228.580.181230.61.46.20.5219.3N4733192.77910.9121237-4560.091.09400.015128.900.183.0870.02260.333.51.81.18418.5N4754193.07411.3141705-3560.181.0450.01229.510.12131.130.14333.261.71.8220.2N4753193.095-1.1991635000.151.0870.012229.830.17131.660.92.71.8220.2N4802193.58-41.2044542-5590.541.1650.19231.020.213.0310.6280.71.45.40.71.92N4802193.57-12.0551358-200.211.0040.1827.920.133.0310.6280.71	N4696	192.208	-41.311		-4	58	0.49	$1.203 \ 0.014 \ 3$	$31.25 \ 0.15 \ 2$	$32.75\ 0.17$		0.7	2.53	22.4
$ \begin{array}{cccccccccccccccccccccccccccccccccccc$	E322-101	192.391	-41.056	2343	0	58	0.49	$1.167 \ 0.023 \ 2$	$30.52 \ 0.42 \ 1$	$32.18\ 0.44$	$10 \ 0.5 \ 2.1$	2.7	1.99	18.3
N4736192.72341.119540200.081.071 0.017 126.49 0.15 228.58 0.18123 0.6 1.46.20.5219.3N4733192.77910.9121237-4560.091.099 0.015 128.90 0.18 130.87 0.2026 0.3 2.73.91.0318.6N4742192.950-10.4551669-500.181.045 0.017 228.74 0.13 130.95 0.1633 0.5 1.82.11.8418.5N4754193.07411.3141705-3560.141.178 0.011 229.51 0.12 131.13 0.1433 0.3 2.61.71.8220.2N4753193.095-1.1991635000.151.087 0.013 229.83 0.17 131.86 0.1967 0.7 1.31.11.6721.4E323-034193.55-41.2044542-5590.541.165 0.019 231.02 0.20 132.69 0.2227 0.5 2.21.12.1631.7N4802193.957-12.0551358-200.211.004 0.018 127.92 0.13 130.31 0.1628 0.7 1.42.21.6317.7N4946196.372-43.5913310-4620.471.190 0.021 231.83 0.14 233.9 0.1715 0.3 2.81.92.4521.3N5044198.850-16.3863033-5630.301.210 0.027 131.00 0.25 132.47 0.2828 0.3 2.40.32.1821.18N5128201.371-43.017 <td></td>														
$ \begin{array}{cccccccccccccccccccccccccccccccccccc$														
N4742192.950-10.4551669-500.181.045 0.017 228.74 0.13 130.95 0.1633 0.5 1.82.11.8418.5N4754193.07411.3141705-3560.141.178 0.011 229.51 0.12 131.13 0.1433 0.3 2.61.71.8220.2N4753193.095-1.1991635000.151.087 0.013 229.83 0.17 131.86 0.1967 0.7 1.31.11.6721.4E323-034193.358-41.2044542-5590.541.165 0.019 231.02 0.20 132.69 0.2227 0.5 2.21.12.5120.8N4802193.957-12.0551358-200.211.004 0.018 127.92 0.13 130.31 0.1628 0.7 1.42.21.6317.7N4826194.18521.685717200.181.029 0.011 227.09 0.18 129.37 0.20102 0.7 1.45.40.7719.9N4946196.372-43.5913310-4620.471.190 0.021 231.83 0.14 233.39 0.1715 0.3 2.81.92.4521.3N5044198.850-16.3863033-5630.301.210 0.027 131.00 0.25 132.47 0.2828 0.3 2.40.32.1821.8N5102200.491-36.630706-32260.240.976 0.016 125.49 0.09 128.10 1.1357 0.3 2.15.30.9017.6N5128201.371-43.017<														
N4754193.07411.3141705-3560.141.1780.011229.510.12131.130.14330.32.61.71.8220.2N4753193.095-1.1991635000.151.0870.013229.830.17131.860.19670.71.31.11.6721.4E323-034193.358-41.2044542-5590.541.1650.019231.020.20132.690.22270.52.21.12.5120.8N4802193.957-12.0551358-200.211.0040.018<1														
$ \begin{array}{cccccccccccccccccccccccccccccccccccc$														
$ \begin{array}{cccccccccccccccccccccccccccccccccccc$														
$ \begin{array}{c ccccccccccccccccccccccccccccccccccc$														
N4826 194.185 21.685 717 2 0 0.18 1.029 0.011 2 27.09 0.18 1 29.37 0.20 102 0.7 1.4 5.4 0.77 19.9 N4946 196.372 -43.591 3310 -4 62 0.47 1.190 0.021 2 31.83 0.14 2 33.39 0.17 15 0.3 2.8 1.9 2.45 21.3 N5044 198.850 -16.386 3033 -5 63 0.30 1.210 0.027 1 31.00 0.25 1 32.47 0.28 28 0.3 2.4 0.3 2.18 21.2 N5102 200.491 -36.630 706 -3 226 0.24 0.976 0.016 1 25.49 0.09 1 28.01 0.13 57 0.3 2.1 5.3 0.90 17.6 N5128 201.371 -43.017 812 -2 226 0.50 1.078 0.016 1 26.05 0.11 1 28.12 0.14 185 0.6 1.3 4.4 1.07 21.8 N5195 202.495 47.272 742 0 0 0.16 1.056 0.019 1 27.25 0.25 2 29.42 0.27 38 0.01.9 6.0 0.63 19.4 N5273 205.535 <t< td=""><td></td><td></td><td></td><td></td><td>-</td><td></td><td></td><td></td><td></td><td></td><td></td><td></td><td></td><td></td></t<>					-									
N4946196.372-43.5913310-4620.471.1900.021231.830.14233.390.17150.32.81.92.4521.3N5044198.850-16.3863033-5630.301.2100.027131.000.25132.470.28280.32.1821.2N5102200.491-36.630706-32260.240.9760.016125.490.09128.010.13570.32.15.30.9017.6N5128201.371-43.017812-22260.501.0780.01626.050.1128.120.141850.61.34.41.0721.8N5195202.49547.272742000.161.0560.019127.250.2529.420.27380.01.96.00.6319.4N5273205.53535.6531313-200.041.1420.01729.310.24131.090.26260.41.72.21.3818.9N5322207.31560.1911916-52540.061.1830.011<2														
N5044 198.850 -16.386 3033 -5 63 0.30 1.210 0.027 1 31.00 0.25 1 32.47 0.28 28 0.3 2.18 21.2 N5102 200.491 -36.630 706 -3 226 0.24 0.976 0.016 25.49 0.901 28.01 0.13 57 0.3 2.18 21.2 N5128 201.371 -43.017 812 -2 226 0.50 1.078 0.016 26.05 0.11 28.12 0.14 185 0.61 3 4.4 1.07 21.8 N5195 202.495 47.272 742 0 0 0.16 1.056 0.0191 27.25 0.22 29.42 0.27 38 0.019 6.0 0.63 19.4 N5273 205.535 35.653 1313 -2 0 0.04 1.142 0.0171 29.31 0.247 0.23 29 0.43.0 1.0 1.74 22.0 N5322 207.315 60.191 1916 -5 254<														
N5102 200.491 -36.630 706 -3 226 0.24 0.976 0.016 1 25.49 0.091 28.01 0.13 57 0.3 2.1 5.3 0.90 17.6 N5128 201.371 -43.017 812 -2 226 0.50 1.078 0.016 26.05 0.11 28.12 0.14 185 0.61.3 4.4 1.07 21.8 N5195 202.495 47.272 742 0 0 0.16 1.056 0.019 27.25 0.22 29.42 0.27 38 0.019 6.0 0.63 19.4 N5273 205.535 35.653 1313 -2 0 0.04 1.142 0.017<1														
N5128 201.371 -43.017 812 -2 226 0.50 1.078 0.016 1 26.05 0.11 28.12 0.14 185 0.6 1.3 4.4 1.07 21.8 N5195 202.495 47.272 742 0 0 0.16 1.056 0.019 27.25 0.25 29.42 0.27 38 0.01.9 6.0 0.63 19.4 N5273 205.535 35.653 1313 -2 0 0.04 1.142 0.017 29.31 0.24 1 31.09 0.26 26 0.4 1.74 22.0 N5322 207.315 60.191 1916 -5 254 0.06 1.183 0.012 30.88 0.221 32.47 0.23 29 0.4 0.0 1.74 22.0 N5338 208.360 5.208 1068 -2 0 0.12 1.019 0.023 1 30.54 0.30 14 0.51 3.0 2.05 16.8 N5485 211.798 55.002 2111 -2														
N5195 202.495 47.272 742 0 0 0.16 1.056 0.019 1 27.25 0.25 2 29.42 0.27 38 0.0 1.9 6.0 0.63 19.4 N5273 205.535 35.653 1313 -2 0 0.04 1.142 0.017 29.31 0.24 1 31.09 0.26 26 0.4 1.7 2.2 1.38 18.9 N5322 207.315 60.191 1916 -5 254 0.06 1.183 0.011 2 30.88 0.22 1 31.09 0.26 26 0.4 1.74 22.0 N5338 208.360 5.208 1068 -2 0 0.12 1.019 0.023 1 30.54 0.30 14 0.5 1.0 1.74 22.0 N5485 211.798 55.002 2111 -2 237 0.07 1.180 0.017 30.46 0.33 1 32.07 0.34 32.07 1.4 0.6 2.32 20.5 1.55 215.181														
N5322 207.315 60.191 1916 -5 254 0.06 1.183 0.011 2 30.88 0.22 1 32.47 0.23 29 0.4 3.0 1.0 1.74 22.0 N5338 208.360 5.208 1068 -2 0 0.12 1.019 0.023 1 28.21 0.28 1 30.54 0.30 14 0.5 1.1 3.0 2.05 16.8 N5485 211.798 55.002 2111 -2 237 0.07 1.180 0.017 1 30.46 0.33 1 32.07 0.34 32 0.7 1.4 0.6 2.32 20.5 N5582 215.181 39.693 1492 -5 0 0.06 1.145 0.013 2 35.10 0.22 1 32.27 0.23 24 0.5 1.8 1.21 20.1		202.495			0									
N5338 208.360 5.208 1068 -2 0 0.12 1.019 0.023 1 28.21 0.28 1 30.54 0.30 14 0.5 1.1 3.0 2.05 16.8 N5485 211.798 55.002 2111 -2 237 0.07 1.180 0.017 1 30.46 0.33 1 32.07 0.34 32 0.7 1.4 0.6 2.32 20.5 N5582 215.181 39.693 1492 -5 0 0.06 1.145 0.013 2 30.51 0.22 1 32.27 0.23 24 0.5 1.8 1.21 20.1		205.535			-2	0	0.04	$1.142 \ 0.017 \ 1$	$29.31\ 0.24\ 1$	$31.09\ 0.26$	$26 \ 0.4 \ 1.7$	2.2	1.38	18.9
N5485 211.798 55.002 2111 -2 237 0.07 1.180 0.017 1 30.46 0.33 1 32.07 0.34 32 0.7 1.4 0.6 2.32 20.5 N5582 215.181 39.693 1492 -5 0 0.06 1.145 0.013 2 30.51 0.22 1 32.27 0.23 24 0.5 1.8 3.8 1.21 20.1				1916	-5	254	0.06		$30.88 \ 0.22 \ 1$	$32.47\ 0.23$	$29\ 0.4\ 3.0$	1.0	1.74	22.0
N5582 215.181 39.693 1492 -5 0 0.06 1.145 0.013 2 30.51 0.22 1 32.27 0.23 24 0.5 1.8 3.8 1.21 20.1			5.208	1068	-2	0	0.12				$14 \ 0.5 \ 1.1$	3.0		
N5574 215.235 3.239 1845 -3 0 0.14 1.054 0.011 3 29.71 0.61 1 31.89 0.62 17 0.6 1.3 1.2 2.18 18.4														
	N5574	215.235	3.239	1845	-3	0	0.14	$1.054 \ 0.011 \ 3$	$29.71 \ 0.61 \ 1$	31.89 0.62	$17\ 0.6\ 1.3$	1.2	2.18	18.4

TABLE 1—Continued

Galaxy	RA	Dec	v_{CMB}	Т	Grp	A_B	(V-I)	\overline{m}_I	(m-M)	$\langle r \rangle$	Q	PD	\overline{N}_{I}
N5576	215.268	3.271	1818	-5	68	0.14	1.098 0.010 4	30.05 0.12 1	32.03 0.14	24 0.3 2.4	2.7	1.71	20.8
N5611	216.022	33.049	2154	-2	0	0.05	$1.111 \ 0.017 \ 2$	30.09 0.45 1	32.01 0.46	$15\ 0.7\ 1.4$	0.8	2.37	18.4
N5631	216.639	56.583	2057	-2	0	0.09	1.122 0.019 1	30.35 0.22 1	32.22 0.24	$32\ 0.7\ 1.4$	1.1	2.41	20.3
N5638	217.419	3.234	1901	-5	68	0.14	1.169 0.011 3	30.44 0.23 2	32.10 0.24	$25\ 0.2\ 3.5$	2.0	1.79	20.5
N5687	218.722	54.476	2310	-3	0	0.05	$1.174\ 0.013\ 2$	30.60 0.50 1	$32.23\ 0.51$	$16\ 0.7\ 1.4$	0.2	2.68	20.2
N5770	223.313	3.960	1687	-2	0	0.17	$1.120\ 0.017\ 1$	$29.52 \ 0.28 \ 1$	$31.39\ 0.29$	$32\ 0.7\ 1.4$	1.7	1.97	18.8
N5812	225.232	-7.458	2286	-5	0	0.38	$1.213\ 0.015\ 1$	$30.70\ 0.28\ 1$	$32.15\ 0.29$	$33\ 0.3\ 2.6$	0.8	2.35	21.2
N5813	225.297	1.702	2178	-5	70	0.25	$1.189\ 0.014\ 2$	$30.97 \ 0.16 \ 1$	$32.54\ 0.18$	$25 \ 0.3 \ 2.7$	2.4	1.20	21.9
N5831	226.030	1.221	1894	-5	70	0.26	$1.140\ 0.010\ 5$	$30.38 \ 0.15 \ 1$	$32.17 \ 0.17$	$18\ 0.3\ 2.1$	3.3	1.14	20.3
N5839	226.367	1.635	1420	-2	70	0.23	$1.190\ 0.011\ 2$	$30.21 \ 0.30 \ 1$	$31.77\ 0.30$	$32\ 0.7\ 1.4$	4.4	1.24	19.2
N5845	226.505	1.635	1654	-5	70	0.23	$1.124 \ 0.012 \ 3$	$30.21 \ 0.19 \ 1$	$32.07 \ 0.21$	$14\ 0.6\ 2.4$	3.5	0.83	18.8
N5846	226.622	1.607	1917	-5	70	0.24	$1.227 \ 0.007 \ 8$	$30.59\ 0.19\ 1$	$31.98\ 0.20$	$23\ 0.2\ 3.3$	4.2	1.02	22.0
N5866	226.626	55.763	754	-1	0	0.06	$1.121 \ 0.009 \ 4$	$29.05 \ 0.10 \ 3$	$30.93 \ 0.12$	$38\ 0.6\ 2.3$	5.8	0.87	20.4
N5898	229.555	-24.097	2284	-5	71	0.63	$1.169 \ 0.009 \ 5$	$30.67 \ 0.25 \ 1$	$32.32 \ 0.26$	$33\ 0.4\ 1.8$	2.9	2.12	21.1
N5903	229.651	-24.068	2711	-5	71	0.64	$1.142\ 0.011\ 4$	$30.87 \ 0.22 \ 1$	$32.65\ 0.23$	$24\ 0.3\ 2.4$	1.3	2.28	21.5
I1153	239.265	48.168	803	-2	0	0.08	$1.197 \ 0.011 \ 3$	$29.75 \ 0.19 \ 2$	$31.28\ 0.21$	$15\ 0.4\ 2.9$	5.2	0.83	18.4
N6017	239.314	5.998	1921	0	0	0.23	$1.092 \ 0.011 \ 2$	$30.37 \ 0.31 \ 1$	$32.37\ 0.31$	$16\ 0.7\ 1.4$	1.3	1.96	18.5
N6548	271.496	18.587	2088	-2	0	0.35	$1.244 \ 0.009 \ 3$	$30.50 \ 0.20 \ 2$	$31.81\ 0.21$	$34 \ 0.6 \ 2.6$	1.9	1.77	21.1
N6673	281.279	-62.297	1128	-4	78	0.46	$1.189\ 0.019\ 1$	$28.61 \ 0.20 \ 1$	$30.18\ 0.23$	$29\ 0.6\ 1.3$	3.2	1.38	18.1
N6703	281.829	45.551	2244	-3	0	0.38	$1.164 \ 0.006 \ 9$	$30.45 \ 0.29 \ 3$	$32.13\ 0.29$	$20 \ 0.5 \ 2.0$	1.3	2.02	21.0
N6684	282.240	-65.174	846	-2	0	0.29	$1.116 \ 0.015 \ 2$	$28.82\ 0.22\ 1$	$30.72\ 0.24$	$72 \ 0.5 \ 1.1$	4.8	1.07	20.1
I4797	284.122	-54.306	2544	-4	279	0.34	$1.184\ 0.018\ 1$	$30.66\ 0.18\ 1$	$32.24\ 0.20$	$23 \ 0.4 \ 1.8$	2.1	1.96	20.6
I4889	296.316	-54.344	2393	-5	77	0.23	$1.137 \ 0.016 \ 2$	$30.54 \ 0.13 \ 1$	$32.33\ 0.16$	$20\ 0.4\ 3.0$	2.2	1.77	20.7
N6869	300.150	66.217	2603	-2	0	0.79	$1.164 \ 0.007 \ 5$	$30.86\ 0.21\ 1$	$32.53\ 0.22$	$20 \ 0.5 \ 2.0$	1.4	2.34	20.7
N6851	300.890	-48.284	2914	-5	80	0.20	$1.137 \ 0.016 \ 3$	$30.99\ 0.19\ 1$	$32.79\ 0.21$	$20\ 0.4\ 3.0$	0.7	2.04	20.4
N6861	301.830	-48.370	2687	-3	80	0.23	$1.221 \ 0.019 \ 2$	$30.82 \ 0.35 \ 1$	$32.24\ 0.36$	$32 \ 0.5 \ 1.9$	1.2	2.47	21.2
N6909	306.911	-47.026	2600	-4	80	0.16	$1.064 \ 0.020 \ 2$	$30.63 \ 0.12 \ 2$	$32.75\ 0.16$	$19\ 0.4\ 3.0$	1.9	2.00	19.9
N7029	317.968	-49.283	2645	-5	83	0.16	$1.138 \ 0.032 \ 1$	$31.13\ 0.46\ 1$	$32.92\ 0.49$	$32 \ 0.5 \ 1.9$	1.4	2.27	20.6
N7041	319.136	-48.364	1697	-3	83	0.17	$1.139 \ 0.055 \ 2$	$30.27 \ 0.18 \ 1$	$32.05\ 0.31$	$37 \ 0.4 \ 1.6$	3.2	1.66	20.2
N7049	319.751	-48.564	1977	-2	83	0.24	$1.174 \ 0.033 \ 1$	$30.75 \ 0.15 \ 1$	$32.38\ 0.22$	$55 \ 0.5 \ 2.1$	2.8	1.58	21.8
N7097	325.056	-42.540	2184	-5	267	0.09	$1.176 \ 0.022 \ 2$	$30.93 \ 0.18 \ 1$	$32.55\ 0.21$	$29\ 0.2\ 2.0$	3.7	1.55	20.2
N7144	328.179	-48.254	1722	-5	84	0.09	$1.161 \ 0.009 \ 5$	$30.26 \ 0.10 \ 3$	$31.95\ 0.12$	$33\ 0.2\ 1.9$	3.1	1.65	20.7
N7145	328.334	-47.882	1673	-5	84	0.09	$1.133 \ 0.016 \ 2$	30.04 0.19 1	$31.85\ 0.21$	$25\ 0.3\ 2.4$	2.5	1.76	20.1
N7173	330.515	-31.974	2225	-4	85	0.11	$1.150\ 0.017\ 1$	$30.74 \ 0.16 \ 1$	$32.48\ 0.19$	$21\ 0.3\ 2.8$	2.8	1.89	19.9
N7168	330.530	-51.742	2563	-5	102	0.10	$1.184 \ 0.022 \ 2$	$31.14\ 0.21\ 1$	$32.72\ 0.24$	$29\ 0.2\ 2.0$	1.8	2.36	20.4
N7180	330.576	-20.547	1164	-2	265	0.14	$1.109 \ 0.009 \ 4$	$29.34 \ 0.25 \ 2$	$31.26\ 0.26$	$23 \ 0.4 \ 1.7$	3.7	1.35	17.8
N7185	330.734	-20.471	1523	-3	265	0.14	1.080 0.012 2	29.45 0.36 1	$31.51\ 0.37$	30 0.6 1.3	1.5	2.18	18.5
N7196	331.478	-50.120	2813	-5	102	0.09	1.211 0.022 2	31.80 0.28 1	33.27 0.30	31 0.2 1.9	2.5	1.86	21.7
N7192	331.708	-64.316	2764	-4	0	0.15	1.174 0.032 1	31.26 0.28 1	32.89 0.32	27 0.3 2.2	1.0	2.60	21.2
N7200	331.788	-49.996	2702	-4	102	0.08	1.183 0.018 3	31.12 0.31 1	32.71 0.32	16 0.5 1.9	2.6	2.03	19.2
N7280	336.615	16.149	1542	-1	0	0.24	1.105 0.009 3	29.98 0.21 1	31.93 0.22	32 0.7 1.4	2.7	1.67	19.1
N7302	338.100	-14.117	2242	-3	0	0.30	1.126 0.016 3	30.03 0.19 1	31.88 0.21	17 0.6 1.3	1.0	2.33	19.2
N7331	339.272	34.419	492	3	0	0.39	1.120 0.017 1	28.72 0.14 1	30.59 0.17	115 0.8 1.5	9.3	0.36	20.9
N7332	339.352	23.798	853	-2	0	0.16	1.107 0.008 4	29.88 0.19 3	31.81 0.20	27 0.6 1.6	7.5	0.61	20.1
I1459	344.290		1350	-5	231		1.194 0.018 1			54 0.3 2.2		1.49	22.2
N7457 N7454	345.250	30.144	478	-3			1.104 0.009 3			$30\ 0.2\ 2.6$			18.8
N7454 N7507	345.278	16.390	1637	-5	232	0.34	1.123 0.012 4	30.03 0.29 2	$31.89\ 0.30$	$23\ 0.5\ 1.9$	3.5	1.23	19.6
N7507	348.032	-28.541	1240	-5	243	0.21	1.196 0.009 4	30.45 0.15 1	31.99 0.17	$35\ 0.2\ 1.7$		1.20	21.8
N7619	350.061	8.206	3370	-5	87	0.35	1.229 0.009 3	32.23 0.31 2	33.62 0.31	$25\ 0.4\ 3.5$	2.1	2.46	22.9
I5328 N7742		-45.017	2902	-5	0		1.173 0.023 2	31.26 0.10 2	$32.89\ 0.15$		1.6	2.67	21.2
N7743 N7796	$356.090 \\ 359.749$	9.934	1283 3078	-1	0 0	0.31	$\begin{array}{c} 1.080 \ 0.009 \ 3 \\ 1.230 \ 0.022 \ 2 \end{array}$	$\begin{array}{c} 29.53 \ 0.15 \ 1 \\ 32.11 \ 0.38 \ 1 \end{array}$	$31.58\ 0.17$ $33.49\ 0.40$	$14\ 0.4\ 1.6$ $23\ 0.3\ 2.5$	4.1	$1.03 \\ 2.43$	$19.6 \\ 22.1$
111190	553.149	-55.457	3078	-4	0	0.04	1.230 0.022 2	52.11 0.36 1	JJ.4J U.4U	20 0.0 2.0	0.0	2.40	44.1

TABLE 2 UNCERTAIN SBF DATA

Galaxy	RA	Dec	v_{CMB}	Т	Grp	A_B	(V-I)	\overline{m}_I	(m-M)	$\langle r \rangle$	Q	PD	\overline{N}_{I}
N1331	51.618	-21.356	1173	-5	31	0.13	0	$29.73\ 0.32\ 1$	31.80 0.37	$21 \ 0.7 \ 1.4$	3.6	1.65	17.6
N1521	62.079	-21.052	4070	-5	0	0.18	$1.152 \ 0.029 \ 1$	$32.41 \ 0.36 \ 1$	$34.14\ 0.38$	$21 \ 0.3 \ 2.8$	0.2	2.81	22.1
N1700	74.234	-4.868	3844	-5	100	0.19	$1.163 \ 0.011 \ 4$	$31.54\ 0.14\ 1$	$33.23\ 0.16$	$26\ 0.3\ 2.2$	0.6	2.88	21.7
N3413	162.838	32.768	917	-2	0	0.10	$0.733 \ 0.015 \ 1$	$27.44\ 0.23\ 1$	$31.05 \ 0.24$	$18 \ 0.5 \ 1.9$	4.7	0.78	16.2
N3522	166.669	20.086	1590	-5	0	0.10	0	$30.02 \ 0.21 \ 1$	$32.03\ 0.28$	$18 \ 0.5 \ 2.0$	3.2	1.30	18.1
N3962	178.666	-13.973	2192	-5	244	0.20	$1.145 \ 0.023 \ 1$	$30.98\ 0.48\ 1$	$32.74\ 0.49$	$36\ 0.4\ 1.7$	0.8	2.85	21.8
N4168	183.069	13.207	2653	-5	0	0.16	$1.132 \ 0.015 \ 1$	$30.63\ 0.41\ 1$	$32.45\ 0.42$	$19\ 0.6\ 2.3$	-0.4	2.31	20.8
N4233	184.277	7.623	2726	-2	150	0.10	$1.191 \ 0.015 \ 1$	$31.09\ 0.93\ 1$	$32.65 \ 0.94$	$32 \ 0.7 \ 1.4$	-0.6	2.43	20.3
N4281	185.090	5.387	3089	-1	150	0.09	$1.167 \ 0.015 \ 1$	$30.28 \ 0.26 \ 1$	$31.94\ 0.28$	$27 \ 0.3 \ 2.6$	-0.1	2.22	20.3
N4627	190.499	32.575	1102	-5	248	0.07	$0.911 \ 0.015 \ 1$	$27.04\ 0.13\ 1$	$29.86 \ 0.15$	$27 \ 0.2 \ 1.6$	3.4	1.32	15.4
N4767	193.472	-39.714	3298	-5	58	0.46	$1.175 \ 0.028 \ 2$	$30.95 \ 0.21 \ 1$	$32.58\ 0.25$	$19\ 0.3\ 2.2$	1.0	2.80	20.8
N5011	198.216	-43.097	3371	-5	62	0.43	$1.189\ 0.027\ 1$	$31.54\ 0.18\ 1$	$33.11 \ 0.22$	$22 \ 0.3 \ 2.7$	0.9	2.73	22.0
N5193	202.973	-33.235	3932	-5	64	0.24	$1.164 \ 0.034 \ 1$	$30.99 \ 0.25 \ 2$	$32.66\ 0.29$	$20 \ 0.3 \ 3.0$	0.0	2.91	20.6
N5869	227.455	0.470	2314	-2	70	0.23	$1.161 \ 0.014 \ 5$	$30.28\ 1.22\ 1$	$31.98 \ 1.22$	$8\ 0.7\ 1.3$	-0.1	2.24	19.7
N6702	281.741	45.707	4600	-5	0	0.47	$1.149\ 0.006\ 8$	$31.76\ 0.23\ 1$	$33.51 \ 0.24$	$13 \ 0.4 \ 2.9$	0.4	2.71	21.1
I4943	301.618	-48.374	2799	-5	80	0.22	$1.133 \ 0.023 \ 2$	$30.67 \ 0.15 \ 2$	$32.48\ 0.19$	$15 \ 0.5 \ 1.9$	1.4	2.80	19.2
N6868	302.474	-48.379	2742	-5	80	0.24	$1.230 \ 0.009 \ 4$	$30.76\ 0.24\ 1$	$32.14\ 0.25$	$26\ 0.3\ 2.3$	0.3	2.77	21.4
I5269	344.425	-36.017	1846	-2	231	0.07	0	$30.15 \ 0.24 \ 1$	$32.02\ 0.30$	$22 \ 0.7 \ 1.4$	1.8	2.40	19.1
N7562	348.989	6.688	3231	-5	87	0.45	1.187 0.018 1	$32.22\ 0.83\ 1$	33.79 0.84	$32 \ 0.7 \ 1.4$	0.2	2.97	22.0

TABLE 3 SBF Color Data

Galaxy	$\langle r \rangle$	\overline{m}_V	\overline{m}_R	\overline{m}_I	(V-I)	$\overline{m}_V - \overline{m}_R$	$\overline{m}_V - \overline{m}_I$
N0147		24.51 0.09	23.39 0.09	22.29 0.09	1.030	$1.12 \ 0.12$	$2.22 \ 0.12$
N0185		$24.38 \ 0.11$	$23.21 \ 0.09$	$21.98 \ 0.08$	1.023	$1.18\ 0.14$	$2.40\ 0.14$
N0205	8	$23.72\ 0.17$	$23.22 \ 0.18$	$22.26\ 0.17$	0.845	$0.50 \ 0.24$	$1.46\ 0.24$
N0205	16	$24.32 \ 0.16$	$23.53 \ 0.10$	$22.28\ 0.08$	0.895	0.79 0.19	$2.04 \ 0.18$
N0205	33	$24.60\ 0.09$	$23.60 \ 0.09$	$22.35\ 0.08$	0.965	$1.00\ 0.12$	$2.25 \ 0.12$
N0205	66	$24.77 \ 0.08$	$23.67 \ 0.08$	$22.43\ 0.08$	0.995	$1.10\ 0.11$	$2.34\ 0.11$
N0205	132	$24.77 \ 0.08$	$23.67 \ 0.08$	$22.45\ 0.08$	0.985	$1.10\ 0.11$	$2.32 \ 0.11$
N0221		$25.43\ 0.09$	$24.20 \ 0.09$	$22.84\ 0.09$	1.139	$1.22\ 0.12$	$2.59\ 0.12$
N0224		$25.51 \ 0.09$	$24.53 \ 0.09$	$22.96\ 0.09$	1.233	$0.98 \ 0.12$	$2.54 \ 0.12$
N0404		$28.13\ 0.13$	$26.99 \ 0.09$	$25.48\ 0.09$	1.063	$1.14\ 0.16$	$2.65 \ 0.16$

Group	Example	RA	Dec	v_h	7S#	(m-M)	D	Ν
LocalCroup	N0224	10.0	41.0	-300	282	24.48 0.05	0.79 0.02	2
LocalGroup								_
Cetus	N0636	24.2	-7.8	1800	26	31.97 0.09	24.8 1.1	5
N1023	N1023	37.0	35.0	650	0	30.00 0.11	10.0 0.5	4
Eridanus	N1407	53.0	-21.0	1700	32	32.00 0.08	$25.1 \ 1.0$	7
Fornax	N1399	54.1	-35.6	1400	31	$31.49\ 0.04$	$19.9 \ 0.4$	26
Dorado	N1549	63.7	-55.7	1300	211	$31.34\ 0.08$	$18.5 \ 0.7$	6
M81	N3031	147.9	69.3	-40	299	$28.01 \ 0.12$	$4.0 \ 0.2$	2
LeoIII	N3193	153.9	22.1	1400	45	$32.38\ 0.15$	$29.9 \ 2.2$	2
LeoI	N3379	161.3	12.8	900	57	30.22 0.06	$11.1 \ 0.3$	5
LeoII	N3607	168.6	18.3	950	48	$31.69\ 0.08$	21.8 0.9	5
UMa	N3928	180.0	47.0	900	155	$30.84 \ 0.10$	$14.7 \ 0.8$	6
N4125	N4125	181.4	65.5	1300	54	$31.82\ 0.17$	$23.1 \ 2.0$	3
ComaI	N4278	184.4	29.6	1000	55	$31.07 \ 0.10$	$16.4 \ 0.8$	4
N4386	N4386	185.6	75.8	1650	98	$31.87 \ 0.17$	$23.6 \ 2.0$	3
Virgo	N4486	187.1	12.7	1150	56	$31.15\ 0.03$	$17.0 \ 0.3$	31
ComaII	N4494	187.2	26.1	1350	235	$31.14\ 0.09$	$16.9 \ 0.8$	3
Centaurus	N4696	191.5	-41.0	3000	58	32.64 0.08	$33.8 \ 1.4$	9
N5011	N5011	197.5	-42.8	3100	62	$33.28\ 0.14$	$45.3 \ 3.1$	2
CenA	N5128	200.0	-39.0	550	226	$28.06\ 0.11$	$4.1 \ 0.2$	2
N5322	N5322	212.5	57.0	2000	254	32.29 0.15	$28.7 \ 2.2$	4
N5846	N5846	226.0	1.8	1700	70	$32.17 \ 0.09$	$27.1 \ 1.2$	5
Telescopium	N6868	301.6	-48.5	2900	80	$32.57 \ 0.10$	$32.7 \ 1.6$	5
N7331	N7457	338.7	34.2	800	0	30.60 0.14	$13.2 \ 0.9$	2

TABLE 4 SBF GROUPS