Small Stickers, Big Meanings: A Multilingual Sticker Semantic Understanding Dataset with a Gamified Approach

Heng Er Metilda Chee xxe23@mails.tsinghua.edu.cn DCST, Tsinghua University, China. Quan Cheng Laboratory, China. Jiayin Wang JiayinWangTHU@gmail.com DCST, Tsinghua University China Zhiqiang Guo georgeguo.gzq.cn@gmail.com DCST, Tsinghua University China

Weizhi Ma* mawz@tsinghua.edu.cn AIR, Tsinghua University China Min Zhang* z-m@tsinghua.edu.cn DCST, Tsinghua University, China. Quan Cheng Laboratory, China.

frustration, or sarcasm might be easily achieved with a single sticker (e.g., Fig. 1), but would require a verbose textual explanation. Sticker queries often involve a rich interplay of modalities—such as sound (e.g., "bleh bleh bleh"), action ("ghost face"), emotion ("whatever"), culture ("nenenipoopoo"), thought ("can't do nothing"), and tone. These phenomena are observed across both Chinese and English contexts. Generating such queries requires cultural sensitivity, contextual understanding, and linguistic precision—capabilities that even advanced vision-language models (VLMs) struggle to replicate. Sticker query generation is prone to hallucinations, and typical models often fail to grasp the subtle social and emotional layers stickers encode.

Abstract

Stickers, though small, are a highly condensed form of visual expression, ubiquitous across messaging platforms and embraced by diverse cultures, genders, and age groups. Despite their popularity, sticker retrieval remains an underexplored task due to the significant human effort and subjectivity involved in constructing high-quality sticker query datasets. Although large language models (LLMs) excel at general NLP tasks, they falter when confronted with the nuanced, intangible, and highly specific nature of sticker query generation.

To address this challenge, we propose a threefold solution. First, we introduce Sticktionary, a gamified annotation framework designed to gather diverse, high-quality, and contextually resonant sticker queries. Second, we present StickerQueries, a multilingual sticker query dataset containing 1,115 English and 615 Chinese queries, annotated by over 60 contributors across 60+ hours. Lastly, Through extensive quantitative and qualitative evaluation, we demonstrate that our approach significantly enhances query generation quality, retrieval accuracy, and semantic understanding in the sticker domain. To support future research, we publicly release our multilingual dataset¹ along with two fine-tuned query generation models²³.

Keywords

Resource, Sticker Retrieval, Sticker Query Generation.

1 Introduction

Stickers have become an integral component of modern digital communication. Widely used across diverse demographics—spanning genders, cultures, and age groups—they enrich messaging experiences by conveying emotions, reactions, and humor in a compact, expressive format. While several sticker datasets have been developed, few resources focus on the task of sticker retrieval, despite its centrality in real-world applications. This gap is largely due to the intensive human effort required to create high-quality datasets, and the challenges of interpreting and formalizing the rich semantics embedded in sticker use.

Despite their small size, stickers are capable of conveying deeply nuanced human emotions. For instance, expressing mild annoyance,

*Corresponding authors.

Base VLM Model User Search Queries "angry"

Sticker Query Generation: Base VLM Model vs. User

English

"pissed "ghost face . 'face painting''🗙 whatever "birthday' "can't do nothing" "face paint" Y 'nenenipoopoo' Chinese Base VLM Model User Search Queries Sticker "小猫" (kitten) '略略略" (lueluelue) "独角兽角"(unicorn) "舔舌头" (lick tongue) "吐舌头" (stick tongue out) " (lelele) "啦啦啦啦" (lalala) "卡通形象" (cartoon) "可爱" (cute) "不想听你说 (do not want to listen) "表情包" (sticker) 不听不听" (not listening)

Figure 1: Base VLM models are unable to understand and generate accurate sticker search queries, which requires depth and precision, oftentimes hallucinating. This persists in both English and Chinese languages.

To address these limitations, we introduce StickerQueries, a multilingual sticker query dataset for understanding and retrieving stickers in context. We summarize our contributions in the following:

(1) We propose Sticktionary, a gamified annotation framework that encourages contributors to create expressive, contextrich sticker queries through an engaging game-based interface. This design fosters the generation of high-quality and semantically resonant queries.

¹https://huggingface.co/datasets/metchee/sticker-queries

²https://huggingface.co/metchee/sticker-query-generator-en

³https://huggingface.co/metchee/sticker-query-generator-zh

- (2) We construct and release StickerQueries, a dataset consisting of 1,115 English and 615 Chinese queries, annotated by over 60 contributors with more than 60 hours of effort. We also release two fine-tuned query generation models on Hugging Face.
- (3) Through extensive experiments, we demonstrate significant improvements in sticker retrieval and query generation performance, underscoring the effectiveness of our dataset and methodology.

2 Related Work

With the onset of instant messaging, we have observed significant advancements in sticker dataset retrieval. However, given the complexity and diversity of sticker tasks, existing datasets still represent only the tip of the iceberg. We broadly categorize these datasets into four groups: sticker dialogues, sticker sentiment analysis, basic sticker collections, and sticker queries.

Sticker dialogues typically consist of truncated conversations designed to support sticker retrieval or recommendation [3, 10–12, 20, 26, 29], whereas U-Sticker [5] uniquely provides continuous user information, temporal context, and domain-specific sticker conversations. Among these, several datasets are publicly available, while others remain private or unavailable.

Sticker sentiment datasets focus on predicting the sentiment conveyed by stickers, either as binary positive/negative labels [13] or more fine-grained classifications [23]. Some, like Sticker820K [38], also include supplementary information such as OCR text and descriptive metadata. Within this category, SER30K is publicly accessible, while others are not.

Basic sticker collections mainly provide raw sticker images or GIFs for general usage or generation tasks. Examples include ChineseB2B [39], which offers a large collection of sticker images, TGIF [19] for GIF captioning, and the recently introduced VSD2M [35], an animated sticker dataset intended for sticker generation.

Finally, sticker queries datasets are critical as they capture the underlying intention behind sticker usage through condensed, highly precise keywords or search queries. Unfortunately, datasets like StickerTag [30] and PerSRV [6] are not publicly available for analysis. Though PerSRV [6] provides an open source model, their training is limited purely to Chinese queries, restricting its applicability to English-language research. With contrasting cultural nuances, naive translation between languages fails to adequately capture sticker usage intentions. Our StickerQueries dataset addresses these gaps by providing bilingual (English and Chinese) queries crafted by native speakers, thereby bridging the semantic understanding of stickers across diverse cultural contexts and enabling more effective retrieval and recommendation systems.

2.1 Sticker Semantic Understanding

2.2 Image Captioning

Recent models like BLIP and BLIP-2 [16, 18], as well as GIT [31] and OFASys [33], have advanced image captioning through large-scale vision-language pretraining and unified generative modeling. VinVL [36] and PaLI [7] further improve visual representations and multilingual capabilities. While these models produce accurate and fluent descriptions, they focus mainly on tangible visual semantics.

In contrast, sticker search revolves around emotional expression, which traditional captioning models are not designed to capture, making them inadequate for emotion-driven query generation.

2.3 Large Language Model for Sticker Semantic Understanding

Large Language Models (LLMs), such as ChatGPT, LLaMA, and their multimodal extensions [1, 2, 4, 8, 17, 18, 22, 27, 32, 40], have shown strong capabilities in integrating visual and textual information. Models like Flamingo and InstructBLIP introduce cross-modal alignment mechanisms, while BLIP, MiniGPT, and LLaVA variants connect frozen vision encoders with LLMs to enable richer multimodal understanding. These models hold promise for sticker semantics, where emotional and contextual cues are key. However, vanilla LLMs still struggle to generate intent-aligned sticker queries. Per-SRV [6] demonstrates this gap, showing that supervised fine-tuning is needed but its robustness across languages remains largely questionable. This highlights the necessity for a sticker query dataset which can improve sticker understanding and retrieval tasks.

2.4 Games with a Purpose (GWAP)

GWAP leverages human engagement through gameplay [28] and the low-pressure environment makes it particularly effective in gathering emotionally rich or subjective data which is often difficult to obtain through traditional annotation pipelines. Methodologies include output-agreement games, games, where players independently try to generate the same label for an input, encouraging consensus on common interpretations; inversion-problem games, where one player describes an item and the other guesses it, capturing descriptive and emotionally resonant cues; and input-agreement games, where players judge whether they received the same input, supporting perceptual or semantic similarity annotations [15]. GWAPs are especially effective and enjoyable, especially when combined with engaging visual effects, to enhance data quality. This makes them ideal for the sticker annotation task.

3 Motivation and Goals

3.1 Sticker Usage Behavior Survey

To better understand user sticker usage behavior, we conducted a survey covering variables such as age, primary language, average number of text messages sent before a sticker is used, the number of stickers used per day, and the motivations behind sticker usage.

We collected a total of **192** responses from a linguistically diverse user base and present our findings here. Interestingly, both genders reported the same average daily sticker usage—approximately **7.55 stickers per day**. While younger users generally tend to send more stickers, users across all age groups expressed genuine enjoyment in using them. On average, participants reported **sending a sticker every four text messages**. Notably, **none of the 192 respondents reported zero sticker usage**, underscoring the ubiquity of stickers in digital communication.

As shown in Fig 2, the most common reason for using stickers is emotional expression, such as conveying feelings like happiness, sadness, or confusion. While this was the most dominant purpose Small Stickers, Big Meanings: A Multilingual Sticker Semantic Understanding Dataset with a Gamified Approach

Table 1: Comparison of sticker query datasets sorted by year. Datasets	s supporting English queries and publicly available are
highlighted in bold. Until now, no sticker intention dataset has been p	publicly available except our proposed StickerQueries.

Dataset	Year	Description	Pub. Avail?	Have Queries?	Query Language?	Native English Query?
Sticker Dialogues						
SRS, PESRS [11, 12]	2020	Sticker dialogues.	×	×	×	X
MOD [10]	2021	Sticker dialogues	1	×	×	×
StickerInt [20]	2024	Sticker dialogues	×	×	×	X
MCDSCS [26]	2024	Sticker dialogues.	1	×	×	X
STICKERCONV[3]	2024	Simulated sticker dialogues.	1	×	X	×
U-Sticker [5]	2025	Continuous sticker dialogues.	1	×	X	X
MultiChat [29]	2025	Sticker dialogues.	1	×	×	×
		St	icker Sentiment	Analysis		
CSMSA [13]	2022	Sticker sentiment.	×	×	×	X
Sticker820K [38]	2023	Sticker sentiment.	×	×	×	X
SER30K [23]	2022	Sticker sentiment.	1	×	×	×
Basic Sticker Collections						
ChineseB2B [39]	2000	Sticker images.	1	×	×	X
TGIF [19]	2016	GIF captioning.	1	×	×	X
VSD2M [35]	2025	Animated sticker dataset.	1	×	×	×
			Sticker Quer	ries		
StickerTag [30]	2024	Sticker-tag.	×	Unknown	Unknown	Unknown
PerSRV [6]	2024	Sticker search query.	×	1	ZH	×
StickerQueries	2025	Sticker search query.	1	1	EN, ZH	✓

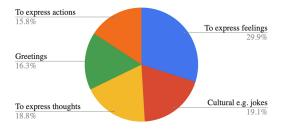


Figure 2: Emotional expression emerged as the most common reason for using stickers, while other motivations—such as actions, greetings and thoughts—were mentioned with relatively equal frequency.

cited by participants, other motivations were mentioned with relatively equal frequency. Users also mentioned using stickers for politeness or to clarify tone. These diverse uses reflect the rich communicative potential of stickers, not only do stickers enhance conversations but also make digital interactions more expressive, nuanced, and enjoyable. In light of these insights, it becomes clear that stickers play a pivotal role in digital communication—used frequently, across age groups, and for a wide range of expressive functions. The universality and versatility of sticker usage reveal a communication tool that is both culturally rich and deeply embedded in everyday interaction. With a vast and engaged user base, and an array of meaningful use cases, further exploration into sticker behavior holds tremendous potential—not only to advance humancomputer interaction but to enrich how we understand and design for user expression.

3.2 Dataset Goals

With this motivation in mind, we intend to develop the first multilingual sticker queries dataset publicably available. We establish the following goals.

- FAIR Compliance [34]: Ensure the dataset is openly accessible, well-documented, and licensed for reproducibility and reuse.
- Natural Associations: Focus on commonly used stickers and intuitive textual expressions, avoiding overly niche or esoteric cases.
- Multilingual Coverage: Move beyond direct translations to include culturally and contextually appropriate expressions.
- High Quality Representative Queries: Capture expressions used by native speakers, including local slang and region-specific terms (e.g., "savage").
- Diverse Expressions: Reflect varied phrasing for similar intents (e.g., "haha," "lol," "lmao").
- **Resonant Queries**: Ensure queries are broadly understandable and relatable, not limited to a narrow subgroup.

4 Sticktionary: Game-Based Sticker Semantics Annotation Framework

4.1 Game Design

Notably, collecting high-quality representative queries, diverse expressions, and broadly resonant phrases is particularly challenging in traditional annotation pipelines. Agreeableness is especially difficult to model since sticker search is subjective, and ensuring high-quality representation often demands significant annotator

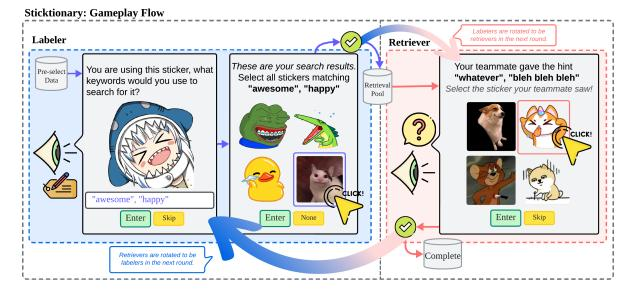


Figure 3: Sticktionary: A game-based framework for sticker semantics annotation. Players are randomly assigned initial roles and alternate between labeling and retrieving—annotating stickers with textual hints and identifying stickers based on those hints. Tasks are drawn from a curated pool and may be skipped. Annotated stickers enter a temporary retrieval pool, and successful retrievals mark task completion.

effort and attention, potentially prolonging the annotation process. To address these challenges, we leverage the engaging and expressive visual modality of stickers and propose a game-based annotation framework, **Sticktionary**, illustrated in Fig 3, is inspired by the GWAP paradigm. Sticktionary features two alternating roles—*labeler* and *retriever*—designed to collect and evaluate sticker search queries through interactive and enjoyable gameplay.

Labeler In each round, the labeler is shown a sticker and asked imagine themselves searching for the sticker, in which they they are expected to key in search queries. Then, their queries are used to search and a preliminary sticker result is shown. This imaginative state prevents player from merely describing the features of the sticker. Based on this, they may revise their queries accordingly. Players are also instructed to avoid repetitive search queries, and purely visual descriptions.

Retriever The retriever then receives the labeler's queries and must identify the correct sticker from a set of candidates, selecting and ranking up to three. Additionally, retrievers may optionally contribute new query suggestions for any sticker they feel confident about, encouraging the organic collection of emotionally resonant or imaginative queries. The outcome of the retrieval (successful or not) is shared with the labeler as feedback to refine future queries. Should the players feel that either task is too challenging they can choose to skip.

Ensuring Quality Sticktionary's alternating roles naturally sustain attention and reduce fatigue, promoting higher quality annotations. The point-based system turns precision into reward which further motivates players to craft high quality annotations.

Ensuring Resonance Intuitively, if one player's query guides another to the correct sticker, it's a strong indicator of shared understanding and a resonant query. In addition, real-time feedback

loops nudge players toward phrasing that feels universally intuitive, rather than overly niche or idiosyncratic.

Ensuring Diversity Lastly, the involvement of more than one round of annotation can ensure diversity and variety. Likewise, if queries can be effectively retrieved, their quality can be ensured.

These mechanisms function in tandem rather than isolation. The built-in game design's role-switching, feedback loops, and incentive structures collectively ensure that the collected annotations are not only of high quality, but also diverse and widely resonant.

4.2 Game Settings

4.2.1 *Player Recruitment.* We recruit participants by incentivizing top performers with themed prizes featuring the university's mascot panda, along with a participation reward of 30 RMB for completing an observable annotation session.

4.2.2 Data Selection. To ensure the goal of natural sticker associations, we select messages preceded by at least twenty words of dialogue, filtering out command-driven interactions and exchanges dominated by brief replies. This ensures that the stickers appear in expressive, emotionally grounded contexts. We apply these filters to the U-Sticker dataset [5], followed by a manual review. The final collection consists of 1,136 non-duplicated conversations, each curated for contextual richness and intuitive alignment.

4.3 Game Statistics

In total, we observed 60 hours worth of gameplay sessions which involved over 40 English players and 22 Chinese players. Table 3 provides a comprehensive snapshot of participant engagement and workload distribution across labeling and retrieval activities.

Conference '25, ,

Small Stickers, Big Meanings: A Multilingual Sticker Semantic Understanding Dataset with a Gamified Approach

Table 2: Summary of player participation and task distribution across English and Chinese versions of the game after outlier removal. The dataset reflects contributions from over 62 players and approximately 60 hours of gameplay.

Metric	English	Chinese
# Label-role players	42	18
# Retrieval-role players	43	17
Avg. tasks per label user	61.1	78.7
Avg. tasks per retrieve user	55.0	68.5

For successfully retrieved samples, we append them directly. Failures undergo manual review, where most ill retrievals stem from a flood of semantically similar stickers—making retrieval results actually reasonable and acceptable. Inaccurate queries are discarded. Lastly, obvious spelling errors are corrected.

5 StickerQuery

5.1 Statistics

Table 3: StickerQuery comprises over 1,700 multilingual sticker-query pairs, each annotated by at least two annotators, offering a rich, diverse set of natural expressions.

Metric	English	Chinese
Unique sticker query pair	1,116	615
Unique terms	5,347	1,944
Avg. # queries per sticker	6.77	4.60

Table 3 presents overview of the StickerQuery dataset statistics, highlighting its scale, linguistic diversity, and annotation coverage. For the following steps, we use Jieba for Chinese tokenization [14].



Figure 4: Word cloud of the English StickerQueries, feelings dominate the visual.

We find that emotional expressions dominate sticker queries: 9 of the top 10 entries in both English and Chinese pertain to feelings rather than actions or visuals (Figures 5 and 7). This aligns with the idea that users are often driven by internal emotional states when searching, rather than external depictions.

Interestingly, although survey participants emphasized actionoriented queries, annotation patterns reveal a stronger inclination

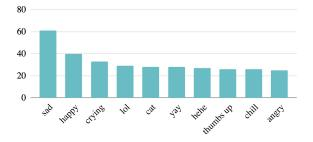


Figure 5: Frequency distribution of the top 10 most common English query words in the StickerQueries dataset.

toward emotional resonance—affirming the sticker's role as an affective medium. While English and Chinese users show largely parallel emotional vocabularies, terms like lol, chill, and zen emerge as uniquely English, suggesting subtle cultural inflections in how emotion is expressed across languages.



Figure 6: Word cloud of the Chinese StickerQueries, feelings dominate the visual.

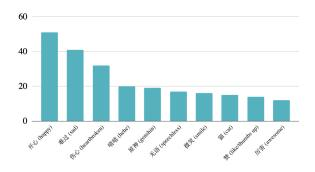


Figure 7: Top 10 most common Chinese query words in the StickerQueries dataset, showing the expressions trends.

5.2 Interannotator Similarity

We use the pretrained BERT-base models released by Google for English [9] and Chinese to compute both cosine similarity and BERTScore [37] between query annotations. ROUGE-1, ROUGE-2, and ROUGE-L [21] are also reported for comparison with traditional string-based metrics. Table 4: Multilingual sticker query similarity evaluation. BLEU and ROUGE are low due to short queries, while BERTbased and cosine similarity show higher semantic alignment.

Metric	En	Zh
BLEU [24]:	0.0756	0.0132
ROUGE-2:	0.1524	0.0034
ROUGE-L:	0.2796	0.0195
CosineSim:	0.7131	0.7728
BERTScore (P) [37]	0.6710	0.7061
BERTScore (R)	0.6666	0.6983
BERTScore (F1)	0.6628	0.6986

5.2.1 English Annotations. English annotations show higher lexical overlap, with BLEU (0.0756) and ROUGE scores (e.g., ROUGE-1: 0.3019), indicating strong n-gram similarity. Semantic metrics also confirm good meaning alignment (cosine: 0.7131, BERT F1: 0.6628).

5.2.2 Chinese Annotations. Chinese annotations score lower on lexical metrics (BLEU: 0.0132, ROUGE-1: 0.0195), likely due to greater paraphrasing. However, they achieve higher semantic similarity (cosine: 0.7728, BERT F1: 0.6986), indicating strong meaning preservation despite fewer surface overlaps.

Following prior work [37], a BERTScore F1 above 0.65 indicates moderate semantic agreement in open-ended generation tasks. Our dataset achieves 0.66–0.70, validating the reliability of annotations while retaining expressive diversity.

6 Applications

6.1 Query Generation

We split the data into 20% test and 80% training sets and fine-tuned LLaVA-1.5B-7B, a moderately sized vision-language model, on our StickerQueries dataset.

Table 5: Performance of LLaVA-1.5-7B on StickerQueries, showing zero-shot vs fine-tuned results. Significant improvements demonstrate effective adaptation to both English and Chinese query generation.

Model	BLEU	ROUGE-2	ROUGE-L	CosSim
English Evaluation				
Zero-Shot	11.08	2.82	19.22	0.778
Fine-Tuned (SFT)	15.62	8.26	27.05	0.811
Improvement ↑%	40.9%	192.5%	40.8%	4.2%
Chinese Evaluation				
Zero-Shot	0.5138	0.0296	2.2584	0.6349
Fine-Tuned (SFT)	6.3432	2.970	24.26	0.7976
Improvement ↑%	1134.6%	9934.5%	974.2%	25.6%

Fine-tuning our StickerLabel dataset leads to clear improvements across all evaluation metrics for both English and Chinese, in particular significant gains in ROUGE scores and cosine similarity. This demonstrates the dataset's effectiveness in enhancing the model's ability to generate accurate, contextually relevant sticker queries.

6.2 Sticker Retrieval

Table 6: Recall@K performance comparison across querygeneration methods.

Model	English		Chinese	
model	R@1/50	$\Delta\%$	R@1/50	Δ%
Context	0.018/0.297	900/129	0.008/0.407	413/12
BLIP2	0.032/0.248	462/174	0.005/0.225	720/102
Vanilla VLM	0.153/0.644	18/6	0.016/0.423	156/8
SFT VLM	0.180/0.680**		0.041/0.455**	

Since we used a 20% test split, we compare three sticker semantic baseline methods for the sticker retrieval task to generate queries.

- **Context:** Take the previous utterance in the context as the query.
- BLIP2 [16]: Generate queries via image captioning.
- Vanilla VLM[22]: Zero-shot query generation with LLaVA-1.5B-7B.
- SFT VLM (Ours): Finetuned LLaVA-1.5B-7B model on StickerQueries dataset [22].

We generate test candidate pools using the above baselines and use BM25 [25] for retrieval. The fine-tuned LLaVA model trained on the StickerQueries dataset achieves the highest Recall@K scores at every cutoff, indicating it generates more accurate and relevant queries for sticker retrieval. Compared to zero-shot baselines like Vanilla VLM, BLIP2 image captions, and direct conversation context, our model provides a significantly stronger candidate pool for BM25 retrieval, underscoring the benefits of domain-specific fine-tuning.

7 Discussion and Future Work

We understand that our dataset is limited and expanding it would likely enhance performance and robustness. Additionally, incorporating more multilingual data and increasing the number of survey respondents could help us to understand sticker usage behavior.

8 Conclusion

In this work, we propose **StickerQueries**, a bilingual benchmark designed to support and evaluate sticker understanding and retrieval in realistic conversational scenarios. By leveraging a gamified annotation process, we build a dataset that captures rich, high-quality queries reflecting the subtle and often culturally grounded semantics of sticker use. Our experiments show that fine-tuning visionlanguage models on this dataset leads to substantial performance improvements in both query generation and retrieval tasks. These findings highlight the limitations of general-purpose models and the need for specialized datasets in high-context, multimodal applications. We believe **StickerQueries** provides a valuable foundation for future work in personalized visual communication, semantic understanding, and cross-lingual sticker interaction. Small Stickers, Big Meanings: A Multilingual Sticker Semantic Understanding Dataset with a Gamified Approach

References

- Josh Achiam, Steven Adler, Sandhini Agarwal, and Others. 2024. GPT-4 Technical Report. arXiv:2303.08774 [cs.CL] https://arxiv.org/abs/2303.08774
- [2] Jean-Baptiste Alayrac, Jeff Donahue, Pauline Luc, Antoine Miech, Iain Barr, Yana Hasson, Karel Lenc, Arthur Mensch, Katherine Millican, Malcolm Reynolds, Roman Ring, Eliza Rutherford, Serkan Cabi, Tengda Han, Zhitao Gong, Sina Samangooei, Marianne Monteiro, Jacob L Menick, Sebastian Borgeaud, Andy Brock, Aida Nematzadeh, Sahand Sharifzadeh, Mikoł aj Bińkowski, Ricardo Barreira, Oriol Vinyals, Andrew Zisserman, and Karén Simonyan. 2022. Flamingo: a Visual Language Model for Few-Shot Learning. In Advances in Neural Information Processing Systems, S. Koyejo, S. Mohamed, A. Agarwal, D. Belgrave, K. Cho, and A. Oh (Eds.), Vol. 35. Curran Associates, Inc., 23716–23736. https://proceedings.neurips.cc/paper_files/paper/2022/file/960a172bc7fbf0177cccbb411a7d800-Paper-Conference.pdf
- [3] Association for Computational Linguistics 2024 and Yiqun Zhang. 2024. STICK-ERCONV: Generating Multimodal Empathetic Responses from Scratch. https: //doi.org/10.48448/6S4N-D973
- [4] Yupeng Chang, Xu Wang, Jindong Wang, Yuan Wu, Linyi Yang, Kaijie Zhu, Hao Chen, Xiaoyuan Yi, Cunxiang Wang, Yidong Wang, et al. 2024. A survey on evaluation of large language models. ACM Transactions on Intelligent Systems and Technology 15, 3 (2024), 1–45.
- [5] Heng Er Metilda Chee, Jiayin Wang, Zhiqiang Guo, Weizhi Ma, Qinglang Guo, and Min Zhang. 2025. A 106K Multi-Topic Multilingual Conversational User Dataset with Emoticons. arXiv:2502.19108 [cs.IR] https://arxiv.org/abs/2502.19108
- [6] Heng Er Metilda Chee, Jiayin Wang, Zhiqiang Guo, Weizhi Ma, and Min Zhang. 2024. PerSRV: Personalized Sticker Retrieval with Vision-Language Model. arXiv preprint arXiv:2410.21801 (2024).
- [7] Yen-Chun Chen et al. 2023. PaLI: A Jointly-Scaled Multilingual Language–Image Model. In CVPR.
- [8] Wenliang Dai, Junnan Li, Dongxu Li, Anthony Meng Huat Tiong, Junqi Zhao, Weisheng Wang, Boyang Li, Pascale Fung, and Steven Hoi. 2024. InstructBLIP: towards general-purpose vision-language models with instruction tuning. In Proceedings of the 37th International Conference on Neural Information Processing Systems (New Orleans, LA, USA) (NIPS '23). Curran Associates Inc., Red Hook, NY, USA, Article 2142, 18 pages.
- [9] Jacob Devlin, Ming-Wei Chang, Kenton Lee, and Kristina Toutanova. 2019. BERT: Pre-training of Deep Bidirectional Transformers for Language Understanding. arXiv preprint arXiv:1810.04805 (2019).
- [10] Zhengcong Fei, Zekang Li, Jinchao Zhang, Yang Feng, and Jie Zhou. 2021. Towards expressive communication with internet memes: A new multimodal conversation dataset and benchmark. arXiv preprint arXiv:2109.01839 (2021).
- [11] Shen Gao, Xiuying Chen, Chang Liu, Li Liu, Dongyan Zhao, and Rui Yan. 2020. Learning to Respond with Stickers: A Framework of Unifying Multi-Modality in Multi-Turn Dialog. In *Proceedings of The Web Conference 2020 (WWW '20)*. 1138–1148. https://doi.org/10.1145/3366423.3380191
- [12] Shen Gao, Xiuying Chen, Li Liu, Dongyan Zhao, and Rui Yan. 2021. Learning to Respond with Your Favorite Stickers: A Framework of Unifying Multi-Modality and User Preference in Multi-Turn Dialog. ACM Trans. Inf. Syst. 39, 2, Article 12 (Feb. 2021), 32 pages. https://doi.org/10.1145/3429980
- [13] Feng Ge, Weizhao Li, Haopeng Ren, and Yi Cai. 2022. Towards exploiting sticker for multimodal sentiment analysis in social media: A new dataset and baseline. In Proceedings of the 29th International Conference on Computational Linguistics. 6795–6804.
- [14] Sun Junyi. 2012. Jieba Chinese Text Segmentation: built to be the best Python Chinese word segmentation module. https://github.com/fxsjy/jieba. Accessed: 2025-05-30.
- [15] Edith Law and Luis von Ahn. 2009. Input-agreement: a new mechanism for collecting data using human computation games. In *Proceedings of the SIGCHI Conference on Human Factors in Computing Systems*. 1197–1206.
- [16] Junnan Li et al. 2023. BLIP-2: Bootstrapping Language-Image Pre-training with Frozen Image Encoders and Large Language Models. In *ICLR*.
- [17] Junnan Li, Dongxu Li, Silvio Savarese, and Steven Hoi. 2023. Blip-2: Bootstrapping language-image pre-training with frozen image encoders and large language models. In *International conference on machine learning*. PMLR, 19730–19742.
- [18] Junnan Li, Dongxu Li, Caiming Xiong, and Steven Hoi. 2022. Blip: Bootstrapping language-image pre-training for unified vision-language understanding and generation. In International conference on machine learning. PMLR, 12888–12900.
- [19] Yuncheng Li, Yale Song, Liangliang Cao, Joel Tetreault, Larry Goldberg, Alejandro Jaimes, and Jiebo Luo. 2016. TGIF: A New Dataset and Benchmark on Animated GIF Description. arXiv:1604.02748 [cs.CV] https://arxiv.org/abs/1604.02748
- [20] Bin Liang, Bingbing Wang, Zhixin Bai, Qiwei Lang, Mingwei Sun, Kaiheng Hou, Lanjun Zhou, Ruifeng Xu, and Kam-Fai Wong. 2024. Reply with Sticker: New Dataset and Model for Sticker Retrieval. arXiv:2403.05427 [cs.MM] https: //arxiv.org/abs/2403.05427
- [21] Chin-Yew Lin. 2004. ROUGE: A package for automatic evaluation of summaries. In Text summarization branches out: Proceedings of the ACL-04 workshop. 74–81.

- [22] Haotian Liu, Chunyuan Li, Qingyang Wu, and Yong Jae Lee. 2023. Visual Instruction Tuning. In *NeurIPS*.
- [23] Shengzhe Liu, Xin Zhang, and Jufeng Yang. 2022. SER30K: A large-scale dataset for sticker emotion recognition. In *Proceedings of the 30th ACM International Conference on Multimedia*. 33–41.
- [24] Kishore Papineni, Salim Roukos, Todd Ward, and Wei-Jing Zhu. 2002. Bleu: a method for automatic evaluation of machine translation. In Proceedings of the 40th annual meeting of the Association for Computational Linguistics. 311–318.
- [25] Stephen Robertson, Hugo Zaragoza, et al. 2009. The probabilistic relevance framework: BM25 and beyond. Foundations and Trends® in Information Retrieval 3, 4 (2009), 333-389.
- [26] Yuanchen Shi and Fang Kong. 2024. Integrating Stickers into Multimodal Dialogue Summarization: A Novel Dataset and Approach for Enhancing Social Media Interaction. In Proceedings of the 32nd ACM International Conference on Multimedia. 9525–9534.
- [27] Hugo Touvron, Thibaut Lavril, Gautier Izacard, Xavier Martinet, Marie-Anne Lachaux, Timothée Lacroix, Baptiste Rozière, Naman Goyal, Eric Hambro, Faisal Azhar, Aurelien Rodriguez, Armand Joulin, Edouard Grave, and Guillaume Lample. 2023. LLaMA: Open and Efficient Foundation Language Models. arXiv:2302.13971 [cs.CL] https://arxiv.org/abs/2302.13971
- [28] Luis von Ahn and Laura Dabbish. 2008. Designing games with a purpose. In Communications of the ACM, Vol. 51. 58–67.
- [29] Bingbing Wang, Yiming Du, Bin Liang, Zhixin Bai, Min Yang, Baojun Wang, Kam-Fai Wong, and Ruifeng Xu. 2025. A New Formula for Sticker Retrieval: Reply with Stickers in Multi-Modal and Multi-Session Conversation. In Proceedings of the AAAI Conference on Artificial Intelligence, Vol. 39. 25327–25335.
- [30] Bingbing Wang, Bin Liang, Chun-Mei Feng, Wangmeng Zuo, Zhixin Bai, Shijue Huang, Kam-Fai Wong, Xi Zeng, and Ruifeng Xu. 2024. Towards Real-World Stickers Use: A New Dataset for Multi-Tag Sticker Recognition. arXiv preprint arXiv:2403.05428 (2024).
- [31] Jiahui Wang et al. 2022. GIT: A Generative Image-to-text Transformer for Vision and Language. In CVPR.
- [32] Junjie Wang, Ping Yang, Ruyi Gan, Yuxiang Zhang, Jiaxing Zhang, and Tetsuya Sakai. 2023. Zero-Shot Learners for Natural Language Understanding via a Unified Multiple-Choice Perspective. *IEEE Access* (2023).
- [33] Peng Wang et al. 2022. Unifying Architectures, Tasks, and Modalities Through a Simple Sequence-to-Sequence Learning Framework. In *ICLR*.
- [34] Mark D. Wilkinson, Michel Dumontier, Ilja J. Aalbersberg, Gwen Appleton, M. Axton, Arie Baak, and et al. 2016. The FAIR Guiding Principles for scientific data management and stewardship. *Scientific Data* 3 (2016), 160018.
- [35] Zhiqiang Yuan, Jiapei Zhang, Ying Deng, Yeshuang Zhu, Jie Zhou, and Jinchao Zhang. 2025. VSD2M: A Large-scale Vision-language Sticker Dataset for Multiframe Animated Sticker Generation. arXiv:2412.08259 [cs.HC] https://arxiv.org/ abs/2412.08259
- [36] Pengchuan Zhang et al. 2021. VinVL: Revisiting Visual Representations in Vision-Language Models. In CVPR.
- [37] Tianyi Zhang, Varsha Kishore, Felix Wu, Kilian Q Weinberger, and Yoav Artzi. 2020. BERTScore: Evaluating Text Generation with BERT. In International Conference on Learning Representations (ICLR). https://openreview.net/forum?id= SkeHuCVFDr
- [38] Sijie Zhao, Yixiao Ge, Zhongang Qi, Lin Song, Xiaohan Ding, Zehua Xie, and Ying Shan. 2023. Sticker820k: Empowering interactive retrieval with stickers. arXiv preprint arXiv:2306.06870 (2023).
- [39] Zhaoolee. 2024. ChineseBQB. https://github.com/zhaoolee/ChineseBQB Accessed: 2025-05-27.
- [40] Deyao Zhu, Jun Chen, Xiaoqian Shen, Xiang Li, and Mohamed Elhoseiny. 2023. Minigpt-4: Enhancing vision-language understanding with advanced large language models. arXiv preprint arXiv:2304.10592 (2023).