# SYNDEC: A Synthesize-then-Decode Approach for Arbitrary Textual Style Transfer via Large Language Models

Han Sun<sup>1\*</sup>, Zhen Sun<sup>2\*</sup>, Zongmin Zhang<sup>2\*</sup>, Linzhao Jia<sup>1</sup>, Wei Shao<sup>3</sup>, Min Zhang<sup>1†</sup>

<sup>1</sup>East China Normal University <sup>2</sup>The Hong Kong University of Science and Technology (Guangzhou) <sup>3</sup>City University of Hong Kong

#### Abstract

Large Language Models (LLMs) are emerging as dominant forces for textual style transfer. However, for arbitrary style transfer, LLMs face two key challenges: (1) considerable reliance on manually-constructed prompts and (2) rigid stylistic biases inherent in LLMs. In this paper, we propose a novel Synthesize-then-Decode (SYNDEC) approach, which automatically synthesizes high-quality prompts and amplifies their roles during decoding process. Specifically, our approach synthesizes prompts by selecting representative few-shot samples, conducting a four-dimensional style analysis, and reranking the candidates. At LLM decoding stage, the TST effect is amplified by maximizing the contrast in output probabilities between scenarios with and without the synthesized prompt, as well as between prompts and negative samples. We conduct extensive experiments and the results show that SYNDEC outperforms existing state-of-the-art LLM-based methods on five out of six benchmarks (e.g., achieving up to a 9% increase in accuracy for modern-to-Elizabethan English transfer). Detailed ablation studies further validate the effectiveness of SYNDEC.

#### 1 Introduction

In natural language processing (NLP), the task of textual style transfer (TST) holds significant importance. It entails the automatic transformation of text from one stylistic form to another while preserving original content. TST can enhance readability by transforming complex texts, such as legal documents in Shakespearean style, into plain language (Xu et al., 2012). In social media management and customer service, TST can adjust the sentiment of responses with desired tones, making them more polite, empathetic, or assertive (Wu et al., 2019). Large language models (LLMs), thanks to their advanced text comprehension and contextual learning abilities, can efficiently handle TST tasks with few-shot or even zero-shot learning. Recent studies utilizing LLMs for TST have achieved remarkable success (Reif et al., 2022; Suzgun et al., 2022; Han et al., 2024; Lai et al., 2024). Despite their effectiveness, LLM-based TST methods still face challenges in the automated construction of prompts and mitigating the rigid stylistic biases of LLMs.

**Prompt construction**: Current attempts at LLMbased TST methods achieve a large reliance on manually crafted prompts (Reif et al., 2022; Suzgun et al., 2022; Lai et al., 2024). Creating these manual prompts generally involves analyzing the target text's style, identifying key linguistic features(e.g., vocabulary, syntax, etc.), selecting typical samples, and then using these insights to construct customized prompts for LLMs. This approach demands significant human labor and time.

*LLM's Inherent Stylistic Bias*: LLMs often struggle to fully capture the intended context, leading to generated text that may be inconsistent with the original or contain hallucinations (Shi et al., 2024; Chuang et al., 2024). In TST tasks, this issue manifests as an inherent stylistic bias, also known as inherent style results (Reynolds and Mc-Donell, 2021), where LLMs rely on their prior knowledge rather than the given style transfer instructions or few-shots. This bias can lead to undesired style shifts during the transformation into the target style.

Motivated by these challenges, we raise the following two research questions:

**Q1:** How can high-quality prompts be automatically synthesized for LLMs in arbitrary TST tasks? **Q2:** After synthesizing prompts, how can LLMs be guided to prioritize prompt content over internal prior knowledge, thereby mitigating stylistic bias?

To answer the above questions, we introduce a novel approach called *Synthesize-then-Decode* 

<sup>\*</sup>Equal contribution.

<sup>&</sup>lt;sup>†</sup>Corresponding author (zhangmin@sei.ecnu.edu.cn)

(SYNDEC), designed to automatically generate high-quality prompts and enhance their effectiveness in guiding textual style transfer during model decoding. (1) Synthesizing Stage: SYNDEC synthesizes prompts through three key steps: semanticstructural joint sampling, pattern analysis, and fewshots reranking. First, all samples are embedded into a joint semantic-structural space, where clustering algorithms are applied to select those with strong stylistic representation as few-shot samples. Next, an LLM analyzes the style transfer characteristics of these few-shots at four levels: lexis, syntax, tone, and semantics. The few-shots and their corresponding analyses are then combined into analysis chains. Finally, these chains are reranked based on their similarity to the input, and the final prompt is synthesized accordingly. (2) Decoding Stage: SYNDEC ensures that the language model fully attends to the contextual prompts during decoding. Specifically, it amplifies the output probability differences between outputs with and without prompts, as well as between prompts and negative samples, thereby enhancing the guiding effect of prompts on the generated text.

Experimental results show that our method demonstrates outstanding performances on five public benchmarks and our custom multi-style dataset, surpassing state-of-the-art (SOTA) LLM-based methods on five out of six benchmarks, e.g., up to an 9% increase in accuracy for modern-to-Elizabethan English transfer. We further conduct ablation studies to thoroughly investigate the components that influence SYNDEC's performance.

In summary, our contributions are as follows:

- 1. A novel synthesize-then-decode approach, which harnesses LLMs for efficient and effective arbitrary textual style transfer. This approach serves two key purposes: (1) significantly reducing the labor-intensive process of prompt engineering and (2) mitigating inherent stylistic biases in LLMs.
- 2. An accompanying sampling strategy, which considers semantic and structural variations simultaneously to adapt to the arbitrary TST task, ensuring more representative few-shot samples. Its effectiveness is rigorously validated through ablation experiments.
- 3. Comprehensive baseline comparisons, encompassing three baseline methods and six benchmark datasets, show that our approach outperforms current SOTA methods on five

out of six benchmarks, achieving impressive accuracies of 97% in sentiment transfer and 99% in modern English conversion. SYNDEC also achieves leading performance in expert evaluations.

4. A multi-style transfer dataset, which encompasses two complex multi-style transformation scenarios, serving as a complementary baseline for evaluating new approaches in complex arbitrary TST tasks.

## 2 Related Work

**LLM-Based Textual Style Transfer.** Recent advancements in the field of TST have showcased promising results through the integration of LLMs as the foundation for various methods (Reif et al., 2022; Suzgun et al., 2022; Roy et al., 2023; Ostheimer et al., 2023; Han et al., 2024; Lai et al., 2024). These methods leverage the assistance of a vast knowledge repository to transcend the constraints of parallel data, significantly expanding the scope of achieving arbitrary textual style transfer.

Prompt Construction for LLMs. For prompt engineering, writing or constructing prompt words is of critical importance. The in-context learning ability of LLMs heavily relies on the quality of prompts (Liu et al., 2023; Dong et al., 2023; Wang et al., 2023). Consequently, work on better constructing or designing prompts is being progressively undertaken. To optimize the construction of the prompt, (Shin et al., 2020) shows that the prompts could be auto-refined by using a gradient-guided search. (Yang et al., 2023) presents a method that uses LLMs for iterative optimization. Tasks are described in natural language. LLMs create and refine solutions iteratively, enhancing the prompt for future iterations. However, prompt construction in LLM-based TST still relies on manual methods and has yet to be automated.

Knowledge Conflicts for LLMs. Knowledge conflict is a major cause of LLM hallucinations, particularly when contextual knowledge contradicts the model's prior knowledge, leading to insufficient attention to context (Longpre et al., 2021; Tan et al., 2024). Contrastive decoding has shown promise in improving LLM focus on context and mitigating knowledge conflicts (Shi et al., 2024; Chuang et al., 2024). Leveraging its capability of reducing knowledge conflicts, we adopt a contrastive learning approach using synthetic prompts to reduce the prior stylistic knowledge of LLMs.

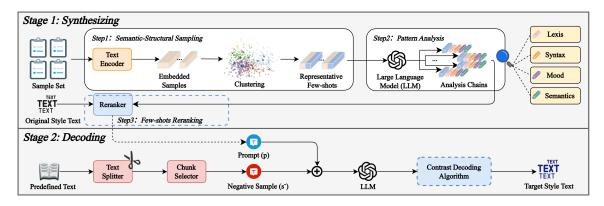


Figure 1: The overview of Synthesize-then-Decode approach.

## 3 Methodology

## 3.1 Problem Formulation

We first give the basic notations in this work. We use  $\mathcal{T}$  to denote the set of all texts, and  $x \in \mathcal{T}$ denotes an instance text. S denotes the space of all possible text styles, with  $s \in S$  representing a particular style. In particular, we denote a text x in style s as a pair  $\langle x, s \rangle$ .

**Definition 1** (*LLM-based arbitrary textual style transfer*). Given an LLM  $\ell$ , an input text x with an original style  $s_1$ , a target style  $s_2$ , and a prompt p that provides an instruction for performing the style transfer, the LLM-based arbitrary textual style transfer task is defined as:

$$\langle \hat{x} : \hat{s}_1 \rangle = \ell(\langle x, s_1 \rangle, s_2, p) \tag{1}$$

where  $\hat{x}$  and  $\hat{s}_1$  represent the generated text and its corresponding style after the transfer, respectively;  $s_1, \hat{s}_1, s_2 \in S$ , and  $x, \hat{x}, p \in T$ .

**Definition 2** (*Naive decoding in LLM*). Given an LLM  $\ell$ , an input x and a prompt p, LLM's response can be autoregressive generated from the probability distribution conditioned on x and p:

$$y_t \sim \tilde{p}_\theta(y_t \mid y_{< t}, x, p) \tag{2}$$

where t represents the time step (generation step),  $y_{<t}$  refers to all tokens generated before the current time step t, and  $y_t$  denotes the token generated at the current time step t. Here,  $y_t, y_{<t}, x, p \in \mathcal{T}$ .

### 3.2 Synthesize-then-Decode Approach

As shown in Figure 1, the proposed *Synthesize-then-Decode* (SYNDEC) approach consists of two stages: synthesizing and decoding. In the synthesizing stage, we sample few-shots, extract their style transfer patterns, and rerank them to construct

the final prompt (Section 3.3). In the decoding stage, we introduce negative samples and adjust the model's output probabilities to align with the prompt (Section 3.4), improving the effectiveness of TST. In the following sections, we elaborate on the synthesizing and decoding in detail.

## 3.3 Synthesizing Stage

Few-shot learning enables LLMs to quickly adapt to new tasks with only a small number of demonstrations (few-shots) without requiring specialized training (Brown et al., 2020; Min et al., 2022). To address **Q1**, we propose an automated TST prompt synthesis pipeline based on few-shot learning. This synthesis process unfolds in three sequential steps: *semantic-structural sampling, pattern analysis*, and *few-shots reranking*.

#### 3.3.1 Semantic-Structural Sampling

In existing LLM-based TST methods (Suzgun et al., 2022; Liu et al., 2024b), manually selected fewshots are typically representative in both semantic and structural dimensions. These few-shots play a crucial role in guiding the model to perform accurate style transfer while maintaining the integrity of the original content. To automate this selection process, we propose a novel sampling strategy that identifies representative few-shots by embedding the samples into a joint semantic-structural space and applying unsupervised clustering. Figure 2 shows that SYNDEC's few-shots are closer to manual ones than those from random sampling.

**Embedding:** We employ a sentence embedding method based on **Directed Graph Convolutional Networks (DGCNs)** inspired by (Vashishth et al., 2019; Kumar et al., 2020) to integrate both syntactic dependencies and semantic features. Specifically, for a given sentence pair  $q_i$ , we first parse its

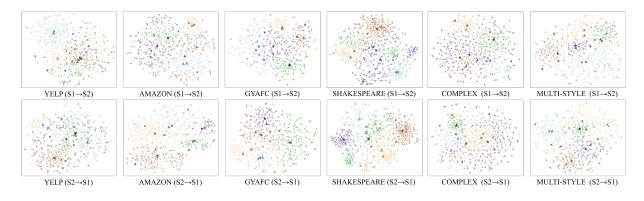


Figure 2: Clustering results (K=5) on six TST datasets. Stars indicate few-shots selected by SYNDEC, crosses represent those obtained via random sampling, and triangles denote manually annotated representative samples.

dependency structure to construct a directed graph

$$G_{q_i} = \left( V_{q_i}, E_{q_i} \right),$$

where  $V_{q_i} = \{w_1, w_2, \ldots, w_n\}$  is the set of word nodes, and  $E_{q_i}$  contains labeled directed edges in the form  $(w_u, w_v, r_{uv})$ . Here,  $r_{uv}$  is the dependency relation label between  $w_u$  and  $w_v$ . We define the neighbor set for each node  $w_i$  as  $\mathcal{N}(i)$ . To capture syntactic and semantic information, we stack k layers of graph convolutions. Let  $h_i^{(\ell)}$  denote the representation of node i at the  $\ell$ -th layer. Then the update rule for the  $(\ell + 1)$ -th layer is given by:

$$h_{i}^{(\ell+1)} = \phi \left( \sum_{j \in \mathcal{N}(i)} \alpha_{ij}^{(\ell)} \left( W_{r_{ij}}^{(\ell)} h_{j}^{(\ell)} + b_{r_{ij}}^{(\ell)} \right) \right),$$

where  $\phi(\cdot)$  is the activation function ReLU (Agarap, 2019), and  $W_{r_{ij}}^{(\ell)}, b_{r_{ij}}^{(\ell)}$  are trainable parameters associated with the dependency relation label  $r_{ij}$ . The coefficient  $\alpha_{ij}^{(\ell)}$  is used to weight the contribution from each neighbor and is computed as follows:

$$\alpha_{ij}^{(\ell)} = \sigma \Big( \tilde{W}_{r_{ij}}^{(\ell)} h_i^{(\ell)} + \tilde{b}_{r_{ij}}^{(\ell)} \Big),$$

where  $\sigma(\cdot)$  denotes the sigmoid function, and  $\tilde{W}_{r_{ij}}^{(\ell)}$ and  $\tilde{b}_{r_{ij}}^{(\ell)}$  are also trainable parameters. After going through all k layers of graph convolution, we aggregate the final node representations  $\{h_j^{(k)}\}$  by applying average pooling:

$$x_i = \frac{1}{|V_{q_i}|} \sum_{w_j \in V_{q_i}} h_j^{(k)}$$

which yields the sentence-level embedding. This procedure effectively incorporates structural information from the dependency graph into the final Algorithm 1 Clustering Algorithm

**Input:** Set of vector representations  $\{x_n\}_{n=1}^N$ , number of clusters K

**Output:** Set of representative pairs  $Q^*$ 

- 1:  $n \leftarrow \mathsf{RandomInteger}(1, N)$
- 2:  $\mu_1 \leftarrow x_n$  // Set the first cluster center  $\mu_1$
- 3: Initialize distance array  $D \leftarrow \infty$  of size N
- 4: for  $k \leftarrow 2 \dots K$  do
- 5: for  $n \leftarrow 1 \dots N$  do
- 6:  $D[n] \leftarrow \min(D[n], ||x_n \mu_{k-1}||_2)$
- 7: end for
- 8:  $q \leftarrow D^2 / \sum D^2$  // Compute probability distribution
- 9:  $n \leftarrow \texttt{Discrete}(p)$
- 10:  $\mu_k \leftarrow x_n$  // Set  $x_n$  as the new center  $\mu_k$
- 11: end for
- 12: De-embed cluster means  $\{\mu_k\}_{k=1}^K$  into  $Q^*$
- 13: return  $Q^*$

sentence vector representation, yielding a richer semantic-structural joint space.

**Clustering:** To partition the vector representations  $\{x_n\}_{n=1}^N$  in the semantic-structural joint space, we employ a modified k-means++ (Arthur and Vassilvitskii, 2007) clustering algorithm. Clustering algorithm 1 begins by randomly selecting the first center  $\mu_1$ . Each subsequent center  $\mu_k$  is chosen with probability proportional to the squared distance from the nearest existing center, ensuring well-separated initial clusters. After K centers are initialized, data points are assigned to the nearest one, and centroids are iteratively updated until convergence. The outputs are sentence pairs  $Q^* = (pair_1, pair_2, \dots, pair_n)$ , obtained by mapping the cluster centroids  $\{\mu_k\}_{k=1}^K$  back to natural language.

#### 3.3.2 Pattern Analysis

After selecting representative few-shots, the next step is to analyze their stylistic transfer patterns. This analysis aims to provide clearer guidelines for the LLM to follow when performing textual style transfer. We examined these few-shots across four key style transfer dimensions: *lexis*, *syntax*, *tone*, and *semantics*, using LLMs with predefined descriptive prompts to facilitate context learning. In Example 1, descriptive prompts 1, 2, 3, and 4 describe the style transfer characteristics of the few-shots from the four dimensions, respectively.

### **EXAMPLE 1: DESCRIPTIVE PROMPTS**

**PROMPT 1:** [onebest]:"Analyze the lexical variations between the following sentence pairs in terms of word choice, vocabulary, and stylistic expression.", [type]: Lexis **PROMPT 2:** [onebest]:"Examine and compare the syntactic structures of these style transfer sentence pairs, focusing on sentence construction, grammatical patterns, and syntax differences.", [type]: Syntax

**PROMPT 3:** [onebest]: "Evaluate the tone of these texts by comparing their mood, emotional cues, and overall attitude towards the subject matter.", [type]: Mood **PROMPT 4:** [onebest]: "Analyze the semantic shifts between these sentence pairs, identifying differences in meaning, context, and interpretation.", [type]: Semantics

Analysis Chain: Next, we organize the analysis of the four dimensions into an analysis chain format. In Example 2, each analysis chain corresponds to a representative few-shot sample, along with the lexis analysis, syntax analysis, mood analysis, and semantics analysis for that sample.

#### **EXAMPLE 2**: ANALYSIS CHAIN

CHAIN 1: [Sample 1] [Analysis 1-1] [type]: Lexis, [Analysis 1-2] [type]: Syntax, [Analysis 1-3] [type]: Mood, [Analysis 1-4] [type]: Semantics CHAIN 2: [Sample 2] [Analysis 2-1] [type]: Lexis, [Analysis 2-2] [type]: Syntax, [Analysis 2-3] [type]: Mood, [Analysis 2-4] [type]: Semantics

#### 3.3.3 Few-shots Reranking

Existing studies (Kumar and Talukdar, 2021; Guo et al., 2024) have shown that the ordering of few-shots significantly impacts the effectiveness of prompt construction. By placing samples with higher similarity to the input sentence xat the front, better contextual alignment can be achieved. To this end, we embed the input sentence x together with the few-shots  $Q^* =$  $(pair_1, pair_2, ..., pair_n)$  into a joint semanticstructural space, obtaining their vector representations  $\hat{x}$  and  $\{\hat{q}_i\}_{i=1}^n$ , respectively. We then calculate the cosine similarity between  $\hat{x}$  and each  $\hat{q}_i$ , and sort all samples in descending order:  $\operatorname{Rank}(Q^*) = \operatorname{Sort}_{desc}(\{\cos(\hat{x}, \hat{q}_1), \dots, \cos(\hat{x}, \hat{q}_n)\})$ . The reordered samples and their corresponding analysis chains are subsequently incorporated into the system prompt to generate the final prompt p.

#### 3.4 Decoding Stage

To address **Q2**, we employ a contrastive decoding strategy, which enhances LLM output probabilities through contrastive learning (Shi et al., 2024; Zhao et al., 2024). By comparing probabilities with and without the prompt, as well as with positive and negative samples, we aim to strengthen the effect of prompt p and reduce stylistic bias. The decoding process of SYNDEC is formulated as:

$$y_{t} \sim \tilde{p}_{\theta}(y_{t} \mid p, s^{-}, x, y_{< t})$$
(3)  
 
$$\propto p_{\theta}(y_{t} \mid p, x, y_{< t}) \left(\frac{p_{\theta}(y_{t} \mid p, x, y_{< t})}{p_{\theta}(y_{t} \mid x, y_{< t})}\right)^{\alpha}$$
$$\times \left(\frac{p_{\theta}(y_{t} \mid p, x, y_{< t})}{p_{\theta}(y_{t} \mid s^{-}, x, y_{< t})}\right)^{\beta}$$
(4)

The first term,  $p_{\theta}(y_t \mid p, x, y_{\leq t})$ , represents the model's prediction given prompt p, while  $p_{\theta}(y_t \mid$  $(x, y_{\leq t})$  reflects its response to x based solely on internal parameters. To enhance prompt adherence and reduce the LLM's inherent stylistic bias, we amplify the probability difference between them with parameter  $\alpha$ .  $s^-$  denotes a negative sample unrelated to TST, which may hinder style transfer effectiveness. We use a pre-written long text as the negative sample, detailed in the next section. Finally, the term  $\left(\frac{p_{\theta}(y_t|p^+,x,y < t)}{p_{\theta}(y_t|s^-,x,y < t)}\right)^{\beta}$  adjusts predictions based on the contrast between prompt p (positive sample) and the negative sample  $s^-$ , reducing the likelihood of generating tokens aligned with  $s^-$ , controlled by parameter  $\beta$ . We normalize Eq.4 to obtain a valid probability distribution:

$$y_t \sim \operatorname{softmax}[(1 + \alpha + \beta) \log p_{\theta}(y_t \mid p, x, y_{< t}) \\ - \alpha \log p_{\theta}(y_t \mid x, y_{< t}) \\ - \beta \log p_{\theta}(y_t \mid s^-, x, y_{< t})].$$
(5)

In essence, SYNDEC adjusts the model's predictions based on both p and  $s^-$ , enabling controlled style shifts while mitigating the LLM's inherent stylistic bias and misleading information. If  $\alpha = 0$ and  $\beta = 0$ , the model defaults to naive decoding, as shown in Eq.2.

#### **3.4.1** Construction of Negative Sample *s*<sup>-</sup>

To construct the negative sample  $s^-$ , we carefully selected text from the irrelevant context constructed

in (Zhao et al., 2024), ensuring minimal relevance. Specifically, we pre-segmented the irrelevant context into fixed-size text chunks with *langchain's recursive text splitter*<sup>1</sup>. During each decoding process, the segment with the lowest similarity to the prompt in the semantic-structural joint space was selected as  $s^-$  for contrastive decoding.

## **3.4.2** Trade-off Parameters $\alpha$ and $\beta$

Bayesian optimization was employed to fine-tune the trade-off parameters  $\alpha$  and  $\beta$  for maximizing validation performance. Optimization was conducted via *Optuna*<sup>2</sup>, leveraging Gaussian processes to model the search space. Starting with initial values of  $\alpha = \beta = 5$ , the algorithm iteratively refined these parameters, systematically exploring and updating the optimization landscape.

## 4 Experiments

## 4.1 Experimental Setup

**Tasks and Datasets.** We evaluate style transfer capability on the following benchmarks.

- Sentiment transfer. For this task, we use the Yelp polarity dataset (Zhang et al., 2015) and the Amazon reviews dataset (Li et al., 2018) as the benchmarks for sentiment transformation.
- Formality transfer. We utilize the Formality Corpus (GYAFC) dataset, as described in DeleteAndRetrieve (Li et al., 2018), to demonstrate variations in formality.
- Elizabethan-to-modern English transfer. To evaluate the capability of transferring Elizabethan English to modern English, we employ the SHAKESPEARE dataset (Xu et al., 2012).
- Complexity transfer. We use the COMPLEX dataset (Xu et al., 2016), which consists of parallel corpora containing original sentences and their corresponding simplified versions.
- Multi-style transfer. We evaluate with a custom multi-style dataset that transfers negative Elizabethan English to positive modern English. The dataset construction process is detailed in the supplementary material.

To mitigate the effects of spaces or unusual characters on TST, we employed the cleaning tools from PromptAndRerank (Suzgun et al., 2022) to enhance the quality of these datasets.

**Baseline.** We compare SYNDEC against the following representative baselines: (1) **LLaMA-3** (Grattafiori et al., 2024): the pretrained LLaMA-3 model without any additional fine-tuning, serving as a vanilla baseline. (2) **PEGF** (Liu et al., 2024a): a method that steers LLMs to perform style transfer by editing only a minimal portion of the text within a localized editing region. (3) **APR** (Liu et al., 2024b): a prompt-routing approach that selects the most suitable prompt based on input characteristics to enhance style transformation.

**Evaluation metrics.** We focus on three dimensions to evaluate the model's performance on textual style transfer.

- *Style transfer accuracy.* We follow the prior work (Mir et al., 2019) to measure style transfer accuracy by employing a sentence-level style classifier. We fine-tune RoBERTa-Large (Liu et al., 2019) on the training dataset for each task as the sentence-level style binary classifier.
- *Content preservation.* We use SacreBLEU (Post, 2018) to measure the ability of content preservation. By calculating reference-BLEU (r-sBLEU) and self-sBLEU (s-sBLEU), we measure the preservation of the replicated source in generated sentences.
- *Fluency*. Fluency in TST is typically measured using the perplexity of a language model. We use GPT2-Large (Radford et al., 2019) as the language model for perplexity (PPL) evaluation.

**Expert Evaluation.** We conducted an expert evaluation to assess the effectiveness of TST, focusing on three widely used key aspects: *style transfer accuracy, content preservation*, and *fluency*. Each aspect was rated on a 1–5 Likert scale, with 5 indicating the highest performance. The evaluation covered whole five tasks and included a total of 240 style transfer examples, encompassing outputs from both SYNDEC and baselines. Fifteen linguistics graduate students, all trained in stylistic analysis, served as evaluators. Each evaluator spent an average of three hours on the task, and each example was rated by at least three annotators. To assess inter-rater reliability, we used Fleiss' Kappa

<sup>&</sup>lt;sup>1</sup>https://github.com/langchain-ai/langchain

<sup>&</sup>lt;sup>2</sup>https://github.com/optuna/optuna

Dataset	Model	$S_1  ightarrow S_2$				$S_2  o S_1$			
Dutabet	model	Acc↑	r-sBLEU↑	s-sBLEU↑	PPL↓	Acc↑	r-sBLEU↑	s-sBLEU↑	PPL↓
YELP	LLaMA-3	0.93	11.7	19.2	133	0.85	13.1	22.9	82
	PEGF	0.95	10.2	18.0	120	0.83	12.9	21.4	107
	APR	0.97	27.1	<u>39.4</u>	101	0.87	12.0	<u>25.3</u>	105
	SYNDEC (Ours)	0.97	30.9	51.3	<u>109</u>	<u>0.86</u>	15.3	28.2	<u>95</u>
AMAZON	LLaMA-3	0.85	25.4	39.8	160	0.70	<u>19.9</u>	<u>31.5</u>	112
	PEGF	0.86	33.2	41.7	98	0.78	15.7	22.4	<u>71</u> <b>50</b>
	APR	0.77	20.9	31.2	150	0.61	13.2	19.9	50
	SYNDEC (Ours)	0.91	28.1	<u>40.6</u>	<u>132</u>	<u>0.73</u>	20.5	45.1	109
GYAFC	LLaMA-3	0.81	15.4	33.7	<u>96</u>	0.75	20.4	<u>41.9</u>	124
	PEGF	0.88	23.1	40.1	132	0.81	7.1	5.2	$\frac{63}{68}$
	APR	0.78	8.9	15.3	103	<u>0.85</u>	36.4	49.6	
	SYNDEC (Ours)	0.89	<u>18.5</u>	<u>34.1</u>	91	0.92	<u>22.0</u>	38.2	61
	LLaMA-3	0.87	8.7	14.2	124	0.71	15.3	28.4	$\frac{78}{98}$
SHAKESPEARE	PEGF	0.87	13.1	19.9	<u>92</u>	0.70	8.5	13.1	
SHAKESPEAKE	APR	<u>0.93</u>	14.2	<u>22.1</u>	161	<u>0.74</u>	<u>17.1</u>	<u>40.6</u>	97
	SYNDEC (Ours)	0.99	17.7	23.0	80	0.83	44.6	48.2	64
COMPLEX	LLaMA-3	0.76	15.7	30.8	76	0.51	39.5	51.2	101
	PEGF	0.85	21.5	42.4	106	<u>0.59</u>	33.5	50.4	<u>82</u> 79
	APR	0.82	20.9	38.0	<u>75</u>	0.53	<u>42.1</u>	<u>61.0</u>	79
	SYNDEC (Ours)	0.88	22.4	45.9	66	0.60	42.4	61.9	124
MULTI-STYLE	LLaMA-3	0.54	<u>15.6</u>	<u>30.9</u>	137	0.60	14.9	28.1	136
	PEGF	0.63	12.3	21.5	176	0.69	12.2	22.4	$\frac{88}{95}$
WIULII-SIILE	APR	<u>0.71</u>	8.0	11.9	<u>99</u>	0.62	<u>15.3</u>	<u>28.5</u>	
	SYNDEC (Ours)	0.81	24.2	45.0	54	0.76	22.6	48.2	75

Table 1: Comparison of SYNDEC with baseline models across full benchmarks.  $S_1 \rightarrow S_2$  represents positive text style transfer, while  $S_2 \rightarrow S_1$  indicates the reverse. Bold values represent the highest values, and underlined values represent the second-highest values.

as the agreement metric among evaluators. The resulting score was 0.921, indicating a high level of agreement and confirming the reliability of the expert judgments.

**Implementation.** Each dataset was split into training, sample, and test sets in an 8:1:1 ratio. The finetuning process for the binary classifier in style transfer accuracy utilized the AdamW optimizer (Loshchilov, 2017) with parameters  $\beta_1 = 0.9$ ,  $\beta_2 = 0.999$ , and  $\epsilon = 10^{-8}$ . The initial learning rate was set at  $2 \times 10^{-5}$ , a batch size of 16, and training was carried out over 20 epochs. All LLM-based methods adopted LLaMA3-70B as the backbone model, using the same hyperparameter settings as reported in their original papers.

#### 4.2 Results

**Competitive performance of SYNDEC on six benchmarks.** Table 1 presents a comparative analysis of our approach against other leading LLM-based methods. SYNDEC consistently outperforms competing methods in style transfer accuracy across all benchmarks for the  $S_1 \rightarrow S_2$ direction, achieving an impressive 99% accuracy and a low perplexity score of 80 for the transfer from Elizabethan to modern English. In more challenging tasks, such as multi-style transfer, SYN-DEC also proves highly effective, outperforming other methods by 10% in accuracy, 8.6 in r-sBLEU, 14.1 in s-sBLEU, and 45 in perplexity. For the  $S_2 \rightarrow S_1$  transfer, SYNDEC demonstrates strong robustness in style transfer accuracy and significantly surpasses other methods in content preservation, achieving the highest scores on five out of six benchmarks.

**Expert evaluation.** Figure 3 presents the results of our expert evaluation. The proposed method, SYNDEC, consistently achieved the highest fluency scores across all TST tasks and received top ratings from human evaluators in both style transfer accuracy and content preservation on three out of five TST tasks. We also observed that the APR method demonstrated superior style transfer accuracy on the complexity task, while PEGF exhibited stronger content preservation on the formality task.

### 4.3 Analysis

Ablation Study. We conducted ablation experiments on SYNDEC, focusing on the key components involved in prompt synthesis (Q1) and the decoding strategy (Q2). The Yelp and Multi-style datasets were used for evaluation.



Figure 3: Expert evaluation of all methods on five TST tasks based on style transfer accuracy, content preservation, and fluency, with scores ranging from 0 to 5.

Methods	Acc↑	r-sBLEU↑	s-sBLEU↑	PPL↓		
Yelp Dataset						
SYNDEC (Ours)	0.97	30.9	51.3	109		
(-) sampling	0.94	30.1	49.5	134		
(-) analysis chains	0.95	28.4	40.1	98		
(-) reranking	0.96	18.5	34.8	101		
Multi-style Dataset						
SYNDEC (Ours)	0.81	24.2	45.0	54		
(-) sampling	0.76	23.1	40.7	78		
(-) analysis chains	0.78	18.5	30.1	66		
(-) reranking	0.80	23.5	42.9	62		

Table 2: Ablation study of the prompt synthesis on Yelpand Multi-style datasets.

Based on the results presented in Tables 2 and 3, we summarize the following key findings: (1) Among the components of prompt synthesis, sampling and analysis chains are the most critical. Using random sampling or omitting the analysis chain significantly reduces style transfer accuracy, primarily because the model lacks clear guidance during style transformation, leading to lower-quality outputs. In contrast, ablating reranking shows some degradation, but its impact is relatively limited. (2) Replacing contrastive decoding strategy with naive decoding leads to a substantial drop in performance across all evaluation metrics. This indicates that naive decoding fails to effectively mitigate the inherent stylistic biases of LLMs and cannot fully leverage prompt information for fine-grained style control. (3) Ablation results show that removing negative sample alignment strongly affects perplexity, while removing prompt alignment causes substantial degradation across all key metrics.

Scale of LLM. We conduct a comprehensive study on the impact of the LLM scale on SYNDEC performance, as shown in Figure 4. Our key observations are as follows: (1) As the scale of the LLM decreases, the style transfer accuracy of SYN-DEC gradually declines across various TST tasks. (2) For more complex tasks, such as complexity and multi-style tasks, the negative impact of re-

Methods	Acc↑	r-sBLEU↑	s-sBLEU↑	PPL↓
Yelp Dataset				
SYNDEC CD	0.97	30.9	51.3	109
SynDec <sub>ND</sub>	0.92	29.3	56.5	132
$SynDec_{w/o \ prompt}$	0.96	33.4	60.1	127
$SYNDEC_{w/o neg. sample}$	0.97	28.5	46.9	159
Multi-style Dataset				
SYNDEC <sub>CD</sub>	0.81	24.2	45.0	54
$SYNDEC_{ND}$	0.70	10.7	39.5	101
$SynDec_{w/o \ prompt}$	0.78	15.8	34.0	71
$SYNDEC_{w/o neg. sample}$	0.80	21.6	40.5	89

Table 3: Ablation study of decoding strategy on Yelp and Multi-style datasets. CD denotes contrastive decoding, and ND denotes naive decoding.

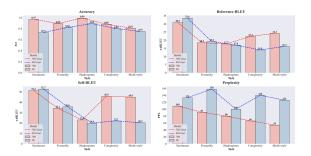


Figure 4: Effect of the LLM's scope of SYNDEC on five TST tasks.

ducing the LLM scale becomes more pronounced, reflected by a significant drop in content preservation metrics (e.g., s-sBLEU and r-sBLEU) and an increase in perplexity.

### 5 Conclusion

In this paper, we introduce SYNDEC, an innovative technique designed to address the key challenges in LLM-based textual style transfer. By automatically synthesizing high-quality prompts and enhancing their impact during the decoding process, SYNDEC significantly improves style transfer capabilities. Experimental results demonstrate that SYNDEC consistently outperforms existing LLMbased methods, validating its effectiveness.

## Limitations

While SYNDEC has reached outstanding performance in experiments, our paper still has the following three limitations:

- 1. Our approach has so far only explored prompt synthesis and decoding strategies for LLMs, with insufficient investigation into the internal mechanisms such as neurons and network layers that influence style within the LLM.
- 2. Currently, our SYNDEC approach is limited by its reliance on few-shots. In zero-shot scenarios, where no dataset is available for sampling, our method struggles to finish synthesizing stage.
- 3. This study primarily focuses on English. The adaptability to other languages and cultural contexts has not been thoroughly examined. Future research should extend to multilingual settings to explore effective strategies for cross-cultural style transfer.

### References

- Abien Fred Agarap. 2019. Deep learning using rectified linear units (relu). *Preprint*, arXiv:1803.08375.
- David Arthur and Sergei Vassilvitskii. 2007. kmeans++: the advantages of careful seeding. In *Proceedings of the Eighteenth Annual ACM-SIAM Symposium on Discrete Algorithms*, SODA '07, page 1027–1035.
- Tom Brown, Benjamin Mann, Nick Ryder, and Subbiah et al. 2020. Language models are few-shot learners. In *NIPS*, pages 1877–1901.
- Yung-Sung Chuang, Yujia Xie, Hongyin Luo, Yoon Kim, James R. Glass, and Pengcheng He. 2024. Dola: Decoding by contrasting layers improves factuality in large language models. In *ICLR*.
- Qingxiu Dong, Lei Li, Damai Dai, Ce Zheng, Zhiyong Wu, Baobao Chang, Xu Sun, Jingjing Xu, Lei Li, and Zhifang Sui. 2023. A survey on in-context learning. *arXiv preprint arXiv:2301.00234*.
- Aaron Grattafiori, Abhimanyu Dubey, Abhinav Jauhri, Abhinav Pandey, Abhishek Kadian, et al. 2024. The llama 3 herd of models. *arXiv preprint arXiv:2407.21783*.
- Biyang Guo, He Wang, Wenyilin Xiao, Hong Chen, ZhuXin Lee, Songqiao Han, and Hailiang Huang. 2024. Sample design engineering: An empirical study on designing better fine-tuning samples for information extraction with LLMs. In *EMNLP*, pages 573–594.
- Jingxuan Han, Quan Wang, Zikang Guo, Benfeng Xu, Licheng Zhang, and Zhendong Mao. 2024. Disentangled learning with synthetic parallel data for text style transfer. In *ACL*, pages 15187–15201.
- Ashutosh Kumar, Kabir Ahuja, Raghuram Vadapalli, and Partha Talukdar. 2020. Syntax-guided controlled generation of paraphrases. *TACL*, pages 329–345.
- Sawan Kumar and Partha Talukdar. 2021. Reordering examples helps during priming-based few-shot learning. In ACL Findings, pages 4507–4518.
- Wen Lai, Viktor Hangya, and Alexander Fraser. 2024. Style-specific neurons for steering LLMs in text style transfer. In *EMNLP*, pages 13427–13443.
- Juncen Li, Robin Jia, He He, and Percy Liang. 2018. Delete, retrieve, generate: a simple approach to sentiment and style transfer. In *NAACL*, pages 1865– 1874.
- Pengfei Liu, Weizhe Yuan, Jinlan Fu, Zhengbao Jiang, Hiroaki Hayashi, and Graham Neubig. 2023. Pretrain, prompt, and predict: A systematic survey of prompting methods in natural language processing. *ACM Comput. Surv.*, 55(9).

- Pusheng Liu, Lianwei Wu, Linyong Wang, Sensen Guo, and Yang Liu. 2024a. Step-by-step: Controlling arbitrary style in text with large language models. In *LREC-COLING*, pages 15285–15295.
- Qingyi Liu, Jinghui Qin, Wenxuan Ye, Hao Mou, Yuxuan He, and Keze Wang. 2024b. Adaptive prompt routing for arbitrary text style transfer with pretrained language models. In *AAAI*.
- Yinhan Liu, Myle Ott, Naman Goyal, Jingfei Du, Mandar Joshi, Danqi Chen, Omer Levy, Mike Lewis, Luke Zettlemoyer, and Veselin Stoyanov. 2019. Roberta: A robustly optimized bert pretraining approach. arXiv preprint arXiv:1907.11692.
- Shayne Longpre, Kartik Perisetla, Anthony Chen, Nikhil Ramesh, Chris DuBois, and Sameer Singh. 2021. Entity-based knowledge conflicts in question answering. In *EMNLP*, pages 7052–7063.
- I Loshchilov. 2017. Decoupled weight decay regularization. arXiv preprint arXiv:1711.05101.
- Rada Mihalcea and Hugo Liu. 2006. A corpus-based approach to finding happiness. In *AAAI*.
- Sewon Min, Xinxi Lyu, Ari Holtzman, Mikel Artetxe, Mike Lewis, Hannaneh Hajishirzi, and Luke Zettlemoyer. 2022. Rethinking the role of demonstrations: What makes in-context learning work? In *EMNLP*, pages 11048–11064.
- Remi Mir, Bjarke Felbo, Nick Obradovich, and Iyad Rahwan. 2019. Evaluating style transfer for text. In *NAACL*, pages 495–504.
- OpenAI, Josh Achiam, Steven Adler, Sandhini Agarwal, Lama Ahmad, and Ilge Akkaya et al. 2024. Gpt-4 technical report. *Preprint*, arXiv:2303.08774.
- Phil Ostheimer, Mayank Nagda, Marius Kloft, and Sophie Fellenz. 2023. Text style transfer evaluation using large language models. *arXiv preprint arXiv:2109.03910*.
- Bo Pang and Lillian Lee. 2008. Opinion mining and sentiment analysis. *Found. Trends Inf. Retr.*, 2:1–135.
- Matt Post. 2018. A call for clarity in reporting BLEU scores. In WMT, pages 186–191.
- Alec Radford, Jeffrey Wu, Rewon Child, David Luan, Dario Amodei, Ilya Sutskever, et al. 2019. Language models are unsupervised multitask learners. *OpenAI blog*, 1(8):9.
- Emily Reif, Daphne Ippolito, Ann Yuan, Andy Coenen, Chris Callison-Burch, and Jason Wei. 2022. A recipe for arbitrary text style transfer with large language models. In *ACL (Volume 2: Short Papers)*, pages 837–848.
- Laria Reynolds and Kyle McDonell. 2021. Prompt programming for large language models: Beyond the few-shot paradigm. In *CHI*, pages 1–7.

- Shamik Roy, Raphael Shu, Nikolaos Pappas, Elman Mansimov, Yi Zhang, Saab Mansour, and Dan Roth. 2023. Conversation style transfer using few-shot learning. arXiv preprint arXiv:2302.08362.
- Weijia Shi, Xiaochuang Han, Mike Lewis, Yulia Tsvetkov, Luke Zettlemoyer, and Wen-tau Yih. 2024. Trusting your evidence: Hallucinate less with contextaware decoding. In NAACL (Volume 2: Short Papers), pages 783–791.
- Taylor Shin, Yasaman Razeghi, Robert L. Logan IV, Eric Wallace, and Sameer Singh. 2020. AutoPrompt: Eliciting Knowledge from Language Models with Automatically Generated Prompts. In *EMNLP*, pages 4222–4235.
- Mirac Suzgun, Luke Melas-Kyriazi, and Dan Jurafsky. 2022. Prompt-and-rerank: A method for zeroshot and few-shot arbitrary textual style transfer with small language models. In *EMNLP*, pages 2195– 2222.
- Hexiang Tan, Fei Sun, Wanli Yang, Yuanzhuo Wang, Qi Cao, and Xueqi Cheng. 2024. Blinded by generated contexts: How language models merge generated and retrieved contexts when knowledge conflicts? In *ACL*, pages 6207–6227.
- Shikhar Vashishth, Manik Bhandari, Prateek Yadav, Piyush Rai, Chiranjib Bhattacharyya, and Partha Talukdar. 2019. Incorporating syntactic and semantic information in word embeddings using graph convolutional networks. In *ACL*, pages 3308–3318.
- Lean Wang, Lei Li, Damai Dai, Deli Chen, Hao Zhou, Fandong Meng, Jie Zhou, and Xu Sun. 2023. Label words are anchors: An information flow perspective for understanding in-context learning. In *EMNLP*, pages 9840–9855.
- Xing Wu, Tao Zhang, Liangjun Zang, Jizhong Han, and Songlin Hu. 2019. Mask and infill: Applying masked language model for sentiment transfer. In *IJCAI*, pages 5271–5277.
- Wei Xu, Courtney Napoles, Ellie Pavlick, Quanze Chen, and Chris Callison-Burch. 2016. Optimizing statistical machine translation for text simplification. *TACL*, pages 401–415.
- Wei Xu, Alan Ritter, Bill Dolan, Ralph Grishman, and Colin Cherry. 2012. Paraphrasing for style. In *COL-ING*, pages 2899–2914.
- Chengrun Yang, Xuezhi Wang, Yifeng Lu, Hanxiao Liu, Quoc V. Le, Denny Zhou, and Xinyun Chen. 2023. Large language models as optimizers. *arXiv preprint arXiv:2309.03409*.
- Xiang Zhang, Junbo Zhao, and Yann LeCun. 2015. Character-level convolutional networks for text classification. In *NIPS*, pages 649—657.
- Zheng Zhao, Emilio Monti, Jens Lehmann, and Haytham Assem. 2024. Enhancing contextual understanding in large language models through contrastive decoding. In *NAACL*, pages 4225–4237.

## A Multi-Style Benchmark Construction

The current TST task primarily focuses on singlestyle conversion, where a text is transformed from one style to another. However, in real-world scenarios, texts often exhibit composite characteristics, showcasing multiple stylistic attributes simultaneously. For example, a passage may reflect the Shakespearean style while also conveying negative sentiment. Therefore, our goal is to construct a multi-style transfer dataset to address this gap in existing research. We begin with the Shakespeareanstyle dataset (Xu et al., 2012) to ensure the source data retains distinct stylistic characteristics. Building on this foundation, we design two complex multi-style transformation scenarios: (1) converting negative Shakespearean text into positive modern English and (2) converting positive modern English into negative Shakespearean text. Table 4 presents an overview of five benchmark datasets, including the multi-style transfer dataset.

Figure 5 illustrates the construction process of our multi-style benchmark. Our approach extends beyond simple style transfer and adopts a hierarchical, automated-human collaborative pipeline to ensure the dataset's quality and diversity. Specifically, the construction pipeline consists of the following multi-step style transformation:

- *Step 1 (Style Filtering)*: We use roBERTa to perform sentiment polarity classification and emotional intensity classification on sentences from the Shakespearean dataset.
- *Step 2 (Style Expansion)*: By using the GPT-4 (OpenAI et al., 2024) pre-trained model, we apply a negative transformation to the Shakespearean texts and convert the corresponding modern English into positive modern English, ensuring consistent emotional polarity throughout the process.
- Step 3 (Human Refinement): Human experts review and refine the GPT-4-generated transformations, ensuring accurate stylistic expression, preserving emotional tone, and correcting any discrepancies.

Throughout this process, we construct a highquality dataset with stylistic combinations.

## A.1 Style Filtering

In the style filtering step, we define "negative" and "positive" language styles based on emotional ex-



Figure 5: The construction of multi-style benchmark.

pression. Negative styles convey sentiments such as disappointment, sadness, and despair, often characterized by terms like "forsaken," "tears," and "grief." In contrast, positive styles emphasize hope, encouragement, and happiness, with words such as "hope," "bright," and "laughter." These definitions are informed by established sentiment analysis frameworks, with foundational works like (Pang and Lee, 2008) and (Mihalcea and Liu, 2006) providing the basis for understanding emotional polarity in language, categorizing sentiment into positive, negative, and neutral classes. To identify these styles, we employed the pre-trained roBERTa model, which excels in grasping both contextual subtleties and emotional undertones. Unlike traditional keyword-based methods, roBERTa captures sentiment with greater precision by accounting for sentence structure and broader context, making it particularly effective for analyzing complex emotional expressions.

We employed roBERTa to analyze the Shakespearean English dataset for sentiment polarity classification and emotional intensity classification. The model automatically classified each sentence as either "negative" or "positive" and assigned an emotional intensity score on a scale from 1 to 5. These initial automatic classifications were subsequently refined through a thorough manual review process to ensure precision. The final result is a high-quality labeled dataset, comprising sentences with distinct emotional tones, which serves as a robust foundation for future multi-style transfer tasks.

### A.2 Style Expansion

In the style expansion step, we use the large language model (LLM) for style transfer to achieve two tasks: (1) converting positive sentences in the Shakespearean English dataset into negative ones, and (2) transforming the corresponding modern English sentences into positive modern English.

First, based on the sentiment intensity labels, we identify the emotional intensity level of each sentence. Using the LLM, we then convert the positive

Dataset Styles		Example Sentence-Pairs	Test Set Size
Yelp Restaurant Reviews	Negative	She was not happy being there.	1000
(Zhang et al., 2015)	Positive	She seemed happy to be there.	
Amazon Product Reviews	Negative	I am actually afraid to open the remaining jars.	1000
(Li et al., 2018)	Positive	I am not afraid to open the remaining jars.	
GYAFC Formality Dataset	Informal	Ask him to go see a doc.	1000
(Li et al., 2018)	Formal	Ask him if you should go see a doctor.	
Shakespearean English Datase	t Elizabethan	Here, sir, a ring she bid me give you, sir.	600
(Xu et al., 2012)	Modern	Here, sir, this is a ring she asked me to give you.	
Complexity Dataset	Complex	He makes a significant contribution to the world.	600
(Xu et al., 2016)	Simple	He contributes to the world greatly.	
Multi-Style dataset	Elizabethan, Negative	e Find thou the means, and I'll not find such a man	. 600
(Ours)	Modern, Positive	Find out the way, and I'll find the right man.	

Table 4: The overview of the TST benchmarks.

sentences in the Shakespearean English dataset to negative ones, while maintaining a similar emotional intensity. This results in a negative version of the Shakespearean English dataset. Next, we apply the pre-trained GPT-4 model to convert the modern English equivalents of the Shakespearean sentences into positive modern English, ensuring that the emotional intensity of the transformed sentences aligns with the intensity of the original negative Shakespearean sentences.

## A.3 Human Refinement

While GPT-4 is responsible for generating the initial sentence transformations, human oversight is essential to ensure semantic accuracy and stylistic coherence. To this end, we implemented a manual refinement phase to review and enhance the model's outputs. *Expert annotators* with backgrounds in literature and linguistics reviewed each transformed sentence to ensure it retained the intended positive tone and original meaning. The process involved the following steps:

- *Accuracy Verification*: Annotators confirmed that the transformation accurately preserved the original meaning, correcting any semantic deviations.
- *Style Consistency*: Annotators ensured the sentences followed a modern, positive style, avoiding outdated or overly contemporary language.
- *Grammatical and Stylistic Refinement*: Annotators corrected grammatical errors, smoothed awkward phrasing, and selected the most fluent options when multiple alternatives were possible.

• *Consensus Review*: For complex cases, annotators collaborated to ensure consistency and clarity across the dataset.

This rigorous human-in-the-loop process resulted in a high-quality, validated corpus that faithfully reflects both the desired sentiment and stylistic transformation. The combination of expert review and automated generation yielded outputs that are syntactically sound, semantically accurate, and stylistically polished.