Quantum-Enhanced Change Detection and Joint Communication-Detection

Zihao Gong and Saikat Guha

University of Maryland, College Park.

Quick detection of transmittance changes in optical channel is crucial for secure communication. We demonstrate that pre-shared entanglement using two-mode squeezed vacuum states significantly reduces detection latency compared to classical and entanglement-augmented coherent-state probes. The change detection latency is inversely proportional to the quantum relative entropy (QRE), which goes to infinity in the absence of thermal noise, suggesting idealized instantaneous detection. However, in realistic scenarios, we show that QRE scales logarithmically with the inverse of the thermal noise mean photon number. We propose a receiver that achieves this scaling and quantify its performance gains over existing methods. Additionally, we explore the fundamental trade-off between communication capacity and change detection latency, highlighting how pre-shared entanglement enhances both.

I. Introduction

Quick detection of a change in channel transmittance plays a vital role in safeguarding the optical network integrity. These changes can stem from either malicious tapping or environmental variations. One of the most effective classical approaches for real-time change detection is the cumulative sum (CUSUM) test [1], which continuously evaluates statistical deviations, signaling an event when accumulated metrics surpass predetermined false alarm rate. CUSUM test minimizes the average latency in detecting a change [2, 3].

Quantum-enhanced techniques offer novel opportunities for improving change detection performance. While the ultimate performance of classical systems is governed by the relative entropy between post- and pre-change probability distribution, the limit in quantum system is determined by the quantum relative entropy (QRE) between pre- and post-change quantum states [4]. When constrained to a specific receiver, the quantum problem reduces to its classical analog. The worst-case minimum change-detection latency scales inversely to the relative entropy [5]. Attaining QRE may require joint measurement, which introduces additional latency, yet maximizing the QRE remains paramount for achieving the quickest possible change detection.

Our work focuses on entanglement-enhanced CUSUM testing for tap detection in a lossy thermal-noise bosonic channel $\mathcal{E}^{\bar{n}_{\mathrm{B}},\eta_s}$, as illustrated in Fig. 1. This channel describes single-mode electromagnetic field transmission experiencing linear loss and additive thermal noise. It is modeled by a beam splitter with transmittance η_s (s = 0, 1), with the environment injecting a thermal state with mean photon number \bar{n}_{B} . Initially, the transmittance is η_0 . At an unknown (discrete) time $t = n_c$, an adversary taps the channel, which introduces an additional loss and reducing the transmittance to $\eta_1 = \eta_0 \eta_{tap}$. The transmitter encodes quantum states $\hat{\rho}$ into each channel use, and potentially leveraging pre-shared entanglement with the receiver. The input state $\hat{\rho}$ is constrained by a mean photon number per mode \bar{n} . The receiver measures the output state $\hat{\sigma}_s$, applies CUSUM test to the data, and declares a change at some time $t = n_d$. The receiver's goal is to maximize the relative entropy so as to minimize the expected latency $t = n_d - n_c$.

Quantum probes exploiting squeezing and entanglement have been shown to enhance precision in transmittance sensing [6, 7], and prior work has established that pre-shared entanglement can increase the communication capacity of quantum channels [8]. Motivated by these advantages, we propose an entanglement-enhanced strategy for detecting transmittance changes in $\mathcal{E}^{\bar{n}_{\mathrm{B}},\eta_s}$. In particular, we analyze the performance of a transceiver based on two-mode squeezed vacuum (TMSV) state and identify a receiver design that asymptotically achieves the fundamental QRE bound.

Although quantum change detection and quantum communication have been studied independently, their integration remains largely unexplored. Existing work on quantum change detection assumes that the receiver has perfect knowledge of the transmitted codeword [9]. In realistic scenarios, however, the receiver must jointly decode an unknown message and simultaneously detect changes in the channel conditions. We develop a unified quantum framework that enables simultaneous communication and change detection by applying a CUSUM test to a mixture of codeword-induced output distributions. By jointly optimizing the transmitter and receiver design, we explore the trade-off between communication capacity and change detection delay, aiming to enhance the overall system performance.

The rest of this paper is organized as follows. In Section II, we derive the QRE of TMSV and coherent states, emphasizing their scaling behavior with noise in the low-noise regime. We also introduce the receiver that achieves the infinite relative entropy in pure loss channel. In Section III, we analyze the performance of different transceivers. While achieving the QRE may require joint measurement, which introduces additional latency, we demonstrate that a two-mode squeezer (TMS) followed by photon number resolving (PNR) detector asymptotically attains the QRE in the limit of infinite input mean

^{*} Part of this work will be presented at IEEE International Symposium on information theory (ISIT) 2025.

photon number $\bar{n} \to \infty$ without the need of joint measurement. Furthermore, we propose a conjecture that TMSV state is optimal among two-mode Gaussian state and present the numerical evidence as well as theoretical analysis. In Section IV, we present the joint communication and change detection problem, showing that pre-shared entanglement simultaneously enhances channel capacity and reduces change detection latency. We also numerically simulate the CUSUM test to illustrate the detection process and demonstrate the superior performance of the BPSK-modulated TMSV state.

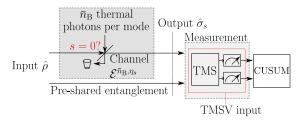


FIG. 1: In a lossy thermal noise bosonic channel $\mathcal{E}^{\bar{n}_{\mathrm{B}},\eta_s}$, detecting abrupt transmittance changes from η_0 to η_1 at an unkown time τ_c is important. A quantum state $\hat{\rho}$ is continuously sent through the channel, with the potential to utilize pre-established entanglement with the receiver. The output state $\hat{\sigma}_s$ is then subject to measurement, and the collected data are processed using a CUSUM test. The receiver setup, indicated by a red square in the measurement block, includes a two-mode squeezing (TMS) operation followed by one or two photon-numberresolving (PNR) detector or other appropriate measurement configurations when the input state $\hat{\rho}$ is a TMSV state.

II. Quantum relative entropy of TMSV and coherent states

We apply the formula for QRE between *m*-mode Gaussian states from [10, Eq. (9)]. The QRE expressions for a TMSV input state, D_{TMSV} , and a coherent state input, D_{coh} , are derived in Appendix A.

This section examines the low-noise regime where $\bar{n}_{\rm B} \rightarrow 0$, reducing the lossy thermal noise channel $\mathcal{E}^{\bar{n}_{\rm B},\eta_s}$ to a pure loss channel in this limit. Under these conditions, the QRE for both the coherent state $(D_{\rm coh})$ and the TMSV state $(D_{\rm TMSV})$ diverges to infinite, suggesting the theoretical possibility of instantaneous change detection. However, this is practically unattainable, as both $D_{\rm coh}$ and $D_{\rm TMSV}$ scale as $-\log(\bar{n}_{\rm B})$ when $\bar{n}_{\rm B} \rightarrow 0$. The specific scaling behaviors are given by

$$\lim_{\bar{n}_{\rm B}\to 0} -\frac{D_{\rm coh}}{\log(\bar{n}_{\rm B})} = \bar{n} \left(\sqrt{\eta_0} - \sqrt{\eta_1}\right)^2,\tag{1}$$

$$\lim_{\bar{n}_{\rm B}\to 0} -\frac{D_{\rm TMSV}}{\log(\bar{n}_{\rm B})} = \frac{\bar{n}(1+\bar{n})\left(\sqrt{\eta_0}-\sqrt{\eta_1}\right)^2}{1+\bar{n}(1+\eta_0)}.$$
 (2)

Furthermore, D_{TMSV} diverges strictly faster than D_{coh} ,

as described by

$$\lim_{\bar{n}_{\rm B}\to 0} \frac{D_{\rm TMSV}}{D_{\rm coh}} = \frac{1+\bar{n}}{1+\bar{n}(1-\eta_0)} > 1.$$
(3)

This result indicates the advantage of the TMSV state over the coherent state in the low- $\bar{n}_{\rm B}$ regime [4].

For the coherent state, infinite QRE can be realized using a Kennedy receiver [11]. This approach involves applying a displacement operator $\hat{D}(-\sqrt{\eta_0\bar{n}})$, followed by single-mode photon detection. The displacement operation converts the pre-change state into a vacuum state, while the post-change state remains non-vacuum, ensuring that photons are detected only in the post-change case.

Similarly, achieving infinite QRE is feasible for the TMSV state. When $\bar{n}_{\rm B} = 0$, the output state $\hat{\sigma}_{{\rm T},s}$ is given by $\hat{\sigma}_{{\rm T},s} = \hat{S}^{\dagger}(r_s) \left(|0\rangle \langle 0| \otimes \hat{\sigma}_{\rm th}\right) \hat{S}(r_s)$, where $\hat{S}(r_s)$ represents the TMS operator. By applying an inverse TMS operation $\hat{S}(-r_0)$, followed by single-photon detection (SPD) in the signal mode while tracing out the idler mode, an infinite relative entropy is achieved, as photon detection is exclusive to the post-change scenario.

Interestingly, for both coherent and TMSV input states, the standard CUSUM test can detect changes without requiring precise knowledge of the output distribution. The test signals a change whenever a photon is detected registered. Despite these theoretical insights, practical challenges limit the feasibility of these results. High-precision displacement and TMS operations remain technically demanding in contemporary experimental setups.

III. Comparison of transceivers

We analyze different pairings of input states and receiver architectures. The input states considered include coherent, squeezed coherent, EA coherent [12], and TMSV states. The receiver includes homodyne, Kennedy, and TMS followed by PNR detection. To denote the relative entropy S, we adopt a notation where the first subscript specifies the input state and the second subscript indicates the receiver. We omit "TMS" when referring to PNR-based receivers. See the details in the Appendix B

A. Asymptotic Attainment of QRE for TMSV State

We demonstrate that the relative entropy for the TMSV state, when measured using a TMS followed by a PNR detector on the signal mode, asymptotically approaches the QRE for the TMSV input state:

$$\lim_{\bar{n}\to\infty}\frac{S_{\rm TMSV,PNR}^{(\infty)}}{D_{\rm TMSV}} = 1,$$
(4)

where $S_{\text{TMSV,PNR}}^{(\infty)}$ is given in (B12), and superscript (∞) indicates an ideal PNR detector with infinite photon resolution. Specifically, both $S_{\text{TMSV,PNR}}^{(\infty)}$ and D_{TMSV} scale

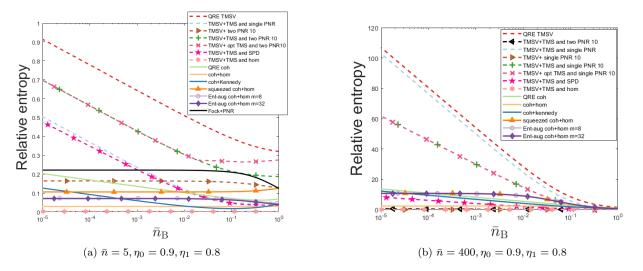


FIG. 2: Relative entropy vs. mean photon number of the thermal noise level for various transceiver. The dashed curves are for TMSV input state, and the solid curves are for coherent input state. The number following "PNR" represents the maximum resolvable photon number of the detector, while absence of the number indicates an ideal PNR detector.

linearly with \bar{n} as $\bar{n} \to \infty$:

$$\lim_{\bar{n}\to\infty} \frac{S_{\text{TMSV,PNR}}^{(\infty)}}{\bar{n}} = \lim_{\bar{n}\to\infty} \frac{D_{\text{TMSV}}}{\bar{n}}$$
(5)
$$= \frac{(\sqrt{\eta_1} - \sqrt{\eta_0})^2}{1 - \eta_0} \log\left(1 + \frac{1}{\bar{n}_{\text{B}}}\right).$$
(6)

B. Numerical Results: Performance Comparison of Transceivers

We numerically evaluate the QRE and relative entropy for the transceivers discussed in Section II and Appendix B. The results are plotted in Fig. 2 as a function of $\bar{n}_{\rm B} \in [10^{-5}, 1]$, with $\eta_0 = 0.9$ and $\eta_1 = 0.8$. In this figure, the number following "PNR" indicates the maximum photon resolution of the PNR detector, and the absence of a number represents an ideal PNR detector. For the EA coherent transceiver from Ref. [12], the relative entropy values $S_{\rm ec,hom}(m)$ are maximized over the displacement energy α_r , and the optimized values are plotted. The relative entropy for a Fock state with a PNR detector is omitted in Fig. 2b because its probability mass function (p.m.f.) involves hypergeometric functions, which are computationally challenging to evaluate for large \bar{n} .

TMSV state input—In the low-noise regime, a preshared TMSV state combined with TMS and SPD on the signal mode at the receiver surpasses the performance of the coherent transceiver. Increasing the photon resolution of the PNR detector enhances the relative entropy. However, the TMSV state with TMS and homodyne detection yields suboptimal performance even when the squeezing parameter is optimized.

As shown in Fig. 2b, for a TMSV state input, using two PNR detectors with a resolution of 10 performs worse than tracing out the idler mode and employing an SPD at the signal mode, when \bar{n} is large. This phenomenon arises because, after a tap, the output state transitions from containing few photons in the signal mode and many photons in the idler mode to containing many photons in both modes. Two imperfect PNR detectors are less sensitive to this change, as they distinguish cases where both modes contain few photons. In contrast, tracing out the idler mode simplifies the problem to a scenario where the signal mode changes from containing few photons to containing many, making this transition easily detectable by an SPD.

In both figures, we compare our calculated squeezing parameter with the optimized squeezing parameter, as well as the case when the squeezing parameter is zero (direct photon detection). In Fig. 2a, when \bar{n} is relatively small, direct photon detection shows comparable performance. However, in Fig. 2b, when \bar{n} is large, the performance without squeezing is poor. Moreover, since both \bar{n} and $\bar{n}_{\rm B}$ contributes to the relative entropy, when \bar{n} dominates $\bar{n}_{\rm B}$, our calculated squeezing parameter closely matches the optimal value. However, when $\bar{n}_{\rm B}$ dominates, TMS should enhance the impact of $\bar{n}_{\rm B}$, so an optimized TMS outperforms the TMS we calculate.

Coherent state related input—The Kennedy receiver approach achieves the QRE for the coherent state when \bar{n} is large. The entanglement-augmented (EA) and squeezed coherent transceivers outperform the coherent transceiver in terms of relative entropy per mode, as shown in Fig. 2. However, for the EA coherent transceiver, the CUSUM test detects a change only after receiving a full block of m states, introducing additional delays. Larger values of m result in greater delays, so it is optimal to choose smaller m when $S_{ea,coh}(m)$ is equal for different values of m, as seen in Fig. 2b.

Fock state input— While the Fock state is optimal for transmittance sensing in a lossy thermal noise channel, as it achieves the quantum Fisher information (QFI) [13], it becomes suboptimal for transmittance change detection because $S_{\text{Fock,PNR}}$ remains finite as $\bar{n}_{\text{B}} \rightarrow 0$, unlike TMSV and coherent state.

C. Conjecture of the optimality of TMSV state

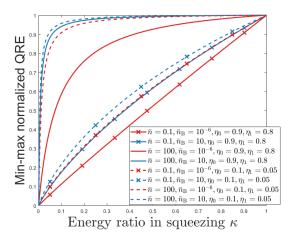


FIG. 3: Proportion of energy in squeezing versus minmax normalized QRE. The solid curves are when $\eta_0 = 0.9$ and $\eta_1 = 0.8$, and the dashed curves are when $\bar{n}_{\rm B} = 10$, and $\eta_1 = 0.05$. The blue curves are when $\bar{n}_{\rm B} = 10$, and the red curves are when $\bar{n}_{\rm B} = 10^{-6}$. The curve with marker is when $\bar{n} = 0.1$ while without marker is when $\bar{n} = 100$.

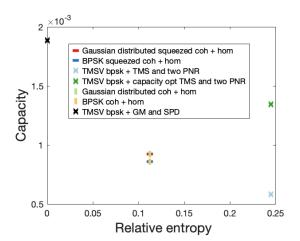


FIG. 4: Relative entropy versus channel capacity in joint communication and change detection problem. $\bar{n} = 0.001$, $\bar{n}_{\rm B} = 10$, $\eta_0 = 0.9$, and $\eta_1 = 0.8$. Alice sends a codeword to Bob, who employs CUSUM test for change detection of transmittance and decode the codeword for communication.

We propose the following conjecture: TMSV state is

the optimal two-mode Gaussian state that maximizes QRE for detecting transmittance change in $\mathcal{E}^{\bar{n}_{\mathrm{B}},\eta_s}$. We begin with the following conjecture:

Conjecture 1. For transmittance change detection in $\mathcal{E}^{\bar{n}_{\mathrm{B}},\eta_s}$ using a displaced TMSV state $\hat{\rho}_{\Sigma,\mu}$, where μ and Σ denote the mean vector and covariance matrix. Let $\kappa = \frac{\bar{n}_{\Sigma}}{\bar{n}}$ be the energy ratio allocated to squeezing, where \bar{n}_{Σ} is the energy in squeezing. We conjecture that the QRE $D(\hat{\rho}_{\Sigma,\mu})$ is maximized when all energy is allocated to squeezing, i.e., $\kappa = 1$.

We are currently unable to prove this conjecture analytically due to the complexity of the QRE expression. Thus, we numerically calculate $\partial_{\kappa}D(\hat{\rho}_{\Sigma,\mu})$ across a with range of coefficients $\bar{n}_{\rm B}$, \bar{n} , η_0 , η_1 , and κ . In all tested cases, the derivative is positive, indicating that $D(\hat{\rho}_{\Sigma,\mu})$ increases monotonically with κ . Furthermore, the Fig. 3 shows the min-max normalized QRE versus κ , also supports the conjecture 1. Assuming the conjecture holds, we can establish the optimality of the TMSV state among all two-mode Gaussian states under an energy constraint.

Lemma 1. For two Gaussian state $\hat{\rho}_{\Sigma_1,\mu_1}$ and $\hat{\rho}_{\Sigma_2,\mu_2}$, if $\Sigma_1 - \Sigma_2$ is positive semi-definite, $\bar{n}_{\Sigma_1} \ge \bar{n}_{\Sigma_1}$, where \bar{n}_{Σ_k} is the mean photon number from the covariance matrix Σ_k .

Proof.
$$\bar{n}_1 - \bar{n}_2 = \frac{1}{2} \operatorname{tr} \{ \Sigma_1 - \Sigma_2 \} \ge 0.$$

A general Gaussian state with energy constraint \bar{n} can be expressed as a Gaussian mixture of pure Gaussian state [14, Eq. (3.32)]:

$$\hat{\sigma}_{\Sigma,\mu} = \int p_G(\Sigma - \Sigma_0, \xi) \hat{\rho}_{\Sigma_0,\mu-\xi} d\xi, \qquad (7)$$

where $p_G(\Sigma, \xi)$ is a Gaussian p.d.f. with mean vector and covariance matrix ξ , and Σ , respectively, and $\Sigma - \Sigma_0$ is positive semi-definite. Its QRE satisfies

$$D(\hat{\sigma}_{\Sigma,\mu}) = D\left(\int p_G(\Sigma - \Sigma_0, \xi)\hat{\rho}_{\Sigma_0,\mu-\xi}d\xi\right)$$
(8)

$$\leq \int p_G(\Sigma - \Sigma_0, \xi) D\left(\hat{\rho}_{\Sigma_0, \mu - \xi}\right) d\xi \qquad (9)$$

$$\leq D\left(\hat{\rho}_{\Sigma_0',0}\right) \int p_G(\Sigma - \Sigma_0, \xi) d\xi \qquad (10)$$

$$\leq D\left(\hat{\rho}_{\Sigma',0}\right),\tag{11}$$

where the first inequality is due to the joint convexity of QRE [15, Th. 11.12]. Let $\bar{n}_{\hat{\rho}}$ be the mean photon number of $\hat{\rho}$, define Σ' and Σ'_0 satisfies $\bar{n}_{\hat{\rho}_{\Sigma',0}} = \bar{n}_{\hat{\rho}_{\Sigma,\mu-\xi}}$, $\bar{n}_{\hat{\rho}_{\Sigma_0,\mu-\xi}} = \bar{n}_{\hat{\rho}_{\Sigma',0}}$. By Conjecture 1 we have $D\left(\hat{\rho}_{\Sigma'_0,0}\right) \geq D\left(\hat{\rho}_{\Sigma_0,\mu-\xi}\right)$, thus, (10) holds. Furthermore, by Lemma 1 and $\Sigma - \Sigma_0$ is positive semi-definite, we have $\bar{n}_{\hat{\rho}_{\Sigma',0}} \geq \bar{n}_{\hat{\rho}_{\Sigma'_0,0}}$. Therefore, equation (11) holds since $D\left(\hat{\rho}_{\Sigma,0}\right) \geq D\left(\hat{\rho}_{\Sigma_0,0}\right)$ and (although not rigorously proven here) $D\left(\hat{\rho}_{\Sigma,0}\right)$ that is QRE of TMSV state increases when the input energy increases.

IV. Joint transmittance change detection and communication

Recall that the expected detection delay scales as $\frac{\log(\gamma)}{S(p_1||p_0)}$, where γ is the threshold parameter governing the false alarm rate, and $S(p_1||p_0)$ denotes the relative entropy between the post- and pre-change distributions. For our simulation, we adopt the same parameter settings used in Fig. 4: $\bar{n} = 0.001$, $\bar{n}_{\rm B} = 10$, and $\eta_0 = 0.9$. Each plotted curve represents the average latency over 20,000 independent Monte Carlo runs.

A new line of research explores scenarios where Alice transmits codewords to Bob, who must simultaneously decode the messages for communication while performing a CUSUM test for change detection [12]. The codeword x is drawn from a codebook C, and the communication channel is modeled as a discrete memoryless channel (DMC) characterized by the conditional probability distribution $p_s(Y|X)$, where s = 0, 1. Recent work [9] assumes that Bob has the knowledge of the transmitted codeword when conducting the CUSUM test for change detection, allowing the CUSUM test to be applied directly to the conditional distribution $p_s(Y|X)$, while the communication task still operates on $p_s(Y)$.

In this work, we address a more realistic setting in which the receiver lacks the knowledge of the codeword during the change detection task. Consequently, the CUSUM test must operate on the mixture of probability distributions corresponding to all possible codewords, i.e., $p_s(Y) = \int_{x \in X} p(x)p_s(Y|x)dx$. Our objective is to jointly optimize the receiver design to balance the trade-off between maximizing channel capacity for communication and minimizing latency for change detection.

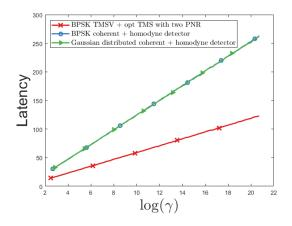


FIG. 5: We numerically simulate the performance of the CUSUM test to evaluate change detection latency. Recall that the expected change detection latency scales as $\frac{\log(\gamma)}{S(p_1)|p_0}$, where γ is the threshold parameter controlling the false alarm rate and $S(p_1||p_0)$ is the relative entropy. We adopt the same parameter settings used in Fig. 4: $\bar{n} = 0.001, \bar{n}_{\rm B} = 10$, and $\eta_0 = 0.9$. Each plotted curve represents the average latency over 20,000 independent Monte Carlo runs.

Squeezed coherent state transceiver —For the lossy thermal noise bosonic channel, we analyze squeezed coherent input state $|x;r\rangle$ with binary phase-shift keying (BPSK) or Gaussian modulation. In the BPSK case, the modulation variable x takes values $-\alpha$ or α , satisfying the energy constraint $\alpha^2 + \sinh^2 r = \bar{n}$. For Gaussian modulation, $x \sim \mathcal{N}(0, \sigma^2)$, with total mean photon number satisfying $\sigma^2 + \sinh^2 r = \bar{n}$. The received signal is detected using a homodyne detector for both scenarios.

In Fig. 4, we compare the cases where r = 0 such that the input is a coherent state and where r is optimized to maximize channel capacity. The results indicate that when the channel quality is poor, allocating all energy to displacement (i.e., setting r = 0) is preferable.

BPSK TMSV state transceiver —We propose using a BPSK-modulated pre-shared TMSV state, whose covariance matrix is given by:

$$\Sigma_{\hat{\rho}_{i}} = \begin{bmatrix} \mu_{1} & (-1)^{i}\mu_{2} & 0 & 0\\ (-1)^{i}\mu_{2} & \mu_{1} & 0 & 0\\ 0 & 0 & \mu_{1} & (-1)^{i-1}\mu_{2}\\ 0 & 0 & (-1)^{i-1}\mu_{2} & \mu_{1} \end{bmatrix},$$
(12)

where $\mu_1 = \bar{n} + \frac{1}{2}$, $\mu_2 = \sqrt{\bar{n}(\bar{n}+1)}$, and $i \in \{0,1\}$.

BPSK phase modulation of TMSV states has been shown to approach the fundamental limit of entanglement-assisted channel capacity and to significantly outperform the (unassisted) Holevo capacity of classical communication, with the capacity enhancement factor goes to infinity as $\bar{n} \to 0$ [8]. The output is pulseposition modulated with probability distribution given in [8, Eq. (7)(8)], and we numerically evaluate both the relative entropy and channel capacity numerically for this setup, using system parameters M = 2, K = 2, and n = 8 as defined in [8]. As shown in Fig. 4, employing TMSV input states received by two PNR detectors and an optimized squeezing parameter simultaneously improves communication capacity and decreases the change detection latency.

Fig. 5 presents the numerical simulations of CUSUM test latency for three transceivers:BPSK-modulated TMSV input with optimized TMS and two PNR detectors, BPSK-modulated coherent state with homodyne detector, and Gaussian-modulated coherent state with homodyne detector. In each simulation, after the change occurs at time n_c , the data sample x_k is generated from the post-change p.d.f. p_1 . The CUSUM statistic is updated recursively as: $f_i = \max\{f_{i-1} + \log \frac{p_1(x_i)}{p_0(x_i)}, 0\}$, and a change is declared when $f_i \ge \log(\gamma)$ at some time n_d , where γ is related to the false alarm rate and is predetermined. The detection latency is then evaluated as $t = n_d - n_c$. Each point in the figure is an average of 20,000 independent simulations. As predicted by the relative entropy in Fig. 4, the performance of the two coherent state transceivers is close, while the BPSK-modulated TMSV transceiver has much smaller latency.

V. Conclusion

We analyze the performance of various quantum transceivers in the low-noise regime. Our results reveal that the QRE for both TMSV and coherent state inputs scales as $-\log \bar{n}_{\rm B}$, indicating that transmittance changes cannot be detected instantaneously. However, leveraging a TMSV state with TMS and PNR detection at the receiver significantly enhances change detection. Furthermore, we prove that this approach asymptotically attains the fundamental QRE limit as $\bar{n} \to \infty$. Notably, the presence of TMS at the receiver substantially increases the relative entropy when the input energy is high.

- E. S. Page, Continuous inspection schemes, Biometrika 41, 100 (1954).
- [2] Y. Gong, A. Wonfor, J. H. Hunt, I. H. White, and R. V. Penty, Experimental demonstration of confidential communication with quantum security monitoring, Sci. Reports 11, 21686 (2021).
- [3] G. Lorden, Procedures for reacting to a change in distribution, The ann. math. stat., 1897 (1971).
- [4] M. Fanizza, C. Hirche, and J. Calsamiglia, Ultimate limits for quickest quantum change-point detection, Phys. rev. lett. 131, 020602 (2023).
- [5] T. L. Lai, Information bounds and quick detection of parameter changes in stochastic systems, IEEE Trans. Inf. theory 44, 2917 (1998).
- [6] Z. Gong, N. Rodriguez, C. N. Gagatsos, S. Guha, and B. A. Bash, Quantum-enhanced transmittance sensing, IEEE J. Sel. Topics Signal Process. 17, 473 (2023).
- [7] R. Nair and M. Gu, Fundamental limits of quantum illumination, Optica 7, 771 (2020).
- [8] S. Guha, Q. Zhuang, and B. A. Bash, Infinite-fold enhancement in communications capacity using pre-shared entanglement, in 2020 IEEE Int. Symp. Inform. Theory (ISIT) (2020) pp. 1835–1839.
- [9] Y. Xiong, F. Liu, Y. Cui, W. Yuan, T. X. Han, and G. Caire, On the fundamental tradeoff of integrated sensing and communications under gaussian channels, IEEE Trans. on Inf. Theo. 69, 5723 (2023).
- [10] M. M. Wilde, M. Tomamichel, S. Lloyd, and M. Berta, Gaussian hypothesis testing and quantum illumination, Phys. Rev. Lett. **119**, 120501 (2017).
- [11] R. S. Kennedy, A near-optimum receiver for the binary coherent state quantum channel, Research Laboratory of Electronics, MIT, Quarterly Progress Report 108, 219 (1973).
- [12] S. Guha, T. C. John, and P. Basu, Quantum-enhanced quickest change detection of transmission loss (2025), arXiv:2503.12276 [quant-ph].
- [13] C. Weedbrook, S. Pirandola, R. García-Patrón, N. J. Cerf, T. C. Ralph, J. H. Shapiro, and S. Lloyd, Gaussian quantum information, Rev. Mod. Phys. 84, 621 (2012).
- [14] T. Matsubara, P. Facchi, V. Giovannetti, and K. Yuasa, Optimal gaussian metrology for generic multimode interferometric circuit, New Jour. Phys. 21, 033014 (2019).

Acknowledgment

This research was supported by the DARPA Quantum Augmented Networks (QuANET) program. The views, opinions, and findings expressed in this paper are those of the authors and do not necessarily reflect the official views or policies of the Department of Defense or the U.S. Government.

- [15] M. A. Nielsen and I. L. Chuang, Quantum Computation and Quantum Information (Cambridge University Press, New York, NY, USA, 2000).
- [16] C. Cui, J. Postlewaite, B. N. Saif, L. Fan, and S. Guha, Superadditive communications with the green machine: a practical demonstration of nonlocality without entanglement, arXiv:2310.05889 (2023).
- [17] D. Deutsch, Quantum theory, the church-turing principle and the universal quantum computer, Proceedings of the Royal Society of London. A. Math. Phys. Sci. 400, 97 (1985).
- [18] S. Guha, Structured optical receivers to attain superadditive capacity and the holevo limit, Phys. Rev. Lett. 106, 240502 (2011).
- [19] Z. Gong, N. Rodriguez, C. N. Gagatsos, S. Guha, and B. A. Bash, Quantum-enhanced transmittance sensing, IEEE J. Sel. Topics in Signal Process. 17, 473 (2023).
- [20] S. Guha, Classical Capacity of the Free-Space Quantum-Optical Channel, Master's thesis, Massachusetts Institute of Technology (2004).

A. QRE of TMSV and coherent state

In this section, we derive the QRE between *m*-mode Gaussian state $\hat{\sigma}_1$ and $\hat{\sigma}_0$ employing the formula in [10, Eq. (9)]. Let $\mu_{\hat{\sigma}_s}$ and $\Sigma_{\hat{\sigma}_s}$ be the mean vector and covariance matrix of the state $\hat{\sigma}_s$, respectively, and s = 0, 1. The QRE is given by:

$$D\left(\hat{\sigma}_{1}||\hat{\sigma}_{0}\right) = \left[\ln\left(\frac{Z_{\hat{\sigma}_{1}}}{Z_{\hat{\sigma}_{0}}}\right) - \operatorname{tr}\left\{\Gamma\Sigma_{\hat{\sigma}_{1}}\right\} + \gamma G_{\hat{\sigma}_{0}}\gamma^{T}\right]/2,$$

where $Z_{\hat{\sigma}_s} = \det (\Sigma_{\hat{\sigma}_s} + i\Omega/2), \ \Gamma = G_{\hat{\sigma}_1} - G_{\hat{\sigma}_0}, \ G_{\hat{\sigma}_s} = 2i\Omega \operatorname{arccoth} (2i\Sigma_{\hat{\sigma}_s}\Omega), \ I_m \text{ is } m \times m \text{ identity matrix, } \Omega = \begin{bmatrix} 0 & I_m \\ -I_m & 0 \end{bmatrix}, \text{ and } \gamma = \mu_{\hat{\sigma}_1} - \mu_{\hat{\sigma}_0}.$

1. QRE for the TMSV input state

The TMSV state is a zero-mean pure Gaussian state characterized by the covariance matrix (in $\hat{q}\hat{q}\hat{p}\hat{p}$ form)

$$\Sigma_{\hat{\rho}_{\mathrm{T},s}} = \begin{bmatrix} \mu_1 & \mu_2 & 0 & 0\\ \mu_2 & \mu_1 & 0 & 0\\ 0 & 0 & \mu_1 & -\mu_2\\ 0 & 0 & -\mu_2 & \mu_1 \end{bmatrix}, \quad (A1)$$

where $\mu_1 = \bar{n} + \frac{1}{2}$, $\mu_2 = \sqrt{\bar{n}(\bar{n}+1)}$. The signal mode of the TMSV state is sent through the lossy thermal noise bosonic channel $\mathcal{E}^{\bar{n}_{\mathrm{B}},\eta_s}$, while the idler mode is pre-shared with the receiver. The output state $\hat{\sigma}_{\mathrm{T},s}$ remains a zeromean Gaussian state with a covariance matrix given by:

$$\Sigma_{\hat{\sigma}_{\mathrm{T},s}} = X \Sigma_{\hat{\rho}_{\mathrm{T},s}} X^T + Y$$

$$= \begin{bmatrix} w_{11}(s) & w_{12}(s) & 0 & 0 \\ w_{12}(s) & w_{22} & 0 & 0 \\ 0 & 0 & w_{11}(s) & -w_{12}(s) \\ 0 & 0 & -w_{12}(s) & w_{22} \end{bmatrix},$$
(A2)
(A2)

where $X = \text{diag}(\sqrt{\eta_s}, 1, \sqrt{\eta_s}, 1), \quad Y = \text{diag}((\bar{n}_{\rm B} + \frac{1}{2})(1 - \eta_s), 0, (\bar{n}_{\rm B} + \frac{1}{2})(1 - \eta_s), 0)$, and

$$w_{11}(s) = \bar{n}_{\rm B}(1 - \eta_s) + \eta_s \bar{n} + \frac{1}{2},$$
 (A4)

$$w_{22} = \bar{n} + \frac{1}{2}$$
, and (A5)

$$w_{12}(s) = \sqrt{\eta_s \bar{n}(\bar{n}+1)}.$$
 (A6)

The covariance matrix $\Sigma_{\hat{\sigma}_{T,s}}$ can be diagonalized using a two-mode squeezer (TMS) represented by a symplectic matrix:

$$L_{\hat{\sigma}_{\mathrm{T},s}} = \begin{bmatrix} \sqrt{\nu_s^2 + 1} & \nu_s & 0 & 0\\ \nu_s & \sqrt{\nu_s^2 + 1} & 0 & 0\\ 0 & 0 & \sqrt{\nu_s^2 + 1} & -\nu_s\\ 0 & 0 & -\nu_s & \sqrt{\nu_s^2 + 1} \end{bmatrix},$$
(A7)

where the coefficient is:

$$\nu_s = \frac{1}{\sqrt{2}} \sqrt{\frac{w_{11}(s) + w_{22}}{\sqrt{(w_{11}(s) + w_{22})^2 - 4w_{12}^2(s)}}} - 1.$$
(A8)

Thus, the covariance matrix of output state yields $\Sigma_{\hat{\sigma}_{\mathrm{T},s}} = L_{\hat{\sigma}_{\mathrm{T},s}} \Sigma_{\hat{\sigma}_{\mathrm{T},s}}^{(d)} L_{\hat{\sigma}_{\mathrm{T},s}}^{T}$, where the diagonalized covariance matrix is $\Sigma_{\hat{\sigma}_{\mathrm{T},s}^{(d)}} =$ diag $(\bar{n}_{\mathrm{T},1}(s) + \frac{1}{2}, \bar{n}_{\mathrm{T},2}(s) + \frac{1}{2}, \bar{n}_{\mathrm{T},1}(s) + \frac{1}{2}, \bar{n}_{\mathrm{T},2}(s) + \frac{1}{2}),$ and $L_{\hat{\sigma}_{\mathrm{T},s}}^{T}$ is the transpose of $L_{\hat{\sigma}_{\mathrm{T},s}}$. The mean photon number of the signal and the idler mode of the two-mode thermal state $\hat{\sigma}_{\mathrm{T},s}^{(d)}$ are:

$$\bar{n}_{\mathrm{T},1}(s) = \frac{1}{2} \left(a(s) + w_{11}(s) - w_{22} - 1 \right), \text{ and }$$
 (A9)

$$\bar{n}_{\mathrm{T},2}(s) = \frac{1}{2} \left(a(s) + w_{22} - w_{11}(s) - 1 \right),$$
 (A10)

with $a(s) = \sqrt{(w_{11}(s) + w_{22})^2 - 4w_{12}^2(s)}$. Applying the formula (A1), the QRE between $\hat{\sigma}_{T,1}$ and $\hat{\sigma}_{T,0}$ yields:

$$D_{\text{TMSV}} = \left(b\left(1 + \bar{n}_{\text{T},2}(1)\right) + c\bar{n}_{\text{T},1}(1)\right)^2 \log\left(1 + \frac{1}{\bar{n}_{\text{T},1}(0)}\right) \\ + \left(b\left(1 + \bar{n}_{\text{T},1}(1)\right) + c\bar{n}_{\text{T},2}(1)\right)^2 \log\left(1 + \frac{1}{\bar{n}_{\text{T},2}(0)}\right) \\ + \log\left((1 + \bar{n}_{\text{T},1}(0))(1 + \bar{n}_{\text{T},2}(0))\right) \\ - g(\bar{n}_{\text{T},1}(1)) - g(\bar{n}_{\text{T},2}(1)), \qquad (A11)$$

where $b = \left(\nu_1 \sqrt{1 + \nu_0^2} - \nu_0 \sqrt{1 + \nu_1^2}\right)^2$, $c = \left(\nu_0 \nu_1 - \sqrt{1 + \nu_1^2} \sqrt{1 + \nu_0^2}\right)^2$, and $g(x) = (1 + x) \log(1 + x) - x \log(x)$.

2. QRE for coherent input state

A coherent state input with mean photon number \bar{n} is characterized by the mean vector $\mu_{\hat{\rho}_{\rm coh}} = [\sqrt{2\bar{n}}, 0]$ and covariance matrix $\Sigma_{\hat{\rho}_{\rm coh}} = I_2/2$. After passing through the channel, the output state has mean vector and covariance matrix $\mu_{\hat{\sigma}_{\rm coh,s}} = [\sqrt{2\eta_s\bar{n}}, 0]$ and $\Sigma_{\hat{\sigma}_{\rm coh,s}} = (\frac{1}{2} + \bar{n}_{\rm B}(1 - \eta_s)) I_2$. The QRE between the post-change state $\hat{\sigma}_{{\rm coh},1}$ and pre-change state $\hat{\sigma}_{{\rm coh},0}$ is:

$$D_{\rm coh} = \log\left(1 + \bar{n}_{\rm B}(1 - \eta_0)\right) \bar{n}_{\rm B}(1 - \eta_1) \log\left(\bar{n}_{\rm B}(1 - \eta_1)\right) - \left(1 + \bar{n}_{\rm B}(1 - \eta_1)\right) - \log\left(1 - \frac{1}{1 + \bar{n}_{\rm B}(1 - \eta_0)}\right) \times \left(\bar{n}_{\rm B}(1 - \eta_1) + \bar{n}\left(\sqrt{\eta_0} - \sqrt{\eta_1}\right)^2\right).$$
(A12)

B. Relative entropy of various transceivers

1. Coherent state input with homodyne detection receiver

When a coherent state is transmitted through $\mathcal{E}^{\bar{n}_{\mathrm{B}},\eta_s}$ and \hat{q} quadrature of the output state is measured via homodyne detection, the channel reduces the quantum channel to a classical lossy AWGN channel. The resulting data is described by a Gaussian distributed random variables X_s , where $X_s \sim \mathcal{N}\left(\sqrt{\eta_s \bar{n}}, \frac{1+2\bar{n}_{\mathrm{B}}(1-\eta_s)}{4}\right)$. The relative entropy between the post-change p.d.f. of X_1 and prechange p.d.f. of X_0 is:

$$S_{\text{coh,hom}} = \frac{\bar{n}_{\text{B}} (\eta_0 - \eta_1) + 2\bar{n}(\sqrt{\eta_0} - \sqrt{\eta_1})^2}{1 + 2\bar{n}_{\text{B}}(1 - \eta_0)} + \frac{1}{2} \log \left(\frac{1 + 2\bar{n}_{\text{B}}(1 - \eta_0)}{1 + 2\bar{n}_{\text{B}}(1 - \eta_1)}\right).$$
(B1)

2. Coherent state input with kennedy receiver

The output state has mean vector and covariance $\left[\sqrt{2\eta_s \bar{n}}, 0\right]$ and $\left(\frac{1}{2} + \bar{n}_{\rm B}(1 - \eta_s)\right) I_2$. The output prechange p.d.f.

$$p(X_0 = k) = \frac{(\bar{n}_{\rm B}(1 - \eta_0))^k}{(1 + \bar{n}_{\rm B}(1 - \eta_0))^{k+1}}.$$
 (B2)

The output post-change p.d.f. is:

$$p(X_{1} = k) = e^{-\alpha_{d}^{2}} \sum_{l=0}^{\infty} \frac{(\bar{n}_{B}(1 - \eta_{1}))^{l}}{(1 + \bar{n}_{B}(1 - \eta_{1}))^{l+1}} \\ \times \begin{cases} \sqrt{\frac{l!}{k!}} (-\alpha_{d})^{k-l} L_{l}^{(k-l)}(\alpha_{d}^{2}) & k \ge l \\ \sqrt{\frac{k!}{l!}} (\alpha_{d})^{l-k} L_{l}^{(l-k)}(\alpha_{d}^{2}) & k < l \end{cases},$$
(B3)

where $\alpha_d = \sqrt{\bar{n}}(\sqrt{\eta_0} - \sqrt{\eta_1}).$

3. Entanglement-augmented and squeezed coherent state with homodyne detector

An *m*-mode entanglement-augmented (EA) coherent state $\hat{\rho}_{ec}$ [12] generated by passing $|0, r\rangle \otimes |0\rangle^{\otimes (m-1)}$ through the *Green Machine* [16], which is modeled by a passive Hadamard unitary [17][18], followed by applying displacement $\hat{D}(\alpha_r)$ to every *m* mode. Here, $|0, r\rangle$ represents a single-mode squeezed vacuum state with squeezing parameter *r*. Each mode satisfies the energy constrain such that $\alpha_r^2 + \frac{\sinh^2 r}{m} = \bar{n}$. Measuring the output state using *m* homodyne detectors produces a multivariate Gaussian distributed random variable X_s with mean vector and covariance matrix

$$\mu_{\boldsymbol{X}_s} = \sqrt{\eta_s} \alpha_r \mathbb{1}_{1 \times m} \tag{B4}$$

$$\Sigma_{\boldsymbol{X}_s} = \frac{1 + 2\bar{n}_{\rm B}(1 - \eta_s)}{4} I_m + \frac{\eta_s(e^{-2r} - 1)}{4m} \mathbb{1}_{m \times m}, \quad (B5)$$

where we define $\mathbb{1}_{k \times l}$ is k by l matrix with entries be all one, and I_m is m by m matrix identity matrix. We calculate the classical relative entropy (CRE) of this receiver using:

$$S\left(\boldsymbol{X}_{1}||\boldsymbol{X}_{0}\right) = \frac{1}{2} \left(\operatorname{tr}\left(\boldsymbol{\Sigma}_{\boldsymbol{X}_{0}}^{-1}\boldsymbol{\Sigma}_{\boldsymbol{X}_{1}}\right) - \ln\frac{|\boldsymbol{\Sigma}_{\boldsymbol{X}_{1}}|}{|\boldsymbol{\Sigma}_{\boldsymbol{X}_{0}}|} - m + \left(\mu_{\boldsymbol{X}_{1}} - \mu_{\boldsymbol{X}_{0}}\right)\boldsymbol{\Sigma}_{\boldsymbol{X}_{1}}^{-1}\left(\mu_{\boldsymbol{X}_{1}} - \mu_{\boldsymbol{X}_{0}}\right)^{T} \right),$$
(B6)

where $|\Sigma_{\boldsymbol{X}_s}|$ denotes the determinant of $\Sigma_{\boldsymbol{X}_s}$. The relative entropy per mode is:

$$S_{\text{ec,hom}}(m) = \frac{S(\boldsymbol{X}_1 || \boldsymbol{X}_0)}{m}.$$
 (B7)

When m = 1, the EA state reduces to a squeezed coherent state, and the relative entropy satisfies

$$S_{\rm sc,hom} = S_{\rm ec,hom}(1). \tag{B8}$$

4. TMSV state with TMS and PNR detectors (Including SPD)

PNR detector performs an ideal photon-number-basis measurement of the quantum state of a mode. As introduced in Section A1, the first mode of TMSV pass through $\mathcal{E}^{\bar{n}_{\mathrm{B}},\eta_s}$ results in a two-mode squeezed thermal state $\hat{\sigma}_{\mathrm{T},s} = \hat{S}^{\dagger}(r_s)\hat{\sigma}^d_{\mathrm{T},s}\hat{S}(r_s)$, where $\hat{S}(r_s)$ represents a TMS with squeezing parameter $r_s = -\arcsin\nu_s$, and ν_s is defined in (A8). In Section II, we show that a receiver constructed by a TMS with squeezing parameter $-r_0$ followed by a single mode photon detector at the first mode and tracing out the second mode achieves infinity relative entropy when $\bar{n}_{\mathrm{B}} = 0$. Now consider $\bar{n}_{\mathrm{B}} > 0$, the data has p.m.f. $p(X_s = k) = \frac{q_s^k}{(1+q_s)^{1+k}}$, where

$$q_0 = \bar{n}_{\mathrm{T},1}(0)$$
 (B9)

$$q_1 = \bar{n}_{T,1}(1) + \nu^2(\bar{n}_{T,1}(1) + \bar{n}_{T,2}(1)),$$
 (B10)

In practice, the PNR detector has finite photon number resolution limit. Suppose the resolution limit is l, the relative entropy is

$$S_{\rm TMSV,PNR}^{(l)} = \left(1 - \left(\frac{q_1}{1+q_1}\right)^{l+1}\right) S_{\rm TMSV,PNR}^{(\infty)}, \quad (B11)$$

where $S_{\text{TMSV,PNR}}^{(\infty)}$ is the relative entropy using the perfect PNR detector and is given by:

$$S_{\text{TMSV,PNR}}^{(\infty)} = q_1 \log\left(\frac{q_1}{q_0}\right) + (1+q_1) \log\left(\frac{1+q_0}{1+q_1}\right).$$
(B12)

Specifically, $S_{\text{TMSV,PNR}}^{(1)}$ corresponds to the case of a single-photon detector (SPD), where the relative entropy is:

$$S_{\text{TMSV,SPD}} = \frac{q_1}{1+q_1} \log\left(\frac{q_1}{q_0}\right) + \log\left(\frac{1+q_0}{1+q_1}\right).$$
 (B13)

5. TMSV input state with TMS and two-PNR based receiver

Instead of tracing out the second mode as in Section B 4, measuring the second mode with PNR detector generates data that is described by a pair of random variables $\boldsymbol{X}_s = \{X_s^{(1)}, X_s^{(2)}\}$. The pre-change p.m.f. is $p_{\boldsymbol{X}_0}(k,l) = \zeta_0(k,l)$, where we define $\zeta_s(k,l) = \frac{\bar{n}_{\mathrm{T},1}(s)^k \bar{n}_{\mathrm{T},2}(s)^l}{(1+\bar{n}_{\mathrm{T},1}(s))^{k+1}(1+\bar{n}_{\mathrm{T},2}(s))^{l+1}}$. The post-change p.m.f. is [19,

Eq. (35)]

$$p_{\mathbf{X}_{1}}(k,l) = \sum_{s=\max(k-l,0)}^{\infty} \zeta_{1} \left(s, s-k+l\right) \tau_{1}^{2(s-k)} s! (s-k+l)! k! l! \\ \times \left| \sum_{u=\max(0,k-s)}^{\min(k,l)} \frac{(-\tau_{1}^{2})^{u} \tau_{2}^{-(k+l-2u+1)}}{(s-k+u)! u! (k-u)! (l-u)!} \right|^{2},$$
(B14)

where $\tau_1 = \tanh(r_1 - r_0)$, $\tau_2 = \cosh(r_1 - r_0)$. Due to the complexity of the $p_{\mathbf{X}_1}(k, l)$, there is no closed form of the relative entropy $S_{\text{TMSV,PNRs}}$. Therefore, we evaluate it numerically.

6. TMSV input state with TMS and homodyne based receiver

Replacing the PNR detector in Section B4 with homodyne detector generates data that is Gaussian distributed $X_s \sim \mathcal{N}(0, q_s)$, the relative entropy is

$$S_{\text{TMSV,hom}} = \frac{(\bar{n}_{\text{B}} - \bar{n})(\eta_0 - \eta_1)}{1 + 2\bar{n}_{\text{B}}(1 - \eta_0) + 2\bar{n}\eta_0} + \log\left(\frac{1 + 2\bar{n}_{\text{B}}(1 - \eta_0) + 2\bar{n}\eta_0}{1 + 2\bar{n}_{\text{B}}(1 - \eta_0) + 2\bar{n}\eta_0}\right). \quad (B15)$$

7. Fock state input with PNR detection at receiver

Fock state is optimal in transmittance sensing in pure loss channel as it achieves the quantum fisher information [13]. The output p.m.f. is- [20, Eq. (7.37)]:

$$p_X(x) = \binom{x+\bar{n}}{x} \frac{(1-\eta_s)^{x+\bar{n}}(1+\bar{n}_{\rm B})^{\bar{n}}\bar{n}_{\rm B}^x}{(1+\bar{n}_{\rm B}(1-\eta_s))^{x+\bar{n}+1}} \\ \times {}_2F_1 \begin{bmatrix} -x, -\bar{n} \\ -(x+\bar{n}) \end{bmatrix}; z(\eta_s, \bar{n}_{\rm B}) \end{bmatrix}, \qquad (B16)$$

where $z(\eta_s, \bar{n}_{\rm B}) = \frac{(\bar{n}_{\rm B} - \eta_s(1 + \bar{n}_{\rm B}))(1 + (1 - \eta_s)\bar{n}_{\rm B})}{(1 - \eta_s)^2 \bar{n}_{\rm B}(1 + \bar{n}_{\rm B})}$ and

$$_{2}F_{1}\begin{bmatrix}a,b\\c\end{bmatrix} = 1 + \frac{ab}{c}z + \frac{a(a+1)b(b+1)}{c(c+1)2!}z^{2} + \cdots$$
(B17)

is the hypergeometric series. We are able to calculate the relative entropy $S_{\rm Fock,PNR}$ numerically.