Insect-Computer Hybrid Speaker: Speaker using Chirp of the Cicada Controlled by Electrical Muscle Stimulation

YUGA TSUKUDA, Research and Development Center for Digital Nature, University of Tsukuba, Japan NAOTO NISHIDA, University of Tsukuba, Japan

JUN-LI LU, Research and Development Center for Digital Nature, University of Tsukuba, Japan

YOICHI OCHIAI, Research and Development Center for Digital Nature, University of Tsukuba, Japan

We propose "Insect-Computer Hybrid Speaker", which enables us to make music made from combinations of computer and insects. Many studies have proposed methods and interfaces to control insects and obtain feedback. However, there has been less research on the use of insects for interaction with third parties. In this paper, we propose a method in which cicadas are used as speakers triggered by using Electrical Muscle Stimulation (EMS). We explored and investigated the suitable waveform of the chirp to be controlled, the appropriate voltage range, and the maximum pitch at which cicadas can chirp.

CCS Concepts: • Human-centered computing \rightarrow Human computer interaction (HCI).

Additional Key Words and Phrases: Insect-Computer Hybrid Speaker, Electrical Muscle Stimulation, Cicada

ACM Reference Format:

Yuga Tsukuda, Naoto Nishida, Jun-Li Lu, and Yoichi Ochiai. 2025. Insect-Computer Hybrid Speaker: Speaker using Chirp of the Cicada Controlled by Electrical Muscle Stimulation. In *Proceedings of ACM CHI Conference on Human Factors in Computing Systems (CHI'21 IICW).* ACM, New York, NY, USA, 6 pages. https://doi.org/10. 1145/nnnnnnnnnnn

1 INTRODUCTION

There is an idea that integrates intersects and computers, namely 'Biobot'. Biobots have attracted interest in the field of rescue and exploration [3] due to their flexible mobility, durability, and supreme efficiency in energy resources. However, in the literature [3–5, 7, 8], little research has been conducted on interactions between people using the insect-computer hybrid interface. In these investigations, an approach for interaction has utilized sounds. By attaching a speaker to the insects, the user can interact with other people. However, this method makes the inorganic part of the interface heavier and, as a result, hinders the movement of insects. The solution to this problem is to use the chirps of the insects themselves. These studies in anatomy and neurology have been conducted to control insect chirps [1, 2]. However, only the simple chirping of an insect itself may not be enough to conduct complex interactions for people with quality. Especially, re-producing complex human voices by using the chirping of insects is difficult. Therefore, we propose an insect-computer hybrid speaker that controls the pitch of insect chirps using an EMS. In particular, we investigate whether the music can be composed by using insects. We utilize cicadas as the devices to produce sounds since cicadas are easily controlled due to the fact that there are no large muscles or internal organs in the abdomens, in addition to tymbal muscles. In the experiments,

Permission to make digital or hard copies of all or part of this work for personal or classroom use is granted without fee provided that copies are not made or distributed for profit or commercial advantage and that copies bear this notice and the full citation on the first page. Copyrights for components of this work owned by others than ACM must be honored. Abstracting with credit is permitted. To copy otherwise, or republish, to post on servers or to redistribute to lists, requires prior specific permission and/or a fee. Request permissions from permissions@acm.org.

CHI'21 IICW, May 2021, Online Virtual Conference

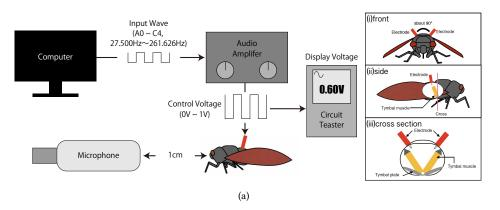
^{© 2025} Association for Computing Machinery.

ACM ISBN 978-x-xxxx-x/YY/MM...\$15.00

https://doi.org/10.1145/nnnnnnnnnnnn

CHI'21 IICW, May 2021, Online Virtual Conference

Yuga Tsukuda et al.





⁽b)

Fig. 1. In the left of (a), our user interface of controlling the pitch of a cicada for producing voices by using electrical stimulation on the tymbal muscles of the cicada. In the right of (a) we show the inserted electrodes into a cicada for controlling as follows. (i) The view from the front of the cicada inserted the electrodes. (ii) The view from the side of the cicada inserted the electrodes and abdominal part near the tymbal muscles. (iii) A cross section of the cicada that inserted the electrodes, which is from the pink line. In (b), we show the image of electrodes attached on a cicada.

we investigated the suitable voltage for control cicadas and the limitation of the generated sound expressions of the cicada speaker. Our contributions are as follows.

- We demonstrate manipulation of the musical scales of the chirps of cicadas by using electrical muscle stimulation.
- For producing sounds from a cicadas, we conducted experiments on the correlation between input voltages and the types of generated sounds, and discussed the limitation of generated sounds with our methods.

2 INSECT-COMPUTER INTERFACE: CONTROLLING CICADA SOUND BY ELECTRICAL MUSCLE STIMULATION, AT A SPECIFIC PITCH INTERVAL

In Figure 1, we use the male cicada of Graptopsaltria nigrofuscata (a large brown cicada), which has the following advantages.

	G#2	A2	A#2	B2	C3	C#3	D3	D#3	E3	F3	F#3
Frequency	103.826	110	116.541	123.471	130.813	138.591	146.832	155.563	164.814	174.614	184.997
Number of maximal pitch cicadas could produce	1	1	0	0	1	2	0	0	1	0	1

Table 1. The frequency of interval of pitch and the maximal pitch cicadas could produce.

- The cicada has fewer muscles or organs near the tymbal muscles (used to produce sound) in the body, compared to the tymbal muscles of other insects, which makes electrical stimulation of the tymbal muscles of a cicada easier.
- The *Graptopsaltria nigrofuscata cicada* is a relatively large species and can be easier to perform surgical procedures such as electrode insertions. In addition, only the male can chirp.

We demonstrate the surgery to make a cicada to generate the chirping waveform by using electrical stimulation as follows. Chirping is produced by contracting the tymbal muscles to vibrate the tymbal plates and amplify the sound in the abdominal cavity [1, 6, 9]. Therefore, the chirp can be controlled by electrical stimulation of the tymbal muscles. The process is as follows. The electrodes are inserted into the abdomen of the cicada through the back [3], as shown in Figure 1. In addition, the other side of the electrode is connected to a circuit for signal input. The waveforms generated to input to a cicadas are square waves, with frequencies from A0 to C4 (27.500Hz to 261.626Hz).

3 EXPERIMENTAL RESULTS

We experiment on the mechanism of control to produce sounds from a cicada by our interface. Specifically, we analyze which range of input voltage (for example, the range of values from 0V to 1V) is required to produce the sound of a cicada, given a specific input interval of pitch (for example, *C*#3).

3.1 Experimental Setting

As shown in our interface in Figure 1, we show how a cicada is electrically stimulated and how we measured the sound of the produced cicada and related input signals. The interface sends an electric signal through the amplifier circuit, and the amplifier circuit enhances the signal and sends it to the semi-sounding muscle of a cicada. We set a microphone located in front of the cicada with one centimeter to record the cicada's sound, when the cicada was electrically stimulated. Note that we used the ECM-CG60¹ (SONY) as a microphone, whose frequency response range is 40Hz to 20kHz. In addition, we fixed the wings of the cicada to keep the same distance between the microphone and the cicada.

Measurement of a process. We installed the circuit tester in parallel on the cicadas for measuring voltage which was flowing through the cicada's body when the cicadas were making sounds. Specifically, we generated a square wave of frequency from A0 to C4 (27.500Hz to 261.626Hz). In a process, given a specific input waveform of frequency (e.g. A0), we gradually increased the voltage from 0V to 1V, and recorded down if the cicada started and continued to produce sound. We terminated the process until the cicada stopped producing sound. Note that the voltage value was displayed on the tester. In the experiments, there were seven cicadas captured in Tsukuba, Japan, and we repeated the same process on each cicada, for the generated waveforms from A0 to C4.

¹https://www.sony.jp/handycam/products/ECM-CG60/

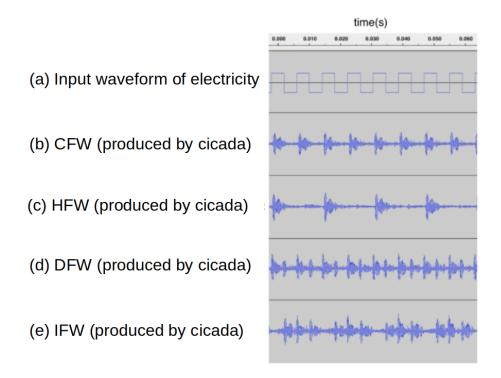


Fig. 2. With a specified frequency of electrical stimulation (i.e., interval of pitch), we showed that (a) the input electrical waveform, and the following four are produced by cicada's sound, which are (b) the waveform of *CFW* (Correct Frequency Wave), (c) the waveform of HFW (Half Frequency Wave), (d) the waveform of DFW (Double Frequency Wave), and the waveform of IFW (Irregular Frequency Wave).

3.2 Analyzing among Input Waveforms (Frequencies), Input Voltages, and the Produced Waveforms (Frequencies) of Cicada's Sound

During the experiment of each cicada, we classed the waveform generated by cicada chirps into four patterns and thus investigated which cicada's waveform pattern was appropriate in most of intervals of pitches. We practically played Pachelbel's canon² and examined whether the chirps of the cicada were produced. In Figure 2, about the waveforms of cicada chirps, the HFW could be produced when entering the voltage lower than the voltage of producing the CFW. Similarly, DFW could be produced by inputting a voltage higher than the voltage of producing CFW.

Note that in an experiment, on a specific input electrical frequency, when gradually increasing the voltage to a cicada, we could observe a possible appearing order of HFW, CFW, and DFW sequentially. However, under a quite low frequency of electricity (that is, low pitch interval), a cicada was not stimulated to generate the HFW of the sound. Furthermore, under a quite high frequency of electricity (that is, a high interval of pitch), a cicada was not stimulated to generate the DFW of the sound.

Specifically, in Figure 3, in the experiments of seven cicadas, we showed the range of the input voltages that triggered the CFW waveform of the cicada sound, and we observed that the voltages of CFW could cover more range of intervals of pitches, than those voltages of HFW or DFW. The

²https://en.wikipedia.org/wiki/Pachelbel's Canon

CHI'21 IICW, May 2021, Online Virtual Conference

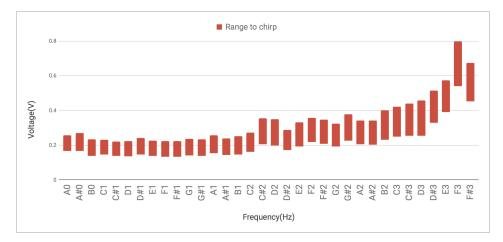


Fig. 3. In experiments, we analyzed the range of input voltages were required for producing cicada's sound for each interval of pitch. We found that the type of the cicada's sound, which had the CFW waveform (i.e., those having similar interval with the input electrical waveform), could be produced in most intervals of pitches (i.e., from *A*0 to *F*#3).

range covered by the CFW waveform of the cicada sound was from A0 to F#3. Note that the mean maximum frequency of the chirps of the cicada was the pitch of C #3 (13.891 Hz).

4 CONCLUSION

We proposed a method to manipulate the musical scales of cicadas' chirps by using electrical muscle stimulation (EMS). We evaluated cicadas as speakers with the suitable range of voltage for control cicadas' chirps and the limitation of the generated chirp expressions. Our experimental results shed light on the production of insect-based communication tools that are energy-efficient, durable, and agile, compared to common robots. In the future, we expect these insect-based communication tools to be used as audio supports in emergency situations such as disasters.

REFERENCES

- H Bennet-Clark. 1997. Tymbal mechanics and the control of song frequency in the cicada Cyclochila australasiae. Journal of Experimental Biology 200, 11 (1997), 1681–1694. arXiv:https://jeb.biologists.org/content/200/11/1681.full.pdf https://jeb.biologists.org/content/200/11/1681
- [2] David Bentley and Ronald R. Hoy. 1974. The Neurobiology of Cricket Song. Scientific American 231, 2 (1974), 34–45. http://www.jstor.org/stable/24950141
- [3] Alper Bozkurt, Edgar J. Lobaton, and Mihail L. Sichitiu. 2016. A Biobotic Distributed Sensor Network for Under-Rubble Search and Rescue. Computer 49, 5 (2016), 38–46. https://doi.org/10.1109/MC.2016.136
- [4] Feng Cao, Chao Zhang, Hao Yu Choo, and Hirotaka Sato. 2016. Insect–computer hybrid legged robot with user-adjustable speed, step length and walking gait. *Journal of The Royal Society Interface* 13, 116 (2016), 20160060. https://doi.org/10.1098/rsif.2016.0060 arXiv:https://royalsocietypublishing.org/doi/pdf/10.1098/rsif.2016.0060
- [5] Hao Yu Choo, Yao Li, Feng Cao, and Hirotaka Sato. 2016. Electrical Stimulation of Coleopteran Muscle for Initiating Flight. PLOS ONE 11, 4 (04 2016), 1–9. https://doi.org/10.1371/journal.pone.0151808
- [6] A. V. Popov. 1981. Sound production and hearing in the cicada, Cicadetta sinuatipennis osh. (Homoptera, Cicadidae). Journal of comparative physiology 142, 2 (01 Jan 1981), 271–280. https://doi.org/10.1007/BF00605745
- [7] Donato Romano, Elisa Donati, Giovanni Benelli, and Cesare Stefanini. 2019. A review on animal-robot interaction: from bio-hybrid organisms to mixed societies. *Biol. Cybern*. 113, 3 (2019), 201–225. https://doi.org/10.1007/s00422-018-0787-5
- [8] Julian Whitman, Nico Zevallos, Matthew J. Travers, and Howie Choset. 2018. Snake Robot Urban Search After the 2017 Mexico City Earthquake. In 2018 IEEE International Symposium on Safety, Security, and Rescue Robotics, SSRR 2018, Philadelphia, PA, USA, August 6-8, 2018. IEEE, 1–6. https://doi.org/10.1109/SSRR.2018.8468633

CHI'21 IICW, May 2021, Online Virtual Conference

 [9] D Young and H Bennet-Clark. 1995. The role of the tymbal in cicada sound production. Journal of Experimental Biology 198, 4 (1995), 1001–1020. arXiv:https://jeb.biologists.org/content/198/4/1001.full.pdf https://jeb.biologists.org/content/ 198/4/1001