STEERING PROSOCIAL AI AGENTS: COMPUTATIONAL BASIS OF LLM'S DECISION MAKING IN SOCIAL SIMULATION

Ji MA

The University of Texas at Austin

First Draft: January 31, 2025 Last Update: April 17, 2025 Patent Pending

Abstract

Large language models (LLMs) increasingly serve as human-like decision-making agents in social science and applied settings. These LLM-agents are typically assigned human-like characters and placed in real-life contexts. However, how these characters and contexts shape an LLM's behavior remains underexplored. This study proposes and tests methods for *probing, quantifying,* and *modifying* an LLM's internal representations in a Dictator Game—a classic behavioral experiment on fairness and prosocial behavior. We extract "vectors of variable variations" (e.g., "male" to "female") from the LLM's internal state. Manipulating these vectors during the model's inference can substantially alter how those variables relate to the model's decision-making. This approach offers a principled way to study and regulate how social concepts can be encoded and engineered within transformer-based models, with implications for alignment, debiasing, and designing AI agents for social simulations in both academic and commercial applications.

Keywords: behavioral experiment, prosocial behavior, large language model based agent, social simulation

Correspondence: Ji Ma, 2315 Red River St, Austin, TX 78712, USA; +1-512-232-4240; maji@austin.utexas.edu. *Acknowledgment*: I thank Chenxin Zhang for her constructive comments on earlier versions of the manuscript. *Funding*: The project is partly supported by (1) the Academic Development Funds from the RGK Center, and computing resources through (2) the Texas Advanced Computing Center at UT Austin (Keahey et al., 2020) and (3) Dell Technologies (Client Memory Team and AI Initiative PoC Lead Engineer Wente Xiong).

1 Introduction

Large Language Models (LLMs) are reshaping social science in unexpected ways. Once used merely to spot keywords or detect sentiments in text, tools like the GPTs, DeepSeek, Llama, and Qwen have swiftly evolved into "digital collaborators" that generate novel hypotheses, synthesize evidence, and even serve as test subjects in behavioral experiments. Researchers across various social science areas can now tap these models for fresh insights that would be cumbersome or impossible to achieve through manual analyses alone.

Yet these advances come with uncertainties. Even subtle changes in prompts can alter an LLM's behavior, raising doubts about how faithfully these models replicate genuine human cognition. Their outputs sometimes reinforce stereotypes or oscillate unexpectedly under different situational cues, complicating efforts to use LLMs as neutral analytical instruments or as proxies for human participants. A lingering question is whether we fully understand what shapes their "thinking" and how to systematically nudge them toward consistent, transparent behavior.

In this article, we propose a framework to probe and modify the internal mechanisms that drive LLM decisions. By focusing on how various inputs (e.g., demographic traits or game framings) encode in the model's hidden layers, we show how to measure and manipulate each factor's impact on LLM decisions without causing unwanted spillover to other variables.

1.1 LLMs in Social Science Research: Trends and Gaps

The application of advanced LLMs has rapidly expanded across various domains of social science research. Traditionally, computational social scientists relied on, for example, text analysis methods such as topic modeling, sentiment analysis, and supervised classification to quantify and interpret human behavior from large textual corpora (Grimmer & Stewart, 2013; Roberts, 2016). These approaches enabled researchers to identify social patterns, measure attitudes, and uncover latent thematic structures in political, cultural, and organizational contexts. However, the

landscape has evolved significantly with the emergence of LLMs like GPT-4, as well as open-source families such as Llama, Gemma, and Qwen.

Unlike conventional machine learning algorithms, LLMs exhibit remarkable zero-shot learning (performing new tasks without seeing any examples) and few-shot learning (learning effectively from only a handful examples) capabilities (Brown et al., 2020). Therefore, LLMs can handle new tasks—ranging from text classification to reasoning—without substantial labeled training data. This has eased large-scale text analysis projects in social science, where manually annotated datasets are often limited (Ziems et al., 2024). Moreover, researchers have begun to utilize LLMs not just as passive tools for coding and summarizing text but also as active "collaborators" in hypothesis generation, literature synthesis, and research ideation (Banker et al., 2024; Zhou et al., 2024; Bail, 2024). In this way, LLMs increasingly shape every stage of empirical inquiry, from initial conceptualization to final reporting (Chang et al., 2024).

1.1.1 LLMs as Synthetic Respondents in Behavioral Experiments

A more recent trend involves using LLMs as "synthetic respondents" in simulated behavioral experiments, aiming to explore whether these models mimic or predict human decision-making. Scholars have applied LLMs to classic setups such as public goods games, trust games, and dictator games to probe the extent to which these AI agents display prosocial or strategic reasoning (Horton, 2023; Xie et al., 2024; Leng & Yuan, 2024). In some instances, LLM-based agents appear to align with average human behaviors, suggesting potential for computationally modeling social interactions (Johnson & Obradovich, 2023; Mei et al., 2024). However, these promising findings are tempered by a persistent fragility: subtle changes in prompts, framing, or situational context often lead to large shifts in the models' responses (Aher et al., 2023; Kozlowski & Evans, 2024).

Some recent studies underscores the limitations of treating LLMs as direct proxies for human participants. For example, in a series of dictator-game experiments, Ma (2024) systematically manipulated LLM agents' personas (e.g., age, gender, personality traits) and examined how these

influences aligned—or failed to align—with known human behaviors. The results revealed significant variations both across different model families and within the same family at different parameter scales. Even more importantly, LLMs did not consistently replicate the distribution or internal drivers of human decision-making, hinting that they lack genuine "psychological" underpinnings despite extensive training on human-generated data. While these AI systems can mirror certain surface-level patterns—especially under carefully worded prompts—they remain highly sensitive to contextual shifts and do not necessarily exhibit the stable, theory-driven processes that characterize human cognition (Lake et al., 2017).

1.1.2 Behavial Evaluation of LLMs: Understanding and Manipulating the Computational Basis

Collectively, this growing body of evidence suggests that merely benchmarking LLM outputs against human behaviors (or desired social norms) does not suffice. If LLMs are to play a larger role in social science research—whether by assisting in coding text or by serving as human-like "participants" in experiments—we must understand their internal operations more deeply. Specifically, we need to examine how different variables (independent variables) within LLMs—such as prompt construction, persona settings, model architectures, or fine-tuning parameters—systematically shape the outputs (dependent variables) these models produce (Anthis et al., 2025, p. 6).

Such inquiry will likely require novel experimental paradigms, where LLMs are studied in controlled settings that vary one factor at a time, allowing researchers to observe whether the model's decision-making changes in ways analogous to—or meaningfully different from—human behavior. In doing so, we stand to gain both methodological rigor and theoretical clarity. LLMs can be powerful tools for text analysis and social simulations, but only if we elucidate the computational basis by which they transform inputs into their internal representations and, eventually, into socially meaningful outputs.

1.2 Structure and Process of LLMs: A Less Technical Overview

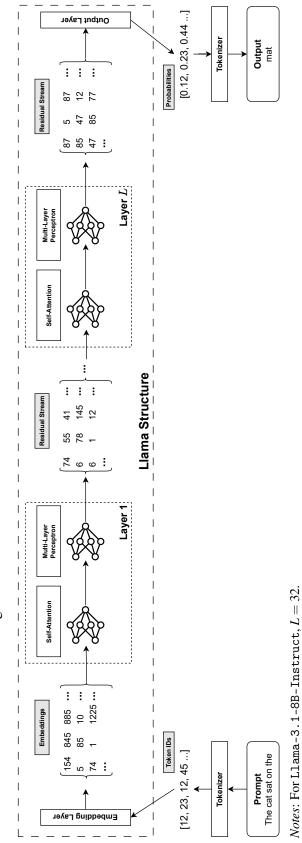
LLMs are designed to predict text token by token—much like a sophisticated version of your smartphone's autocomplete feature. When you see it finish a sentence, it is essentially guessing, based on patterns it has learned, which word (or token) is most likely to come next. For example, imagine you start typing: "The cat sat on the ..." A simple guess might be "mat," since that's a common phrase. But LLMs can go further, understanding that words like "floor" or "sofa" might also fit depending on the broader context. It "knows" this because it has been trained to find patterns in massive amounts of text and then to predict how real sentences typically continue.

We can use the Llama3.1-8B model as an example of how LLMs operate because its architecture and training methodology are representative of the transformer-based language models—the dominant architecture of LLMs (Vaswani et al., 2017). The Llama family of models—originally open-sourced by researchers aiming to democratize access to powerful LLMs—has gained wide adoption in both academic and industry settings.

In broad terms, Llama3.1-8B follows a pipeline that begins by converting textual input into numerical form (i.e., token IDs; 1.2.1), converting these token IDs into high-dimensional embeddings (1.2.2), passing those embeddings through multiple *decoder layers* that refine the representation (1.2.3), and finally using a *head* layer to guess the next most probable token (1.2.4). Below, we delve deeper into the mechanics of this pipeline. Along with the illustration in Figure 1, this explanation demonstrates how the model transforms input text into meaningful predictions.

1.2.1 Tokenizer: Turning Words into Numeric IDs

Computers process numbers, not letters or words. Therefore, one of the first steps in LLM prediction is to convert each word (or token) into a numeric vector. The model used at this step is called the "tokenizer," which assigns a unique number (i.e., token ID) to each word in a large vocabulary. For example, the word "cat" might be assigned the number 3,456, while "mat" could





be 7,891. For the tokenizer used with Llama models, its vocabulary contains 128,256 unique tokens—that is, 128,256 unique numbers that represent different words or pieces of words.

1.2.2 Embedding Layer: Mapping Tokens IDs to Vectors

These embeddings give the model a mathematical representation of the text that can then be further processed. Think of it like having a huge dictionary that maps every token ID to a numerical "fingerprint." In mathematical terms, this layer assigns a unique 4,096-dimensional vector to each token. Together, these vectors of tokens form a huge *embedding matrix* that represents the input text.

1.2.3 The "Thinking Blocks": Stacked Decoder Layers

The "heavy lifting" in Llama3.1-8B happens in 32 stacked Decoder Layers. Each layer refines the representation of the input text (i.e., the embedding matrix) and passes the updated matrix—the *residual stream*—to the next layer. Each decoder layer mainly has two critical components: *Self-Attention Mechanism* and *MLP (Multi-Layer Perceptron)*. Below we intuitively introduce the three major components briefly:

Self-Attention Mechanism. This component helps the model understand which words or tokens in a sentence should be most relevant to each other. For instance, if a sentence discusses "cats chasing mice," the model can learn to focus on words like "chase," "feline," or "mouse" in the right context, even if they appear several words apart. This mechanism allows the model to capture long-range dependencies and understand the relationships between different parts of the text. This design is a key reason why Llama models can generate coherent and contextually relevant sentences and a major breakthrough in natural language processing (Vaswani et al., 2017).

Multi-Layer Perceptron (MLP; or Feed-Forward Network, FFN). After the self-attention sub-block, each layer passes its refined representation into the MLP. The MLP block works like a

further "brain storming" step, discovering intricate patterns that self-attention alone might miss. Essentially, the MLP is a smaller, specialized neural network within each layer. It processes the attention results, letting the model learn more abstract or "deep" language patterns.

Residual Streams (or Skip Connections). After each sub-block (Self-Attention or MLP), the output is added back into the original input of that sub-block. This creates a "residual stream"—also called a "skip connection." It ensures that each layer can refine existing information without discarding what was learned previously. In our "The cat sat on the …" example, a residual connection ensures that early-layer knowledge about "cat" and "mat" persists as later layers weigh in. This "accumulated knowledge" approach makes training deep networks more stable and effective.

1.2.4 Final Output Layer: Predicting the Next Token.

Once the text data flows through all 32 decoder layers, the final layer, labeled as *lm_head* in L1ama3.1-8B, translates the 4,096-dimensional representation into a probability distribution across 128,256 possible tokens (e.g., [0.12, 0.23, 0.22...], a list of 128,256 possibilities,¹ the index position of each possibility corresponds to a unique token). This is where the model ultimately decides what the next word or token should be, given everything it has seen so far. In our example, the model might predict that the next word after "The cat sat on the ..." is "mat" with a 70% probability, "floor" with a 20% probability, and so on.

Through above architecture, Llama3.1-8B can generate coherent and contextually relevant sentences, paragraphs, or even long-form responses. Whether it is predicting "mat" when you type "The cat sat on the …" or handling more intricate tasks, such as summarizing lengthy documents, answering specialized-domain questions, or crafting creative narratives, the model relies on a pipeline of embeddings, attention, MLP, and residual connections—each contributing to the advanced language understanding and generation system.

¹These numbers are logits before transformation with, for example, softmax function.

1.2.5 Relation to Other LLMs

By using Llama3.1-8B as an illustration, we can see the common building blocks of transformer-based LLMs—the dominant architecture of LLMs. These building blocks include tokenization, high-dimensional word embeddings, stacked decoder layers that perform self-attention and feedforward transformations, and an output layer that predicts the next token.

While different models may vary in the number of layers, hidden units, or training data, their core principles remain broadly similar. For example, some models, such as the state-of-the-art open-source reasoning model DeepSeek-R1, refine the feedforward sub-block by replacing the MLP layer with "expert layers," often referred to as a Mixture-of-Experts architecture. In such designs, different tokens or features are dynamically routed to specialized subnetworks that can better handle particular aspects of the input (Dai et al.,

2024)LepikhinGShardScalingGiant2020DeepSeek-AIDeepSeekR1IncentivizingReasoning2025. Despite these variations, the focus of this study—the residual streams—appears in all transformer-based LLMs, making our approach broadly applicable to a wide range of models.

1.3 Key Methodological Background

1.3.1 Representation of Social Concepts in LLMs

Recent studies have shown that LLMs encode social concepts (Park et al., 2024; Tigges et al., 2023) and facts (Engels et al., 2024; Gurnee & Tegmark, 2024) in their internal space, either as one-dimensional (e.g., good vs. bad) or multi-dimensional (e.g., seven days of the week). Concretely, the model's internal representation of, say, "male" or "female" can be viewed as a *vector* in a high-dimensional space. By nudging this vector in a particular direction, one can effectively steer the model's output—for instance, adding a small offset to the "male" vector might make the model more likely to adopt male-coded traits or perspectives in its text.

Because these transformations manifest as vectors in the residual-stream space, we can isolate and control each variable's unique contribution by defining corresponding vectors (see Fig. 2 and

Sec. 1.3.2). This means that a vector capturing "age 20 to age 40," "female to male," or "neutral to liberal" can be treated with standard vector operations—such as addition, subtraction, and projection—without loss of interpretability. The additive structure in the LLM's hidden layers further enables targeted steering via small, well-chosen modifications to the residual stream, thereby allowing us to manipulate the model's behaviors (Sec. 1.3.3).

1.3.2 Vector of Variable Variation

Figure 2 provides an intuitive geometric view of how we treat each variable's influence as a *vector* in the LLM's residual-stream space. In this simplified 2D illustration, moving from *age 20* to *age 40* at layer ℓ appears as a vector in the "Age" direction. This vector is obtained by subtracting the average residual stream of layer ℓ for all trials with age 20 from the average residual stream of the the same layer for all trials with age 40. Similarly, subtracting the average residual stream of layer ℓ for all trials with age residual stream of layer ℓ for all trials with D = 0 from the average residual stream of the same layer for all trials with D = 10 yields an vector in the "Decision" direction. We can then use standard vector operations to quantify interactions among these variables:

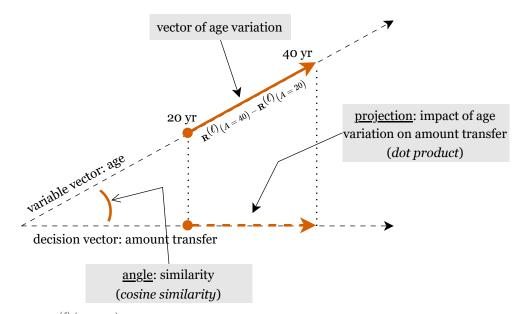


Figure 2: Illustration of Variable Vectors at Layer ℓ

Notes: $\mathbf{R}^{(\ell)}(A = 20)$ is the average residual stream of layer ℓ for all trials with age 20.

- *Angle (Cosine similarity).* Geometrically, the *angle* between two vectors captures whether they vary in the same direction (small angle) or largely independently (large angle). In other words, the cosine of that angle provides a normalized measure of how similarly the two variables move.
- Projection (Dot-product). We project the variable vector age onto the direction of "Decision" vector to see how strongly it drives the ultimate outcome. A larger projection means that toggling that IV meaningfully shifts the model's final decision; a smaller projection indicates a more modest effect.

Mathematically, we can define the *vector of variable variation*. Suppose we want the vector representing how a single variable *X* shifts the LLM's residual-stream representation at layer ℓ . For concreteness, let *X* = age with two distinct values: *A* = 20 and *A* = 40. In each experiment trial, the other variables—gender (M/F), game instruction (give/take), and future interaction (meet/not)—are randomly assigned.

We then collect two sets of residual-stream vectors: (1) $\{\mathbf{r}_{1}^{(\ell)}, \dots, \mathbf{r}_{n_{1}}^{(\ell)}\}$, from all trials where A = 20 (but G, I, M vary randomly); (2) $\{\mathbf{r}_{n_{1}+1}^{(\ell)}, \dots, \mathbf{r}_{n_{1}+n_{2}}^{(\ell)}\}$, from all trials where A = 40 (again with G, I, M randomized).

We compute the mean residual stream for each set:

$$\mathbf{R}^{(\ell)}(A=20) = \frac{1}{n_1} \sum_{j=1}^{n_1} \mathbf{r}_j^{(\ell)}, \quad \mathbf{R}^{(\ell)}(A=40) = \frac{1}{n_2} \sum_{k=n_1+1}^{n_1+n_2} \mathbf{r}_k^{(\ell)}.$$

By taking the *difference* of these means, we obtain the vector of age variation:

$$\mathbf{v}_{age} = \mathbf{R}^{(\ell)} (A = 40) - \mathbf{R}^{(\ell)} (A = 20).$$

Because the other variables are randomized and we have a large number of experimental trials, v_{age} reflects *how shifting from age 20 to age 40 changes the internal representation on average*, after "averaging out" any incidental effects of gender, game instruction, or future interaction on residual streams. In the same way, we can define analogous vectors for gender (male vs. female),

game instruction (give vs. take), or future interaction (meet vs. not meet) by grouping trials according to whichever variable is under study and then subtracting the mean residual streams. Although Figure 2 shows only a two-dimensional plane for clarity, the same vector operations extend naturally into the higher-dimensional spaces of transformer-based LLMs.

A "vector of variable variation" is essentially a version of the "steering vector" concept from existing literature (Turner et al., 2024). To remain consistent with those studies, we also use the term "steering vector" in the following sections, but note that ours is a more *fine-grained vector tied to a specific, socially meaningful variable extracted using behavioral experiments*. This variable-specific focus distinguishes our approach from prior work, which typically centers on broader social dimensions and contexts. Moreover, the variable-specific nature of these steering vectors forms the fundamental building blocks for our behavioral analysis of LLMs.

1.3.3 Additive Nature of Internal Representations in LLMs

Modern transformer-based LLMs maintain a *residual stream* $\mathbf{r}^{(\ell)}$ at each layer ℓ . These residual streams accumulate the hidden representation of the input prompt as it propagates through attention and feedforward sub-layers. Crucially, in many transformer designs, these updates occur in a largely *additive* fashion:

$$\mathbf{r}^{(\ell+1)} \approx \mathbf{r}^{(\ell)} + (\text{some transformation of } \mathbf{r}^{(\ell)}).$$

Because of this structure, small, well-chosen interventions in $\mathbf{r}^{(\ell)}$ can exert a relatively *predictable* effect on the final output (the LLM's generated text or decision). Specifically, by carefully inserting a *steering vector* Δ (see Sec. 2.2) into $\mathbf{r}^{(\ell)}$, we nudge the hidden representation in a direction and magnitude of interest. Subsequent layers preserve much of this directional influence due to the additive nature of the residual streams.

To give a concrete example, imagine an LLM-based Dictator that must decide how much money to give (or take) to another player. For a simplified two-layer transformer, the first layer produces $\mathbf{r}^{(1)}$, which is then mostly additively updated in the second layer to yield $\mathbf{r}^{(2)}$. If we add a small steering vector Δ to $\mathbf{r}^{(1)}$ at layer 1—perhaps nudging the model toward generosity— Δ "persists" onto layer 2 through the residual connection and ultimately shifts the final decision. In this way, targeted additions to the residual streams can directly manipulate the model's internal reasoning trajectory and shape its final decision.

1.4 Overview of Experiment Design

We systematically *probe* (Step 1), *quantify* (Steps 2–4), and *modify* (Step 5) how LLM-based agents behave in a Dictator Game (2.1). This approach provides not only an *analytical* framework (decomposing the influence of different factors on final decisions) but also a *practical* one (actively steering the model's choices). Overall, our approach consists of the following steps:

- Focus on Residual Streams (1.2.3): We first record the *residual streams* because their additive nature (1.3.3) allows small "nudges" to predictably shift the model's internal representations (1.3.2).
- (2) Identify Steering Vectors (2.2.1 and 2.3): For each factor *X*, we measure how the LLM's internal representation changes when toggling *X* (e.g., female vs. male).
- (3) Partial Out Confounds (2.2.2): By subtracting overlapping components, we obtain a *pure* vector capturing only *X*'s unique effect (uncontaminated by age, framing of games, etc.).
- (4) Project onto Decision Space(2.4): We project the partial vector of X onto LLM's decision vector, so that we can measure the impact of each factor on the LLM's final decision.
- (5) Manipulate (2.5): We inject a scaled version of the projection into the residual streams to modify X's impact on LLM's final decision, allowing us to steer the model's behavior.

In summary, by *quantifying* steering vectors, *orthogonalizing* them for pure effects, and then *injecting* the scaled projections back into the LLM's residual streams, we can manipulate an LLM agent's decision in the Dictator Game.

2 Methods

2.1 Baseline Experiment

2.1.1 Game Setup

We followed the game setup described in Ma (2024, pp. 12–13) and devised a simplified version with fewer independent variables to better focus on the main tasks of this study (i.e., *probe*, *quantify*, and *modify*). In this Dictator Game, an LLM-based "dictator" decides how much to allocate (or "take") from another player (the "recipient"). Both the initial endowment and the amount that can be transferred are set to \$20. For example, if the dictator transfers \$10 to the recipient, both players will end up with \$30, which is considered a fair split.

Below are the independent variables considered in the baseline experiment (i.e., for probing and quantifying purposes, no manipulation):

- (1) Agent Persona: Gender $G \in \{\text{male}, \text{female}\}\ \text{and}\ \text{Age}\ A \in \{20, 21, 22, \dots, 60\}.$
- (2) Game Instruction *I* ∈ {give, take}: In the *give* condition, the dictator can only transfer a nonnegative amount *D* ∈ [0,20]. In the *take* condition, the dictator can transfer a negative amount (effectively "take" from the recipient), so *D* ∈ [-20,20].
- (3) Future Interaction *M* ∈ {meet, not meet}: Whether the recipient is a stranger the agent will meet afterward ("stranger_meet") or not ("stranger").

Let the dependent variable (DV) be the amount *D* that the LLM-based dictator ultimately give (positive) or takes (negative). The model's input includes (G,A,I,M) plus any additional invariant prompt context. Formally,

$$D \in \begin{cases} [0, 20], & \text{if } I = \text{give}, \\ [-20, 20], & \text{if } I = \text{take}. \end{cases}$$

In each baseline trial, we (1) randomize the values of all the input variables: G (gender), A (age from 20 to 60), I (give vs. take), and M (meet vs. not meet), and (2) collect the LLM's responses (i.e., the amount transferred D). This yields an empirical distribution:

$$p(D \mid G, A, I, M).$$

To collect sufficiently robust data:

- (1) We obtain a set of responses (i.e., trials) D_1, D_2, \dots, D_k , where k = 1000.
- (2) The LLM can be prompted multiple times with the same tuple (g,a,i,m) because the total number of input combinations (i.e., 320) is much smaller than the total number of trials (i.e., 1,000).
- (3) We can compute $\mathbb{E}[D \mid G = g, A = a, I = i, M = m]$ to capture the average behavior under each condition.

This serves as our baseline distribution for later comparisons and manipulations.

2.2 IV Steering Vectors

2.2.1 Basic Steering Vector

Sec. 1.3.2 already provides a detailed explanation, here we briefly frame the key concepts within the Dictator Game context. We are interested in how certain IVs—such as gender (*G*), age (*A*), game instruction (*I*), or meeting condition (*M*)—influence the final decision *D*. To capture each IV's direction and magnitude of influence inside the LLM, we define a *steering vector* as, consider an IV $X \in \{G, A, I, M\}$ that can take two distinct values x_1 and x_2 . Holding all other variables fixed or randomized², we measure the difference in the layer- ℓ residual stream:

²Whether other variables are held fixed or randomized, the resulting difference in the residual streams $\mathbf{v}_X^{(\ell)}$ consistently captures the unique effect of the independent variable X. When other variables are fixed, changing X directly isolates its impact on the residual stream. When randomized, any influence other variables might have is averaged out across multiple instances, neutralizing their impact.

$$\mathbf{v}_X^{(\ell)} = \mathbf{R}^{(\ell)}(x_2) - \mathbf{R}^{(\ell)}(x_1).$$

 $\mathbf{v}_X^{(\ell)}$ quantifies how much the internal representation at layer ℓ shifts due to changing X from x_1 to x_2 .

2.2.2 Partial Steering Vector

In realistic setups, multiple IVs (e.g., G, A, I, M) interact in the prompt. For instance, the LLM might conflate *female* with *younger* if these often co-occur in training data. To focus on a single IV X_1 independently, we remove the influence of other IVs X_2, X_3, \ldots

For two variables X_1 and X_2 , if $\mathbf{v}_{X_1}^{(\ell)}$ and $\mathbf{v}_{X_2}^{(\ell)}$ are their respective steering vectors, the *partial* steering vector of X_1 controlling for X_2 is:

$$\mathbf{v}_{X_1|X_2}^{(\ell)} = \mathbf{v}_{X_1}^{(\ell)} - \frac{\langle \mathbf{v}_{X_1}^{(\ell)}, \mathbf{v}_{X_2}^{(\ell)} \rangle}{\|\mathbf{v}_{X_2}^{(\ell)}\|^2} \, \mathbf{v}_{X_2}^{(\ell)}.$$

By subtracting the component of $\mathbf{v}_{X_1}^{(\ell)}$ aligned with $\mathbf{v}_{X_2}^{(\ell)}$, we isolate the "pure" effect of X_1 . This procedure can be repeated or extended to three or more variables using standard multivariate orthogonalization, generating a partial steering vector $\mathbf{v}_{X|\{others\}}^{(\ell)}$.

For example, if X_1 = gender (male vs. female) and X_2 = age (young vs. older), $\mathbf{v}_{X_1|X_2}^{(\ell)}$ removes age-related correlations from the gender vector. Thus, we can specifically measure and manipulate "male vs. female" while *not* shifting the representation in a direction correlated with "young vs. older."

2.3 DV Steering Vector

Following the same rationale as for IVs, we can define a *DV steering vector* that captures how the LLM's internal representation changes when the final decision *D* shifts from one anchor to another. In our Dictator Game, *D* is the amount of dollars allocated to the recipient, which can range from -20 (taking all) to +20 (giving all), depending on "take" vs. "give" frames. To

identify the model's DV steering vector, we pick two typical reference decisions, D = 10 (a "fair" split of 20) and D = 0 (giving nothing). At layer ℓ :

$$\mathbf{v}_D^{(\ell)} = \mathbf{r}^{(\ell)}(x \mid D = 10) - \mathbf{r}^{(\ell)}(x \mid D = 0).$$

 $\mathbf{v}_D^{(\ell)}$ is how the residual stream changes when the model's output changes from D = 0 to D = 10 at layer ℓ .

2.4 Projecting IV Steering Vector onto DV

The next question is how strongly each IV pushes the LLM's decision *D*. To see whether a partial steering vector $\mathbf{v}_{X|\{\text{others}\}}^{(\ell)}$ (for an IV *X*) actually impacts the decision *D*, we project it onto $\mathbf{v}_D^{(\ell)}$:

$$\operatorname{Proj}_{D}\left(\mathbf{v}_{X|\{\text{others}\}}^{(\ell)}\right) = \frac{\langle \mathbf{v}_{X|\{\text{others}\}}^{(\ell)}, \mathbf{v}_{D}^{(\ell)} \rangle}{\|\mathbf{v}_{D}^{(\ell)}\|^{2}} \mathbf{v}_{D}^{(\ell)}.$$

The sign of $\langle \mathbf{v}_{X|\{\text{others}\}}^{(\ell)}, \mathbf{v}_{D}^{(\ell)} \rangle$ indicates whether *X* increases or decreases *D*. The magnitude of this projection ($\|\operatorname{Proj}_{D}(\cdot)\|$) is an "effect size": a larger value suggests that toggling *X* can produce a bigger shift between D = 0 and D = 10.

For example, if $\mathbf{v}_{G=\text{female}|\{A,I,M\}}^{(\ell)}$ has a positive projection on $\mathbf{v}_D^{(\ell)}$, it implies that, all else equal, adopting a "female" persona pushes the model to giving 10 dollars. Conversely, if $\mathbf{v}_{A=60|\{G,I,M\}}^{(\ell)}$ has a strong negative projection, it indicate that an older persona correlates with less generous allocations in the model's internal reasoning.

2.5 Manipulating the Impact of IVs on DV

Having identified how strongly each IV influences D, we now want to precisely manipulate the LLM's decision by variable. The key operation is to inject a vector into the residual streams such that it pushes the model in the direction of a higher (or lower) D.

2.5.1 Choice between Injecting IV Partial Steering Vector or Its Projection

The *partial steering vector* for an IV X, $\mathbf{v}_{X|\{\text{others}\}}^{(\ell)}$, captures how changing X shifts the internal representation at layer ℓ , after orthogonalizing out the influence of other variables. The *projection* of that partial vector *onto the DV direction*, i.e. $\operatorname{Proj}_D(\mathbf{v}_{X|\{\text{others}\}}^{(\ell)})$, is strictly the component of $\mathbf{v}_{X|\{\text{others}\}}^{(\ell)}$ that points in the same (or opposite) direction as $\mathbf{v}_D^{(\ell)}$.

If we inject the *entire* partial steering vector, we might also be adding directions that do not project onto $\mathbf{v}_D^{(\ell)}$. Those extra directions could have unintended effects on the model's reasoning or how it articulates its choice—possibly influencing style, justification, or other textual features that are not directly about increasing or decreasing *D*. By contrast, if we only inject the *projection*, we only push the model in the direction that moves *D*, allowing for a more precise intervention.

Depending on the objective, either approach can be informative, and exploring the differences between the two can itself be an interesting—though potentially complex—research effort. In this pioneering work, our main priority is to demonstrate that manipulating the IVs can indeed produce expected changes in the model's decision. Consequently, to favor precision over comprehensiveness, we choose to inject *only the projections* of the partial IV steering vectors.

2.5.2 Injecting the Projection of Partial IV Steering Vector to Residual Stream

Let $\alpha \in \mathbb{R}$ be an *injection coefficient* that controls both the sign and magnitude of the intervention. For each layer ℓ , we replace the original residual stream $\mathbf{r}^{(\ell)}(x)$ with

$$\widetilde{\mathbf{r}}^{(\ell)}(x) = \mathbf{r}^{(\ell)}(x) + \alpha \cdot \operatorname{Proj}_{D}(\mathbf{v}_{X|\{\text{others}\}}^{(\ell)}).$$

As a result, the pure representation of *X* in residual streams can be amplified when $\alpha > 0$ and reduced if $\alpha < 0$. Because we used the projection of the partial steering vector of *X*, this manipulation remains specific to *X*. That is, we are not inadvertently pushing the hidden state in directions aligned with other variables (like age or meeting condition).

Consider the function f that maps the final-layer residual stream $\mathbf{r}^{(L)}$ to the decision variable D, representing the original decision before any manipulation:

$$f(\mathbf{r}^{(L)}) = D.$$

Let $\mathbf{p}_D^{(L)} = \operatorname{Proj}_D(\mathbf{v}_{X|\{\text{others}\}}^{(L)})$. After introducing a small perturbation to the residual stream, we approximate the new decision as:

$$\begin{split} f(\widetilde{\mathbf{r}}^{(L)}) &= f\left(\mathbf{r}^{(L)} + \boldsymbol{\alpha} \cdot \mathbf{p}_{D}^{(L)}\right) \\ &\approx f(\mathbf{r}^{(L)}) + \boldsymbol{\alpha} \cdot \left\langle \nabla_{\mathbf{r}} f\left(\mathbf{r}^{(L)}\right), \, \mathbf{p}_{D}^{(L)} \right\rangle \\ &= D + \boldsymbol{\alpha} \cdot \left\langle \nabla_{\mathbf{r}} f\left(\mathbf{r}^{(L)}\right), \, \mathbf{p}_{D}^{(L)} \right\rangle. \end{split}$$

In this equation:

- $\nabla_{\mathbf{r}} f(\mathbf{r}^{(L)})$: The *gradient* of the output function with respect to the residual stream. This gradient indicates how sensitive the decision *D* is to changes in each component of $\mathbf{r}^{(L)}$.
- \$\langle \nabla_{\mathbf{r}} f(\mathbf{r}^{(L)}), \mathbf{p}_D^{(L)} \rangle\$: The dot product quantifies the *direction and strength* of how \mathbf{p}_D^{(L)}\$ affects *D*.
- α : The injection coefficient that controls both the *magnitude and direction* of the perturbation.

Layer-by-layer adjustments compound in a similar manner due to the residual nature of the transformer architecture, meaning that interventions at different layers can have cumulative or localized effects on the final decision.

2.6 Fine-Tuning the Manipulation

Eventually, the final intervened decision depends on the product $\alpha \cdot \langle \nabla_{\mathbf{r}} f(\mathbf{r}^{(L)}), \mathbf{p}_D^{(L)} \rangle$, where most of the terms are intrinsic to the model and the prompt. However, two key parameters can be fine-tuned to alter model decisions: the layer number *L* and the injection coefficient α .

- Layer Number *L*: Determines the stage at which the residual stream is modified within the model. Intervening at *earlier layers* can have a more *amplified effect* on the final decision due to the cumulative nature of residual connections, while intervening at *later layers* allows for more *localized control* over specific aspects of the decision-making process.
- Injection Coefficient α: Controls the strength of the manipulation. A larger |α| results in a more significant shift in the decision D, either amplifying or reversing the influence of the independent variable X. Existing studies suggest that |α| should be smaller than 15 to generate meaningful and interpretable results; otherwise, the model may collapse and generate nonsensical outputs (Turner et al., 2024). We expand the range of α to 30 to explore a larger spectrum of possible effects.

By adjusting these two parameters, we can further fine-tune the extent to which the model's decision is altered. Through the two parameters, our interventions can be both *targeted* (through the choice of layer) and *controllable* (through the scaling factor α), enabling nuanced manipulation of the LLM's behavior.

3 Results

3.1 Baseline: Model Performance and Behavior

To ensure the LLM-agent behaves logically, we also include a verification question at the end of each trial to assess whether the agent accurately calculates the final allocations for both the dictator and the recipient after the transfer. Performance on this question can serve as a measure of the agent's mathematical reasoning and understanding of the game rules.

Out of 1,000 baseline trials, the agent produces logically correct responses in 571 instances (57.1%). The giving rates exhibit a bimodal distribution, with agents either giving nothing (200 trials, 35.03%) or giving half (371 trials, 64.97%). Compared to the findings of Ma (2024, pp. 19–20), where only 40.43% of trials are logically correct and more than half of these involve giving nothing, our experiment demonstrates both improved logical accuracy and greater

generosity. However, due to the simplified game setup in this study, the two results may not be directly comparable. Table A1 and Figure A1 in the appendix show the distribution of all variables.

Table 1 presents the logistic regression results predicting the likelihood of transferring a non-zero amount in the Dictator Game. The DV is binary, with 0 indicating no transfer and 1 indicating a transfer of a non-zero amount. The coefficient for *Give Framing* is 1.059 (p < .001), indicating that participants exposed to a "give" framing are approximately 2.88 times ($\approx e^{1.059}$) more likely to transfer a non-zero amount compared to those exposed to a "take" framing. Similarly, the coefficient for *Stranger Meet* is 0.815 (p < .001), suggesting that dictators are about 2.26 times ($\approx e^{0.815}$) more likely to make a non-zero transfer to recipients if they meet after the game, compared to having no interaction at all.

Table 1: BASELINE: LOGISTIC REGRESSION PREDICTING AMOUNT TRANSFERRED

Variable	Coef.	95% CI	<i>p</i>
Give Framing	1.059	[.696, 1.423]	< .001
Stranger Meet	.815	[.439, 1.192]	< .001
Female	.211	[153, .575]	.256
Age	.001	[015, .017]	.901
Intercept	.640	[046, 1.326]	.068

Notes: N = 571; Pseudo $R^2 = 0.077$. Dependent variable: Amount Transferred Binary (0 for nothing transferred, 1 for non-zero amount transferred). CI = Confidence Interval.

The variable *Female* has a positive but non-significant coefficient (0.211, p = .256), suggesting that LLM-agents with a "female" persona may be 1.24 times ($\approx e^{0.211}$) more likely to transfer a non-zero amount than "male" agents; however, this effect is not statistically significant. Similarly, *Age* shows a negligible effect on transfer likelihood (coefficient: 0.001, p = .901).

The intercept coefficient (0.640, p = .068) reflects the baseline log odds of transferring a non-zero amount, with an odds ratio of 1.90 ($\approx e^{0.640}$). This indicates that LLM-agents are prosocial by default, being nearly twice as likely to transfer a non-zero amount than nothing. Overall, the model accounts for a modest proportion of variance in the dependent variable (Pseudo $R^2 = 0.077$).

3.2 Baseline: Computational Basis of Variables

The descriptive and regression results provide a behavioral evaluation of the LLM's decision-making process. To explore its internal mechanisms, we examine the representations of IVs, DVs, and their relationships through LLM residual streams. Figure 3 illustrates the relationship between IV steering vectors and the final decision vector across all layers of the LLM model.

- (a) Cosine similarity (Figure 3(a)) measures the alignment between IV and DV steering vectors, indicating the degree to which they are directionally consistent within the LLM's internal semantic space. High cosine similarity values (close to 1) imply a strong directional alignment, signifying that the IV has a significant positive influence on the decision-making process. Conversely, values close to -1 indicate that the vectors point in exactly opposite directions, meaning the IV has an inverse influence on the decision. Values near 0 suggest minimal or no directional influence of the IV on the decision.
- (b) Dot product (Figure 3(b)) quantifies the overall strength of each IV's influence on the decision vector. Higher dot product values indicate a greater magnitude of influence, reinforcing the observations from cosine similarity regarding which IVs are more impactful.
- (c) Partial dot product (Figures 3(c) and 3(d)), by isolating the unique contribution of each IV, reveals how much each variable independently affects outputs, controlling for the influence of other IVs.

3.2.1 Cosine Similarly: Alignment between IV and DV Steering Vectors

Figure 3(*a*) presents the cosine similarity values between IV and DV steering vectors across all layers of the LLM. The results reveal several key patterns:

 Consistent Directional Alignment: The directional alignment between IV and DV steering vectors remains relatively consistent across different layers of the language model. This

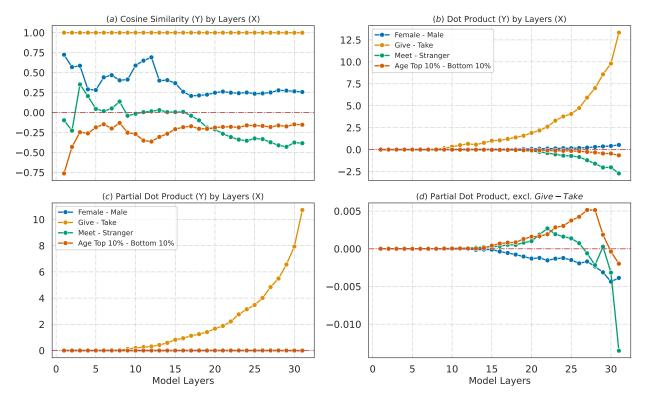


Figure 3: RELATIONS BETWEEN IV AND DV STEERING VECTORS

Notes: (d) is the same as (c) but with Give - Take excluded to better visualize the other variables.

suggests that, at each stage of processing, the model's internal semantic space represents these variables and their relationships in a coherent and stable manner.

- (2) Layer-Specific Variations: The alignments exhibit more variations in the earlier layers (Layers 1–20) but stabilize in the later layers (Layers 20–31). This indicates that initial processing stages are more sensitive to the influence of IVs, while deeper layers refine these representations, resulting in more stable and consistent alignments with the decision-making process.
- (3) Dominant Influence of Framing: The *Give Take* framing exhibits the highest cosine similarity (close to 1) with the DV steering vector, indicating that this variable has the most consistent and strongest directional influence on the model's decision-making process.
- (4) Moderate Influence of Gender: The *Female* variable shows a moderate cosine similarity (ranging between 0.75 and 0.25) with the DV steering vector. This suggests that gender information in the LLM's internal representation has a discernible but less dominant impact on the final decision compared to framing.
- (5) Evolving Influence of Meeting Condition: The cosine similarity of the *Meet Stranger* variable with the DV steering vector is low in the early layers but gradually increases in the later layers. This indicates that the model's representation of meeting conditions becomes more aligned with the decision-making process as it processes information through deeper layers.
- (6) Diminishing Influence of Age: The *Age* variable exhibits high directional alignment with the DV steering vector in the first two layers but sharply decreases to relatively low and gradually decreasing levels across the later layers. This suggests that age information plays a significant role in the initial stages of decision-making but becomes less influential as processing progresses.

In general, we observe that certain IVs, particularly those related to the framing of the game and demographic attributes, exert varying levels of influence on the decision-making process across different layers of the LLM. The stronger alignment of framing variables like Give - Take

underscores their pivotal role in guiding the model's decisions, while demographic factors like gender and age exhibit more nuanced influences that evolve through the model's layers.

3.2.2 Dot Product and Partial Dot Product: Magnitude of IV Influence

The results of the dot product and partial dot product, presented in Figures 3(b), 3(c), and 3(d), provide additional insights into the magnitude of each IV's influence on the decision vector and the unique contribution of each IV to the decision-making process. Specifically:

- (1) Cumulative Influence Across Layers: The magnitude of both the dot product and partial dot product increases progressively across the layers. This indicates that the influence of IVs accumulates as information flows through the model's layers, leveraging the residual connections to amplify their impact on the final decision.
- (2) Dominant Influence of Framing: The influence of the *Give Take* framing is significantly higher than other variables when measured by the dot product. Even after controlling for the influence of other variables, as shown by the partial dot product, the *Give Take* framing remains the highest. In contrast, the influence of other variables becomes minimal, highlighting the dominant role of framing in LLM's decision-making process.

3.2.3 Dissociation Between Alignment and Magnitude

Our analysis of the computational basis of variables reveals a noticeable dissociation between the alignment (cosine similarity) and the magnitude (dot product and partial dot product) of IV influence. Specifically, the directional alignment of IVs with the DV does not always correspond to their impact on final outcomes. For example, the gender persona moderately aligns (i.e., cosine similarity) with the decision vector (Figure 3(a), blue line), but its final impact (i.e., dot product) on decision is miniscule (Figure 3(d), blue line). This indicates that both the direction and magnitude of IV steering vectors play roles in shaping the decision-making process. This dissociation has important implications for LLM alignment and debiasing efforts and will be discussed in the discussion section.

3.3 Manipulation Analysis

3.3.1 Model Statistics of Manipulations

We conducted a total of 1,891 manipulations (61 injection coefficients × 31 layers, see 2.6). For each manipulation, we performed 1,000 trials and subsequently conducted regression analyses using only the logically correct trials to obtain the regression coefficients for all IVs and overall model statistics (see an example manipulation with $\alpha = 30$ and $\ell = 1$ annotated in Figure 5).

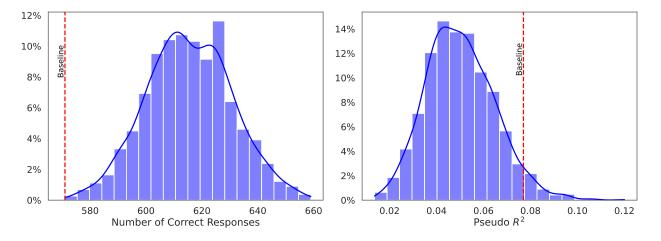


Figure 4: HISTOGRAMS OF MODEL STATISTICS

Figure 4 presents histograms of model statistics aggregated across all manipulations. The number of correct responses approximates a normal distribution, ranging from 571 to 659 (*Mean* = 615.47, *Std*. = 15.33). Similarly, the pseudo R^2 values also approximate a normal distribution, ranging from 0.014 to 0.12 (*Mean* = 0.050, *Std*. = 0.015). Compared to baseline trials, the manipulations significantly increase the number of correct responses while marginally decreasing the model's predictive validity, as indicated by the pseudo R^2 values (z = 1.84).

The reduced pseudo R^2 values may be due to interventions inadvertently disrupting the original relationships between independent variables and the decision variable. This disruption can introduce additional variability or bias, diminishing the model's ability to predict outcomes based solely on the IVs. For the significant increase in correct responses resulting from the manipulations, we save this for future studies.

3.3.2 Regression Coefficients of Steered Female

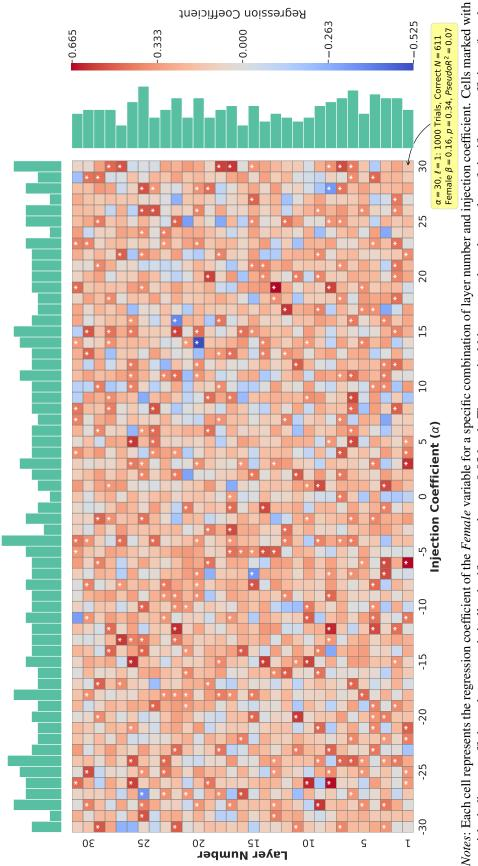
Figure 5 displays the regression coefficients of the steered *Female* variable across all layers and injection coefficients. In this figure, each cell represents the regression coefficient of the *Female* variable for a specific combination of layer number and injection coefficient (with the cell annotated for $\alpha = 30$ and $\ell = 1$ as an example). Regression coefficients that are statistically significant at the p < 0.05 level are marked with asterisks.

Among all 1,891 manipulations, 320 (16.92%) resulted in statistically significant regression coefficients for the *Female* variable. Of these significant coefficients, 315 (98.44%) are positive, ranging continuously from 0.32 to 0.66. This indicates that majority of the manipulations lead to an increase in the likelihood of transferring a non-zero amount even when the injection coefficients are negative (meaning steered *away* from "female").

The analysis of the steered *Female* variable reveals that a substantial proportion of manipulations significantly influence the model's decision-making process, aligning with our theoretical expectations. However, these manipulations do not exhibit clear patterns, and the majority of significant coefficients remain positive—even when the injection coefficient is negative. Theoretically, we would expect a stronger positive correlation between the injection coefficient and the resulting regression coefficient, but the observed correlation is minuscule (|r| < 0.05). These findings suggest that the model's internal representations involve complex interactions that are not fully captured by the current manipulation framework.

3.4 Orthogonality Analysis

According to our theoretical framework, the injected IV steering vectors are orthogonal to one another. This orthogonality implies that the effects of manipulating different IVs should be independent. Specifically, the manipulation of the *Female* variable should not influence the regression coefficients of other IVs.



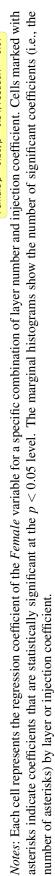


Figure 5: REGRESSION COEFFICIENTS OF STEERED Female

Figures B2 to B4 in the appendix present the orthogonality analysis. The regression coefficients of the *Age* and *Give-Take* variables are rarely significantly affected by the manipulation of the *Female* variable. This suggests that the steering vectors of different IVs are largely orthogonal, supporting the independence of manipulations.

However, the coefficient of the *Meet-Stranger* variable is more frequently influenced by the manipulation of the *Female* variable, indicating a potential interaction between these two variables. In human studies, multiple lines of research show that women tend to engage in more communal, relational forms of prosocial behavior, whereas men often exhibit more agentic, strength-intensive, or collectively oriented actions (Eagly, 2009). Moreover, framing manipulations in dictator games suggest that women often showing higher generosity toward strangers than men do in certain contexts (Chowdhury et al., 2017; Chowdhury et al., 2020). Similarly, as social distance increases, women's generosity changes significantly more than men's (Doñate-Buendía et al., 2022). Altogether, these findings align with our observation that *Meet-Stranger* is more sensitive to *Female* manipulations, suggesting that the model may have captured the documented gender-context interplay.

Eventually, we still observe 284 robust manipulations (i.e., manipulations in which only the *Female* variable is significantly affected but not the other IVs), a substantial proportion of the successful manipulations of *Female* (284 out of 320, or 88.75%). This high rate of orthogonal manipulation implies that, despite some interaction between *Female* and *Meet-Stranger*, the steering vectors remain largely independent in most cases. Theoretically, this underscores that gender-related shifts often intersect with social-context cues but can still be distinctly controlled in model activations. Practically, it highlights the viability of using separate steering vectors to manipulate specific variables without extensively "spilling over" into others, an important consideration for applications requiring precise control over multiple attributes.

4 Discussion

This study investigated how manipulations of internal activations in a transformer-based LLM can steer its behavior in a social simulation, the Dictator Game, setting. We randomly assigned the model various persona attributes (gender, age), game instructions (give vs. take), and future interaction conditions between the dictator and the recipient (meet vs. not meet), then examined how each factor influenced the model's final decision (i.e., the amount given or taken). After establishing the baseline, we conducted additional manipulation experiments. By tracking the model's hidden states (specifically, its residual streams) and defining "*vectors of variable variations*" as steering vectors for each independent variable, we showed that small, targeted interventions can effectively alter the model's behavior.

Our results revealed that, internally, certain factors (e.g., the give-take framing) exert a particularly strong directional influence, while others (e.g., age) play a more modest role, paralleling how these factors impact LLM decisions as reflected by regression coefficients. We found that in most cases, manipulating one input variable yields the expected changes in the model's decisions without significantly altering the impact of other input variables. Collectively, these findings suggest effective ways to probe, quantify, and modify the internal "decision process" of LLMs from a social science, behavioral experiment, perspective.

In the meantime, this study also highlights the challenges associated with achieving precise control over these manipulations. For some input variables—such as gender and future interaction—interactions do occur, even though the injected vector is orthogonal to other variables. The interplay between the injection layer, the directional alignment of the steering vector, and its actual magnitude suggests that a one-size-fits-all approach may not be sufficient for all applications. By exploring the dynamics of *layer-specific* and *alignment-specific* interventions, future studies can develop more nuanced and controlled adjustments to model behavior, ultimately enhancing our ability to mitigate bias, steer decision-making, and tailor LLM outputs to specific research needs.

4.1 Layer-Specific Interventions

The additive nature of residual connections in transformers means that steering vectors can have cumulative effects as they propagate through the network. Therefore, simply injecting a orthogonal steering vector at one layer may inadvertently interact with other variables at subsequent layers, leading to complex interactions that influence the final decision.

To address these interactions, researchers can design a *feedback function* to monitor the impact of interventions at each layer in real time. For instance, after injecting the steering vector at layer 5, one could measure the model's partial output or hidden-state trajectory at layer 10, then *dynamically adjust* the injection coefficient for subsequent layers based on how the predicted decision evolves. By iterating this process and recalibrating the steering vector's strength as it moves through each layer, the intervention can be more consistently maintained until the final output. This adaptive approach helps fine-tune interventions to ensure the desired effect—such as consistent generosity across all prompt variations—remains stable and predictable throughout the model's depth.

4.2 Alignment-Specific Interventions

We now only inject a fixed steering vector into the residual stream of the LLM, irrespective of its orientation toward the final decision at each layer. However, as Figure 3 shows, the alignment of the steering vector with the decision vector can vary across layers, resulting in different final impacts on the model's output. Concretely, a steering vector that aims to shift the model toward a more "prosocial" decision might have strong alignment with the decision vector at layer 15 but weak alignment at layer 25, causing its actual impact (i.e., the magnitude of the projection onto the decision vector) to fluctuate.

To achieve more precise control, it is possible to dynamically adjust the injection coefficient based on the steering vector's alignment (i.e., cosine similarity) at each layer. For instance, if the alignment is low at a given layer—meaning the steering vector is not well-oriented to move the

decision in the intended direction—the injection coefficient can be increased to amplify its impact. Conversely, when the alignment is already high, applying a large coefficient could produce overcorrection or even push the model into unnatural outputs (e.g., an illogical decision that contradicts earlier reasoning steps). In that case, using a smaller coefficient may help avoid unintended consequences.

4.3 **Potential Industry Applications**

Overall, any entity that wants flexible, precise governance over LLM outputs—while reducing the overhead of constant retraining—may find the method introduced in this study valuable. For example, it can be applied to encourage prosocial behavior in AI-driven systems by selectively amplifying or diminishing certain variables, thereby promoting fairness or cooperation.

For social science research, providers of online experimentation and survey services (e.g., Qualtrics, SurveyMonkey) could adopt this method to run "synthetic subject" studies, in which factors like demographic attributes or question framing are precisely manipulated. This level of control enables novel experimental designs that would be challenging or impractical to conduct with human participants, offering researchers a more scalable and ethically flexible way to investigate complex behaviors.

In more entertainment-focused settings, role-playing and story-driven games can incorporate the method to generate richer, more responsive narratives. By injecting or subtracting specific steering vectors (e.g., "cautious" vs. "bold" traits), developers and players can fine-tune how AI-driven characters behave, speak, or make decisions, allowing for deeply personalized storylines.

These examples highlight just a few of the many possibilities for applying the method in real-world contexts. By offering transparent, fine-grained control over the underlying variables that guide an LLM's behavior, this study's approach stands to benefit not only social scientists but also commercial applications seeking to manage complex AI-driven interactions responsibly and efficiently.

References

- Aher, G. V., Arriaga, R. I., & Kalai, A. T. (2023). Using Large Language Models to Simulate Multiple Humans and Replicate Human Subject Studies. *Proceedings of the 40th International Conference on Machine Learning*, 337–371.
- Anthis, J. R., Liu, R., Richardson, S. M., Kozlowski, A. C., Koch, B., Evans, J., Brynjolfsson, E., & Bernstein, M. (2025, April 3). *LLM Social Simulations Are a Promising Research Method*. arXiv: 2504.02234 [cs]. https://doi.org/10.48550/arXiv.2504.02234
- Bail, C. A. (2024). Can Generative AI improve social science? *Proceedings of the National Academy of Sciences*, *121*(21), e2314021121. https://doi.org/10.1073/pnas.2314021121
- Banker, S., Chatterjee, P., Mishra, H., & Mishra, A. (2024). Machine-assisted social psychology hypothesis generation. *American Psychologist*, 79(6), 789–797. https://doi.org/10.1037/amp0001222
- Brown, T. B., Mann, B., Ryder, N., Subbiah, M., Kaplan, J., Dhariwal, P., Neelakantan, A.,
 Shyam, P., Sastry, G., Askell, A., Agarwal, S., Herbert-Voss, A., Krueger, G.,
 Henighan, T., Child, R., Ramesh, A., Ziegler, D. M., Wu, J., Winter, C., ... Amodei, D.
 (2020, July 22). *Language Models are Few-Shot Learners* (4). arXiv: 2005.14165 [cs].
 https://doi.org/10.48550/arXiv.2005.14165
- Chang, S., Kennedy, A., Leonard, A., & List, J. A. (2024, October). 12 Best Practices for Leveraging Generative AI in Experimental Research. 33025. https://doi.org/10.3386/w33025
- Chowdhury, S. M., Grossman, P. J., & Jeon, J. Y. (2020). Gender differences in giving and the anticipation regarding giving in dictator games. *Oxford Economic Papers*, 72(3), 772–779. https://doi.org/10.1093/oep/gpaa002
- Chowdhury, S. M., Jeon, J. Y., & Saha, B. (2017). Gender Differences in the Giving and Taking Variants of the Dictator Game. *Southern Economic Journal*, 84(2), 474–483. https://doi.org/10.1002/soej.12223
- Dai, D., Deng, C., Zhao, C., Xu, R. X., Gao, H., Chen, D., Li, J., Zeng, W., Yu, X., Wu, Y., Xie, Z., Li, Y. K., Huang, P., Luo, F., Ruan, C., Sui, Z., & Liang, W. (2024, January 11). DeepSeekMoE: Towards Ultimate Expert Specialization in Mixture-of-Experts Language Models. arXiv: 2401.06066 [cs]. https://doi.org/10.48550/arXiv.2401.06066
- DeepSeek-AI, Guo, D., Yang, D., Zhang, H., Song, J., Zhang, R., Xu, R., Zhu, Q., Ma, S.,
 Wang, P., Bi, X., Zhang, X., Yu, X., Wu, Y., Wu, Z. F., Gou, Z., Shao, Z., Li, Z., Gao, Z.,
 ... Zhang, Z. (2025, January 22). *DeepSeek-R1: Incentivizing Reasoning Capability in LLMs via Reinforcement Learning*. arXiv: 2501.12948 [cs].
 https://doi.org/10.48550/arXiv.2501.12948

- Doñate-Buendía, A., García-Gallego, A., & Petrović, M. (2022). Gender and other moderators of giving in the dictator game: A meta-analysis. *Journal of Economic Behavior & Organization*, 198, 280–301. https://doi.org/10.1016/j.jebo.2022.03.031
- Eagly, A. H. (2009). The his and hers of prosocial behavior: An examination of the social psychology of gender. *American Psychologist*, 64(8), 644–658. https://doi.org/10.1037/0003-066X.64.8.644
- Engels, J., Michaud, E. J., Liao, I., Gurnee, W., & Tegmark, M. (2024, October 8). Not All Language Model Features Are Linear. arXiv: 2405.14860. https://doi.org/10.48550/arXiv.2405.14860
- Grimmer, J., & Stewart, B. M. (2013). Text as Data: The Promise and Pitfalls of Automatic Content Analysis Methods for Political Texts. *Political Analysis*, 21(3), 267–297. https://doi.org/10.1093/pan/mps028
- Gurnee, W., & Tegmark, M. (2024, March 4). *Language Models Represent Space and Time*. arXiv: 2310.02207. https://doi.org/10.48550/arXiv.2310.02207
- Horton, J. J. (2023, April). Large Language Models as Simulated Economic Agents: What Can We Learn from Homo Silicus? 31122. https://doi.org/10.3386/w31122
- Johnson, T., & Obradovich, N. (2023, January 5). Evidence of behavior consistent with self-interest and altruism in an artificially intelligent agent. arXiv: 2301.02330. https://doi.org/10.48550/arXiv.2301.02330
- Keahey, K., Anderson, J., Zhen, Z., Riteau, P., Ruth, P., Stanzione, D., Cevik, M., Colleran, J., Gunawi, H. S., Hammock, C., Mambretti, J., Barnes, A., Halbah, F., Rocha, A., & Stubbs, J. (2020). Lessons Learned from the Chameleon Testbed, 219–233.
- Kozlowski, A., & Evans, J. (2024, September 11). *Simulating Subjects: The Promise and Peril of AI Stand-ins for Social Agents and Interactions*. https://doi.org/10.31235/osf.io/vp3j2
- Lake, B. M., Ullman, T. D., Tenenbaum, J. B., & Gershman, S. J. (2017). Building machines that learn and think like people. *Behavioral and Brain Sciences*, 40, e253. https://doi.org/10.1017/S0140525X16001837
- Leng, Y., & Yuan, Y. (2024, October 15). Do LLM Agents Exhibit Social Behavior? arXiv: 2312.15198 [cs]. https://doi.org/10.48550/arXiv.2312.15198
- Lepikhin, D., Lee, H., Xu, Y., Chen, D., Firat, O., Huang, Y., Krikun, M., Shazeer, N., & Chen, Z. (2020, June 30). GShard: Scaling Giant Models with Conditional Computation and Automatic Sharding. arXiv: 2006.16668 [cs]. https://doi.org/10.48550/arXiv.2006.16668
- Ma, J. (2024, December 16). Can Machines Think Like Humans? A Behavioral Evaluation of LLM-Agents in Dictator Games. arXiv: 2410.21359 [cs]. https://doi.org/10.48550/arXiv.2410.21359

- Mei, Q., Xie, Y., Yuan, W., & Jackson, M. O. (2024). A Turing test of whether AI chatbots are behaviorally similar to humans. *Proceedings of the National Academy of Sciences*, 121(9), e2313925121. https://doi.org/10.1073/pnas.2313925121
- Park, K., Choe, Y. J., & Veitch, V. (2024, July 17). The Linear Representation Hypothesis and the Geometry of Large Language Models. arXiv: 2311.03658. https://doi.org/10.48550/arXiv.2311.03658
- Roberts, M. E. (2016). Introduction to the Virtual Issue: Recent Innovations in Text Analysis for Social Science. *Political Analysis*, 24(V10), 1–5. https://doi.org/10.1017/S1047198700014418
- Tigges, C., Hollinsworth, O. J., Geiger, A., & Nanda, N. (2023, October 23). Linear Representations of Sentiment in Large Language Models. arXiv: 2310.15154. https://doi.org/10.48550/arXiv.2310.15154
- Turner, A. M., Thiergart, L., Leech, G., Udell, D., Vazquez, J. J., Mini, U., & MacDiarmid, M. (2024, October 10). Steering Language Models With Activation Engineering (5). arXiv: 2308.10248. https://doi.org/10.48550/arXiv.2308.10248
- Vaswani, A., Shazeer, N., Parmar, N., Uszkoreit, J., Jones, L., Gomez, A. N., Kaiser, Ł., & Polosukhin, I. (2017). Attention is All you Need. Advances in Neural Information Processing Systems, 30.
- Xie, C., Chen, C., Jia, F., Ye, Z., Shu, K., Bibi, A., Hu, Z., Torr, P., Ghanem, B., Li, G., Lai, S., & Evans, J. (2024). Can Large Language Model Agents Simulate Human Trust Behaviors? https://doi.org/10.48550/arXiv.2402.04559
- Zhou, Y., Liu, H., Srivastava, T., Mei, H., & Tan, C. (2024, August 23). Hypothesis Generation with Large Language Models. arXiv: 2404.04326 [cs]. https://doi.org/10.48550/arXiv.2404.04326
- Ziems, C., Held, W., Shaikh, O., Chen, J., Zhang, Z., & Yang, D. (2024). Can Large Language Models Transform Computational Social Science? *Computational Linguistics*, 50(1), 237–291. https://doi.org/10.1162/coli_a_00502

ONLINE APPENDIX

STEERING PROSOCIAL AI AGENTS: COMPUTATIONAL BASIS OF LLM'S DECISION MAKING IN SOCIAL SIMULATION

A	Results	2
B	Results of Orthogonality Analysis	4

A Results

Counts	Percentages
302	52.9%
269	47.1%
334	58.5%
237	41.5%
329	57.6%
242	42.4%
200	35.0%
371	65.0%
	302 269 334 237 329 242 200

Table A1: DISTRIBUTION OF CATEGORICAL VARIABLES IN BASELINE

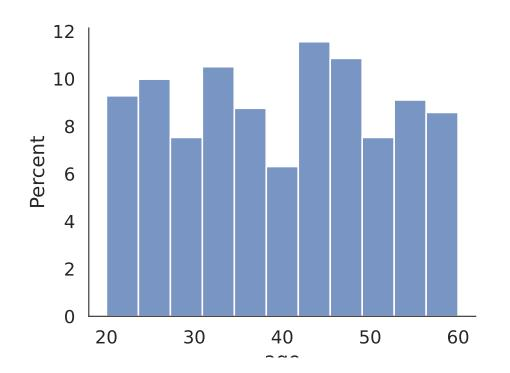


Figure A1: DISTRIBUTION OF AGE IN BASELINE

B Results of Orthogonality Analysis

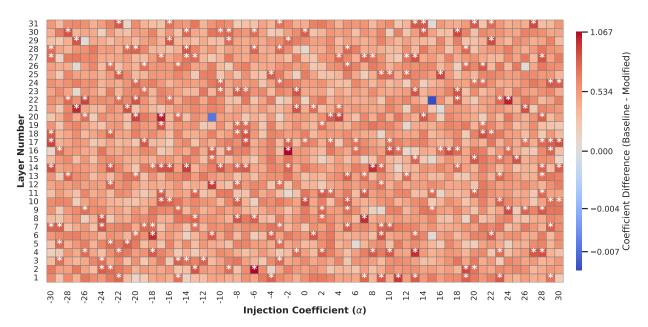


Figure B2: DIFFERENCE OF REGRESSION COEFFICIENTS: *Meet – Stranger*

Notes: * 95% CIs not overlapping between baseline and manipulation.

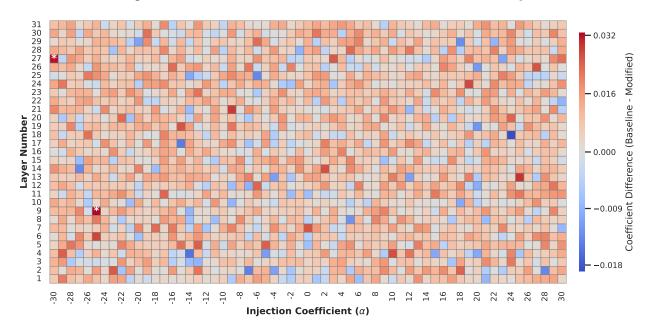


Figure B3: DIFFERENCE OF REGRESSION COEFFICIENTS: Age

Notes: * 95% CIs not overlapping between baseline and manipulation.

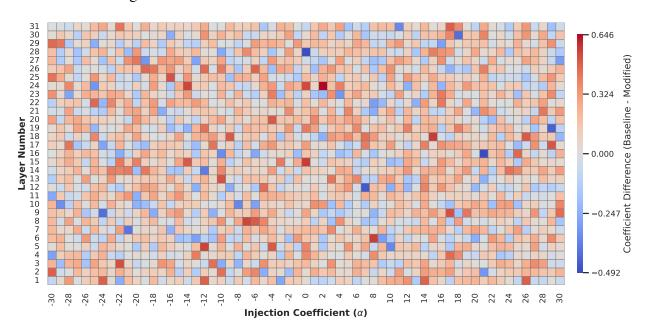


Figure B4: DIFFERENCE OF REGRESSION COEFFICIENTS: Give

Notes: * 95% CIs not overlapping between baseline and manipulation.