EXPLAINABLE ARTIFICIAL INTELLIGENCE TECHNIQUES FOR INTERPRETATION OF FOOD DATASETS: A REVIEW

A PREPRINT

Department of Mathematics, Informatics, and Geosciences University of Trieste, Italy

> Marco Zullich Department of AI University of Groningen, The Netherlands

Douglas Fernandes Barbin Department of Food Engineering and Technology University of Campinas, Brazil Ingrid Alves de Moraes Department of Food Engineering and Technology University of Campinas, Brazil

> O Michele Simonato ASAC s.r.l., Cessalto (TV), Italy

Sylvio Barbon Junior Department of Engineering and Architecture University of Trieste, Italy

April 16, 2025

ABSTRACT

Artificial Intelligence (AI) has become essential for analyzing complex data and solving highlychallenging tasks. It is being applied across numerous disciplines beyond computer science, including Food Engineering, where there is a growing demand for accurate and trustworthy predictions to meet stringent food quality standards. However, this requires increasingly complex AI models, raising reliability concerns. In response, eXplainable AI (XAI) has emerged to provide insights into AI decision-making, aiding model interpretation by developers and users. Nevertheless, XAI remains underutilized in Food Engineering, limiting model reliability. For instance, in food quality control, AI models using spectral imaging can detect contaminants or assess freshness levels, but their opaque decision-making process hinders adoption. XAI techniques such as SHAP (Shapley Additive Explanations) and Grad-CAM (Gradient-weighted Class Activation Mapping) can pinpoint which spectral wavelengths or image regions contribute most to a prediction, enhancing transparency and aiding quality control inspectors in verifying AI-generated assessments. This survey presents a taxonomy for classifying food quality research using XAI techniques, organized by data types and explanation methods, to guide researchers in choosing suitable approaches. We also highlight trends, challenges, and opportunities to encourage the adoption of XAI in Food Engineering.

Keywords Food quality \cdot Food engineering \cdot Artificial Intelligence \cdot XAI \cdot Explainability \cdot Interpretability \cdot Responsible AI

1 Introduction

Rapid technological advances and the amount of data have made Artificial Intelligence (AI) an essential tool in modern industry and research [1, 2, 3, 4]. Food engineering represents a perfect application for AI technology, as food requires in-depth study, processing, and analysis. The large volume of data generated in this field makes AI especially valuable for data analysis. However, the extensive use of AI introduces new questions about its trustworthiness and reliability.

To ensure trust in the results, it is essential not only to understand the decision-making process behind the AI model but also to enhance its transparency, auditability, and informativeness [5]. Despite this, interpretable AI methods are still

^{*}Corresponding author: leonardo.arrighi@phd.units.it

not widely adopted in the food sector, highlighting the need for greater focus on transparency and model explainability in this field. In response to this need, eXplainable AI (XAI) has emerged as an important area of research to increase the trustworthiness of AI model predictions. It encompasses techniques aimed at elucidating the behaviour of these models by providing insights into their complex operations. In food engineering, XAI has been applied to allow accurate identification and validation of critical characteristics in tasks such as contaminant detection, nutritional value estimation and product authentication, ensuring safety, transparency and reliability in food quality control. This enables greater confidence by model users and customers, identifies potential biases to improve accuracy, and supports the development of new, safer, and better-quality products.

Given the essential role of food in human life, the food industry is keenly interested in applying these techniques to ensure the reliability of AI-driven outcomes [6]. However, we have identified several gaps in the literature linking XAI with food engineering. Firstly, there is a lack of standardization in the terminology and keywords used across various publications, creating challenges for data analysts and food engineers to communicate effectively. For instance, terms like "interpretation", "explanation", and "comprehension" are often used interchangeably for similar tasks, particularly when leveraging AI models in food quality research. Moreover, there is no comprehensive overview of the current state of the art addressing these differences and providing insights about advantages and drawbacks, which could be important to help non-experts understand the progress and potential of these disciplines in research.

This survey provides valuable insights for food industry specialists on the potential and importance of XAI. In particular, it offers an overview of current XAI applications in the food industry across key quality tasks—such as food safety, nutritional value determination, sensory attributes, authenticity and traceability, as well as sustainability and healthiness. We categorize applications by data type (tabular, pictorial, spectral, and time series) and forms of explanations generated by the applied XAI methods (numerical, rule-based, textual, visual, and mixed), highlighting its potential for further development, as depicted in Figure 1. Each task, data type, and form of explainability is discussed in detail in Sections 2, 2.1 and 3.

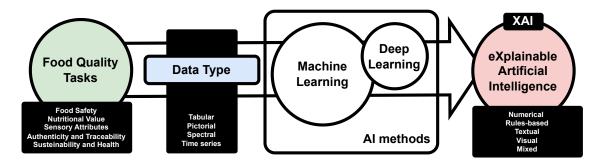


Figure 1: Overview scheme, from food quality tasks to XAI techniques. XAI is applied as an endpoint of a data processing pipeline that takes into consideration the task, type of data, and the specific AI model employed, e.g., Machine Learning and Deep Learning. According to these factors, one or more specific XAI techniques are employed, which produce explanations—tokens of information useful for model developers or users to gain insights into the prediction dynamics. Explanations can be produced in different types, each conveying a different facet of the information provided.

Additionally, our goal is to bridge the gap between the domains of XAI and food quality by presenting a taxonomy and arranging the current state of XAI applications in food research within an organized structure. Specific objectives are:

- to make a comprehensive survey and define a classification system to organize XAI methods applied to food quality;
- to introduce a taxonomy related to food quality to enhance understanding of the analyzed works;
- to summarize the XAI techniques used, detailing the types of data and AI methods employed in these studies;
- to offer an overview of the current state of XAI applications in the food sector, drawing insights from over a hundred papers;
- to provide comparative insights from the analyzed works, presenting intuitive connections between food quality tasks, data types and XAI methods;
- to highlight ongoing challenges and to propose potential future research directions in the food industry.

Only articles specifically addressing the topic of food quality were considered for this review. Papers that did not explicitly describe the use of a specific "XAI technique" in the field of food quality, even if they covered both food engineering and XAI, were excluded from our analysis. We performed an exhaustive search on *Google Scholar* and *Scopus* using the following keywords: "explainable artificial intelligence", "XAI", "food", "food science", "food quality", "food control", and "agriculture". These terms were strategically combined to cover relevant literature published over the past ten years. We examined the reference sections of the articles obtained in the initial search to identify additional relevant articles and integrated them into our research base. Lastly, we concentrated on several widely used techniques in XAI, including Local Interpretable Model-agnostic Explanations (LIME) [7], SHapley Additive exPlanations (SHAP) [8], Class Activation Mapping (CAM) [9], Partial Dependence Plot (PDP) [10], and Layer-wise Relevance Propagation (LRP) [11]. We investigated papers citing these foundational works to identify any additional relevant articles and incorporated them into our research base.

Through this survey, we aim to enable scholars and practitioners to identify the most suitable technique based not only on the problem they are facing or the data they possess but also on the intended application and the desired type of explanation.

2 Explaining Food Quality

The food industry represents a significant sector of the global economy, where monitoring food quality is essential to ensure that food products available on the market are safe, nutritious, and sensorially attractive. Food quality directly impacts public health, social well-being, and environmental sustainability, influencing responsible production and consumption practices. Thus, meeting consumer expectations is fundamental to ensure acceptance, promote brand loyalty and encourage healthy food choices, ultimately supporting commercial success and long-term sustainability [12].

For a comprehensive analysis of food quality, we propose a taxonomy encompassing five main topics: food safety, nutritional composition, sensory attributes, authenticity and traceability across the supply chain, and sustainability and health within the context of food engineering and nutrition. Each of these topics offers a detailed understanding of the elements and challenges that comprise food quality, reflecting consumer needs and expectations [12].

Food Safety: Food safety involves the assurance that food is free from agents that may pose a health risk. In addition to implementing rigorous hygiene procedures and sanitary practices to minimize contamination risks, controlling pathogens such as bacteria, viruses, and parasites is fundamental. Furthermore, the presence of pesticide residues, heavy metals, and harmful chemical additives must also be strictly controlled. Specific regulations limit the concentration of these contaminants in food to ensure consumer safety [13].

Nutritional Value: Nutritional value is directly related to food composition and how it impacts human health and well-being. Foods rich in vitamins, minerals, proteins, carbohydrates, and healthy fats are essential for the proper functioning of the body and prevent nutritional deficiencies based on their compounds. Besides nutritional content, the bioavailability of nutrients is an important quality aspect of food [14].

Sensory Attributes: The sensory requirements of food are directly perceived by consumers, making them an important means of interaction between products and consumers. Attributes like colour, shape, and taste, along with other appearance attributes, are key indicators of quality and freshness. Sensory standards are crucial for denoting fresh food, which usually has higher nutritional value and consumer acceptability [15].

Authenticity and Traceability: The authenticity and traceability of food ensure compliance with legal standards and increase consumer confidence. Identifying and preventing fraudulent practices, such as food adulteration and counterfeiting, is essential to guarantee product authenticity. They not only indicate authenticity but also verify species variety and monitor environmental conditions during cultivation, production, and storage, thereby ensuring food quality and sustainability [16, 17, 18, 19].

Sustainability and Health: Sustainability and health are important for the availability of food with desirable sensory and physicochemical characteristics while also guaranteeing animal welfare, environmental preservation, and consumer health. The use of technologies to analyze phenotypic characteristics of plants has promoted more resilient and nutritious crops. The implementation of automated processes in food production increases efficiency, reduces waste, and improves food safety [20, 21]. We differentiate health from nutritional value by defining it more broadly to include disease prevention, immune support, mental health, and the effects of food processing, additives, and potential allergens.

2.1 Data Types

With the continuous advancement of technology, food quality analysis has significantly evolved, leveraging the diversity of sensors, methods and devices to collect data into datasets. These datasets encompass various modalities, including tabular data, images or pictorial data, spectral data, and time series data, each offering distinct advantages for analysts in evaluating crucial aspects of food quality. The complexity and volume of these data have necessitated AI to process large datasets automatically and identify complex patterns, extracting the maximum useful information from these diverse data.

Tabular data: Tabular data allow for systematic and clear organization of information, which can simplify statistical analyses and data management. However, complexity can arise from integrating interrelated variables. By using AI algorithms, it is possible to explore these datasets to identify non-obvious correlations and interactions between variables, enabling advanced predictive analyses.

Pictorial data: Pictorial data allow for clear and intuitive visualization of information, facilitating the communication and understanding of complex data. They enable the identification of small defects or imperfections in food, such as stains or deformities. Additionally, the images are the results of several non-destructive techniques that support sustainable analysis and monitoring without the need for chemical reagents required in other conversion techniques. Pictorial data include *hyperspectral imaging* (HSI), *X-ray imaging*, and *multispectral imaging*, all of which are widely applied in the food quality sector.

Spectral data: Spectral data allow for detailed and precise analysis of chemical interactions through the analysis of electromagnetic radiation emitted, reflected, or absorbed at different wavelengths. This makes spectral data a highly accurate tool for detecting small changes in the composition of the analyzed food, providing insights that conventional methods may not reveal. Like pictorial data, spectral data are obtained through "green", non-destructive techniques. Methods such as *near-infrared* (NIR) and *Raman* spectroscopy, along with *proton nuclear magnetic resonance* (¹H NMR), offer high precision comparable to imaging techniques but at a lower computation cost.

Time series data: Time series data enable continuous and dynamic monitoring of various factors over time. These data capture temporal variations in critical parameters, providing detailed insights into trends and anomalies that may arise at different stages of the production and distribution chain. Additionally, environmental sensors use sequential measurements to establish reference parameters over time.

2.2 AI Methods

With access to a wide array of pre-built libraries and proven techniques, researchers can adapt various AI methods to address their specific challenges. Furthermore, as access to data expands, data analysts—such as chemometricians—can leverage AI methods and enhanced resources to apply their techniques more effectively. This flexibility enables them to find more efficient and straightforward solutions tailored to their data and the objectives they aim to achieve.

Among the works analyzed, only a few propose using classic AI algorithms, such as *Fuzzy Logic* [22, 23]. While these algorithms offer the advantage of transparency due to their reliance on well-defined rules, they also demand a deep understanding of the problem and the precise formulation of logical frameworks.

A significant portion of the analyzed articles focuses on using Machine Learning (ML) methods. *Linear Regression* (LR) algorithms are commonly employed for their effectiveness, simplicity, and complete transparency [24, 25]. Similarly, ensemble methods such as *Random Forest* (RF) [26, 27] and *Extreme Gradient Boosting* (XGBoost) [28, 29] are widely favoured for their robustness to outliers and their ability to capture intricate relationships within the data. Although they are generally straightforward to explain, their complexity increases as the number of base learners grows. Some studies utilize unsupervised ML techniques, such as *k-Nearest Neighbors* (kNN) [30] and *Clustering* [31, 32], which offer transparent and relatively interpretable decision-making processes. *Support Vector Machines* (SVMs) are also commonly used techniques [33, 34], although their decision-making process is more complex and harder to interpret. *Extreme Learning Machine* (ELM) [35] is also noted for its fast learning speed, though it can be challenging to interpret.

Most of the analyzed works leverage Deep Learning (DL) techniques due to their ability to learn complex patterns and extract valuable information from highly intricate data, such as images. *Neural Networks* (NNs), among the most widely used models, can achieve outstanding performance even on highly complex problems; however, this comes at the expense of being extremely difficult to interpret. *Convolutional Neural Networks* (CNNs) are the most widely used method for image analysis because of their effectiveness in generalizing and extracting meaningful features. By modifying their architecture—such as internal layers or final classifiers—more specialized networks can be developed, such as *VGG* or *ResNet* for greater robustness [36], *MobileNet* or *EfficienNet* for lightweight applications [37], or *You Only Look Once* model (YOLO) for object detection [38]. Additionally, DL models that generate or synthesize data, such as *Generative Adversarial Networks* (GANs) [39], *Transformers* [40], and *Autoencoders* [41], are also

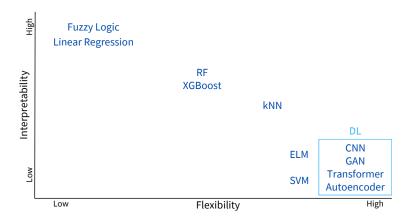


Figure 2: Chart illustrating approximately the trade-off between expressivity or flexibility and interpretability. Expressive models, such as those based on DL, are capable of reaching higher task-level performance but are often hardly interpretable. On the other hand, less complex models, like LR, are inherently interpretable, but often incapable of attaining high task-level performance.

employed. These models, when combined with other techniques or used for feature extraction, can significantly enhance performance. However, while their outputs are often understandable, the models themselves remain difficult to interpret.

3 XAI methods

Explainability and *interpretability* in the context of AI models, despite often being used interchangeably, the two notions are slightly different in meaning, as explained by [42]. The authors argue that *interpretability* is concerned with understanding the inner workings of a model, while *explainability* is strictly tied to providing post-hoc, approximate insights on a *prediction* operated by the model. In other words, interpretability is an intrinsic property of a model, while an explanation is generated on a (non-)interpretable model after a prediction has been made.

Accuracy vs. interpretability trade-off: Interpretability, as defined above, has often been depicted as being at odds with expressivity or *accuracy*² of the model [43]. Expressivity, also termed *flexibility*, refers to the range of complicated patterns that the model can learn. LR is often depicted as a very inflexible model since it can only learn simple linear relationships between predictors; hence, its accuracy will be fairly limited on more complex problems, like those linked to pictorial data. However, the linear relationship is interpretable by human standards: a single parameter of an LR model indicates the additive effect that a perturbation of the corresponding predictor has on the response. This makes it straightforward to analyze, for instance, the importance of each variable within the model.

On the other hand, highly expressive models like Deep NNs are seen as complex and are hence usually tagged as *black-boxes*. Indeed, despite reaching high accuracy on very complex problems, it is often hard to gain an interpretation of the rules learned by such models for achieving a certain prediction. A depiction of this trade-off can be seen in Figure 2, where AI models from the analyzed studies, as described in the Section 2.2, are positioned accordingly. Despite the trade-off being renowned in the literature, it is still an approximate rule-of-thumb, which has exceptions, like in the case of vision transformers [44], which, despite being more expressive than CNNs, are defined as inherently more interpretable due to the ease of visualizing the attention mechanism [45].

Global vs. local XAI methods: Another axis which defines XAI tools is represented by the *scope* of the method. If the tool delves into properties of the model as a whole, then the scope is said to be *global*; conversely, when the tool investigates the model behavior around one data point, then the scope is said to be *local*. Concerning the LR example before, the model's coefficients can be thought of as global explanations, since they define a global behaviour of the model irrespective of the specific data point considered. On the other hand, as an example of local explanation, we can consider *feature attribution* in the context of image classification using CNNs. For feature attribution, we indicate the action of identifying which variables contribute the most to producing the prediction. In the case of image classification, it may be of interest to elicit *important* pixels that led a given picture to be classified in a given category; this is an example of a local explanation since we are gaining knowledge of the behaviour of the model only on the current image,

²In this specific case, we use the term *accuracy* as a generic stand-in for the performance of the model in solving the task which it was designed to carry out.

without trying to infer the global properties of the model. In the case of NNs, it is often hard to identify such global rules for explaining predictions; thus, local explanations are often preferred [46]. Despite being limited in scope, local explanations can be used to extrapolate global information about the models, as, for instance, in the works by [46] and [47].

Model-agnostic vs. model-specific XAI methods: A final property of the XAI tools to be considered is the *specificity* to limited classes of models. *Model-agnostic* tools are XAI methods that, due to how they are constructed, can be applied to any AI model, while *model-specific* tools are restricted to limited classes of models. In the aforementioned case of feature attribution, methods like LIME and SHAP are considered model-agnostic; on the other hand, techniques like CAM and Grad-CAM [48] are applicable only in case of CNNs for classification, although the latter has been extended to other NN architectures, like Vision Transformers [49], or to other tasks, like regression [50].

3.1 Explanation Types

We propose to classify the XAI techniques based on the output format, whether *numerical*, *rule-based*, *textual*³, *visual* or *mixed* as is shown in Figure 3. Different situations may necessitate distinct methods for elucidating the patterns.

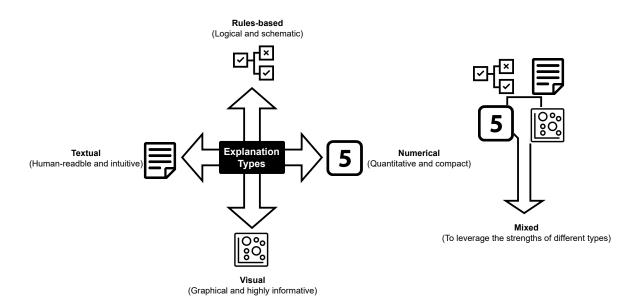


Figure 3: Representation of the types of explanations provided by XAI techniques, along with a summary of their key advantages.

Numerical explanations: Numerical explanations are defined as the conveying of information in a compact format using crisp values, vectors of numbers, matrices, or tensors to highlight the input attributes or features of a model that have the largest effect on the prediction of the output.

Visual explanations: Visual explanations use graphical tools to illustrate information, often through heatmaps, graphs, or other visualizations that highlight specific areas of the data that influence the model's inferential process.

Rule-based explanations: Rule-based explanations use a schematic, logical format, typically in the form of "IF... THEN" statements with AND/OR operators, to express combinations of input features and their activation values. These rules employ symbolic logic, a formalized system of primitive symbols and their combinations.

Mixed explanations: Mixed explanations combine multiple formats, such as visual, textual, and numerical explanations, to exploit their strengths and overcome individual weaknesses.

4 Explaining Food Safety

We observe that most of the applications of XAI techniques in the field of Food Safety focus on providing visual explanations, as depicted in Table 1. The reason is the frequent use of pictorial data by researchers to study diseases

³Since we did not observe any work employing textual explanations, we excluded this type of explanation from the analyses.

affecting food and insects attacking plants. The images are typically processed using CNNs, with CAM [9] and derived XAI techniques widely applied to explain them.

Table 1: Summary of the works introducing applying XAI for food safety surveyed in Section 4, according to their data type and explanation type (labelled as "Expl. type").

Works	Data type	Expl. type	
[36, 51, 52, 40, 53, 54, 55, 35, 56,	Pictorial	Visual	
57, 58, 59, 60, 61, 62, 63, 64, 38, 65,			
66, 67, 68, 69, 70, 71, 72, 73, 74, 75,			
76, 77, 78, 79, 80, 81, 82, 83, 84, 85,			
86, 87, 88, 89, 90, 91, 92, 93, 94, 95,			
96, 97, 98, 99, 100, 101]			
[102]	Spectral	Visual	
[37, 103, 104, 105, 106]	Pictorial	Mixed	
[24]	Tabular	Mixed	

4.1 Visual Explanation

Numerous studies using **pictorial data** have focused on detecting plant diseases in staple crops like maize, rice, and wheat, showcasing the importance of accurate disease identification in the food supply. [55] developed a transfer learning methodology enhancing MobileNetV2 with CAM to diagnose plant diseases in maize and rice. [66] and [64] used CNN models to detect maize and peanut diseases, applying channel attention and pruning techniques for improved feature extraction. Similarly, [36] applied CNNs with Grad-CAM to distinguish healthy from infected wheat, effectively identifying disease-affected areas. [52] introduced C-DenseNet, a modified CNN model, to grade wheat stripe rust severity, validated using Grad-CAM++ [107]. [56] developed a YOLOv5s-based model with MobileNetV3 and C3Ghost modules to detect *fusarium head blight* (FHB) in wheat, using Grad-CAM. In addition, addressing the complexities of varying disease images, [37] improved MobileNetV2 with a Location-wise Soft Attention mechanism and CAM, demonstrating its practical utility in identifying crop diseases in diverse conditions.

In contrast, some studies explored alternative crops and agricultural sectors. [72] used high-resolution video data and a CNN-based object detection model to monitor pecan tree health, focusing on *xylella* disease, validated by Grad-CAM to highlight critical canopy features. [54] introduced T-RNet, a Transformer-Embedded ResNet model, for cassava leaf disease detection, demonstrating focus on relevant areas through Grad-CAM visualizations.

Other studies have focused on tomato and potato disease detection, employing diverse models to improve early and accurate identification. [74] developed an EfficientNet-based model to classify tomato diseases from segmented leaf images, using ScoreCAM [108] for early detection validation. Similarly, [68] combined InceptionNet and U-Net, two CNNs, for tomato disease detection and segmentation, validated by ScoreCAM. [83] proposed an ensemble model combining DenseNetMini with Gradient Product optimization and Grad-CAM to enable interpretable disease detection in plant leaves, specifically for tomato and apple plants. [84] introduced DVTXAI, a Deep Vision Transformer model integrated with SHAP, for identifying infections in tomato and potato plants. [85] developed ExE-Net, an Explainable Ensemble Network for potato leaf disease classification, integrating various CNN-based models with XAI techniques—including LIME, SHAP, and Grad-CAM—to enhance the accuracy and interpretability of potato disease identification.

Similarly, [88] applied LIME and Grad-CAM to a DenseNet-based model developed for classifying tomato leaf diseases. Moreover, [99] proposed the use of a MobileNetV2 model combined with data augmentation and reweighting techniques for accurate classification of potato leaf diseases on imbalanced datasets, with Grad-CAM used to explain the model's predictions. [87] introduced a novel saliency-based XAI method using perturbation techniques for object detection, which iteratively refines saliency maps to enhance the interpretability of the applied ResNet model while maintaining high accuracy in classifying potato diseases. Finally, [101] presented a tomato health monitoring system that integrates YOLOv8 for detection and MobileNetV3 for real-time counting and classification of diseases, with Grad-CAM++ used to explain the model's predictions. It is important to mention that CAM-based technology contributed to model verification and highlighted regions with particular texture and color patterns.

A set of research targeted tree and fruit diseases. [75] applied CNN models to detect grape diseases using the PlantVillage dataset, validated with Grad-CAM. [60] introduced GLD-Det, a MobileNet-based model for detecting guava leaf diseases, confirmed by Grad-CAM for real-time mobile applications. This is an important example of a CAM-based solution in real-time prediction, improving the sample prediction explanation. [51] explored the interpretability

of CNN models like VGG, GoogLeNet, and ResNet for fruit leaf classification, demonstrating the superior performance of ResNet with Grad-CAM for feature visualization. In another example, [69] integrated a novel module into CNN architectures for fine-grained crop disease classification, with Grad-CAM confirming the model's focus on relevant features.

In addition to disease detection, several studies shifted attention toward pest detection and pest management in agriculture. [78] evaluated Faster-RCNN with a MobileNetV3 backbone for pest identification, validated with Grad-CAM. [76] improved pest classification models using genetic algorithms, confirming model efficiency through Grad-CAM visualizations. [79] developed ExquisiteNet, a DL model for pest identification validated by Grad-CAM. Additionally, [77] used various XAI techniques to provide detailed visual explanations for a lightweight CNN in crop health monitoring. [35] utilized LIME with the proposed I-LDD framework, leveraging ELM for fast and robust disease classification on the PlantVillage dataset, accompanied by visual explanations that highlight diseased leaf areas. These two papers show composite solutions, utilizing multiple XAI techniques to provide more insightful explanations.

Some studies extended the use of XAI techniques beyond agriculture. [62] applied Grad-CAM to validate an ML method for classifying mercury exposure in fish, supporting food safety beyond agriculture. [63] introduced EffiNet-TS, a model based on EfficientNetV2, incorporating an NN to reconstruct images that highlight key symptoms, thereby clarifying the decision-making process. [59] proposed a customized EfficientNetB4 model for high-precision classification of chill leaf diseases, validating the model using Grad-CAM. Similarly, [58] evaluated the performance of four CNN models, with EfficientNetB4 performing best on a dataset of diseased and healthy plant leaves, confirming the models' focus on critical disease features like rust pustules through Grad-CAM. [73] introduced a meta-learning approach for plant disease detection, interpreted with Task Activation Mapping, a CAM-based technique specifically developed for this study. [61] developed a convolutional ensemble network using lightweight CNNs like MobileNetV2, validated by Grad-CAM. Furthermore, [40] employed a Vision Transformer model for plant disease classification, with Grad-CAM confirming the model's focus on relevant disease features.

Recent research has significantly advanced the use of DL models for mobile device deployment in agricultural disease detection. [38] adapted a YOLOv8n model for real-time wheat ear detection, optimized for mobile devices. [71] utilized MobileNetV2 in detecting tomato leaf diseases, emphasizing its suitability for low-end devices in real-world applications. [53] proposed the CD-MobileNetV3 model for identifying corn leaf diseases, demonstrating its efficiency for mobile use. Likewise, [67] applied the lightweight ShuffleNetV2 model to detect corn seed diseases. These studies validate their models using Grad-CAM for real-time deployment on mobile platforms, highlighting the increasing role of mobile-optimized models in advancing agricultural monitoring and management.

There are numerous applications of AI in the field of fruit quality, particularly those involving the use of XAI to enhance trust in model predictions. An important case is presented by [97], who proposed an ensemble learning framework for fruit plant disease detection using multiple deep learning models, incorporating LIME across all models as an additional tool for result evaluation. [86] proposed a method for classifying various banana diseases—including Cordana, Black Sigatoka, Pestalotiopsis, and Fusarium Wilt-by analyzing leaf images using EfficientNetB0 and employing Grad-CAM to enhance classification accuracy and interpretability. [91] introduced an interpretable AI-based method for localizing mildew symptoms in grapevine using EfficientNetV2S and Grad-CAM. [93] presented LEViT, a Vision Transformer model for tree leaf disease classification, incorporating Grad-CAM to ensure reliable and interpretable results. An example highlighting the need to apply multiple XAI techniques for reliable results is [94], who developed an AI-based system for date palm classification-capable of identifying diseases and assessing fruit ripeness-using VGG16 in combination with SHAP, LIME, Grad-CAM, and Grad-CAM++. [100] proposed a modified MobileNetV2-based model to enhance the classification of cucumber leaf diseases, ensuring result explainability through the integration of LIME. [95] aimed to improve the explainability of deep learning models—specifically a ResNet50 model—used in citrus disease detection, by introducing a novel model-agnostic, local explainer for image-based classification called the Multi-objective Genetic Algorithm Explainer (MOGAE). [96] introduced a CNN-based approach for detecting mulberry leaf diseases, utilizing the MobileNetV3Small model and Grad-CAM to align model predictions with expert assessments.

More recent applications focus on crops, the primary source of human sustenance, highlighting the growing role of AI and XAI in ensuring food security [70] developed MaizeNet, a CNN framework combining clustering for maize crop image segmentation and classification. Grad-CAM was applied to explain the model, providing severity assessments and crop loss estimation. [65] employed CNNs to quantify rice grain chalkiness caused by high nighttime temperatures, using Grad-CAM to localize affected areas. [57] proposed a convolution-based method for rice disease detection, with Grad-CAM highlighting the model's effectiveness even in complex scenarios. [81] proposed a novel DL model that combines DenseNet for feature extraction with an SVM for classifying healthy and diseased sugarcane plants, incorporating LIME to enhance trust and usability. [82] and [98] applied LRP to enhance VGG16 models for identifying crop leaf diseases, aiming to improve performance. [89] developed a deep transfer learning-based

framework for diagnosing rice leaf diseases, leveraging various DL models and integrating Grad-CAM to enhance the system's reliability for farmers. [90] incorporated LIME into an EfficientNet-based model to address trust issues in plant disease classification. Since Maize Streak Disease poses a serious threat to maize crops, [92] introduced a CNN-based framework for its diagnosis, incorporating SHAP and LIME. Finally, [80] proposed a comparative framework integrating Bayesian optimization for hyperparameter tuning across CNN-based models—InceptionNet, MobileNet, ResNet, and RegNet—to diagnose rice plant diseases, leveraging LIME to enhance the interpretability of model behaviour.

Considering **spectral data**, [102] developed a method using HSI and DL to assess FHB infection levels in wheat kernels, extracting reflectance spectra and selecting optimal wavelengths. A residual attention CNN classified infection degrees, distinguishing features across infection levels, as confirmed by Grad-CAM. Although spectral data is key for food safety, it does not significantly use visual explanations.

4.2 Mixed Explanation

Several studies have proposed DL methods to address food safety issues using **pictorial data**. However, they applied different XAI techniques than those previously discussed, resulting in distinct explanation types.

Recent advancements in DL have focused on enhancing food safety by employing various XAI techniques to provide insights into model decisions. [109] explored the application of CNNs for plant disease diagnosis, utilizing XAI methods like LIME, Grad-CAM, and SHAP to offer both visual and mixed explanations. [104] introduced a novel workflow using ResNet18 for pest recognition, which involved segmenting images into meaningful concepts and explaining decisions through weighted directed graphs and concept importance, improving transparency but noting the complexity of explanation generation. [103] combined DL with semantic web technologies for cassava disease detection, utilizing a Vision Transformer and a semantic model that integrates environmental data. This approach achieved high accuracy and introduced a unique explainability method using knowledge graphs tailored for end users. [106] proposed using both visual and numerical explanations from LIME to provide localized feature importance, enhancing the transparency of a CNN-based model for classifying rice crop diseases. [105] presented PLD-Det, an improved YOLOv7-based real-time plant leaf disease detection model, incorporating SHAP explanations to enhance transparency and make predictions more interpretable for farmers.

Regarding **tabular data**, [24] introduces a novel model for classifying pistachio species by combining feature selection, XAI-based interpretation with LIME, and classification with LR with 90.0%.

5 Explaining Authenticity and Traceability

By addressing the authenticity and traceability of the food supply chain, we identified a wider application of XAI techniques. This area emerged as the second most significant food-related task application of XAI. Table 2 summarizes the works surveyed in this section.

Works	Data type	Expl. type
[110, 111, 112, 113, 114, 115, 116, 117, 118, 119, 120]	Pictorial	Visual
[121]	Pictorial	Mixed
[122]	Spectral	Visual
[123, 124]	Tabular	Visual
[33, 125, 126, 127, 28, 128, 129, 130, 131, 132, 133, 134, 135,	Tabular	Numerical
136, 137, 138, 139, 140, 141, 142, 143, 144, 145]		
[23]	Time series	Numerical
[146, 26, 27, 147, 29, 148, 149, 150, 151, 152]	Tabular	Mixed
[39]	Time series	Mixed
[153]	Spectral	Mixed

Table 2: Summary of the works introducing applying XAI for authenticity and traceability surveyed in Section 5, according to their data type and explanation type (labelled as "Expl. type").

5.1 Visual Explanation

Recent studies using **pictorial data** have advanced the variety traceability and authenticity verification of agricultural products. [115] developed a CNN model for herb variability identification, using Grad-CAM to highlight relevant herb

parts while ignoring background noise. [114] focused on maize seed classification with a ResNet model, while [116] applied HSI and deep learning to classify hybrid okra variability seeds. More recently, [120] proposed the application of various CNN models to classify fungal species, followed by the use of Grad-CAM to interpret the model predictions

Beyond traceability, several studies addressed the identification of damaged and adulterated products. [110] used a ResNet18 model to detect cocoa beans with bad fermentation, with Grad-CAM providing interpretability. [113] developed a lightweight CNN, the Soybean Network, to classify damaged soybean seeds, enhancing quality inspection through Grad-CAM visualizations. Meanwhile, [112] introduced CondimentNet, an optimized ResNet18 model, leveraging Grad-CAM to detect adulteration in various condiments.

[111] and [117] emphasized improving agricultural and food production processes for quality and sustainability. [111] developed BraeNet, a modified ResNet classifier using 2D and 3D X-ray imaging to detect internal browning in Braeburn apples, demonstrating the practical application of radiography in inline quality sorting. Similarly, [117] explored food supply chain optimization, covering plant growth prediction, energy-efficient refrigeration, and expiry date recognition, reinforcing the role of process improvements in maintaining food quality and safety.

[119] and [118] proposed the use of Unmanned Aerial Vehicle (UAV) aerial imagery as the primary pictorial data source for two similar AI-based applications. [119] explores an interpretable AI-based approach for identifying and mapping weeds and crops using UAV imagery, applying U-Net for segmentation to filter noise and extract key regions, followed by ViT for classification. XAI techniques such as LRP and Pixel Density Analysis are employed in the classification process to enhance transparency. [118] investigated optimal input image conditions for rice yield prediction using CNN models applied to UAV aerial images captured after the mid-ripening stage, assessing the results with XAI techniques such as Gradient-Based Feature Importance Analysis.

[122] proposed using **spectral data** to address a traceability problem by developing a rapid, non-destructive method for identifying counterfeited beef adulterated with colourants and curing agents. Applying Grad-CAM to spectral data improved the method by generating visual explanations that highlighted key wavelengths influencing the model's decisions.

Using **tabular data**, [123] highlighted the importance of accurate crop yield forecasting in addressing food quality challenges arising from climate change, population growth, soil erosion, and decreasing water resources. The regression model achieved good performance with activation maps to visualize and analyze the features driving the yield predictions, demonstrating that the length of the growing season and conditions such as temperature and sunlight were critical factors. Similarly, [124] presented an ML framework for agricultural drought prediction in the Tapieh Mountains, China, including SHAP analysis to visually highlight the most influential meteorological factors contributing to drought severity.

5.2 Numerical Explanation

Several studies have applied advanced ML techniques using **tabular data** for crop yield prediction, integrating multiple data sources and employing SHAP for interpretability. [127] demonstrated the effectiveness of using SHAP with an AI model for tabular data analysis in aeroponics through data fusion from multiple sensors. Similarly, [125] used XGBoost and SVM to analyze factors affecting rice production, validating model decisions with LIME. [28] applied XGBoost for soybean yield prediction, with SHAP highlighting key factors such as near-infrared light and temperature. [126] further explored soybean yield estimation, emphasizing the role of the vegetation index using SHAP.

Some studies incorporated satellite and meteorological data for improved predictions. [129] utilized LSTM trained on multisource data, applying Integrated Gradients and SHAP to identify critical factors like enhanced vegetation index and temperature. [128] examined the impact of extreme weather on crop yields, revealing sensitivity differences among crops and regions.

Soil water content has also been a focus of ML models in agricultural management. [131] introduced TPE-CatBoost, incorporating soil moisture and environmental factors, with SHAP demonstrating model sensitivity to environmental changes. [130] used TPE-GBDT to map soil water content across the Yellow River Delta, identifying key variables such as soil texture and vegetation. [33] applied SVMs and SHAP to highlight essential factors in digital soil mapping, reinforcing the integration of terrain and geological data for effective agricultural management. The idea of selecting the most suitable soil has also been explored by [142], who aimed to improve crop quality by classifying different soil types using an ML model, and applied SHAP to highlight the most important features influencing the model's decisions. Similarly, [136] presented an RF model for predicting soil fertility, using SHAP to highlight various physicochemical soil properties that determine fertility levels.

There is also a substantial body of work focused on the traceability and analysis of environmental conditions to enhance the production and quality of crops such as rice, wheat, and maize, leveraging SHAP or LIME to identify the most

influential features utilized by the models in performing the given tasks. [132] proposed an ML model for crop prediction, integrating Genetic Algorithms for hyperparameter optimization and RF for classification, while applying XAI techniques such as LIME and SHAP to enhance classifier interpretability—ultimately supporting farmers in optimizing agricultural planning, reducing crop losses, and improving productivity. [133] presented ML models for crop classification and yield prediction, leveraging XAI techniques such as LIME and Feature Importance to enhance model interpretability. Similarly, [141] aimed to provide accurate crop yield predictions by using generative algorithms to optimize a DNN, and employed LIME to explain the model's outputs. [144] proposed a method for selecting optimal crops based on environmental and soil conditions, utilizing Radial Basis Functions and SHAP. [135] introduced XAI-CROP, an ML-based crop recommendation system improved by including LIME to explain predictions, designed to assist farmers in selecting optimal crops by analyzing soil characteristics, historical crop performance, and weather patterns. A similar tool was developed by [134], who employed various ML models to recommend optimal crops for specific regions, analyzing the results using LIME and SHAP. [139] aimed to enhance the interpretability of AI-driven crop yield predictions by integrating saliency maps and SHAP analysis into KNN models. [138] leveraged an XGBoost model combined with SHAP values to map and understand the influence of weather and soil variables on wheat yield in Eastern Australia. [140] introduced ML-based regression methods along with XAI techniques-SHAP and LIME-to predict crop yields and assess the impact of climate change on agriculture.

Finally, several studies propose applications similar to those previously discussed, but adapted to different food products. In particular, [137] applied ML models—specifically tree-based ensemble methods—and LIME to classify blackcurrant powders based on image texture features. [143] proposed using ML-based models, such as Random Forest and SHAP, to enhance coffee quality assessment—traditionally reliant on subjective evaluation—by contributing to the standardization of coffee grading. [145] examined the integration of ANN and XAI techniques, such as Feature Importance, to enhance quality control strategies in the agri-food industry, with a specific focus on milk quality classification.

5.3 Rule-based Explanation

Authenticity and traceability have not been deeply explored in rule-based explanations. [23] highlighted the need to monitor low-cost, automated, and interpretable irrigation systems using time series data. To address this, they proposed a new system called Vital, which integrates IoT sensors, a data management platform, and a fuzzy rule-based decision support system to automate irrigation. The system was evaluated through pilot cases and effectively automated the irrigation process, monitoring and managing open-field installations that provided water.

5.4 Mixed Explanation

In [121], various XAI techniques were applied to enhance the authenticity verification of honey products using HSI, addressing challenges related to high dimensionality and noise through the use of **pictorial data**. By integrating multiple XAI algorithms with CNNs, they developed a wavelength selection method to identify the most informative spectral bands, effectively reducing data dimensionality, particularly in classifying honey by botanical origins.

Tabular data was explored by [27] and [146] applied various XAI techniques to enhance the interpretability of ML models in agricultural analysis. [27] developed an RF model to assess the influence of biophysical, bioclimatic, and socioeconomic factors on land use for wheat, maize, and olive groves, with Feature Importance, PDP, and LIME identifying key variables such as drainage density, slope, and soil type. Similarly, [146] investigated the effects of no-tillage on maize yield using ML and XAI methods, pinpointing critical biophysical and climatic factors. [29] and [147] demonstrated how XAI techniques, when integrated with ML, provide insights into agricultural expansion and product quality assessment. [29] applied XGBoost and SHAP to analyze avocado frontier expansion, visualizing key environmental and accessibility factors. [147] used XGBoost with SHAP and PDP to evaluate liquor quality in the Vinho Verde region, identifying key chemical attributes influencing product quality. [26] utilized an RF model with LIME to examine the long-term impact of climate variables and soil properties on crop yields in the Coterminous United States. The study identified critical environmental factors affecting yields, demonstrating the value of XAI for understanding complex agricultural data and supporting climate adaptation strategies for stakeholders. [149] employed XGBoost and SHAP to predict annual palm oil yield in Indonesia by analyzing fifteen agrometeorological variables, including rainfall rates, number of rainy days, and soil properties. [148] proposed a Bayesian ensemble model (BM) to analyze the impact of climate on crop yields, effectively separating climate and technological influences while capturing nonlinear climate effects, resulting in high accuracy and interpretable outcomes, [150] explored the application of XAI techniques-specifically LIME and SHAP-to enhance the transparency and user understanding of ML-based models applied to agricultural tabular data, focusing on two case studies: wheat yield prediction and grape yield prediction for wine production. [151] demonstrated that XAI techniques can enhance transparency in food fraud detection by applying LIME, SHAP, and the What-If Tool [154] to DL models. Finally, [152] proposed the application of various

ML-based models, including LR, CatBoost, k-NN, and RF, for automated rice classification in Cammeo and Osmancik rice species. To ensure transparency, SHAP and Individual Conditional Expectation (ICE) plots [155] were employed.

Conversely, using **spectral data**, [153] investigated ¹H NMR spectra to determine the geographical origins of Asian red pepper powders, employing ML, SVM, and CNN models with dimensionality reduction techniques. Grad-CAM and SHAP provided insights into the decision-making processes, highlighting metabolite distribution variations as key classification factors. This study demonstrated the potential of these models for broader applications in food authenticity verification.

Time series data was also explored; for example, [39] introduced DeepFarm, a DL framework for managing and predicting agricultural production under uncertainties such as natural disasters and cyber-attacks. Using DL and causal inference, DeepFarm accurately predicted crop yields across U.S. regions, with precipitation anomalies notably impacting corn yields.

6 Explaining Nutritional Value

Studies on nutritional property explanations reveal a predominant reliance on visual explanations using pictorial data, with minimal use of rule-based methods and occasional mixed explanation types. Table 3 summarizes the studies surveyed in the present section.

Table 3: Summary of the works introducing applying XAI for nutritional value surveyed in Section 6, according to their data type and explanation type (labelled as "Expl. type").

Works	Data type	Expl. type
[156, 157, 158, 159, 160, 161, 162, 163, 164, 165, 166, 167, 168, 169, 170, 171, 172, 173, 174]	Pictorial	Visual
[175]	Spectral	Visual
[176, 30, 32, 177, 178]	Tabular	Numerical
[31]	Pictorial	Rule-based
[179]	Tabular	Rule-based
[25]	Tabular	Mixed

6.1 Visual Explanation

Several studies, using **pictorial data**, have leveraged DL models and XAI techniques to enhance food classification and nutrient estimation. [158] applied a weakly supervised VGG16-based CNN for food image segmentation, using Instance Activation Maps to highlight relevant regions. [173] introduced the Wide-Slice Residual Network, incorporating slice convolution blocks for improved nutritional evaluation through Grad-CAM visualizations. [169] estimated vegetable mass using CNNs and monocular RGB images, while [172] utilized attention mechanisms for classifying unlabeled food images from social media.

Some works focused on user-centric approaches for food recommendation and recognition. [171] introduced JDNet, a CNN-based model for mobile food recognition, validated through Instance Activation Maps. [170] used Grad-CAM to enhance ingredient recognition in a few-shot learning framework, while [174] developed PiNet, a multi-task learning framework improving food recommendation by integrating visual and semantic features.

Optimizing food recognition for edge devices has also been explored. [157] developed a MobileNetV3-based system, incorporating a user-centered XAI framework with Grad-CAM++ for dietary assessments. [166] proposed a big data-driven approach for nutrient estimation, visualizing critical regions with Grad-CAM. [165] applied ResNet34 to predict the mechanical properties of Granny Smith apples, using Grad-CAM saliency mappings to reveal biophysical tissue changes.

[167], [156], and [159] contributed to dietary assessment and food image recognition. [167] introduced the ChinaFood-100 database, evaluating multiple DL architectures and using Grad-CAM to validate nutrient predictions. [156] explored oriental food recognition with VGG16 and InceptionNet, revealing model inconsistencies through LIME and Grad-CAM. [159] developed a dietary assessment system combining ELM with a SHAP-guided feature selection strategy.

Beyond classification, some studies integrated advanced DL architectures for food analysis. [163], [164], and [162] developed non-destructive evaluation and ingredient prediction models. [163] proposed the Swin-Nutrition model, a transformer-based framework validated with Grad-CAM. [164] used EfficientNetV1 for allergy prediction and

food classification, highlighting critical features with Grad-CAM. [162] introduced CACLNet, improving ingredient prediction by addressing class imbalance and background noise through Grad-CAM visualizations.

A multi-modal approach has also been explored to enhance nutrition estimation and food recognition. [168], [160], and [161] combined diverse data types and learning techniques. [161] improved nutrition estimation using ResNet101, integrating multiscale image and depth data features. [160] introduced DPF-Nutrition, a transformer-based approach that generates depth maps for enhanced nutrient estimation. [168] developed MVANet, a multi-view attention-based CNN incorporating ingredient and recipe semantics, validated with Grad-CAM for food recognition in healthcare applications.

6.2 Numerical Explanation

Spectral data was explored in [175]. The authors employed visible NIR point spectroscopy to estimate sugar content in grape varieties at different maturity stages. Regression ML algorithms and a CNN were applied, with XAI techniques such as Variable Importance in Projection and Gini Importance validating the models and identifying key spectral features. On the other hand, **tabular data**, was discussed in [30], [176], [32], and [178] apply ML techniques to various food-related challenges. [30] used XGBoost to estimate added sugar content in foods, with SHAP enhancing model transparency for consumer awareness in regions without mandatory labeling. [176] developed the Flavonoid Astringency Prediction Database, employing ML models like RF to explore the relationship between molecular structures and flavor properties. Similarly, [32] applied ML to differentiate pepper spices during storage, using SHAP to identify key organic compounds. [178] developed an XGBoost-based model for predicting drug-food interactions using molecular fingerprint similarities, with SHAP providing insights into influential features relevant to clinical applications and dietary planning. [177] proposed a graph-based ML approach to predict the outcomes of formulation trials, aiming to reduce laboratory experiments, material waste, and development time in food design. To enhance interpretability, they applied GNNExplainer [180], a global explanation method tailored for graph neural networks.

6.3 Rule-based Explanation

Only two significant studies employed XAI techniques to generate rule-based explanations in the context of Nutritional Values. [31] exploited **pictorial data** to propose a similarity score based on user community preferences, enhancing recommendation quality. The rule-based explainability method assigned each image to an appropriate food diet based on user profiles, supporting personalized dietary recommendations. [179] presented a novel no-code methodology for developing predictive models to classify the antioxidant activity of phenolic compounds, leveraging Decision Tree-based algorithms and Conceptual Density Functional Theory (CDFT) descriptors. The resulting models achieved high accuracy and full explainability through explicit, interpretable if-then rules derived from molecular features.

6.4 Mixed Explanation

Tabular data was explored in [25], introducing the Taste Peptide Docking Machine, a computational framework for predicting umami and bitter tastes in peptides. The framework integrates machine learning algorithms with molecular representation schemes, including docking analysis, molecular descriptors, and molecular fingerprints. SHAP and LIME were applied to enhance interpretability, providing insights into key molecular features influencing taste prediction.

7 Explaining Sensory Characteristics

Sensory characteristics are extremely important for quality control, leading to the widespread use of sensors designed to mimic human senses. Among these, spectral devices—commonly used and established in the industry—offer rich information, suggesting potential applications for XAI techniques. However, it was observed that most studies focus on **pictorial data** and **visual explanations**, with only two works to date addressing spectral data for explainability. In Table 4 we summarize the studies surveyed in the present section.

Table 4: Summary of the works introducing applying XAI for sensory characteristics surveyed in Section 7, according to their data type and explanation type (labeled as "Expl. type").

Works	Data type	Expl. type
[181, 182, 183, 184, 185, 186, 187, 41, 188, 189, 190, 191, 192]	Pictorial	Visual
[193, 194]	Spectral	Visual
[195, 196, 197]	Tabular	Numerical

7.1 Visual Explanation

The studies highlight advancements in fruit integrity assessment using DL models and XAI techniques over **pictorial data**. [41] employed X-ray radiography and DL methods, including autoencoders and CNNs, for deep anomaly detection of internal defects such as browning and cavities, with heatmaps enhancing interpretability. [184] introduced MBNet, a CNN-based model utilizing sensory data from multiple cameras for pear evaluation. [183] applied UNet with synthetic data for internal pear defect segmentation, validated through Grad-CAM heatmaps. [188] used DenseNet201 for fruit quality classification, with Grad-CAM confirming its focus on relevant features. [181] investigated bruise detection in plums using HSI and CNNs, with Grad-CAM visualizations validating model predictions.

Food freshness assessment has also benefited from DL and HSI. [186] developed a VGG16-based model to classify shrimp freshness from smartphone images, using Grad-CAM to confirm inference regions. Similarly, [182] employed a colourimetric sensor and RGB images to monitor salmon freshness, with Grad-CAM revealing that the CNN prioritized sensor data over visual texture, emphasizing odor's role in freshness detection.

Beyond fruit, cereal integrity has been explored using XAI methods. [187] applied Grad-CAM in an EfficientNet-B3-DAN model to detect rice germ integrity, confirming the model's focus on relevant features. [185] addressed crop yield estimation by developing an Inception-ResNet-based regression model for leaf counting, handling occlusions in monocots. Grad-CAM analysis confirmed its focus on leaf tips, validating effectiveness across sorghum and maize datasets. [191] enhanced crop classification by employing a MobileNetV2 model validated with Grad-CAM to assess the visual standard quality of tomatoes, classifying them as *damaged*, *old*, *ripe*, and *unripe*. The theme of product freshness is also explored in [190], [189], [192]. [190] introduced a DL-based model to classify meat freshness into fresh, half-fresh, and spoiled categories, incorporating Grad-CAM++ to support transparent decision-making. [189] presented an InceptionV3 model combined with LIME for efficient and transparent classification of chicken meat freshness, which, when integrated with a robotic arm, enhances automation and food safety in poultry processing. [192] utilized CNN-based models to predict the quality of seabream—categorized as fresh, moderate, or spoiled—based on eye and gill images taken under refrigerated conditions, incorporating LIME and Grad-CAM for model interpretability.

Unlike the previous study, two studies used XAI techniques to analyze **spectral data** to address sensory characteristic problems. [193] developed a CNN model to classify beef freshness using myoglobin data and reflectance spectra, achieving high F1-scores. Grad-CAM highlighted key wavelength regions, confirming myoglobin's importance in freshness classification. The method demonstrated robustness against environmental factors, indicating strong industrial potential. Similarly, [194] used surface-enhanced Raman spectroscopy and a CNN-based model, the Dual-Branch Wide Kernel Network, to classify bacterial signals.

7.2 Numerical Explanation

Three works address Sensory Characteristics with the goal of explaining model outputs through numeric explanations, despite their differing approaches and applications based on **tabular data**. [195] focused on predicting boar taint, an undesirable taste and odor found in the meat of male pigs. Using CatBoost, a tree-based ensemble model, the authors achieved peak performance. SHAP analysis identified key factors correlated with boar taint, including feed type, ventilation system, pharmaceutical treatment, and lairage waiting time.[196] developed DL models to classify sweet, bitter, and umami molecules, employing a DNN with molecular descriptors and a graph NN, achieving similar accuracies. SHAP analysis was applied to interpret DNN predictions, revealing key molecular binding properties. [197] developed an ML-based method using various regression models, including XGBoost and Random Forest, alongside Feature Importance analysis, to predict aroma partitioning in dairy matrices and support food reformulation efforts.

8 Explaining Sustainability and Healthiness

A balanced use of data types and explanation methods is observed in sustainability and healthiness studies, with equal representation of pictorial and tabular data, along with one study utilizing time series data. Table 5 summarizes the studies surveyed in the present section.

8.1 Visual Explanation

The works in this section used Grad-CAM as an XAI technique, confirming its widespread application in explaining solutions to sustainability and healthiness problems using **pictorial data**. [198] used a CNN combined with a feature-based cascade classifier to achieve 83% accuracy in pig face recognition. They employed Grad-CAM to verify that the model focuses on key facial features, offering a cost-effective alternative for animal identification in intensive farming. The paper contributes to the field of animal identification, improving welfare and non-invasive animal management

Table 5: Summary of the works introducing applying XAI for sustainability and healthiness surveyed in Section 8, according to their data type and explanation type (labelled as "Expl. type").

Works	Data type	Expl. type
[198, 199, 200, 201, 202, 203]	Pictorial	Visual
[204, 205, 206, 207, 208, 209, 210, 211]	Tabular	Numerical
[34]	Time series	Numerical
[22]	Tabular	Rule-based
[193]	Tabular	Mixed

practices. [201] utilized a CNN model, AlexNet, with UAV-based RGB imagery to predict forage biomass, achieving a Mean Absolute Error of 12.98%, with Grad-CAM confirming that the model accurately identified relevant regions for biomass prediction. [200] proposed a CNN model to detect rice phenology stages using smartphone images, reaching 91.30% accuracy. Grad-CAM showed that the model effectively recognized developmental stages, demonstrating the potential of using low-cost tools for real-time agricultural monitoring. [199] introduced MSANet, a model combining multiscale attention and CNN layers for fruit recognition. Grad-CAM was used to interpret the model's decisions, ensuring effective feature identification for robust fruit classification across applications. This work advances waste reduction through automated fruit detection, promoting environmental sustainability. Similarly, [203] applied a Vision Transformer (ViT) model for plant seedling classification and used attention heatmaps to provide insights into the model's decision-making process. Lastly, [202] developed a CNN-based system as an automated method for evaluating the precision of agricultural sprayers by detecting spray deposits, eliminating the need for manual tracers or watersensitive papers. The study also employed an XAI pipeline—specifically Grad-CAM and Grad-CAM++—to interpret the CNN's decision-making process, revealing key spatial filtering methods used for classification.

8.2 Numerical Explanations

The studies explored the application of ML and XAI techniques in health, food, and agriculture using **tabular data**. [205] employed an RF model, using SHAP values to assess the impact of phenol-enriched olive oils on cardiometabolic health in hypercholesterolemic individuals. The study found that phenol-enriched oils significantly reduced serum metabolites associated with cardiovascular risk, indicating their potential as a treatment for cardiometabolic diseases. [204] predicted Oral Food Challenge (OFC) outcomes for diagnosing food allergies, with Random Forest and Learning Using Concave and Convex Kernels models achieving high accuracy in identifying egg, peanut, and milk allergies. SHAP analysis highlighted key clinical factors, such as *Immunoglobulin E* levels, as important predictors of OFC outcomes. [206] combined genomic and environmental data to predict wheat yield using advanced DL frameworks.

DeepLift [212] analysis revealed that environmental factors were more influential than genetics, highlighting the importance of integrating both data types for crop variety development. [211] integrated ML and DL models—including SVM, RF, and neural networks—with LIME and SHAP to provide a transparent and efficient solution for crop yield prediction, focusing on automating agricultural processes and promoting sustainability. [209] exploited ML-based techniques integrated with LIME and SHAP to predict cattle behavior using sensor data collected from eighteen cows via accelerometers and pressure sensors, classifying behaviors into *Other behavior, Ruminating*, and *Drinking/Eating*. [207] applied an RF model to predict almond shelling fraction using genotype data, with SHAP analysis offering insights into the genetic markers influencing shelling fraction, thereby supporting informed breeding strategies. [208] proposed the use of a sensing agricultural robot that collects data such as temperature, humidity, and UV index to automatically forecast mulberry plant diseases by monitoring environmental conditions over time, leveraging LightGBM for prediction and SHAP for interpretability. Finally, [210] introduced a real-time irrigation management system for paddy fields, utilizing a hybrid and ensemble feature extraction approach (HyEn-X) combined with a Federated Learning-based framework, enabling decentralized learning for localized decision-making while preserving data privacy; SHAP was employed to enhance model interpretability.

Considering **time series**, [34] proposed several ML models to predict individual pig growth trajectories from group-level weight data, reducing reliance on traditional, costly Radio Frequency Identification tracking. The Random Forest model performed best, with an average Root Mean Square Error of 2.26 kg per pig. SHAP analysis highlighted weight and time differences as key predictors, supporting ML as a cost-effective alternative for growth estimation.

8.3 Rule-based Explanation

Tabular data was explored in [22], where the authors proposed a system utilizing IoT data, encompassing crop types, soil characteristics, and weather conditions—to monitor the agricultural environment and alert farmers about necessary

actions to maintain optimal crop conditions. This method, based on fuzzy logic and integrated with ML algorithms, detects anomalous data resulting from security breaches or hardware malfunctions.

Results indicated that the system effectively increased crop yields through real-time monitoring and decision-making based on IoT insights. The fuzzy logic framework enhanced system interpretability, making it user-friendly for farmers. Tested on maize, the system demonstrated high interpretability, accurate anomaly detection, and reliability in triggering appropriate actions.

8.4 Mixed Explanation

In the field of Sustainability and Healthiness, only one study applies XAI techniques in conjunction with **tabular data**. [213] introduced AgriUXE, a digital platform that integrates XAI with multimodal data to enhance decision-making in smart farming, bridging the gap between AI-based agricultural solutions and farmers' understanding by providing tailored explanations based on IoT sensor data, remote sensing, and predictive models. The authors presented an effective case study in viticulture by integrating various AI-based methods with multiple XAI techniques, including LIME and SHAP.

9 Comparison and Insights

Figure 4 showcases the number of scientific articles by year and data type. Here, we can notice an increasing use of XAI in recent years, reflecting a significant rise in interest and application. The data reveal a significant progression, reflecting an increasing awareness of the importance of transparency and interpretability in AI models within the food industry. Early research and the majority of studies have primarily focused on pictorial data, with growing attention to tabular data. It is important to note that time series and spectral data, which are widely used in physicochemical analysis, have not been extensively explored with XAI techniques.

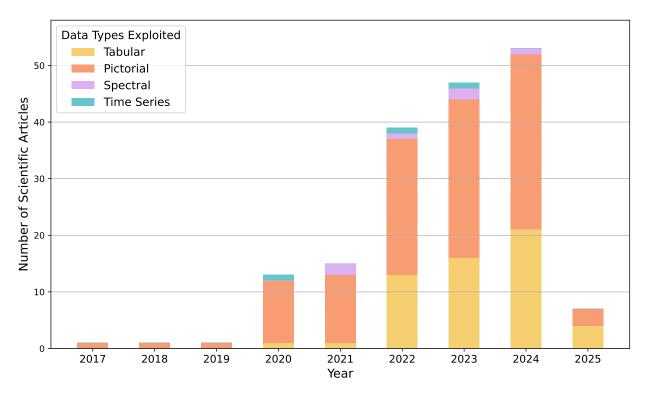


Figure 4: Distribution of papers surveyed in the present work per publication year and data type. Most of the articles were published from 2020 onwards, illustrating how the application of XAI to food quality topics is a rather new and evolving discipline.

In the field of food quality, significant opportunities for growth and development have recently emerged through AI as a powerful innovation tool, as highlighted by [214]. This work provides an overview of the various AI techniques available and applied to food quality, describing several notable studies that propose solutions to the challenges discussed in this

review. Numerous studies in the literature focus on identifying and analyzing key applications of AI in food quality [4], as well as related areas like food processing [215], or trying to improve the entire food supply chain [216, 6]. Others explore specific techniques, such as computer vision [1], which is popular for handling pictorial data types. Through this analysis, we can observe a steady increase in the use of AI in food engineering, with a growing number of innovations being tested and introduced. This trend reflects the rising popularity of AI and the continuous improvements in the versatility and accuracy of the models. However, as the Figure 4 shows, adopting XAI techniques has not grown at the same pace. Only a small fraction of studies that employ AI also integrate XAI methods. This can be attributed to researchers' focus on developing highly efficient and accurate models to solve the proposed problems. Current food research aims to identify new applications and refine existing models to enhance accuracy. The need for model interpretability becomes less urgent once satisfactory performance levels are achieved.

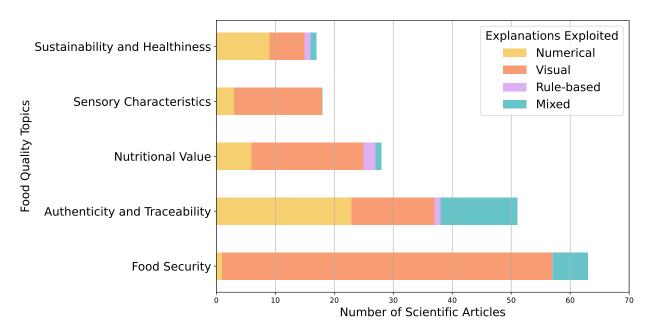


Figure 5: Distribution of papers surveyed in the present work per topic and explanation type.

The examination of articles, as shown in Figure 5, reveals that Food Security is the most prominent topic of XAI application. This theme is central to the majority of studies reviewed, closely followed by Authenticity and Traceability and Nutritional Value, both of which are also important in this research domain. In contrast, topics such as Sensory Characteristics and Sustainability and Healthiness are less frequently explored, indicating a lower level of interest from the scientific community in applying XAI techniques to these areas. Again, we observed a gap in the interpretation of spectral and time series data using XAI methods.

The papers expose that pictorial data are the most frequently used data type, followed closely by tabular data, which is also widely utilized, as shown in Figure 6. In contrast, spectral and time series data are utilized much less frequently. The prevalence of pictorial data can be attributed to several factors, which can be detected by observing the second half of the plot. XAI techniques that provide visual explanations, such as CAM-based methods, are widely employed in the literature, as noted by [217]. These techniques are highly popular because they provide readily interpretable visual explanations, often as heatmaps, making them ideal for users with limited experience in the analyzed data who still need an intuitive, immediate understanding of the decision-making processes of the image analysis model. This utility justifies why a significant portion of the surveyed papers rely on them, consequently requiring pictorial data. In contrast, techniques that offer numerical explanations, though popular, are not as easily interpretable and are therefore primarily used for analyzing tabular data. Rule-based explanation techniques, on the other hand, are less common and thus less frequently exploited.

Figure 7a highlights a clear preference for local methods over global ones. This preference is driven by the popularity of techniques like LIME, SHAP, and Grad-CAM in the reviewed works, all of which are local methods. These methods are simple to apply, offer easily interpretable explanations, and are particularly useful for understanding the model's decision-making in individual cases. In contrast, global methods, which are more suited for gaining an overall view of the model's decision-making process, are less frequently used due to their complexity, especially when applied to highly intricate models.

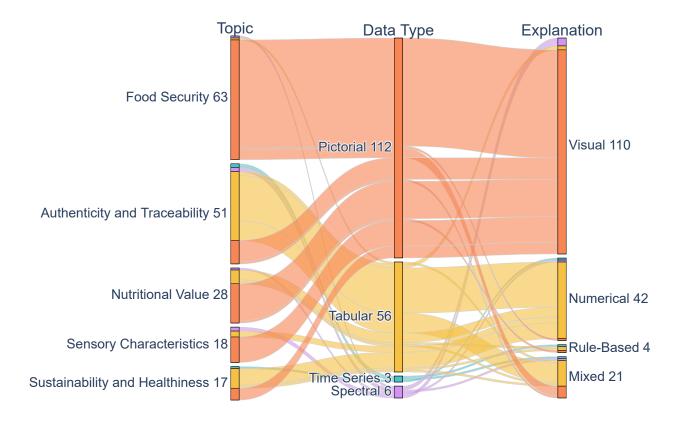


Figure 6: Alluvial plot showing the distribution of works surveyed per topic, data type, and explanation type, as introduced in Section 2. The numbers next to the labels indicate the number of works in the specific category. While the distribution across topics is rather uniform, most of the works we survey concentrate on pictorial data and visual explanations, while a smaller portion of research deals with tabular data and numerical explanations.

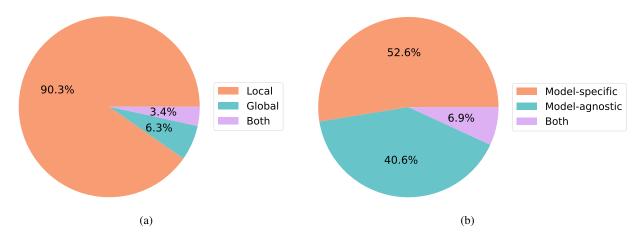


Figure 7: Pie chart illustrating the distribution of papers in this survey that utilize global XAI techniques versus local XAI techniques (a), and another pie chart depicting the percentages of papers that apply model-agnostic XAI techniques compared to model-specific XAI techniques (b). In both charts, the *Both* sector indicates that there are works employing multiple techniques of different types.

The prominence of model-specific techniques, as shown in the Figure 7b, is largely due to the widespread use of CAM-based methods. The analysis of the papers suggests that CNNs are the most commonly used approach for pictorial

data, while CAM-based techniques are the most straightforward choice for explaining these models. In contrast, LIME and SHAP, the other two most commonly used methods, are model-agnostic. In this case, there is no clear preference between the two types of XAI; instead, the focus tends to be on certain specific techniques.

Lastly, it is worth noting that few papers employ more than one XAI technique, which limits the understanding of the model's decision-making process to a partial view. This is especially true when using local techniques, which provide explanations for individual samples without offering insight into the model's broader decision-making patterns.

10 Open Challenges and Future Directions

Through a comparative analysis of various studies and an evaluation of their statistical insights, we have identified several opportunities for further research and future XAI applications in the food quality field. Encouraging their application to existing studies is essential for validating findings and ensuring transparency. Notably, the expanding range of XAI methods presents promising opportunities for analyzing underexplored data types. Spectral data, commonly used in physicochemical analysis, has yet to be adequately addressed by current XAI techniques. Closing this gap will require the development of tailored approaches to interpret this complex data type. Additionally, there are relatively few XAI methods specifically designed to explain AI models used in time series analysis, as confirmed by [218]. Researchers should stay attentive to new developments, as applying and experimenting with emerging techniques helps to refine and promote their use.

According to [103] and to the works summarized by [5], the explanations provided by many XAI methods are often difficult to interpret and require the expertise of a field specialist, turning the explanations themself into additional steps to be deciphered. To address this, recent advancements in XAI research propose new solutions, such as the development of frameworks, metrics to evaluate model outputs [219, 220], and the use of *generative AI* to simplify and clarify the explanations provided by existing methods. It is crucial to utilize multiple methods from those available to gain a comprehensive understanding of a model's decision-making process. Specifically, by adopting a *glocal* approach [5], which combines both local and global explanations of the same model, more complete and user-friendly explanations can be achieved. By studying the work of [218], we can observe that, to our knowledge, several types of XAI techniques have not been utilized in the analyzed works, yet they could prove extremely useful in various contexts. For instance, rule-based techniques, which we appreciated in just some studies [31], offer the potential to uncover causal relationships between the physicochemical properties of food products, adding depth to the interpretation of these behaviours and aiding in the development of more interpretable models. *Concept-based learning* algorithms represent a popular category of methods that can be used to explain model predictions in terms of adjectives, concepts, or abstractions easily understood by humans [221].

Another growing approach in food quality assessments is data fusion, as it integrates multiple types of data, such as chemical, physical, and sensory information, to make more comprehensive decisions about food products. This fusion of diverse data types enables a richer analysis but makes understanding the outcomes more challenging. To address this complexity, *hierarchical-based* explainability approaches could be proposed to break down the contribution of each data type to the final decision. Although not yet well-defined, this type of XAI could offer a viable solution for explaining models that integrate multiple data types. By introducing a hierarchy within explanations, it becomes possible to discern the contribution of each data type to the overall result, clarifying how the combined dataset influences the model's decisions.

Counterfactual explanations, extensively studied in XAI research [5], can significantly support *in silico* food simulation research. These techniques help to understand how variations in ingredients, environmental conditions, and processes impact food quality, taste, or nutritional profile. Counterfactual explanations also allow researchers to examine how specific ingredient changes might influence shelf life. By simulating alternative pathways without requiring costly or time-intensive experiments, counterfactual methods can guide decision-making, optimize formulations, and enhance the accuracy of outcome predictions.

11 Conclusion

EXplainable Artificial Intelligence (XAI) techniques have emerged as important tools for enhancing the transparency, trustworthiness, and auditability of AI models, supporting the production of reliable and understandable outcomes. These requirements are essential in food engineering, as food is a fundamental aspect of human life and its quality and safety need to be studied with careful attention. In this survey, we aimed to bridge the gap between these two disciplines by emphasizing the importance of XAI techniques and offering practical insights into both domains. Our comprehensive review examined a wide array of studies from the literature, which we categorized according to the types of data utilized—tabular, pictorial, spectral, and time series—and the forms of explainability provided, including numerical,

rule-based, visual, and mixed explanations. Additionally, we proposed a food quality taxonomy to contextualize the research, focusing on key areas such as food safety, nutritional value, sensory attributes, authenticity and traceability, and sustainability and healthiness. Finally, we conducted a comparison of the studies to uncover valuable insights, identifying main trends, strengths, and divergences in the current research landscape. This analysis allowed us to pinpoint critical areas where XAI can drive advancements in food quality.

Acknowledgments

This work was supported by ASAC s.r.l., which funded the research fellowship of Leonardo Arrighi. The authors gratefully acknowledge this support. This study was also partially funded by the Coordination for the Improvement of Higher Education Personnel – Brazil (CAPES) – Finance Code 001; the São Paulo Research Foundation (FAPESP), under project numbers 2019/27354-3, 2019/03812-2, and 2023/07385-7; and the National Council for Scientific and Technological Development – Brazil (CNPq), under project numbers 140914/2021-8 and 307094/2021-9.

12 Declaration of generative AI and AI-assisted technologies in the writing process

During the preparation of this work, the authors used ChatGPT-40 in order to improve readability. After using this tool/service, the authors reviewed and edited the content as needed and take full responsibility for the content of the published article.

References

- [1] Vijay Kakani, Van Huan Nguyen, Basivi Praveen Kumar, Hakil Kim, and Visweswara Rao Pasupuleti. A critical review on computer vision and artificial intelligence in food industry. *Journal of Agriculture and Food Research*, 2:100033, 2020. ISSN 2666-1543. doi:10.1016/j.jafr.2020.100033.
- [2] Lefteris Benos, Aristotelis C. Tagarakis, Georgios Dolias, Remigio Berruto, Dimitrios Kateris, and Dionysis Bochtis. Machine learning in agriculture: A comprehensive updated review. *Sensors*, 21(11):3758, 2021. ISSN 1424-8220. doi:10.3390/s21113758.
- [3] Diana M. Thomas, Samantha Kleinberg, Andrew W. Brown, Mason Crow, Nathaniel D. Bastian, Nicholas Reisweber, Robert Lasater, Thomas Kendall, Patrick Shafto, Raymond Blaine, Sarah Smith, Daniel Ruiz, Christopher Morrell, and Nicholas Clark. Machine learning modeling practices to support the principles of AI and ethics in nutrition research. *Nutrition & Diabetes*, 12(1):1–10, 2022. ISSN 2044-4052. doi:10.1038/s41387-022-00226-y.
- [4] Suhaili Othman, Nidhi Rajesh Mavani, M. A. Hussain, Norliza Abd Rahman, and Jarinah Mohd Ali. Artificial intelligence-based techniques for adulteration and defect detections in food and agricultural industry: A review. *Journal of Agriculture and Food Research*, 12:100590, 2023. ISSN 2666-1543. doi:10.1016/j.jafr.2023.100590.
- [5] Luca Longo, Mario Brcic, Federico Cabitza, Jaesik Choi, Roberto Confalonieri, Javier Del Ser, Riccardo Guidotti, Yoichi Hayashi, Francisco Herrera, Andreas Holzinger, Richard Jiang, Hassan Khosravi, Freddy Lecue, Gianclaudio Malgieri, Andrés Páez, Wojciech Samek, Johannes Schneider, Timo Speith, and Simone Stumpf. Explainable artificial intelligence (XAI) 2.0: A manifesto of open challenges and interdisciplinary research directions. *Information Fusion*, 106:102301, 2024. ISSN 1566-2535. doi:10.1016/j.inffus.2024.102301.
- [6] Louise Manning, Steve Brewer, Peter J. Craigon, Jeremy Frey, Anabel Gutierrez, Naomi Jacobs, Samantha Kanza, Samuel Munday, Justin Sacks, and Simon Pearson. Artificial intelligence and ethics within the food sector: Developing a common language for technology adoption across the supply chain. *Trends in Food Science & Technology*, 125:33–42, 2022. ISSN 0924-2244. doi:10.1016/j.tifs.2022.04.025.
- [7] Marco Tulio Ribeiro, Sameer Singh, and Carlos Guestrin. "why should i trust you?" explaining the predictions of any classifier. In *Proceedings of the 22nd ACM SIGKDD international conference on knowledge discovery and data mining*, pages 1135–1144, 2016.
- [8] Scott M. Lundberg and Su-In Lee. A unified approach to interpreting model predictions. In Proceedings of the 31st International Conference on Neural Information Processing Systems, NIPS'17, page 4768–4777, Red Hook, NY, USA, 2017. Curran Associates Inc. ISBN 9781510860964.
- [9] Bolei Zhou, Aditya Khosla, Agata Lapedriza, Aude Oliva, and Antonio Torralba. Learning deep features for discriminative localization. In *Proceedings of the IEEE Conference on Computer Vision and Pattern Recognition* (CVPR), pages 2921–2929, 2016.

- [10] Qingyuan Zhao and Trevor Hastie. Causal interpretations of black-box models. *Journal of Business & Economic Statistics*, 39(1):272–281, 2021. ISSN 0735-0015. doi:10.1080/07350015.2019.1624293.
- [11] Sebastian Bach, Alexander Binder, Grégoire Montavon, Frederick Klauschen, Klaus-Robert Müller, and Wojciech Samek. On pixel-wise explanations for non-linear classifier decisions by layer-wise relevance propagation. *PLOS* ONE, 10(7):e0130140, 2015. ISSN 1932-6203. doi:10.1371/journal.pone.0130140.
- [12] Claudio Peri. The universe of food quality. Food Quality and Preference, 17(1):3–8, 2006. ISSN 0950-3293. doi:10.1016/j.foodqual.2005.03.002.
- [13] Sarina A. Halim-Lim, Nurul H. Ahmad, and Noor Z. N. Hasnan. Quality and safety in the food industry. Wiley StatsRef: Statistics Reference Online, pages 1–7, 2022. doi:10.1002/9781118445112.stat08389.
- [14] Chris J. Seal and Kirsten Brandt. 3 nutritional quality of foods. Handbook of Organic Food Safety and Quality, pages 25–40, 2007. doi:10.1533/9781845693411.1.25.
- [15] Linda J. Malcolmson and Jill K. Winkler-Moser. Flavor and sensory aspects. Bailey's Industrial Oil and Fat Products, pages 1–17, 2020. doi:10.1002/047167849X.bio032.pub2.
- [16] Syed Abdul Wadood, Guo Boli, Zhang Xiaowen, Imtiaz Hussain, and Wei Yimin. Recent development in the application of analytical techniques for the traceability and authenticity of food of plant origin. *Microchemical Journal*, 152:104295, 2020. ISSN 0026-265X. doi:10.1016/j.microc.2019.104295.
- [17] Giuliana Vinci, Raffaella Preti, Alessandra Tieri, and Simone Vieri. Authenticity and quality of animal origin food investigated by stable-isotope ratio analysis. *Journal of the Science of Food and Agriculture*, 93(3):439–448, 2013. ISSN 1097-0010. doi:10.1002/jsfa.5970.
- [18] Marcus Vinicius da Silva Ferreira, Sylvio Barbon Junior, Victor G. Turrisi da Costa, Douglas Fernandes Barbin, and José Lucena Barbosa Jr. Deep computer vision system and explainable artificial intelligence applied for classification of dragon fruit (*Hylocereus spp.*). Scientia Horticulturae, 338:113605, 2024. ISSN 0304-4238. doi:10.1016/j.scienta.2024.113605.
- [19] Ingrid Alves de Moraes, Sylvio Barbon Junior, and Douglas Fernandes Barbin. Interpretation and explanation of computer vision classification of carambola (*Averrhoa carambola L.*) according to maturity stage. *Food Research International*, 192:114836, 2024. ISSN 0963-9969. doi:10.1016/j.foodres.2024.114836.
- [20] Vittorio Natale Borroni, Silvia Fargion, Alessandra Mazzocchi, Marco Giachetti, Achille Lanzarini, Margherita Dall'Asta, Francesca Scazzina, and Carlo Agostoni. Food quality, effects on health and sustainability today: a model case report. *International Journal of Food Sciences and Nutrition*, 68(1):117–120, 2017. doi:10.1080/09637486.2016.1221385.
- [21] Suellen Secchi Martinelli and Suzi Barletto Cavalli. Healthy and sustainable diet: a narrative review of the challenges and perspectives. *Ciencia & Saude Coletiva*, 24(11):4251–4262, 2019. ISSN 1678-4561. doi:10.1590/1413-812320182411.30572017.
- [22] Fariza Sabrina, Shaleeza Sohail, Farnaz Farid, Sayka Jahan, Farhad Ahamed, and Steven Gordon. An interpretable artificial intelligence based smart agriculture system. *Computers, Materials & Continua*, pages 3777–3797, 2022. ISSN 1546-2218. doi:10.32604/cmc.2022.026363.
- [23] Nikolaos L. Tsakiridis, Themistoklis Diamantopoulos, Andreas L. Symeonidis, John B. Theocharis, Athanasios Iossifides, Periklis Chatzimisios, George Pratos, and Dimitris Kouvas. Versatile internet of things for agriculture: An eXplainable AI approach. Artificial Intelligence Applications and Innovations, pages 180–191, 2020. doi:10.1007/978-3-030-49186-4_16.
- [24] Gehad Ismail Sayed and Aboul Ella Hassanien. Explainable ai and slime mould algorithm for classification of pistachio species. *Artificial Intelligence: A Real Opportunity in the Food Industry*, pages 29–43, 2023. doi:10.1007/978-3-031-13702-0_3.
- [25] Zhiyong Cui, Ninglong Zhang, Tianxing Zhou, Xueke Zhou, Hengli Meng, Yanyang Yu, Zhiwei Zhang, Yin Zhang, Wenli Wang, and Yuan Liu. Conserved sites and recognition mechanisms of t1r1 and t2r14 receptors revealed by ensemble docking and molecular descriptors and fingerprints combined with machine learning. *Journal of Agricultural and Food Chemistry*, 71(14):5630–5645, 2023. ISSN 0021-8561. doi:10.1021/acs.jafc.3c00591.
- [26] Debjani Sihi, Biswanath Dari, Abraham Peedikayil Kuruvila, Gaurav Jha, and Kanad Basu. Explainable machine learning approach quantified the long-term (1981–2015) impact of climate and soil properties on yields of major agricultural crops across conus. *Frontiers in Sustainable Food Systems*, 6, 2022. ISSN 2571-581X. doi:10.3389/fsufs.2022.847892.
- [27] Cláudia M. Viana, Maurício Santos, Dulce Freire, Patrícia Abrantes, and Jorge Rocha. Evaluation of the factors explaining the use of agricultural land: A machine learning and model-agnostic approach. *Ecological Indicators*, 131:108200, 2021. ISSN 1470-160X. doi:10.1016/j.ecolind.2021.108200.

- [28] Florian Huber, Artem Yushchenko, Benedikt Stratmann, and Volker Steinhage. Extreme gradient boosting for yield estimation compared with deep learning approaches. *Computers and Electronics in Agriculture*, 202: 107346, 2022. ISSN 0168-1699. doi:10.1016/j.compag.2022.107346.
- [29] Diana Ramírez-Mejía, Christian Levers, and Jean-François Mas. Spatial patterns and determinants of avocado frontier dynamics in mexico. *Regional Environmental Change*, 22(1):28, 2022. ISSN 1436-378X. doi:10.1007/s10113-022-01883-6.
- [30] Reka Daniel-Weiner, Michelle I. Cardel, Michael Skarlinski, Angela Goscilo, Carl Anderson, and Gary D. Foster. Enabling informed decision making in the absence of detailed nutrition labels: A model to estimate the added sugar content of foods. *Nutrients*, 15:803, 2023. ISSN 2072-6643. doi:10.3390/nu15040803.
- [31] Mehrdad Rostami, Usman Muhammad, Saman Forouzandeh, Kamal Berahmand, Vahid Farrahi, and Mourad Oussalah. An effective explainable food recommendation using deep image clustering and community detection. *Intelligent Systems with Applications*, 16:200157, 2022. ISSN 2667-3053. doi:10.1016/j.iswa.2022.200157.
- [32] Yusuf Durmuş and Ahmet Ferit Atasoy. Application of multivariate machine learning methods to investigate organic compound content of different pepper spices. *Food Bioscience*, 51:102216, 2023. ISSN 2212-4292. doi:10.1016/j.fbio.2022.102216.
- [33] Yanan Zhou, Wei Wu, Huan Wang, Xin Zhang, Chao Yang, and Hongbin Liu. Identification of soil texture classes under vegetation cover based on sentinel-2 data with SVM and SHAP techniques. *IEEE Journal of Selected Topics in Applied Earth Observations and Remote Sensing*, 15:3758–3770, 2022. ISSN 2151-1535. doi:10.1109/JSTARS.2022.3164140.
- [34] Christian Taylor, Jonathan Guy, and Jaume Bacardit. Estimating individual-level pig growth trajectories from group-level weight time series using machine learning. *Computers and Electronics in Agriculture*, 208:107790, 2023. ISSN 0168-1699. doi:10.1016/j.compag.2023.107790.
- [35] Rashmi Mishra, Ankit Kavita, Rajpal, Varnika Bhatia, Sheetal Rajpal, Manoj Agarwal, and Naveen Kumar. I-ldd: an interpretable leaf disease detector. *Soft Computing*, 2023. ISSN 1433-7479. doi:10.1007/s00500-023-08512-2.
- [36] Elias Ennadifi, Sohaib Laraba, Damien Vincke, Benoît Mercatoris, and Bernard Gosselin. Wheat diseases classification and localization using convolutional neural networks and GradCAM visualization. 2020 International Conference on Intelligent Systems and Computer Vision (ISCV), pages 1–5, 2020. doi:10.1109/ISCV49265.2020.9204258.
- [37] Junde Chen, Defu Zhang, Md Suzauddola, and Adnan Zeb. Identifying crop diseases using attention embedded MobileNet-v2 model. *Applied Soft Computing*, 113:107901, 2021. ISSN 1568-4946. doi:10.1016/j.asoc.2021.107901.
- [38] Xuyang Ban, Pan Liu, Lei Xu, and Jinling Zhao. A lightweight model based on yolov8n in wheat spike detection. In 2023 11th International Conference on Agro-Geoinformatics (Agro-Geoinformatics), pages 1–6, 2023. doi:10.1109/Agro-Geoinformatics59224.2023.10233526.
- [39] Yingjie Wang, Jaganmohan Chandrasekaran, Flora Haberkorn, Yan Dong, Munisamy Gopinath, and Feras A. Batarseh. Deepfarm: Ai-driven management of farm production using explainable causality. In 2022 IEEE 29th Annual Software Technology Conference (STC), pages 27–36, 2022. doi:10.1109/STC55697.2022.00013.
- [40] Ritesh Maurya, Nageshwar Nath Pandey, Vibhav Prakash Singh, and T Gopalakrishnan. Plant disease classification using interpretable vision transformer network. 2023 International Conference on Recent Advances in Electrical, Electronics & Digital Healthcare Technologies (REEDCON), pages 688–692, 2023. doi:10.1109/REEDCON57544.2023.10151342.
- [41] Tim van de Looverbosch, Jiaqi He, Astrid Tempelaere, Klaas Kelchtermans, Pieter Verboven, Tinne Tuytelaars, Jan Sijbers, and Bart Nicolai. Inline nondestructive internal disorder detection in pear fruit using explainable deep anomaly detection on x-ray images. *Computers and Electronics in Agriculture*, 197:106962, 2022. ISSN 0168-1699. doi:10.1016/j.compag.2022.106962.
- [42] David Broniatowski. Psychological foundations of explainability and interpretability in artificial intelligence, 2021.
- [43] Gareth James, Daniela Witten, Trevor Hastie, and Robert Tibshirani. *An Introduction to Statistical Learning: with Applications in R*. Springer Texts in Statistics. Springer US, 2021. ISBN 978-1-07-161417-4 978-1-07-161418-1. doi:10.1007/978-1-0716-1418-1.
- [44] Alexey Dosovitskiy, Lucas Beyer, Alexander Kolesnikov, Dirk Weissenborn, Xiaohua Zhai, Thomas Unterthiner, Mostafa Dehghani, Matthias Minderer, Georg Heigold, Sylvain Gelly, et al. An image is worth 16x16 words: Transformers for image recognition at scale. *CoRR*, abs/2010.11929, 2020.

- [45] Rui Shi, Tianxing Li, Liguo Zhang, and Yasushi Yamaguchi. Visualization comparison of vision transformers and convolutional neural networks. *IEEE Transactions on Multimedia*, 26:2327–2339, 2024. doi:10.1109/TMM.2023.3294805.
- [46] Weibin Wu, Yuxin Su, Xixian Chen, Shenglin Zhao, Irwin King, Michael R. Lyu, and Yu-Wing Tai. Towards global explanations of convolutional neural networks with concept attribution. In 2020 IEEE/CVF Conference on Computer Vision and Pattern Recognition (CVPR), pages 8649–8658, 2020. doi:10.1109/CVPR42600.2020.00868.
- [47] Mattia Setzu, Riccardo Guidotti, Anna Monreale, Franco Turini, Dino Pedreschi, and Fosca Giannotti. GLocalX - from local to global explanations of black box AI models. *Artificial Intelligence*, 294:103457, 2021. ISSN 0004-3702. doi:10.1016/j.artint.2021.103457.
- [48] Ramprasaath R. Selvaraju, Michael Cogswell, Abhishek Das, Ramakrishna Vedantam, Devi Parikh, and Dhruv Batra. Grad-CAM: Visual explanations from deep networks via gradient-based localization. In 2017 IEEE International Conference on Computer Vision (ICCV), pages 618–626, 2017. doi:10.1109/ICCV.2017.74. ISSN: 2380-7504.
- [49] Hila Chefer, Shir Gur, and Lior Wolf. Transformer interpretability beyond attention visualization. 2021 *IEEE/CVF Conference on Computer Vision and Pattern Recognition (CVPR)*, pages 782–791, 2021. doi:10.1109/CVPR46437.2021.00084.
- [50] Hagar Kafri, Marco Olivieri, Fabio Antonacci, Mordehay Moradi, Augusto Sarti, and Sharon Gannot. Grad-caminspired interpretation of nearfield acoustic holography using physics-informed explainable neural network. In *ICASSP 2023 - 2023 IEEE International Conference on Acoustics, Speech and Signal Processing (ICASSP)*, pages 1–5, 2023. doi:10.1109/ICASSP49357.2023.10097272.
- [51] Kaihua Wei, Bojian Chen, Jingcheng Zhang, Shanhui Fan, Kaihua Wu, Guangyu Liu, and Dongmei Chen. Explainable deep learning study for leaf disease classification. *Agronomy*, 12(5):1035, 2022. ISSN 2073-4395. doi:10.3390/agronomy12051035.
- [52] Zhiwen Mi, Xudong Zhang, Jinya Su, Dejun Han, and Baofeng Su. Wheat stripe rust grading by deep learning with attention mechanism and images from mobile devices. *Frontiers in Plant Science*, 11, 2020. ISSN 1664-462X. doi:10.3389/fpls.2020.558126.
- [53] Chunguang Bi, Suzhen Xu, Nan Hu, Shuo Zhang, Zhenyi Zhu, and Helong Yu. Identification method of corn leaf disease based on improved mobilenetv3 model. *Agronomy*, 13(2):300, 2023. ISSN 2073-4395. doi:10.3390/agronomy13020300.
- [54] Yiwei Zhong, Baojin Huang, and Chaowei Tang. Classification of cassava leaf disease based on a nonbalanced dataset using transformer-embedded resnet. *Agriculture*, 12(9):1360, 2022. ISSN 2077-0472. doi:10.3390/agriculture12091360.
- [55] Junde Chen, Defu Zhang, and Y. A. Nanehkaran. Identifying plant diseases using deep transfer learning and enhanced lightweight network. *Multimedia Tools and Applications*, 79(41):31497–31515, 2020. ISSN 1573-7721. doi:10.1007/s11042-020-09669-w.
- [56] Chunfeng Gao, Wei Guo, Chenghai Yang, Zheng Gong, Jibo Yue, Yuanyuan Fu, and Haikuan Feng. A fast and lightweight detection model for wheat fusarium head blight spikes in natural environments. *Computers and Electronics in Agriculture*, 216:108484, 2024. ISSN 0168-1699. doi:10.1016/j.compag.2023.108484.
- [57] Yuan Yang, Ge Jiao, Jiahao Liu, Weichen Zhao, and Jinhua Zheng. A lightweight rice disease identification network based on attention mechanism and dynamic convolution. *Ecological Informatics*, 78:102320, 2023. ISSN 1574-9541. doi:10.1016/j.ecoinf.2023.102320.
- [58] Fereshteh Shahoveisi, Hamed Taheri Gorji, Seyedmojtaba Shahabi, Seyedali Hosseinirad, Samuel Markell, and Fartash Vasefi. Application of image processing and transfer learning for the detection of rust disease. *Scientific Reports*, 13(1):5133, 2023. ISSN 2045-2322. doi:10.1038/s41598-023-31942-9.
- [59] V. Krishna Pratap and N. Suresh Kumar. High-precision multiclass classification of chili leaf disease through customized efficientnetb4 from chili leaf images. *Smart Agricultural Technology*, 5:100295, 2023. ISSN 2772-3755. doi:10.1016/j.atech.2023.100295.
- [60] Md Mustak Un Nobi, Md Rifat, M. F. Mridha, Sultan Alfarhood, Mejdl Safran, and Dunren Che. Gld-det: Guava leaf disease detection in real-time using lightweight deep learning approach based on mobilenet. *Agronomy*, 13 (9):2240, 2023. ISSN 2073-4395. doi:10.3390/agronomy13092240.
- [61] Junde Chen, Adnan Zeb, Y. A. Nanehkaran, and Defu Zhang. Stacking ensemble model of deep learning for plant disease recognition. *Journal of Ambient Intelligence and Humanized Computing*, 14(9):12359–12372, 2023. ISSN 1868-5145. doi:10.1007/s12652-022-04334-6.

- [62] Ritesh Maurya, Arti Srivastava, Ashutosh Srivastava, Vinay Kumar Pathak, and Malay Kishore Dutta. Computer aided detection of mercury heavy metal intoxicated fish: an application of machine vision and artificial intelligence technique. *Multimedia Tools and Applications*, 82(13):20517–20536, 2023. ISSN 1573-7721. doi:10.1007/s11042-023-14358-5.
- [63] Mamta Gehlot and Geeta Chhabra Gandhi. "EffiNet-Ts": A deep interpretable architecture using EfficientNet for plant disease detection and visualization. *Journal of Plant Diseases and Protection*, 130:413–430, 2023. ISSN 1861-3837. doi:10.1007/s41348-023-00707-x.
- [64] Md. Ashraful Haque, Sudeep Marwaha, Chandan Kumar Deb, Sapna Nigam, and Alka Arora. Recognition of diseases of maize crop using deep learning models. *Neural Computing and Applications*, 35(10):7407–7421, 2023. ISSN 1433-3058. doi:10.1007/s00521-022-08003-9.
- [65] Chaoxin Wang, Doina Caragea, Nisarga Kodadinne Narayana, Nathan T. Hein, Raju Bheemanahalli, Impa M. Somayanda, and S. V. Krishna Jagadish. Deep learning based high-throughput phenotyping of chalkiness in rice exposed to high night temperature. *Plant Methods*, 18(1):9, 2022. ISSN 1746-4811. doi:10.1186/s13007-022-00839-5.
- [66] Riyao Chen, Haixia Qi, Yu Liang, and Mingchao Yang. Identification of plant leaf diseases by deep learning based on channel attention and channel pruning. *Frontiers in Plant Science*, 13, 2022. ISSN 1664-462X. doi:10.3389/fpls.2022.1023515.
- [67] Lu Lu, Wei Liu, Wenbo Yang, Manyu Zhao, and Tinghao Jiang. Lightweight corn seed disease identification method based on improved shufflenetv2. *Agriculture*, 12(11):1929, 2022. ISSN 2077-0472. doi:10.3390/agriculture12111929.
- [68] Muhammad Shoaib, Tariq Hussain, Babar Shah, Ihsan Ullah, Sayyed Mudassar Shah, Farman Ali, and Sang Hyun Park. Deep learning-based segmentation and classification of leaf images for detection of tomato plant disease. *Frontiers in Plant Science*, 13, 2022. ISSN 1664-462X. doi:10.3389/fpls.2022.1031748.
- [69] Xiang Zhang, Huiyi Gao, and Li Wan. Classification of fine-grained crop disease by dilated convolution and improved channel attention module. *Agriculture*, 12(10):1727, 2022. ISSN 2077-0472. doi:10.3390/agriculture12101727.
- [70] Nidhi Kundu, Geeta Rani, Vijaypal Singh Dhaka, Kalpit Gupta, Siddaiah Chandra Nayaka, Eugenio Vocaturo, and Ester Zumpano. Disease detection, severity prediction, and crop loss estimation in maizecrop using deep learning. *Artificial Intelligence in Agriculture*, 6:276–291, 2022. ISSN 2589-7217. doi:10.1016/j.aiia.2022.11.002.
- [71] Sabbir Ahmed, Md. Bakhtiar Hasan, Tasnim Ahmed, Md. Redwan Karim Sony, and Md. Hasanul Kabir. Less is more: Lighter and faster deep neural architecture for tomato leaf disease classification. *IEEE Access*, 10: 68868–68884, 2022. ISSN 2169-3536. doi:10.1109/ACCESS.2022.3187203.
- [72] Ryota Nomura and Kazuo Oki. Development of health monitoring method for pecan nut trees using side video data and computer vision. *Optical Review*, 28(6):730–737, 2021. ISSN 1349-9432. doi:10.1007/s10043-021-00694-0.
- [73] Liangzhe Chen, Xiaohui Cui, and Wei Li. Meta-learning for few-shot plant disease detection. *Foods*, 10(10): 2441, 2021. ISSN 2304-8158. doi:10.3390/foods10102441.
- [74] Muhammad E. H. Chowdhury, Tawsifur Rahman, Amith Khandakar, Mohamed Arselene Ayari, Aftab Ullah Khan, Muhammad Salman Khan, Nasser Al-Emadi, Mamun Bin Ibne Reaz, Mohammad Tariqul Islam, and Sawal Hamid Md Ali. Automatic and reliable leaf disease detection using deep learning techniques. *AgriEngineering*, 3(2):294–312, 2021. ISSN 2624-7402. doi:10.3390/agriengineering3020020.
- [75] RajinderKumar M. Math and Nagaraj V. Dharwadkar. Early detection and identification of grape diseases using convolutional neural networks. *Journal of Plant Diseases and Protection*, 129(3):521–532, 2022. ISSN 1861-3837. doi:10.1007/s41348-022-00589-5.
- [76] Enes Ayan. Genetic algorithm-based hyperparameter optimization for convolutional neural networks in the classification of crop pests. *Arabian Journal for Science and Engineering*, 49(3):3079–3093, 2024. ISSN 2191-4281. doi:10.1007/s13369-023-07916-4.
- [77] Solemane Coulibaly, Bernard Kamsu-Foguem, Dantouma Kamissoko, and Daouda Traore. Explainable deep convolutional neural networks for insect pest recognition. *Journal of Cleaner Production*, 371:133638, 2022. ISSN 0959-6526. doi:10.1016/j.jclepro.2022.133638.
- [78] Luca Butera, Alberto Ferrante, Mauro Jermini, Mauro Prevostini, and Cesare Alippi. Precise agriculture: Effective deep learning strategies to detect pest insects. *IEEE/CAA Journal of Automatica Sinica*, 9(2):246–258, 2022. ISSN 2329-9266, 2329-9274. doi:10.1109/JAS.2021.1004317.

- [79] Shi-Yao Zhou and Chung-Yen Su. Efficient convolutional neural network for pest recognition exquisitenet. In 2020 IEEE Eurasia Conference on IOT, Communication and Engineering (ECICE), pages 216–219, 2020. doi:10.1109/ECICE50847.2020.9301938.
- [80] N. Jai Vardhan, Daggupati Chandana, R Dheepak Raaj, Sudireddy Shanmukhi, and Anisha Radhakrishnan. A comparative study of hyperparameter tuning in deep learning models using bayesian optimization and XAI. In 2024 15th International Conference on Computing Communication and Networking Technologies (ICCCNT), pages 1–6, 2024. doi:10.1109/ICCCNT61001.2024.10725868.
- [81] Rubini Pudupet; Paranjothi Ethiraj, Kavitha. A deep learning-based approach for early detection of disease in sugarcane plants: an explainable artificial intelligence model. *IAES International Journal of Artificial Intelligence* (*IJ-AI*), 13(1):974–983, 2024. ISSN 2252-8938. doi:10.11591/ijai.v13.i1.pp974-983.
- [82] Maria Tariq, Usman Ali, Sagheer Abbas, Shahzad Hassan, Rizwan Ali Naqvi, Muhammad Adnan Khan, and Daesik Jeong. Corn leaf disease: insightful diagnosis using VGG16 empowered by explainable AI. Frontiers in Plant Science, 15, 2024. ISSN 1664-462X. doi:10.3389/fpls.2024.1402835.
- [83] S. M. Nuruzzaman Nobel, Maharin Afroj, Md Mohsin Kabir, and M. F. Mridha. Development of a cutting-edge ensemble pipeline for rapid and accurate diagnosis of plant leaf diseases. *Artificial Intelligence in Agriculture*, 14:56–72, 2024. ISSN 2589-7217. doi:10.1016/j.aiia.2024.10.005.
- [84] Sadia Kamal, Parth Sharma, P. K. Gupta, Mohammad Khubeb Siddiqui, Ankush Singh, and Abhijit Dutt. DVTXAI: a novel deep vision transformer with an explainable AI-based framework and its application in agriculture. *The Journal of Supercomputing*, 81(1):280, 2024. ISSN 1573-0484. doi:10.1007/s11227-024-06494y.
- [85] Tasnim Ahmed, Md. Bakhtiar Hasan, Sabbir Ahmed, and Md. Hasanul Kabir. ExE-net: Explainable ensemble network for potato leaf disease classification. In 2024 IEEE Canadian Conference on Electrical and Computer Engineering (CCECE), pages 335–339, 2024. doi:10.1109/CCECE59415.2024.10667205. ISSN: 2576-7046.
- [86] B Ashoka S, M Pramodha, Abdullah Y Muaad, Roseline Nyange, A Anusha, N Shilpa G, and Channabasava Chola. Explainable AI based framework for banana disease detection. In 2024 5th International Conference on Innovative Trends in Information Technology (ICITIIT), pages 1–6, 2024. doi:10.1109/ICITIIT61487.2024.10580364.
- [87] Siwar Bengamra, Ezzeddine Zagrouba, and André Bigand. Explainable AI for deep learning based potato leaf disease detection. In 2023 IEEE International Conference on Fuzzy Systems (FUZZ), pages 1–6, 2023. doi:10.1109/FUZZ52849.2023.10309803. ISSN: 1558-4739.
- [88] P Gowri, S Aathilakshmi, G Sivapriya, A Boomika, K Ashika, and P Aswin. Explainable AI-based model interpretability for tomato leaf disease identification. In 2024 15th International Conference on Computing Communication and Networking Technologies (ICCCNT), pages 1–6, 2024. doi:10.1109/ICCCNT61001.2024.10724346. ISSN: 2473-7674.
- [89] Md Mokshedur Rahman, Zhang Yan, Mohammad Tarek Aziz, MD Abu Bakar Siddick, Tien Truong, Md Maskat Sharif, Nippon Datta, Tanjim Mahmud, Renzon Daniel Cosme Pecho, and Sha Md Farid. Explainable deep transfer learning framework for rice leaf disease diagnosis and classification. *International Journal of Advanced Computer Science and Applications (ijacsa)*, 15(12), 2024. ISSN 2156-5570. doi:10.14569/IJACSA.2024.0151287.
- [90] Natasha Nigar, Hafiz Muhammad Faisal, Muhammad Umer, Olukayode Oki, and Jose Manappattukunnel Lukose. Improving plant disease classification with deep-learning-based prediction model using explainable artificial intelligence. *IEEE Access*, 12:100005–100014, 2024. ISSN 2169-3536. doi:10.1109/ACCESS.2024.3428553.
- [91] Inés Hernández, Salvador Gutiérrez, Ignacio Barrio, Rubén Íñiguez, and Javier Tardaguila. In-field disease symptom detection and localisation using explainable deep learning: Use case for downy mildew in grapevine. *Computers and Electronics in Agriculture*, 226:109478, 2024. ISSN 0168-1699. doi:10.1016/j.compag.2024.109478.
- [92] Micheal Francis Kalyango and Kyebambe Moses Ntanda. Interpretable deep learning for diagnosis of maize streak disease. In 2023 First International Conference on the Advancements of Artificial Intelligence in African Context (AAIAC), pages 1–6, 2023. doi:10.1109/AAIAC60008.2023.10465315.
- [93] Bh. Prashanthi, A. V. Praveen Krishna, and Ch. Mallikarjuna Rao. LEViT- leaf disease identification and classification using an enhanced vision transformers(ViT) model. *Multimedia Tools and Applications*, 2024. ISSN 1573-7721. doi:10.1007/s11042-024-19866-6.
- [94] Sana Z. Khan, Salam Dhou, and A. R. Al-Ali. Machine learning based palm farming: Harvesting and disease identification. *IEEE Access*, 12:157854–157871, 2024. ISSN 2169-3536. doi:10.1109/ACCESS.2024.3484943.

- [95] Hossein Nematzadeh, José García-Nieto, Sandro Hurtado, José F. Aldana-Montes, and Ismael Navas-Delgado. Model-agnostic local explanation: Multi-objective genetic algorithm explainer. *Engineering Applications of Artificial Intelligence*, 139:109628, 2025. ISSN 0952-1976. doi:10.1016/j.engappai.2024.109628.
- [96] Abdus Salam, Mansura Naznine, Nusrat Jahan, Emama Nahid, Md Nahiduzzaman, and Muhammad E. H. Chowdhury. Mulberry leaf disease detection using CNN-based smart android application. *IEEE Access*, 12: 83575–83588, 2024. ISSN 2169-3536. doi:10.1109/ACCESS.2024.3407153.
- [97] Ammar Oad, Syed Shoaib Abbas, Amna Zafar, Beenish Ayesha Akram, Feng Dong, Mir Sajjad Hussain Talpur, and Mueen Uddin. Plant leaf disease detection using ensemble learning and explainable AI. *IEEE Access*, 12: 156038–156049, 2024. ISSN 2169-3536. doi:10.1109/ACCESS.2024.3484574.
- [98] Priyadarshini Patil, Sneha K Pamali, Shreya B Devagiri, A S Sushma, and Jyothi Mirje. Plant leaf disease detection using XAI. 2024 3rd International Conference on Artificial Intelligence For Internet of Things (AIIoT), pages 1–6, 2024. doi:10.1109/AIIoT58432.2024.10574617.
- [99] Amal Jlassi, Amani Elaoud, Haythem Ghazouani, and Walid Barhoumi. Potato leaf disease classification using transfer learning and reweighting-based training with imbalanced data. SN Computer Science, 5(8):987, 2024. ISSN 2661-8907. doi:10.1007/s42979-024-03334-x.
- [100] Tahmid Enam Shrestha, Al Rafi Aurnob, Sharia Arfin Tanim, Maruful Islam, and Kamruddin Nur. Revolutionizing cucumber agriculture: AI for precision classification of leaf diseases. In 2024 6th International Conference on Electrical Engineering and Information & Communication Technology (ICEEICT), pages 776–781, 2024. doi:10.1109/ICEEICT62016.2024.10534530. ISSN: 2769-5700.
- [101] Luyl-Da Quach, Khang Nguyen Quoc, Anh Nguyen Quynh, Hoang Tran Ngoc, and Nguyen Thai-Nghe. Tomato health monitoring system: Tomato classification, detection, and counting system based on YOLOv8 model with explainable MobileNet models using grad-CAM++. *IEEE Access*, 12:9719–9737, 2024. ISSN 2169-3536. doi:10.1109/ACCESS.2024.3351805.
- [102] Shizhuang Weng, Kaixuan Han, Zhaojie Chu, Gongqin Zhu, Cunchuan Liu, Zede Zhu, Zixi Zhang, Ling Zheng, and Linsheng Huang. Reflectance images of effective wavelengths from hyperspectral imaging for identification of fusarium head blight-infected wheat kernels combined with a residual attention convolution neural network. *Computers and Electronics in Agriculture*, 190:106483, 2021. ISSN 0168-1699. doi:10.1016/j.compag.2021.106483.
- [103] Tek Raj Chhetri, Armin Hohenegger, Anna Fensel, Mariam Aramide Kasali, and Asiru Afeez Adekunle. Towards improving prediction accuracy and user-level explainability using deep learning and knowledge graphs: A study on cassava disease. *Expert Systems with Applications*, 233:120955, 2023. ISSN 0957-4174. doi:10.1016/j.eswa.2023.120955.
- [104] Zhipeng Yuan, Kang Liu, Shunbao Li, and Po Yang. Automatic generation of visual concept-based explanations for pest recognition. 2023 IEEE 21st International Conference on Industrial Informatics (INDIN), pages 1–6, 2023. doi:10.1109/INDIN51400.2023.10217975.
- [105] Md Humaion Kabir Mehedi, Nafisa Nawer, Shafi Ahmed, Md Shakiful Islam Khan, Khan Md Hasib, M. F. Mridha, Md. Golam Rabiul Alam, and Thanh Thi Nguyen. PLD-det: plant leaf disease detection in real time using an end-to-end neural network approach based on improved YOLOv7. *Neural Computing and Applications*, 36(34):21885–21898, 2024. ISSN 1433-3058. doi:10.1007/s00521-024-10409-6.
- [106] Venkata Sai Sankara Vineeth Chivukula, G. Anuradha, Surya Naga Chandra Dhanekula, and Naga Ganesh Kothagundla. Rice crop disease detection using explainable AI. In 2023 Global Conference on Information Technologies and Communications (GCITC), pages 1–8, 2023. doi:10.1109/GCITC60406.2023.10425857.
- [107] Aditya Chattopadhyay, Anirban Sarkar, Prantik Howlader, and Vineeth N. Balasubramanian. Grad-CAM++: Improved visual explanations for deep convolutional networks. In 2018 IEEE Winter Conference on Applications of Computer Vision (WACV), pages 839–847, 2018. doi:10.1109/WACV.2018.00097.
- [108] Haofan Wang, Zifan Wang, Mengnan Du, Fan Yang, Zijian Zhang, Sirui Ding, Piotr Mardziel, and Xia Hu. Score-CAM: Score-weighted visual explanations for convolutional neural networks. In Proceedings of the IEEE/CVF Conference on Computer Vision and Pattern Recognition Workshops, pages 24–25, 2020.
- [109] Marco de Benito Fernández, Daniel López Martínez, Alfonso González-Briones, Pablo Chamoso, and Emilio S. Corchado. Evaluation of XAI models for interpretation of deep learning techniques' results in automated plant disease diagnosis. *Trends in Sustainable Smart Cities and Territories*, pages 417–428, 2023. doi:10.1007/978-3-031-36957-5_36.
- [110] Jessica Fernandes Lopes, Victor G. Turrisi da Costa, Douglas F. Barbin, Luis Jam Pier Cruz-Tirado, Vincent Baeten, and Sylvio Barbon Junior. Deep computer vision system for cocoa classification. *Multimedia Tools and Applications*, 81(28):41059–41077, 2022. ISSN 1573-7721. doi:10.1007/s11042-022-13097-3.

- [111] Astrid Tempelaere, Leen Van Doorselaer, Jiaqi He, Pieter Verboven, and Bart M. Nicolai. Braenet: Internal disorder detection in 'braeburn' apple using x-ray imaging data. *Food Control*, 155:110092, 2024. ISSN 0956-7135. doi:10.1016/j.foodcont.2023.110092.
- [112] Jiangong Ni, Yifan Zhao, Zhigang Zhou, Longgang Zhao, and Zhongzhi Han. Condiment recognition using convolutional neural networks with attention mechanism. *Journal of Food Composition and Analysis*, 115: 104964, 2023. ISSN 0889-1575. doi:10.1016/j.jfca.2022.104964.
- [113] Ziliang Huang, Rujing Wang, Ying Cao, Shijian Zheng, Yue Teng, Fenmei Wang, Liusan Wang, and Jianming Du. Deep learning based soybean seed classification. *Computers and Electronics in Agriculture*, 202:107393, 2022. ISSN 0168-1699. doi:10.1016/j.compag.2022.107393.
- [114] Peng Xu, Qian Tan, Yunpeng Zhang, Xiantao Zha, Songmei Yang, and Ranbing Yang. Research on maize seed classification and recognition based on machine vision and deep learning. *Agriculture*, 12(2):232, 2022. ISSN 2077-0472. doi:10.3390/agriculture12020232.
- [115] Yangyang Zhao, Zhanquan Sun, Engang Tian, Chuanfei Hu, Hui Zong, and Fan Yang. A CNN model for herb identification based on part priority attention mechanism. In 2020 IEEE International Conference on Systems, Man, and Cybernetics (SMC), pages 2565–2571, 2020. doi:10.1109/SMC42975.2020.9283189.
- [116] Zeyu Yu, Hui Fang, Qiannan Zhangjin, Chunxiao Mi, Xuping Feng, and Yong He. Hyperspectral imaging technology combined with deep learning for hybrid okra seed identification. *Biosystems Engineering*, 212:46–61, 2021. ISSN 1537-5110. doi:10.1016/j.biosystemseng.2021.09.010.
- [117] Ilianna Kollia, Jack Stevenson, and Stefanos Kollias. Ai-enabled efficient and safe food supply chain. *Electronics*, 10(11):1223, 2021. ISSN 2079-9292. doi:10.3390/electronics10111223.
- [118] Tomoaki Yamaguchi, Taiga Takamura, Takashi S. T. Tanaka, Taiichiro Ookawa, and Keisuke Katsura. A study on optimal input images for rice yield prediction models using CNN with UAV imagery and its reasoning using explainable AI. *European Journal of Agronomy*, 164:127512, 2025. ISSN 1161-0301. doi:10.1016/j.eja.2025.127512.
- [119] Sonia Farhana Nimmy, Md Sarwar Kamal, Omar Khadeer Hussain, and Ripon Chakrab. Interpretability in mapping weeds and crops from drone images. In 2024 International Joint Conference on Neural Networks (IJCNN), pages 1–8, 2024. doi:10.1109/IJCNN60899.2024.10650761.
- [120] Md. Safinur Rashid, Md. Samin Morshed, Muhammad Usama Islam, Sami Rashid, Asif Mahmud, and Ashraful Islam. Mycological examination of microscopic fungi images with deep learning and gradient weighted class activation mapping visualization. In 2024 Advances in Science and Engineering Technology International Conferences (ASET), pages 01–08, 2024. doi:10.1109/ASET60340.2024.10708690.
- [121] Guyang Zhang and Waleed Abdulla. Explainable ai-driven wavelength selection for hyperspectral imaging of honey products. *Food Chemistry Advances*, 3:100491, 2023. ISSN 2772-753X. doi:10.1016/j.focha.2023.100491.
- [122] Eunjung Jo, Youngjoo Lee, Yumi Lee, Jaewoo Baek, and Jae Gwan Kim. Rapid identification of counterfeited beef using deep learning-aided spectroscopy: Detecting colourant and curing agent adulteration. *Food and Chemical Toxicology*, 181:114088, 2023. ISSN 0278-6915. doi:10.1016/j.fct.2023.114088.
- [123] Aleksandra Wolanin, Gonzalo Mateo-García, Gustau Camps-Valls, Luis Gómez-Chova, Michele Meroni, Gregory Duveiller, You Liangzhi, and Luis Guanter. Estimating and understanding crop yields with explainable deep learning in the indian wheat belt. *Environmental Research Letters*, 15(2):024019, 2020. ISSN 1748-9326. doi:10.1088/1748-9326/ab68ac.
- [124] Lichang Xu, Shaowei Ning, Xiaoyan Xu, Shenghan Wang, Le Chen, Rujian Long, Shengyi Zhang, Yuliang Zhou, Min Zhang, and Bhesh Raj Thapa. Comparative analysis of machine learning models and explainable AI for agriculture drought prediction: A case study of the ta-pieh mountains. *Agricultural Water Management*, 306: 109176, 2024. ISSN 0378-3774. doi:10.1016/j.agwat.2024.109176.
- [125] Md. Sabbir Ahmed, Md. Tasin Tazwar, Haseen Khan, Swadhin Roy, Junaed Iqbal, Md. Golam Rabiul Alam, Md. Rafiul Hassan, and Mohammad Mehedi Hassan. Yield response of different rice ecotypes to meteorological, agro-chemical, and soil physiographic factors for interpretable precision agriculture using extreme gradient boosting and support vector regression. *Complexity*, 2022:1–20, 2022. ISSN 1099-0526, 1076-2787. doi:10.1155/2022/5305353.
- [126] Yuanchao Li, Hongwei Zeng, Miao Zhang, Bingfang Wu, Yan Zhao, Xia Yao, Tao Cheng, Xingli Qin, and Fangming Wu. A county-level soybean yield prediction framework coupled with xgboost and multidimensional feature engineering. *International Journal of Applied Earth Observation and Geoinformation*, 118:103269, 2023. ISSN 1569-8432. doi:10.1016/j.jag.2023.103269.

- [127] Julio Torres-Tello and Seok-Bum Ko. Interpretability of artificial intelligence models that use data fusion to predict yield in aeroponics. *Journal of Ambient Intelligence and Humanized Computing*, 14(4):3331–3342, 2023. ISSN 1868-5145. doi:10.1007/s12652-021-03470-9.
- [128] Matias Heino, Pekka Kinnunen, Weston Anderson, Deepak K. Ray, Michael J. Puma, Olli Varis, Stefan Siebert, and Matti Kummu. Increased probability of hot and dry weather extremes during the growing season threatens global crop yields. *Scientific Reports*, 13(1):3583, 2023. ISSN 2045-2322. doi:10.1038/s41598-023-29378-2.
- [129] Anna Mateo-Sanchis, Jose E. Adsuara, Maria Piles, Jordi Munoz-Marí, Adrian Perez-Suay, and Gustau Camps-Valls. Interpretable long short-term memory networks for crop yield estimation. *IEEE Geoscience and Remote Sensing Letters*, 20:1–5, 2023. ISSN 1545-598X, 1558-0571. doi:10.1109/LGRS.2023.3244064.
- [130] Dexi Zhan, Yongqi Mu, Wenxu Duan, Mingzhu Ye, Yingqiang Song, Zhenqi Song, Kaizhong Yao, Dengkuo Sun, and Ziqi Ding. Spatial prediction and mapping of soil water content by TPE-GBDT model in chinese coastal delta farmland with sentinel-2 remote sensing data. *Agriculture*, 13(5):1088, 2023. ISSN 2077-0472. doi:10.3390/agriculture13051088.
- [131] Jingxin Yu, Wengang Zheng, Linlin Xu, Fanyu Meng, Jing Li, and Lili Zhangzhong. Tpe-catboost: An adaptive model for soil moisture spatial estimation in the main maize-producing areas of china with multiple environment covariates. *Journal of Hydrology*, 613:128465, 2022. ISSN 0022-1694. doi:10.1016/j.jhydrol.2022.128465.
- [132] Tanjim Mahmud, Nippon Datta, Rishita Chakma, Utpol Kanti Das, Mohammad Tarek Aziz, Musaddikul Islam, Abul Hasnat Muhammed Salimullah, Mohammad Shahadat Hossain, and Karl Andersson. An approach for crop prediction in agriculture: Integrating genetic algorithms and machine learning. *IEEE Access*, 12:173583–173598, 2024. ISSN 2169-3536. doi:10.1109/ACCESS.2024.3478739.
- [133] Abid Badshah, Basem Yousef Alkazemi, Fakhrud Din, Kamal Z. Zamli, and Muhammad Haris. Crop classification and yield prediction using robust machine learning models for agricultural sustainability. *IEEE Access*, 12: 162799–162813, 2024. ISSN 2169-3536. doi:10.1109/ACCESS.2024.3486653.
- [134] Surendra Kumar and Mohit Kumar. Enhancing agricultural decision-making through an explainable AI-based crop recommendation system. In 2024 International Conference on Signal Processing and Advance Research in Computing (SPARC), volume 1, pages 1–6, 2024. doi:10.1109/SPARC61891.2024.10829064.
- [135] Mahmoud Y. Shams, Samah A. Gamel, and Fatma M. Talaat. Enhancing crop recommendation systems with explainable artificial intelligence: a study on agricultural decision-making. *Neural Computing and Applications*, 36(11):5695–5714, 2024. ISSN 1433-3058. doi:10.1007/s00521-023-09391-2.
- [136] Harshiv Chandra, Pranav M. Pawar, R. Elakkiya, P S Tamizharasan, Raja Muthalagu, and Alavikunhu Panthakkan. Explainable AI for soil fertility prediction. *IEEE Access*, 11:97866–97878, 2023. ISSN 2169-3536. doi:10.1109/ACCESS.2023.3311827.
- [137] Krzysztof Przybył. Explainable AI: Machine learning interpretation in blackcurrant powders. Sensors, 24(10): 3198, 2024. ISSN 1424-8220. doi:10.3390/s24103198.
- [138] Patrick Filippi, Brett M. Whelan, and Thomas F. A. Bishop. Explainable machine learning to map the impact of weather and soil on wheat yield and revenue across the eastern australian grain belt. *Agriculture*, 14(12):2318, 2024. ISSN 2077-0472. doi:10.3390/agriculture14122318.
- [139] Ojasri Konda, Rehan Ashraf Sharief Mohammad, Shubhangi Mishra, Navmi Rajeev, and Aryan Verma. Harvesting insights: Leveraging explainable AI to optimize farming practices. In 2024 International Conference on Advances in Computing Research on Science Engineering and Technology (ACROSET), pages 1–8, 2024. doi:10.1109/ACROSET62108.2024.10743799.
- [140] R. N. V. Jagan Mohan, Pravallika Sree Rayanoothala, and R. Praneetha Sree. Next-gen agriculture: integrating AI and XAI for precision crop yield predictions. *Frontiers in Plant Science*, 15, 2025. ISSN 1664-462X. doi:10.3389/fpls.2024.1451607.
- [141] Ivan Malashin, Vadim Tynchenko, Andrei Gantimurov, Vladimir Nelyub, Aleksei Borodulin, and Yadviga Tynchenko. Predicting sustainable crop yields: Deep learning and explainable AI tools. *Sustainability*, 16(21): 9437, 2024. ISSN 2071-1050. doi:10.3390/su16219437.
- [142] Showkat Ahmad Bhat, Imtiyaz Hussain, and Nen-Fu Huang. Soil suitability classification for crop selection in precision agriculture using GBRT-based hybrid DNN surrogate models. *Ecological Informatics*, 75:102109, 2023. ISSN 1574-9541. doi:10.1016/j.ecoinf.2023.102109.
- [143] Khamsing Sermmany, Panupong Wanjantuk, and Watis Leelapatra. Utilizing explainable artificial intelligence (XAI) to identify determinants of coffee quality. In 2024 21st International Joint Conference on Computer Science and Software Engineering (JCSSE), pages 696–703, 2024. doi:10.1109/JCSSE61278.2024.10613641. ISSN: 2642-6579.

- [144] Parvathaneni Naga Srinivasu, Muhammad Fazal Ijaz, and Marcin Woźniak. XAI-driven model for crop recommender system for use in precision agriculture. *Computational Intelligence*, 40(1):e12629, 2024. ISSN 1467-8640. doi:10.1111/coin.12629.
- [145] Ahmed En-nhaili, Adil Hachmoud, Anwar Meddaoui, and Abderrahim Jrifi. Enhancing product predictive quality control using machine learning and explainable AI. *Data and Metadata*, 4:500–500, 2025. ISSN 2953-4917. doi:10.56294/dm2025500.
- [146] Masahiro Ryo. Explainable artificial intelligence and interpretable machine learning for agricultural data analysis. *Artificial Intelligence in Agriculture*, 6:257–265, 2022. ISSN 2589-7217. doi:10.1016/j.aiia.2022.11.003.
- [147] Rujia Li, Jiaojiao Chen, Jianping Yang, and Canyu Wang. Explainable artificial intelligence for evaluation of liquor. In *IECON 2022 – 48th Annual Conference of the IEEE Industrial Electronics Society*, pages 1–6, 2022. doi:10.1109/IECON49645.2022.9968447.
- [148] Tongxi Hu, Xuesong Zhang, Gil Bohrer, Yanlan Liu, Yuyu Zhou, Jay Martin, Yang Li, and Kaiguang Zhao. Crop yield prediction via explainable AI and interpretable machine learning: Dangers of black box models for evaluating climate change impacts on crop yield. *Agricultural and Forest Meteorology*, 336:109458, 2023. ISSN 0168-1923. doi:10.1016/j.agrformet.2023.109458.
- [149] Gregorius Natanael Elwirehardja, Teddy Suparyanto, Miftakhurrokhmat, and Bens Pardamean. Determining variables associated with annual oil palm yield: An explainable gradient boosting approach. *Procedia Computer Science*, 227:262–271, 2023. ISSN 1877-0509. doi:10.1016/j.procs.2023.10.524.
- [150] Rui Pedro Porfirio, Pedro Albuquerque Santos, and Rui Neves Madeira. Enhancing digital agriculture with XAI: Case studies on tabular data and future directions. *Companion Proceedings of the 26th International Conference* on Multimodal Interaction, pages 211–217, 2024. doi:10.1145/3686215.3689201.
- [151] Okan Buyuktepe, Cagatay Catal, Gorkem Kar, Yamine Bouzembrak, Hans Marvin, and Anand Gavai. Food fraud detection using explainable artificial intelligence. *Expert Systems*, 42(1):e13387, 2025. ISSN 1468-0394. doi:10.1111/exsy.13387.
- [152] Ahmet Çifci and Ismail Kı rbaş. Fusion of machine learning and explainable AI for enhanced rice classification: a case study on cammeo and osmancik species. *European Food Research and Technology*, 251(1):69–86, 2025. ISSN 1438-2385. doi:10.1007/s00217-024-04614-9.
- [153] Byung Hoon Yun, Hyo-Yeon Yu, Hyeongmin Kim, Sangki Myoung, Neulhwi Yeo, Jongwon Choi, Hyang Sook Chun, Hyeonjin Kim, and Sangdoo Ahn. Geographical discrimination of asian red pepper powders using 1h nmr spectroscopy and deep learning-based convolution neural networks. *Food Chemistry*, 439:138082, 2024. ISSN 0308-8146. doi:10.1016/j.foodchem.2023.138082.
- [154] James Wexler, Mahima Pushkarna, Tolga Bolukbasi, Martin Wattenberg, Fernanda Viégas, and Jimbo Wilson. The what-if tool: Interactive probing of machine learning models. *IEEE Transactions on Visualization and Computer Graphics*, 26(1):56–65, 2020. ISSN 1941-0506. doi:10.1109/TVCG.2019.2934619.
- [155] Alex Goldstein, Adam Kapelner, Justin Bleich, and Emil Pitkin. Peeking inside the black box: Visualizing statistical learning with plots of individual conditional expectation. *journal of Computational and Graphical Statistics*, 24(1):44–65, 2015.
- [156] Chee Hong Lim, Kam Meng Goh, and Li Li Lim. Explainable artificial intelligence in oriental food recognition using convolutional neural network. In 2021 IEEE 11th International Conference on System Engineering and Technology (ICSET), pages 218–223, 2021. doi:10.1109/ICSET53708.2021.9612442.
- [157] Ghalib Ahmed Tahir and Chu Kiong Loo. Explainable deep learning ensemble for food image analysis on edge devices. *Computers in Biology and Medicine*, 139:104972, 2021. ISSN 0010-4825. doi:10.1016/j.compbiomed.2021.104972.
- [158] Yu Wang, Fengqing Zhu, Carol J. Boushey, and Edward J. Delp. Weakly supervised food image segmentation using class activation maps. 2017 IEEE International Conference on Image Processing (ICIP), pages 1277–1281, 2017. doi:10.1109/ICIP.2017.8296487.
- [159] Ghalib Ahmed Tahir and Chu Kiong Loo. Progressive kernel extreme learning machine for food image analysis via optimal features from quality resilient CNN. *Applied Sciences*, 11(20):9562, 2021. ISSN 2076-3417. doi:10.3390/app11209562.
- [160] Yuzhe Han, Qimin Cheng, Wenjin Wu, and Ziyang Huang. Dpf-nutrition: Food nutrition estimation via depth prediction and fusion. *Foods*, 12(23):4293, 2023. ISSN 2304-8158. doi:10.3390/foods12234293.
- [161] Wenjing Shao, Weiqing Min, Sujuan Hou, Mengjiang Luo, Tianhao Li, Yuanjie Zheng, and Shuqiang Jiang. Vision-based food nutrition estimation via RGB-d fusion network. *Food Chemistry*, 424:136309, 2023. ISSN 0308-8146. doi:10.1016/j.foodchem.2023.136309.

- [162] Mengjiang Luo, Weiqing Min, Zhiling Wang, Jiajun Song, and Shuqiang Jiang. Ingredient prediction via context learning network with class-adaptive asymmetric loss. *IEEE Transactions on Image Processing*, 32:5509–5523, 2023. ISSN 1941-0042. doi:10.1109/TIP.2023.3318958.
- [163] Wenjing Shao, Sujuan Hou, Weikuan Jia, and Yuanjie Zheng. Rapid non-destructive analysis of food nutrient content using swin-nutrition. *Foods*, 11(21):3429, 2022. ISSN 2304-8158. doi:10.3390/foods11213429.
- [164] S. Ittisoponpisan, C. Kaipan, S. Ruang-On, R. Thaiphan, and K. Songsri-In. Pushing the accuracy of thai food image classification with transfer learning. *Engineering Journal*, 26(10):57–71, 2022. ISSN 0125-8281. doi:10.4186/ej.2022.26.10.57.
- [165] Alexander G. Olenskyj, Irwin R. Donis-González, J. Mason Earles, and Gail M. Bornhorst. End-to-end prediction of uniaxial compression profiles of apples during in vitro digestion using time-series microcomputed tomography and deep learning. *Journal of Food Engineering*, 325:111014, 2022. ISSN 0260-8774. doi:10.1016/j.jfoodeng.2022.111014.
- [166] Peihua Ma, Chun Pong Lau, Ning Yu, An Li, and Jiping Sheng. Application of deep learning for imagebased chinese market food nutrients estimation. *Food Chemistry*, 373:130994, 2022. ISSN 0308-8146. doi:10.1016/j.foodchem.2021.130994.
- [167] Peihua Ma, Chun Pong Lau, Ning Yu, An Li, Ping Liu, Qin Wang, and Jiping Sheng. Image-based nutrient estimation for chinese dishes using deep learning. *Food Research International*, 147:110437, 2021. ISSN 0963-9969. doi:10.1016/j.foodres.2021.110437.
- [168] Haozan Liang, Guihua Wen, Yang Hu, Mingnan Luo, Pei Yang, and Yingxue Xu. Mvanet: Multi-task guided multi-view attention network for chinese food recognition. *IEEE Transactions on Multimedia*, 23:3551–3561, 2021. ISSN 1941-0077. doi:10.1109/TMM.2020.3028478.
- [169] Yasuhiro Miura, Yuki Sawamura, Yuki Shinomiya, and Shinichi Yoshida. Vegetable mass estimation based on monocular camera using convolutional neural network. 2020 IEEE International Conference on Systems, Man, and Cybernetics (SMC), pages 2106–2112, 2020. doi:10.1109/SMC42975.2020.9282930.
- [170] Shuqiang Jiang, Weiqing Min, Yongqiang Lyu, and Linhu Liu. Few-shot food recognition via multi-view representation learning. ACM Transactions on Multimedia Computing, Communications, and Applications, 16 (3):1–20, 2020. ISSN 1551-6857, 1551-6865. doi:10.1145/3391624.
- [171] Heng Zhao, Kim-Hui Yap, Alex Chichung Kot, and Lingyu Duan. Jdnet: A joint-learning distilled network for mobile visual food recognition. *IEEE Journal of Selected Topics in Signal Processing*, 14(4):665–675, 2020. ISSN 1941-0484. doi:10.1109/JSTSP.2020.2969328.
- [172] Vasinee Nussiri and Peerapon Vateekul. Food image categorization using attentional bilinear model. 2019 11th International Conference on Information Technology and Electrical Engineering (ICITEE), pages 1–6, 2019. doi:10.1109/ICITEED.2019.8929982.
- [173] Niki Martinel, Gian Luca Foresti, and Christian Micheloni. Wide-slice residual networks for food recognition. 2018 IEEE Winter Conference on Applications of Computer Vision (WACV), pages 567–576, 2018. doi:10.1109/WACV.2018.00068.
- [174] Lei Meng, Fuli Feng, Xiangnan He, Xiaoyan Gao, and Tat-Seng Chua. Heterogeneous fusion of semantic and collaborative information for visually-aware food recommendation. *Proceedings of the 28th ACM International Conference on Multimedia*, pages 3460–3468, 2020. doi:10.1145/3394171.3413598.
- [175] E. Kalopesa, K. Karyotis, N. Tziolas, N. Tsakiridis, N. Samarinas, and G. Zalidis. Estimation of sugar content in wine grapes via in situ vnir–swir point spectroscopy using explainable artificial intelligence techniques. *Sensors*, 23(3), 2023. ISSN 1424-8220. doi:10.3390/s23031065.
- [176] Tianyang Guo, Fei Pan, Zhiyong Cui, Zichen Yang, Qiong Chen, Lei Zhao, and Huanlu Song. Fapd: An astringency threshold and astringency type prediction database for flavonoid compounds based on machine learning. *Journal of Agricultural and Food Chemistry*, 71(9):4172–4183, 2023. ISSN 0021-8561. doi:10.1021/acs.jafc.2c08822.
- [177] Manuel Dileo, Raffaele Olmeda, Margherita Pindaro, and Matteo Zignani. Graph machine learning for fast product development from formulation trials. *Machine Learning and Knowledge Discovery in Databases. Applied Data Science Track*, pages 303–318, 2024. doi:10.1007/978-3-031-70378-2_19.
- [178] Quang-Hien Kha, Viet-Huan Le, Truong Nguyen Khanh Hung, Ngan Thi Kim Nguyen, and Nguyen Quoc Khanh Le. Development and validation of an explainable machine learning-based prediction model for drug–food interactions from chemical structures. *Sensors*, 23(8):3962, 2023. ISSN 1424-8220. doi:10.3390/s23083962.

- [179] Andrés Halabi Diaz, Franco Galdames, and Patricia Velásquez. Accurate & simple open-sourced no-code machine learning and CDFT predictive models for the antioxidant activity of phenols. *Computational and Theoretical Chemistry*, 1239:114782, 2024. ISSN 2210-271X. doi:10.1016/j.comptc.2024.114782.
- [180] Zhitao Ying, Dylan Bourgeois, Jiaxuan You, Marinka Zitnik, and Jure Leskovec. GNNExplainer: Generating explanations for graph neural networks. *Advances in Neural Information Processing Systems*, 32, 2019.
- [181] S. Castillo-Girones, R. Van Belleghem, N. Wouters, S. Munera, J. Blasco, and W. Saeys. Detection of subsurface bruises in plums using spectral imaging and deep learning with wavelength selection. *Postharvest Biology and Technology*, 207:112615, 2024. ISSN 0925-5214. doi:10.1016/j.postharvbio.2023.112615.
- [182] Peihua Ma, Xiaoxue Jia, Wenhao Xu, Yiyang He, Kevin Tarwa, Mazen O. Alharbi, Cheng-I Wei, and Qin Wang. Enhancing salmon freshness monitoring with sol-gel cellulose nanocrystal colorimetric paper sensors and deep learning methods. *Food Bioscience*, 56:103313, 2023. ISSN 2212-4292. doi:10.1016/j.fbio.2023.103313.
- [183] Astrid Tempelaere, Hoang Minh Phan, Tim van de Looverbosch, Pieter Verboven, and Bart Nicolai. Nondestructive internal disorder segmentation in pear fruit by x-ray radiography and ai. *Computers and Electronics in Agriculture*, 212:108142, 2023. ISSN 0168-1699. doi:10.1016/j.compag.2023.108142.
- [184] Jia Li, Bo Zhao, Jincan Wu, Shuaiyang Zhang, Feiyun Wang, and Chengxu Lv. Mbnet: A multi-branch network for detecting the appearance of korla pears. *Computers and Electronics in Agriculture*, 206:107660, 2023. ISSN 0168-1699. doi:10.1016/j.compag.2023.107660.
- [185] Xinyan Xie, Yufeng Ge, Harkamal Walia, Jinliang Yang, and Hongfeng Yu. Leaf-counting in monocot plants using deep regression models. *Sensors*, 23(4):1890, 2023. ISSN 1424-8220. doi:10.3390/s23041890.
- [186] Yuehan Zhang, Chencheng Wei, Yi Zhong, Handong Wang, Heng Luo, and Zuquan Weng. Deep learning detection of shrimp freshness via smartphone pictures. *Journal of Food Measurement and Characterization*, 16 (5):3868–3876, 2022. ISSN 2193-4134. doi:10.1007/s11694-022-01473-4.
- [187] Bing Li, Bin Liu, Shuofeng Li, and Haiming Liu. An improved efficientnet for rice germ integrity classification and recognition. *Agriculture*, 12(6):863, 2022. ISSN 2077-0472. doi:10.3390/agriculture12060863.
- [188] Md. Samin Morshed, Sabbir Ahmed, Tasnim Ahmed, Muhammad Usama Islam, and A.B.M. Ashikur Rahman. Fruit quality assessment with densely connected convolutional neural network. In 2022 12th International Conference on Electrical and Computer Engineering (ICECE), pages 1–4, 2022. doi:10.1109/ICECE57408.2022.10088873.
- [189] Mahamudul Hasan, Nishat Vasker, and M. Saddam Hossain Khan. Real-time sorting of broiler chicken meat with robotic arm: XAI-enhanced deep learning and LIME framework for freshness detection. *Journal of Agriculture* and Food Research, 18:101372, 2024. ISSN 2666-1543. doi:10.1016/j.jafr.2024.101372.
- [190] Sharia Arfin Tanim, Tahmid Enam Shrestha, Kazi Tanvir, Md. Sayem Kabir, M. F. Mridha, and Mohamed Kaisarul Haq. Single-level fusion for enhancing meat quality classification with explainable AI. In 2024 IEEE International Conference on Computing, Applications and Systems (COMPAS), pages 1–6, 2024. doi:10.1109/COMPAS60761.2024.10796775.
- [191] Mohammad Khaja Shaik, Mudarakola Lakshmi Prasad, Y Sowmya Reddy, S Asif, D Kalpana, and Pundru Chandra Shaker Reddy. Smart agriculture: Explainable deep learning approach with gradient-weighted class activation mapping. In 2024 International Conference on Computer, Electronics, Electrical Engineering & their Applications (IC2E3), pages 1–6, 2024. doi:10.1109/IC2E362166.2024.10826675.
- [192] Ismail Yüksel Genç, Remzi Gürfidan, and Tuncay Yiğit. Quality prediction of seabream *Sparus aurata* by deep learning algorithms and explainable artificial intelligence. *Food Chemistry*, 474:143150, 2025. ISSN 0308-8146. doi:10.1016/j.foodchem.2025.143150.
- [193] Sungho Shin, Youngjoo Lee, Sungchul Kim, Seungjun Choi, Jae Gwan Kim, and Kyoobin Lee. Rapid and non-destructive spectroscopic method for classifying beef freshness using a deep spectral network fused with myoglobin information. *Food Chemistry*, 352:129329, 2021. ISSN 0308-8146. doi:10.1016/j.foodchem.2021.129329.
- [194] Eojin Rho, Minjoon Kim, Seunghee H. Cho, Bongjae Choi, Hyungjoon Park, Hanhwi Jang, Yeon Sik Jung, and Sungho Jo. Separation-free bacterial identification in arbitrary media via deep neural network-based SERS analysis. *Biosensors and Bioelectronics*, 202:113991, 2022. ISSN 0956-5663. doi:10.1016/j.bios.2022.113991.
- [195] Georgios Makridis, Evert Heyrman, Dimitrios Kotios, Philip Mavrepis, Bert Callens, Ruben Van De Vijver, Jarissa Maselyne, Marijke Aluwe, and Dimosthenis Kyriazis. Evaluating machine learning techniques to define the factors related to boar taint. *Livestock Science*, 264:105045, 2022. ISSN 18711413. doi:10.1016/j.livsci.2022.105045.
- [196] Prantar Dutta, Deepak Jain, Rakesh Gupta, and Beena Rai. Classification of tastants: A deep learning based approach. *Molecular Informatics*, 42(12):e202300146, 2023. ISSN 1868-1751. doi:10.1002/minf.202300146.

- [197] Marvin Anker, Christine Borsum, Youfeng Zhang, Yanyan Zhang, and Christian Krupitzer. Using a machine learning regression approach to predict the aroma partitioning in dairy matrices. *Processes*, 12(2):266, 2024. ISSN 2227-9717. doi:10.3390/pr12020266.
- [198] Mathieu Marsot, Jiangqiang Mei, Xiaocai Shan, Liyong Ye, Peng Feng, Xuejun Yan, Chenfan Li, and Yifan Zhao. An adaptive pig face recognition approach using convolutional neural networks. *Computers and Electronics in Agriculture*, 173:105386, 2020. ISSN 0168-1699. doi:10.1016/j.compag.2020.105386.
- [199] Weiqing Min, Zhiling Wang, Jiahao Yang, Chunlin Liu, and Shuqiang Jiang. Vision-based fruit recognition via multi-scale attention CNN. *Computers and Electronics in Agriculture*, 210:107911, 2023. ISSN 0168-1699. doi:10.1016/j.compag.2023.107911.
- [200] Jingye Han, Liangsheng Shi, Qi Yang, Kai Huang, Yuanyuan Zha, and Jin Yu. Real-time detection of rice phenology through convolutional neural network using handheld camera images. *Precision Agriculture*, 22(1): 154–178, 2021. ISSN 1573-1618. doi:10.1007/s11119-020-09734-2.
- [201] Wellington Castro, José Marcato Junior, Caio Polidoro, Lucas Prado Osco, Wesley Gonçalves, Lucas Rodrigues, Mateus Santos, Liana Jank, Sanzio Barrios, Cacilda Valle, Rosangela Simeão, Camilo Carromeu, Eloise Silveira, Lúcio André de Castro Jorge, and Edson Matsubara. Deep learning applied to phenotyping of biomass in forages with uav-based rgb imagery. *Sensors*, 20(17):4802, 2020. ISSN 1424-8220. doi:10.3390/s20174802.
- [202] Harry Rogers, Beatriz De La Iglesia, Tahmina Zebin, Grzegorz Cielniak, and Ben Magri. Advancing precision agriculture: domain-specific augmentations and robustness testing for convolutional neural networks in precision spraying evaluation. *Neural Computing and Applications*, 36(32):20211–20229, 2024. ISSN 1433-3058. doi:10.1007/s00521-024-10142-0.
- [203] Jinke Feng and Xintao Xu. Deciphering plant seedlings: Enhancing classification and interpretability with vision transformers. In 2024 5th International Conference on Computer Vision, Image and Deep Learning (CVIDL), pages 635–640, 2024. doi:10.1109/CVIDL62147.2024.10604151.
- [204] Justin Zhang, Deborah Lee, Kylie Jungles, Diane Shaltis, Kayvan Najarian, Rajan Ravikumar, Georgiana Sanders, and Jonathan Gryak. Prediction of oral food challenge outcomes via ensemble learning. *Informatics in Medicine* Unlocked, 36:101142, 2023. ISSN 2352-9148. doi:10.1016/j.imu.2022.101142.
- [205] Marta Farras, Jonathan Richard Swann, Ian Rowland, Laura Rubio, Isaac Subirana, Ursula Catalan, Maria José Motilva, Rosa Solà, Maria Isabel Covas, Francisco Blanco-Vaca, Montserrat Fitó, and Jordi Mayneris-Perxachs. Impact of phenol-enriched olive oils on serum metabonome and its relationship with cardiometabolic parameters: A randomized, double-blind, cross-over, controlled trial. *Antioxidants*, 11(10):1964, 2022. ISSN 2076-3921. doi:10.3390/antiox11101964.
- [206] Sheikh Jubair, Olivier Tremblay-Savard, and Mike Domaratzki. Gxenet: Novel fully connected neural network based approaches to incorporate gxe for predicting wheat yield. *Artificial Intelligence in Agriculture*, 8:60–76, 2023. ISSN 2589-7217. doi:10.1016/j.aiia.2023.05.001.
- [207] Pierfrancesco Novielli, Donato Romano, Stefano Pavan, Pasquale Losciale, Anna Maria Stellacci, Domenico Diacono, Roberto Bellotti, and Sabina Tangaro. Explainable artificial intelligence for genotype-to-phenotype prediction in plant breeding: a case study with a dataset from an almond germplasm collection. *Frontiers in Plant Science*, 15, 2024. ISSN 1664-462X. doi:10.3389/fpls.2024.1434229.
- [208] Kenji Terada and Kaori Fujinami. Improving disease forecast on different farms using sensing agricultural robot with XAI. In 2024 IEEE 13th Global Conference on Consumer Electronics (GCCE), pages 398–402, 2024. doi:10.1109/GCCE62371.2024.10760700.
- [209] Tumwesige Ibrahim, Kawooya Barry Isaac, Bwogi Francis, Emmanuel Lule, Nakayiza Hellen, Halimu Chongomweru, and Ggaliwango Marvin. Interpretable machine learning techniques for predictive cattle behavior monitoring. In 2024 2nd International Conference on Sustainable Computing and Smart Systems (ICSCSS), pages 1219–1224, 2024. doi:10.1109/ICSCSS60660.2024.10625182.
- [210] Neha Singh and Mainak Adhikari. Real-time paddy field irrigation using feature extraction and federated learning strategy. *IEEE Sensors Journal*, 24(21):36159–36166, 2024. ISSN 1558-1748. doi:10.1109/JSEN.2024.3462496.
- [211] R. John Martin, Ruchi Mittal, Varun Malik, Fathe Jeribi, Shams Tabrez Siddiqui, Mohammad Alamgir Hossain, and S. L. Swapna. XAI-powered smart agriculture framework for enhancing food productivity and sustainability. *IEEE Access*, 12:168412–168427, 2024. ISSN 2169-3536. doi:10.1109/ACCESS.2024.3492973.
- [212] Avanti Shrikumar, Peyton Greenside, and Anshul Kundaje. Learning important features through propagating activation differences. *Proceedings of the 34th International Conference on Machine Learning*, pages 3145–3153, 2017.

- [213] Rui Pedro Porfírio, Rui Neves Madeira, and Pedro Albuquerque Santos. AgriUXE: Integrating explainable AI and multimodal data for smart agriculture. In 2024 International Symposium on Sensing and Instrumentation in 5G and IoT Era (ISSI), volume 1, pages 1–6, 2024. doi:10.1109/ISSI63632.2024.10720487.
- [214] Lunzhao Yi, Wenfu Wang, Yuhua Diao, Sanli Yi, Ying Shang, Dabing Ren, Kun Ge, and Ying Gu. Recent advances of artificial intelligence in quantitative analysis of food quality and safety indicators: A review. *TrAC Trends in Analytical Chemistry*, 180:117944, 2024. ISSN 0165-9936. doi:10.1016/j.trac.2024.117944.
- [215] Harsh B. Jadhav, Kamal Alaskar, Vaibhava Desai, Amruta Sane, Pintu Choudhary, Uday Annapure, Jalal Uddin, and Gulzar Ahmad Nayik. Transformative impact: Artificial intelligence in the evolving landscape of processed food - a concise review focusing on some food processing sectors. *Food Control*, 167:110803, 2025. ISSN 0956-7135. doi:10.1016/j.foodcont.2024.110803.
- [216] Nidhi Rajesh Mavani, Jarinah Mohd Ali, Suhaili Othman, M. A. Hussain, Haslaniza Hashim, and Norliza Abd Rahman. Application of artificial intelligence in food industry—a guideline. *Food Engineering Reviews*, 14(1): 134–175, 2022. ISSN 1866-7929. doi:10.1007/s12393-021-09290-z.
- [217] Giulia Vilone and Luca Longo. Classification of explainable artificial intelligence methods through their output formats. *Machine Learning and Knowledge Extraction*, 3(3):615–661, 2021. ISSN 2504-4990. doi:10.3390/make3030032.
- [218] Francesco Bodria, Fosca Giannotti, Riccardo Guidotti, Francesca Naretto, Dino Pedreschi, and Salvatore Rinzivillo. Benchmarking and survey of explanation methods for black box models. *Data Mining and Knowledge Discovery*, 37(5):1719–1778, 2023. ISSN 1573-756X. doi:10.1007/s10618-023-00933-9.
- [219] Leila Arras, Ahmed Osman, and Wojciech Samek. CLEVR-XAI: A benchmark dataset for the ground truth evaluation of neural network explanations. *Information Fusion*, 81:14–40, 2022. ISSN 1566-2535. doi:10.1016/j.inffus.2021.11.008.
- [220] Meike Nauta, Jan Trienes, Shreyasi Pathak, Elisa Nguyen, Michelle Peters, Yasmin Schmitt, Jörg Schlötterer, Maurice van Keulen, and Christin Seifert. From anecdotal evidence to quantitative evaluation methods: A systematic review on evaluating explainable AI. ACM Comput. Surv., 55(13):295:1–295:42, 2023. ISSN 0360-0300. doi:10.1145/3583558.
- [221] Been Kim, Martin Wattenberg, Justin Gilmer, Carrie Cai, James Wexler, Fernanda Viegas, et al. Interpretability beyond feature attribution: Quantitative testing with concept activation vectors (tcav). In *International conference* on machine learning, pages 2668–2677. PMLR, 2018. doi:10.48550/arXiv.1711.11279.