Ready, Bid, Go! On-Demand Delivery Using Fleets of Drones with Unknown, Heterogeneous Energy Storage Constraints

Mohamed S. Talamali The University of Sheffield Sheffield, United Kingdom m.s.talamali@sheffield.ac.uk Genki Miyauchi The University of Sheffield Sheffield, United Kingdom g.miyauchi@sheffield.ac.uk Thomas Watteyne
Inria
Paris, France
thomas.watteyne@inria.fr

Micael S. Couceiro Ingeniarius, Ltd. Alfena, Portugal micael@ingeniarius.pt

ABSTRACT

Unmanned Aerial Vehicles (UAVs) are expected to transform logistics, reducing delivery time, costs, and emissions. This study addresses an on-demand delivery, in which fleets of UAVs are deployed to fulfil orders that arrive stochastically. Unlike previous work, it considers UAVs with heterogeneous, unknown energy storage capacities and assumes no knowledge of the energy consumption models. We propose a decentralised deployment strategy that combines auction-based task allocation with online learning. Each UAV independently decides whether to bid for orders based on its energy storage charge level, the parcel mass, and delivery distance. Over time, it refines its policy to bid only for orders within its capability. Simulations using realistic UAV energy models reveal that, counter-intuitively, assigning orders to the least confident bidders reduces delivery times and increases the number of successfully fulfilled orders. This strategy is shown to outperform threshold-based methods which require UAVs to exceed specific charge levels at deployment. We propose a variant of the strategy which uses learned policies for forecasting. This enables UAVs with insufficient charge levels to commit to fulfilling orders at specific future times, helping to prioritise early orders. Our work provides new insights into long-term deployment of UAV swarms, highlighting the advantages of decentralised energy-aware decision-making coupled with online learning in real-world dynamic environments.

KEYWORDS

Heterogeneous UAV fleets; on-demand delivery; energy-awareness; capability learning; swarm robotics; self-organisation

ACM Reference Format:

Mohamed S. Talamali, Genki Miyauchi, Thomas Watteyne, Micael S. Couceiro, and Roderich Groß. 2025. Ready, Bid, Go! On-Demand Delivery Using Fleets of Drones with Unknown, Heterogeneous Energy Storage Constraints. In Proc. of the 24th International Conference on Autonomous Agents and Multiagent Systems (AAMAS 2025), Detroit, Michigan, USA, May 19 – 23, 2025, IFAAMAS, 9 pages.



This work is licensed under a Creative Commons Attribution International 4.0 License.

Proc. of the 24th International Conference on Autonomous Agents and Multiagent Systems (AAMAS 2025), Y. Vorobeychik, S. Das, A. Nowé (eds.), May 19 – 23, 2025, Detroit, Michigan, USA. © 2025 International Foundation for Autonomous Agents and Multiagent Systems (www.ifaamas.org).

Roderich Groß
Technical University of Darmstadt
Darmstadt, Germany
roderich.gross@tu-darmstadt.de

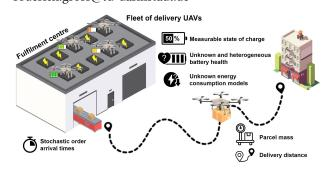


Figure 1: On-demand delivery scenario with a fleet of UAVs committing to deliver orders arriving at a fulfilment centre. The fleet is heterogeneous, as the UAVs differ in battery health, and hence in their true energy storage capacities. Each UAV learns a policy for placing bids on incoming orders based on its current charge level, parcel mass and delivery distance. Optionally, it can use this policy for forecasting, enabling it to plan the fulfilment of orders in the future.

1 INTRODUCTION

Unmanned Aerial Vehicle (UAV)-based on-demand delivery is expected to bring significant benefits to society, including reductions in delivery times, operational costs, and carbon emissions. By deploying a fleet of UAVs, multiple orders can be fulfilled simultaneously, enabling large-scale applications in parcel, meal, and medication deliveries.

Various methodologies have been explored to address delivery problems with fleets of energy-constrained UAVs, including those that optimise order allocation and route planning. These include mixed-integer linear programming (MILP) [1, 12, 22, 23], queuing theory [7], auctions [21], and various heuristic methods [5, 18, 19]. An interesting problem variant is on-demand deliveries, where orders arrive stochastically over time [4, 9, 14].

Despite these advancements, studies often rely on several idealised assumptions that may not hold in real-world settings. First, they typically assume that the UAVs know their energy consumption models and can use them when planning their deliveries. This poses the risk of over-reliance on the given models: While various energy models have been proposed, it has been shown that different models can lead to divergent outcomes even under the same

conditions [27]. Second, they commonly assume that UAVs are homogeneous. Yet in practice, even UAVs of the same make and model would differ due to variations in battery health, hardware wear, and other factors. These variations effectively result in a unique energy model for each UAV. Finally, they commonly assume the UAVs to charge instantaneously when visiting their base. This may hinder application in practical scenarios, as not reflecting the low duty cycles of most commercial delivery UAVs (e.g. 6.97% for DJI FlyCart 30 with one battery). Factoring in the significant proportion of time devoted to charging ultimately leads to a new class of problems. For example, UAVs opting to dispatch with only a partial charge could result in faster deliveries than those waiting to charge fully.

The contributions of this paper are threefold:

- (1) Decentralised learning-based deployment strategy for **UAVs with unknown battery health:** We propose a decentralised learning-based deployment strategy for on-demand delivery using UAV fleets. Each UAV decides whether to bid on incoming orders based on its battery's state of charge, parcel mass, and delivery distance. Unlike prior work, our approach requires no knowledge of the battery's state of health (i.e., its true capacity) or the energy consumption model. Over time, each UAV learns to bid only on orders that it is likely to fulfil, enhancing the efficiency of the fleet.
- (2) Long-term evaluation of heterogeneous fleets: We evaluate the proposed strategy using simulated UAV fleets that vary in battery health due to factors such as ageing, usage, and storage patterns. Simulations using realistic UAV energy models are conducted over a period of eight weeks with orders arriving stochastically at different rates. The results show that deploying the least confident bidding UAVs leads to the highest number of fulfilled orders and the lowest delivery times. Furthermore, the strategy outperforms traditional approaches that dispatch UAVs only when their battery charge exceeds predefined thresholds.
- (3) Forecasting-enabled order commitment: We propose a second variant of the strategy where learned bidding policies are used for forecasting. This enables UAVs with insufficient charge levels to commit to fulfilling current orders at a specific future time, improving prioritisation of earlier orders and aligning better with first-come, first-served scheduling.

The remainder of this paper is organised as follows. Section 2 presents the problem formulation. Section 3 details the proposed decentralised learning-based deployment strategy. Sections 4 and 5 present the simulator and results, respectively. Finally, Section 6 concludes the paper.

PROBLEM STATEMENT

As illustrated in Figure 1, a fulfilment centre (FC) operates a fleet of delivery UAVs, denoted as $U = \{1, 2, ..., S\}$. During an operational period of length T, the FC stochastically receives orders $O = \{1, 2, ...\}$, which arrive at times $t_1, t_2, ...$, where $0 \le t_1 < t_2 < t_3 < t_4 < t_5 < t_6 < t_7 < t_8 < t_8 < t_9 < t_$ $\cdots < T$. Each order $j \in O$ corresponds to a delivery task involving a parcel of mass $m_i \in [m_{\min}, m_{\max}]$, which is to be delivered to a location at a distance $d_i \in [d_{\min}, d_{\max}]$ from the FC.

The FC maintains a communication infrastructure (e.g., a wireless network) to communicate with available UAVs (e.g., to announce delivery tasks) and allows UAVs to communicate with each other, facilitating collaborative decision-making.

All UAVs are powered by an on-board battery with a theoretical capacity $C_{\text{theoretical}}$. The battery of UAV $i \in U$ has a state of health (SoH), denoted as SoH_i \in [0, 1], which determines its true (maximum) capacity. Specifically, the true battery capacity is given by $C_{\text{true},i} = \text{SoH}_i \cdot C_{\text{theoretical}}$. In this study, SoH_i is assumed to remain constant throughout the operational period.

At any given time t, UAV $i \in U$ possesses a state of charge (SoC) denoted by $SoC_i(t) \in [0, 100]$ which represents the percentage of $C_{\text{true},i}$ that is currently available in its battery. At t=0, all UAVs are assumed to be fully charged, such that $\forall i \in U : SoC_i(0) = 100$, hence, each UAV stores 100% of its true capacity. The change in the state of charge of UAV i depends on its activity:

- Charging: When within the FC, SoCi increases at a rate of λ_{charge} per unit time until it reaches the maximum value.
- Delivering: When outside the FC, SoC_i decreases at a rate of $\lambda_{\text{delivery}}(m_p)$ per unit time, where m_p denotes its payload. While carrying a parcel of mass m, we have $m_p = m$; while not carrying a parcel, $m_p = 0$.

Each UAV can measure its state of charge ($SoC_i(t)$) at any time, but is unaware of its state of health (SoH_i), true capacity ($C_{\text{true},i}$) and energy consumption model ($\lambda_{\text{delivery}}(m_p)$).

When outside the FC, a UAV moves at a constant speed of v_a . It first moves towards the parcel's delivery destination. Upon successful delivery, it immediately returns to the FC.¹ While transporting a parcel to its delivery destination, a UAV may choose to abort the delivery and return to the FC. We refer to this as an aborted delivery attempt. If a UAV's SoC reaches zero during delivery, it becomes unable to return to the FC and is considered lost.

The objective is to define a decentralised deployment strategy that assigns advertised delivery tasks to specific UAVs. Various performance criteria are explored, including (i) the number of successfully delivered parcels (the more, the better); (ii) the time elapsed from order arrival to successful delivery, referred to as delivery time (the lower, the better); (iii) the number of unsuccessful delivery attempts (the fewer, the better); and (iv) the cumulative backlog age which gives the total waiting time for all unfulfilled orders (the lower, the better).

DECENTRALISED LEARNING-BASED DEPLOYMENT STRATEGY

We propose a decentralised deployment strategy that augments a finite-state machine controller with auction-based and online learning approaches for assigning UAVs to advertised delivery tasks. The strategy runs onboard each UAV. It comprises four components (see Figure 2): (i) a UAV controller defining the overall logic to transition among behavioural states; (ii) a bidding policy to decide for any advertised delivery task whether to place a bid and a bid value, reflecting its confidence in bidding; (iii) a bids evaluation policy to determine the winner amongst the UAVs that bid for

¹For simplicity, we assume UAVs can move directly towards their destinations. Our methods could be extended to accommodate UAVs navigating around static obstacles, provided a map of the environment is available.

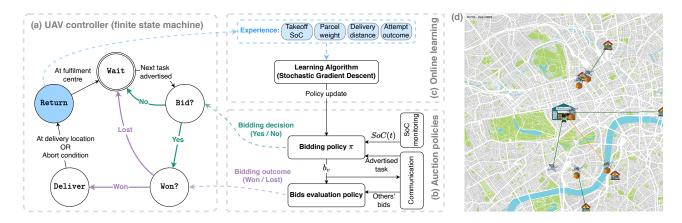


Figure 2: Overview of decentralised learning-based deployment strategy and evaluation environment: (a) A UAV's logic is governed by a finite-state machine; (b) the UAV uses a bidding policy to determine whether to bid (and an associated level of confidence) and a bids evaluation policy to determine whether its bid won; (c) upon returning from a delivery attempt, the UAV updates its bidding policy; (d) Screenshot of the purpose-built simulator showing the fulfilment centre and six drones, five of which are attempting a delivery, whereas the sixth is returning following delivery of a parcel.

the same task; (iv) and an *online learning algorithm* to refine the individual bidding policy such that the UAV bids only for tasks it is likely capable of completing successfully.

3.1 UAV Controller

We assume that all UAVs initially reside within the FC. The UAV controller is depicted in Figure 2a. A UAV begins in the Wait state, where it awaits an announcement of the next delivery task along with the task ID. A task announcement consists of a unique task id, parcel mass and delivery distance. When a task announcement is received, the UAV transitions to the Bid? state. In this state, it uses its bidding policy to determine whether to bid, and a bid value, reflecting its level of confidence in the bid. If the UAV opts to bid, it proceeds to the Won? state; otherwise, it returns to the Wait state. In the Won? state, the UAV broadcasts a tuple comprising (i) the task ID, (ii) its unique ID, and (iii) the bid value for placing the bid. In parallel, it records its bid and those of any other UAVs bidding for the same task. Subsequently, it provides all bids to its local bids evaluation policy, which enables it to determine the outcome of the auction. If it won, the UAV records its current state of charge, hereafter denoted as $SoC_{takeoff}$, and transitions to the Deliver state. Otherwise, it returns to the Wait state. When in the Deliver state, the UAV retrieves the parcel (assumed to happen instantaneously) and flies to the delivery destination. It either (i) reaches the destination and the delivery is successful, or (ii) meets an abort condition, in which case the delivery is unsuccessful. In either case, the UAV transitions to the Return state. The abort condition is set such that the UAV returns to the FC if $SoC(t) \le \xi SoC_{takeoff}$, that is, when only a fraction ξ of its takeoff state of charge remains. The controller is formally modelled using supervisory control theory [15, 20]; all models are available at [24].

3.2 Auction Policies

As depicted in Figure 2b, the UAV's role in the auction-based task allocation process is implemented through two policies: one for

bidding (to decide whether to bid and the bid value) and another for bids evaluation (to determine whether the bid was successful).

3.2.1 Bidding Policy. Let UAV i consider a delivery task $j \in O$ at time t. Its bidding policy, $\pi(\cdot)$, takes as input the task's distance d_j , the parcel's mass m_j , and the UAV's current state of charge $SoC_i(t)$. The features' vector is defined as $\mathbf{x}^\intercal = \begin{bmatrix} d_j, m_j, SoC_i(t) \end{bmatrix}$. The bidding policy outputs a binary bidding decision b_d (i.e. whether to bid or not) and a bid value b_v :

$$\pi(\mathbf{x}) = [b_d(\mathbf{x}), b_v(\mathbf{x})] \tag{1}$$

Bidding decision. The function $b_d(x)$ classifies input features x into two categories: 1 if the UAV is capable of performing the task and 0 if not:

$$b_d(x) = \begin{cases} 1, & f(x) \ge 0 \\ 0, & f(x) < 0 \end{cases}$$
 (2)

where f(x) is the decision function, in this study, a support vector machine:

$$f(\mathbf{x}) = \mathbf{w}^{\mathsf{T}} \mathbf{x} + b \tag{3}$$

where \boldsymbol{w} and \boldsymbol{b} are the weight vector and bias, respectively. This decision function represents a hyperplane that separates the two categories of input features. Despite their simplicity, linear classifiers like this have demonstrated accuracy comparable to more complex nonlinear classifiers while significantly reducing training times [16, 26]. The parameter values are specific to each UAV and are updated online by the UAV after each delivery attempt.

Bid value. If a UAV decides to place a bid, a bid value has to be determined. It is calculated as the distance of the input features x from the decision hyperplane f(x):

$$b_v(\mathbf{x}) = \frac{f(\mathbf{x})}{\|\mathbf{w}\|_2} \tag{4}$$

where $\|\cdot\|_2$ is the Euclidean norm. This value of $b_v(x)$ reflects the UAV's perceived ability to complete the task, with a greater distance from the hyperplane indicating higher confidence.

3.2.2 Bids Evaluation Policy. The bids evaluation policy processes the bids of all competing UAVs (including the UAV itself), returning True if the UAV is deemed the winner and False otherwise. We consider the following options for selecting the winner:

- *least confident*: the UAV with the lowest bid value, that is, of lowest confidence, is the winner:
- *most confident*: the UAV with the highest bid value, that is, of highest confidence, is the winner.

In both cases, if a tie occurs, the UAV with the highest ID is selected as the winner.

3.3 Online Learning

After each delivery attempt, a UAV refines its bidding policy, as expressed by decision function $f(\mathbf{x})$ through continuous online learning. When attempting a delivery task $j \in O$, it collects a labelled data point (\mathbf{x}_a, y_a) . The vector \mathbf{x}_a represents the features used by the UAV earlier in the bidding process, given by $\mathbf{x}_a = [d_j, m_j, \text{SoC}_{\text{takeoff}}]$. Label y_a indicates the delivery outcome: 1 for a successful delivery attempt and 0 for an aborted delivery attempt.

Upon collecting a labelled data point, the UAV updates its decision function f(x) using the Stochastic Gradient Descent (SGD) algorithm [10]. To account for the sensitivity of SGD to the scale of input data, the features are standardised before updating:

$$\tilde{x}_a = \frac{x_a - \mu}{\sigma} \tag{5}$$

where \tilde{x}_a represents the standardised input features, x_a the original input features, and μ and σ denote the mean and standard deviation of the input features vector, respectively.

The decision function updates are carried out with the objective of minimising the regularised training error:

$$E(w,b) = L(y_a, f(\tilde{x}_a)) + \alpha R(w)$$
(6)

where L is the loss function measuring the (mis)fit of the decision function, and R is a regularisation term. The hyperparameter $\alpha > 0$ controls the strength of the regularisation.

In our implementation, we employ a modified Huber loss function for its proven ability to enable fast and robust learning [8, 11]:

$$\begin{split} L(y_a, f(\tilde{\boldsymbol{x}}_a)) &= \\ \begin{cases} \max\left(0, 1 - (2y_a - 1)f(\tilde{\boldsymbol{x}}_a)\right)^2, & \text{if } (2y_a - 1)f(\tilde{\boldsymbol{x}}_a) \geq -1, \\ -4(2y_a - 1)f(\tilde{\boldsymbol{x}}_a), & \text{otherwise} \end{cases} \end{aligned} \tag{7}$$

and an ℓ_2 norm regularisation term:

$$R(\mathbf{w}) = \frac{\|\mathbf{w}\|_2}{2} \tag{8}$$

Using SGD, the parameters of the decision function are updated iteratively as follows:

where η is the learning rate. To improve convergence and stability, η progressively decays over the optimisation steps in the individual SGD runs, following the heuristic approach proposed by [3].

The decision function is initially trained based on two assumed labelled data points: (i) ([d_{\min} , m_{\min} , 100.0], 1), suggesting that a fully charged UAV, that is, SoC_{takeoff} = 100, would successfully deliver a parcel of minimum mass m_{\min} for the minimum delivery distance d_{\min} ; (ii) ([d_{\max} , m_{\max} , 0.0], 0), suggesting that a completely fully discharged UAV, that is, SoC_{takeoff} = 0, cannot deliver a parcel of maximum mass m_{\max} for the maximum delivery distance d_{\max} .

4 MULTI-AGENT SIMULATIONS

To enable a comprehensive performance evaluation of strategies in long-term deployment scenarios—with up to ca. 2.4 million auctions over 8 weeks of simulated time per trial, we developed an ultra-fast Python-based multi-agent simulator, the source code of which is available online at [24]. A screenshot of the simulator is shown in Figure 2d. To implement the learning algorithm, the widely-used scikit-learn library [17] is used.

4.1 UAV Energy Models

The simulator incorporates realistic UAV energy models for both battery charging and consumption.

Charging model. The charging model is based on the following assumptions: (i) The charging rate decreases as the battery approaches maximum capacity due to increasing internal resistance; (ii) the time to fully charge is independent of the battery's SoH—although batteries with a lower SoH have reduced capacity, they are known to charge less efficiently [2, 6, 13].

When charging, the UAV's state of charge, $SoC(t) \in [0, 100]$, increases at the following rate:

$$\lambda_{\text{charge}}(t) = \frac{100 - \text{SoC}(t)}{3600} \frac{\gamma_c P_c}{C_{\text{theoretical}}}$$
(10)

where P_c and γ_c denote the charger's power (in W) and efficiency. $C_{\text{theoretical}}$ refers to the UAV's theoretical battery capacity (in Wh).

Consumption model. We use the model proposed in [5] to compute the energy consumption (in Ws) per second for a UAV flying with a payload mass m_p at a constant speed v_a :

$$C_{ps}(m_p) = \frac{[g(m_f + m_b + m_p)]^{3/2}}{3600\sqrt{2n_r \rho \zeta}}$$
(11)

where m_f and m_b are the UAV frame and battery masses, respectively. n_r is the number of rotors on the UAV, ζ is the area of the spinning blade disc of one rotor, g is the gravitational constant (in m/s^2), and ρ is the air density at 15°C. It is important to note that the UAV does not have access to this energy consumption model; the model is used solely for simulation purposes.

When delivering, the UAV's state of charge, $SoC(t) \in [0, 100]$, decreases at the following rate:

$$\lambda_{\text{delivery}}(m_p) = -100 \frac{C_{ps}(m_p)}{C_{\text{theoretical}} \cdot \text{SoH}}$$
 (12)

4.2 Orders Arrival and Processing

In our simulations, the FC is responsible for receiving orders, preparing parcels, and announcing the corresponding delivery tasks to available UAVs.

Table 1: Simulation variables.

Variables	Denotation	Description	Value(s)	Unit
UAV	m_f	Frame mass	10	kg
	n_r	Number of rotors	8	_
	ζ	Area of the spinning blade disc of one rotor	0.27	m^2
	v_a	Nominal speed	10	m/s
Battery	m_b	Mass	10	kg
	$C_{\text{theoretical}}$	Theoretical capacity	800	Wh
	SoH	State of Health	U(0.5, 1.0)	-
Charger	P_c	Power	100	W
	γ_c	Efficiency	95%	-
Swarm	S	Swarm size	25	-
Orders	d_{j}	Delivery distance	U(1000, 6000)	m
	m_j	Parcel mass	U(0.5, 5.0)	kg
	$\overline{\tau}$	Inter-arrival time	{15, 20, 25, 30, 35, 40}	min
	T	Operation period	8	weeks
Other	g	Gravitational acceleration constant	9.81	m/s^2
	ρ	Air density at 15 C°	1.225	kg/m^3

Order Arrival. Orders arrive stochastically, with an expected inter-arrival time $\bar{\tau}$. The arrival time of the next order is randomly drawn from an exponential distribution:

$$t_{j+1} = t_j + Z_j$$
 where $Z_j \sim \text{Exp}\left(\frac{1}{\tau}\right)$ with $t_1 = 0$. (13)

Order Processing. Orders arriving at the FC are stored in a queue which sorts them by their arrival times from the earliest to the latest placed orders. The advertising of tasks, extracted from these orders, starts with the first order in the queue. It adheres to the following rules: (i) for as long as no UAV resides at the FC, task advertisement is suspended; (ii) if a task is advertised but no UAV places a bid, the FC proceeds with the next unallocated order in the queue, if any; (iii) if a task is advertised, and at least one UAV places a bid, the order is considered allocated; the FC continues with the earliest unallocated order in the queue (i.e., considering again the front of the queue); (iv) after an aborted delivery attempt, the corresponding order is considered unallocated again; it remains in the queue according to the original arrival time of the order.

5 RESULTS

In this section, we present a comprehensive performance evaluation of the proposed learning-based deployment strategy. Table 1 provides an overview of the simulation parameters. Unless otherwise stated, we simulate fleets of S = 25 UAVs over an operational period of T = 8 weeks. We consider order inter-arrival times of $\overline{\tau} \in \{15, 20, 25, 30, 35, 40\}$ minutes. The order parameters are chosen at random using uniform distributions, $d_i \sim \mathcal{U}(1000, 6000)$ metres and $m_i \sim \mathcal{U}(0.5, 5.0)$ kilograms. If meeting the aforementioned conditions, orders are advertised one at a time, every 2 s. Table 1 provides as well the parameters used to simulate the UAV, including its battery, and the charger. For each UAV, the battery health is chosen randomly using a uniform distribution, SoH $\sim \mathcal{U}(0.5, 1.0)$. Assuming SoH = 1 and using the energy models described in Section 4.1, the UAV can fly for 28.75 min while transporting a parcel of maximum weight. It requires 505 min to fully charge its battery once entirely depleted. Hence, its maximum duty is 5.4%, which is similar to the duty cycle of the commercial delivery drone DJI FlyCart 30 (6.97% with the single-battery configuration).

UAVs are set to abort delivery attempts upon reaching $\xi = 0.5$ of their takeoff state of charge, assuming equal energy for the

return journey. Lower ξ values delay returns but risk UAV loss (as confirmed via separate simulations which are not included in the paper), making them impractical.

For the learning algorithm, we set both the regularisation strength parameter α and the initial learning rate η to 0.01. Given that delivery distance d_j is sampled from $\mathcal{U}(1000, 6000)$, parcel mass m_j is drawn from $\mathcal{U}(0.5, 5.0)$, and robots can have a SoC ranging from 0 to 100, we set the mean vector and standard deviation vector in Equation 5 to $\mu = (3500, 2.75, 50)$ and $\sigma = (1443.38, 1.298, 28.87)$.

Each experimental condition is repeated over 20 random runs, leveraging an Intel Xeon Platinum 8358 CPU core in a High-Performance Computing (HPC) cluster running Python 3.10.12.

5.1 Effect of Winner Selection Rule

In Figure 3, we evaluate our learning-based deployment strategy under three winner selection rules: Least confident (green), Most confident (pink), and Random (orange). Random (orange) effectively chooses each bidder with equal probability.² Figure 3a compares the winner selection rules in terms of delivery time (x-axis) and number of delivered parcels (y-axis) for different inter-arrival intervals. The distributions (over 20 runs) are visualised using a 2D box plot for each combination of winner selection rule and inter-arrival interval. Counter-intuitively, the Least confident rule outperforms the other two, consistently delivering more parcels, and in shorter times across all inter-arrival intervals. This can possibly be attributed to a more demand-oriented workload allocation where less capable UAVs end up fulfilling simpler tasks, preserving the more capable UAVs for more demanding tasks that may arise in the future. Moreover, when the least confident bidder is employed, it is possible that the UAVs learn to set their confidence levels conservatively. The Most confident rule leads to fewer deliveries and longer delivery times, whereas the Random strategy falls between the two.

Figure 3b illustrates the percentage of aborted delivery attempts (y-axis) for various expected inter-arrival times $(\bar{\tau})$ (x-axis) across the three winner selection rules. For shorter inter-arrival times $(\bar{\tau} \leq 25 \text{ minutes})$, the *Least confident* rule results in a higher percentage of aborted deliveries. This could be because less confident UAVs are more likely to operate close to their capability limit. For longer inter-arrival times $(\bar{\tau} > 25)$, the *Least confident* rule exhibits consistently the fewest aborted attempts of the three rules. The performance of the *Random* rule notably improves as well. By contrast, the percentage of aborted delivery attempts does not decrease for the *Most confident* rule as the inter-arrival time increases.

Figure 3c shows a bar plot of the cumulative backlog age at the end of the 8-week operation period for different inter-arrival times $(\overline{\tau})$ and the different winner selection rules. Each bar further breaks down the orders by their arrival week. As $\overline{\tau}$ increases from 15 to 40 minutes, all selection rules show a reduction in the cumulative backlog age, suggesting that less frequent order arrivals lead to lower backlogs. The *Least confident* rule consistently yields the lowest cumulative backlog age (for all inter-arrival times). This indicates better queue management and backlog reduction, especially as the inter-arrival time increases, being able to process almost all orders for $(\overline{\tau} \geq 30)$. By contrast, the *Most confident* rule results in the

 $^{^2}$ To achieve this distribution in a decentralised way, each bidder randomly samples their bid value, and once all bids have been broadcast, the highest bidder wins.

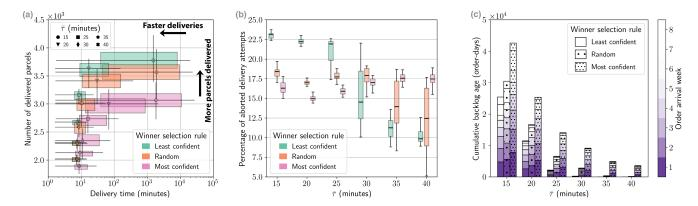


Figure 3: Performance of the learning-based deployment strategy for different winner selection rules: *Least confident* (green), *Most confident* (pink), and *Random* (orange). Metrics used are (a) number of delivered parcels and delivery time, (b) percentage of aborted delivery attempts, and (c) cumulative backlog age (segmented by order arrival weeks).

highest cumulative backlog age, implying a less efficient resource use. Note that depending on the inter-arrival time, 252–672 orders are expected to arrive per week.

5.2 Analysis of Decision Accuracies

We evaluate the decision-making accuracy of the learned bidding policies at the end of each week of the eight-week operation period. All three selection rules are considered. For each rule, 500 UAVs are evaluated (i.e., 25 UAVs per run, and 20 runs in total). The inter-arrival time is $\bar{\tau}=15$ minutes.

We computed the decisions made by the bidding policies (i.e., whether to bid or not) using 1000 randomly generated input feature vectors $\mathbf{x}^\intercal = [d, m, \text{SoC}]$, where $d \sim \mathcal{U}(1000, 6000)$, $m \sim \mathcal{U}(0.5, 5.0)$, and $\text{SoC} \sim \mathcal{U}(0, 100)$. We then assessed the correctness of these decisions by comparing them to the ground truth. The ground truth uses the UAVs' true battery capacity and the simulated energy consumption model (both of which are unknown to the UAV) to determine whether the UAV can complete the task. A decision is considered correct only if the UAV chooses to bid for a task it is capable of completing, or if it chooses not to bid for a task it is incapable of completing.

Figure 4a displays the mean decision accuracy (y-axis) over time (x-axis) for three winner selection strategies: Least confident (green), Most confident (pink), and Random (orange). The shaded areas around the line plots represent the 95% confidence intervals for the mean decision accuracy. The Least confident rule exhibited significantly better decision accuracy, reaching about 97% after eight weeks. This could be attributed to these UAVs tending to push their capabilities more frequently, leading to more refined decision-making over time. In contrast, the Most confident rule showed slower progress, remaining below 85% after eight weeks. Many of these UAVs have fewer opportunities to learn their limits.

5.3 Analysis of Energy Constraints of Winning Bidder

We examine the extent to which a UAV's state of health (indirectly) impacts its bidding policy. Recall that the UAV is unaware of its state of health. We test the bidding policies that are obtained at the

end of the 8-week operation period for UAVs that used the *Least confident* winner selection rule during learning. We then record the bid value for every UAV, assuming a SoC \in {10, 20, ..., 100}, a delivery distance $d_j \in$ {1000, 1050, ..., 5000} metres and mass $m_j \in$ {0.5, 0.6, ..., 5} kilograms. For each combination of SoC, distance, and mass, we record the SoH of the winning UAV (if any bids are placed). The reported values are the average SoH across 20 runs.

The results are depicted in Figure 4b. Each subplot corresponds to a specific SoC. The colour gradient, from blue to red, represents the average SoH of the winning UAVs (the colour being white if no bids were placed). When SoC is 100%, the SoH of the deployed UAVs ranges from 0.5 to around 0.7, with more difficult tasks (longer distances and heavier parcels) corresponding to higher SoH values. This suggests that the *Least confident* strategy prioritizes deploying the least capable UAVs that can still complete the task. As SoC decreases, the range of SoH values expands. For instance, when SoC is 60%, the SoH of the deployed UAVs ranges from 0.5 to 1.0, with more difficult tasks leading to the deployment of UAVs with higher SoH. However, as SoC continues to drop, we observe that UAVs are no longer deployed for harder tasks (upper right region of the heatmaps). This occurs because, at low SoC levels, even the most capable UAVs (those with high SoH) are unable to handle these challenging deliveries. When SoC reaches very low levels (e.g., 10%), UAVs are only deployed for the simplest tasks, and the SoH values are restricted to higher ranges (above 0.7). At such low energy levels, only the most capable UAVs are selected for the remaining simpler tasks, ensuring that the system operates within the UAVs' remaining capacity.

This result highlights that the *Least confident* winner selection rule succeeds in selecting UAVs that are just capable of performing the given tasks, thereby preserving the more capable UAVs for more demanding tasks. Moreover, despite the UAV being unaware of its own state of health, the behaviour it learns is clearly correlated with it. This shows that the overall decision-making process has learned an implicit awareness of the individual energy constraints of the UAV.

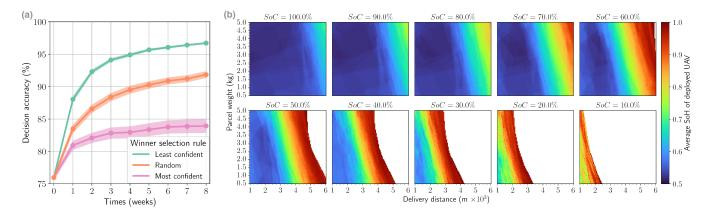


Figure 4: (a) Decision accuracy over time for the three winner selection strategies: Least confident (green), Most confident (pink), and Random (orange). (b) SoH of UAVs deployed by the Least confident winner selection rule for various tasks and SoC values.

5.4 Comparison Against Threshold-based Deployment Strategy

In the following, the learning-based deployment strategy is only considered in conjunction with the *Least confident* winner selection rule. We benchmark this strategy against a traditional *threshold-based* deployment strategy. In this baseline approach, UAVs are only deployed if their SoC exceeds a predefined threshold. This strategy operates using the same auction-based mechanism for task allocation as the learning-based approach (see Section 3), but UAVs bid only when their SoC is above the threshold, and their bid value corresponds to the current SoC. We tested this threshold-based strategy with SoC thresholds of {50, 60, 70, 80, 90, 100}% and found that the threshold-based strategy achieved the highest number of deliveries and, on average, the shortest delivery times when the UAVs deployed a SoC threshold of 80%. Note that the learning-based approach starts without such prior tuning, as the UAVs need to progressively refine their bidding strategies.

Figure 5a presents the results in terms of the number of delivered parcels (y-axis) and delivery time (x-axis), across various inter-arrival times $(\bar{\tau})$ from 15 to 40 min. At the lowest expected inter-arrival time of 40 min, both strategies perform equally well regarding both criteria. As the expected inter-arrival time increases, both strategies manage to deliver more parcels, but the performance gap widens. The Learning-based strategy consistently outperforms the Threshold-based strategy in both delivery volume and delivery time. For example, at $\bar{\tau} = 20$ minutes, the *Learning-based* strategy delivers a median of approximately 3600 parcels, with a median delivery time of 17 min, whereas the Threshold-based strategy delivers approximately 2800 parcels, with a median delivery time exceeding 6500 minutes. This stark difference may be attributed to the adaptive nature of the Learning-based approach, which allows UAVs to bid and be deployed at any SoC level, as long as considered capable of completing the given task, while the Threshold-based strategy waits for UAVs to reach the required SoC level, regardless of the task difficulty.

In Figure 5b, we compare two strategies in terms of aborted delivery attempts. For low inter-arrival intervals ($\bar{\tau} \leq 25$), the

Learning-based strategy exhibits a higher number of aborted delivery attempts than the *Threshold-based* strategy. This is because the Learning-based strategy allows UAVs to attempt deliveries at lower SoC levels. However, despite the increased aborted attempts, the strategy achieves lower delivery times.

In Figure 5c, we observe that the *Learning-based* strategy consistently results in a lower cumulative backlog age compared to the *Threshold-based* strategy, but it is less good at prioritising orders from earlier weeks. This could be because the *Learning-based* strategy's responsiveness encourages UAVs to be deployed as soon they consider themselves capable of fulfilling the order, leading to faster task completion and less accumulation of pending orders. On the other hand, the *Threshold-based* strategy leads to delayed deployments, which exacerbates task backlog, especially when tasks arrive in rapid succession.

In summary, the *Learning-based* strategy not only improves delivery throughput, but also reduces delivery time and backlog, despite having a higher rate of aborted attempts compared to the *Threshold-based* strategy. These findings also hold for higher ξ values ($\xi = 0.55, 0.6, 0.65, 0.7$), which provide an increased safety margin for returns—critical for example when accounting for changing wind direction—albeit at the expense of fewer deliveries for both strategies (see Figure S1 in the supplementary material [25]).

The impact of fleet size, originally S = 25, was also examined (see Figure S2 in the supplementary material [25]). For a fixed arrival time, reducing the fleet size amplifies the advantage of the *Learning-based* strategy, whereas increasing it diminishes the advantage.

5.5 Forecasting Using Learned Bidding Policies

In this section, we explore an enhancement enabling UAVs with insufficient SoC to commit to fulfilling current delivery tasks at a later time, once they have accumulated enough charge. UAVs that choose not to bid for immediate delivery can submit a reservation bid. Each UAV uses its learned decision function $f(\mathbf{x})$ and the expected charging rate to determine whether to place a reservation bid and to calculate the appropriate bid value. A reservation bid is made if the UAV forecasts that it will be able to perform the task in the future. The bid value represents the forecasted time required to

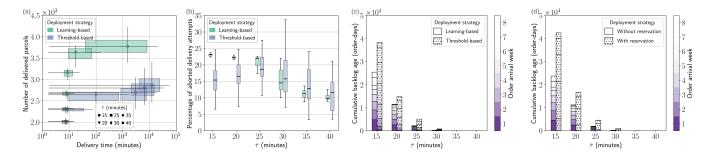


Figure 5: Comparing the learning-based deployment strategy against the threshold-based deployment strategy (a-c); (a) The learning-based strategy outperforms the threshold-based strategy in terms of the number of delivered parcels and delivery time, (b) results in a higher number of failed delivery attempts, (c) but produces less backlog. (d) Cumulative backlog age after eight weeks for the learning-based strategy with and without reservations.

reach the sufficient charge and begin addressing the task. A UAV wins the reservation auction if no other UAV bids to address the task immediately, and its bid value is the lowest.

We evaluated this forecasting variant in simulation over an 8-week operational period. To assess the effect of forecasting, we used UAVs that had previously learned and tuned their decision functions over an earlier 8-week period. Figure 5d illustrates the impact of forecasting on task backlog. The results show a significant reduction in the number of pending orders from earlier weeks when forecasting is enabled compared to when it is not. However, more backlogs will be created for later weeks. By allowing UAVs to commit to future tasks, the forecasting mechanism helps prioritise earlier orders, but increases backlog.

6 CONCLUSION

We considered an on-demand delivery scenario, where fleets of UAVs address orders that arrive stochastically at a fulfilment centre (FC). The UAVs have heterogeneous capabilities, differing in battery health, which determines the maximum energy they can store. They are neither aware of their battery health—and hence their true energy capacity—nor of their energy consumption models. To address this, we proposed a decentralised deployment strategy that combines auction-based task allocation with online learning. Each UAV independently decides whether to bid for an order based on its current state of charge, the delivery distance, and parcel mass. The UAV continuously refines its bidding policy to become consistent with its individual capability for fulfilling orders.

Through an extensive set of simulations, we demonstrated that our learning-based deployment strategy outperforms a traditional threshold-based approach, which only deploys UAVs when their state of charge exceeds a predefined amount. The learning-based strategy consistently delivered more parcels and in shorter times, proving particularly effective in scenarios with frequent task arrivals. Our analysis revealed that deploying the least confident bidders led to more efficient workload distribution and better overall delivery performance. The learning-based strategy made it possible for UAVs to adapt their decision-making to their individual energy constraints, including the state of charge and unknown state of health, in addition to being responsive to the task parameters. The strategy was subsequently extended to enable forecasting via the

use of the learned capability models. This enabled UAVs with insufficient charge levels to commit to fulfilling orders at specific future times. This also highlights the flexibility of our approach in handling real-world delivery challenges, such as fluctuating demands and task prioritisation.

Although this paper considered fleets of UAVs with varying battery health, the proposed deployment strategy learns general capability models, allowing each UAV to identify the types of orders it likely fulfils. These models should be able to capture other device-specific factors impacting capability, such as hardware wear and tear (e.g., propeller degradation).

We focused on a decentralised implementation of the learning-based deployment strategy as it offers scalability, reduces communication overhead, and could be applied in scenarios involving multiple FCs. However, a centralised implementation could be realised, where the FC stores and updates the individual capability models and allocates delivery tasks while monitoring the charge levels of the UAVs.

Future work will extend the proposed strategy to incorporate environmental factors such as wind speed and direction into the decision-making process. It will consider scenarios where UAVs handle multiple parcels, which requires them to determine whether to wait for additional orders or depart based on their bidding confidence. To accommodate these complexities, more sophisticated policy architectures, such as deep neural networks, may be required.

ACKNOWLEDGMENTS

This document is issued within the frame and for the purpose of the OpenSwarm project. This project has received funding from the European Union's Horizon Europe Framework Programme under Grant Agreement No. 101093046. Views and opinions expressed are however those of the author(s) only and the European Commission is not responsible for any use that may be made of the information it contains.

REFERENCES

- Niels Agatz, Paul Bouman, and Marie Schmidt. 2018. Optimization approaches for the traveling salesman problem with drone. *Transportation Science* 52, 4 (2018), 965–981.
- [2] Saharul Arof, Philip Mawby, Hamzah Arof, and Emilia Noorsal. 2023. Low harmonics plug-in home charging electric vehicle battery charger BMS state of

- charge balancing using priority and sequencing technique. IOP Conference Series: Earth and Environmental Science 1261 (2023), 012032.
- [3] Léon Bottou. 2012. Stochastic Gradient Descent Tricks. Springer Berlin Heidelberg, Berlin, Heidelberg, 421–436.
- [4] Heng Chen, Zhangchen Hu, and Senay Solak. 2021. Improved delivery policies for future drone-based delivery systems. European Journal of Operational Research 294, 3 (2021), 1181–1201.
- [5] Kevin Dorling, Jordan Heinrichs, Geoffrey G. Messier, and Sebastian Magierowski. 2016. Vehicle routing problems for drone delivery. IEEE Transactions on Systems, Man, and Cybernetics: Systems 47, 1 (2016), 70–85.
- [6] Xianzhi Gong, Rui Xiong, and Chunting C. Mi. 2015. Study of the characteristics of battery packs in electric vehicles with parallel-connected lithium-ion battery cells. IEEE Transactions on Industry Applications 51 (2015), 1872–1879.
- [7] Pasquale Grippa, Doris A Behrens, Friederike Wall, and Christian Bettstetter. 2019. Drone delivery systems: Job assignment and dimensioning. Autonomous Robots 43 (2019), 261–274.
- [8] Ziyang Guo, Anyou Min, Bing Yang, Junhong Chen, and Hong Li. 2021. A modified huber nonnegative matrix factorization algorithm for hyperspectral unmixing. IEEE Journal of Selected Topics in Applied Earth Observations and Remote Sensing 14 (2021), 5559–5571.
- [9] Haiping Huang, Chengxi Hu, Jie Zhu, Min Wu, and Reza Malekian. 2021. Stochastic task scheduling in UAV-based intelligent on-demand meal delivery system. IEEE Transactions on Intelligent Transportation Systems 23, 8 (2021), 13040–13054.
- [10] Nikhil Ketkar. 2017. Stochastic Gradient Descent. Apress, Berkeley, CA, 113–132.
- [11] Sun Kim and W. John Wilbur. 2011. Classifying protein-protein interaction articles using word and syntactic features. BMC Bioinformatics 12, 8 (2011), S9.
- [12] Patchara Kitjacharoenchai, Mario Ventresca, Mohammad Moshref-Javadi, Seokcheon Lee, Jose M. A. Tanchoco, and Patrick A. Brunese. 2019. Multiple traveling salesman problem with drones: Mathematical model and heuristic approach. Computers & Industrial Engineering 129 (2019), 14–30.
- [13] Jeong Lee, Jun-Mo Kim, Junsin Yi, and Chung-Yuen Won. 2021. Battery management system algorithm for energy storage systems considering battery efficiency. Electronics 10 (2021), 1859.
- [14] Yanchao Liu. 2019. An optimization-driven dynamic vehicle routing algorithm for on-demand meal delivery using drones. Computers & Operations Research 111 (2019), 1–20.
- [15] Yuri K. Lopes, Stefan M. Trenkwalder, André B. Leal, Tony J. Dodd, and Roderich Groß. 2016. Supervisory control theory applied to swarm robotics. Swarm Intelligence 10, 1 (2016), 65–97.

- [16] Junbiao Pang, Lei Qin, Chunjie Zhang, Weigang Zhang, Qingming Huang, and Baocai Yin. 2015. Local Laplacian coding from theoretical analysis of local coding schemes for locally linear classification. *IEEE Transactions on Cybernetics* 45, 12 (2015), 2937–2947.
- [17] Fabian Pedregosa, Gaël Varoquaux, Alexandre Gramfort, Vincent Michel, Bertrand Thirion, Olivier Grisel, Mathieu Blondel, Peter Prettenhofer, Ron Weiss, Vincent Dubourg, Jake Vanderplas, Alexandre Passos, David Cournapeau, Matthieu Brucher, Matthieu Perrot, and Édouard Duchesnay. 2011. Scikit-learn: Machine learning in Python. Journal of Machine Learning Research 12 (2011), 2825–2830
- [18] Kai Peng, Jingxuan Du, Fang Lu, Qianguo Sun, Yan Dong, Pan Zhou, and Menglan Hu. 2019. A hybrid genetic algorithm on routing and scheduling for vehicleassisted multi-drone parcel delivery. *IEEE Access* 7 (2019), 49191–49200.
- [19] Stefan Poikonen and Bruce Golden. 2020. Multi-visit drone routing problem. Computers & Operations Research 113 (2020), 104802.
- [20] Peter J. Ramadge and Walter M. Wonham. 1987. Supervisory control of a class of discrete event processes. SIAM Journal on Control and Optimization 25, 1 (1987), 206–230
- [21] Marco Rinaldi, Stefano Primatesta, Giorgio Guglieri, and Alessandro Rizzo. 2022. Auction-based task allocation for safe and energy efficient UAS parcel transportation. Transportation Research Procedia 65 (2022), 60–69.
- [22] Daniel Schermer, Mahdi Moeini, and Oliver Wendt. 2019. A hybrid VNS/Tabu search algorithm for solving the vehicle routing problem with drones and en route operations. Computers & Operations Research 109 (2019), 134–158.
- [23] Byung Duk Song, Kyungsu Park, and Jonghoe Kim. 2018. Persistent UAV delivery logistics: MILP formulation and efficient heuristic. Computers & Industrial Engineering 120 (2018), 418–428.
- [24] Mohamed S. Talamali. 2025. Multi-agent Simulator for Energy Aware Drone-based Delivery. The University of Sheffield. https://github.com/mstalamali/EA_Drone_ Delivery
- [25] Mohamed S. Talamali, Genki Miyauchi, Thomas Watteyne, Micael S. Couceiro, and Roderich Groß. 2025. Supplementary material for "Ready, bid, go! On-demand delivery using fleets of drones with unknown, heterogeneous energy storage constraints". https://doi.org/10.15131/shef.data.28443413
- [26] Guo-Xun Yuan, Chia-Hua Ho, and Chih-Jen Lin. 2012. Recent advances of largescale linear classification. Proc. IEEE 100, 9 (2012), 2584–2603.
- scale linear classification. *Proc. IEEE* 100, 9 (2012), 2584–2603.
 [27] Juan Zhang, James F. Campbell, Donald C. Sweeney II, and Andrea C. Hupman. 2021. Energy consumption models for delivery drones: A comparison and assessment. *Transportation Research Part D: Transport and Environment* 90 (2021), 102668