Robust Federated Learning Against Poisoning Attacks: A GAN-Based Defense Framework

Usama Zafar, André Teixeira, and Salman Toor

arXiv:2503.20884v1 [cs.CR] 26 Mar 2025

Abstract—Federated Learning (FL) enables collaborative model training across decentralized devices without sharing raw data, but it remains vulnerable to poisoning attacks that compromise model integrity. Existing defenses often rely on external datasets or predefined heuristics (e.g. number of malicious clients), limiting their effectiveness and scalability. To address these limitations, we propose a privacy-preserving defense framework that leverages a Conditional Generative Adversarial Network (cGAN) to generate synthetic data at the server for authenticating client updates, eliminating the need for external datasets. Our framework is scalable, adaptive, and seamlessly integrates into FL workflows. Extensive experiments on benchmark datasets demonstrate its robust performance against a variety of poisoning attacks, achieving high True Positive Rate (TPR) and True Negative Rate (TNR) of malicious and benign clients, respectively, while maintaining model accuracy. The proposed framework offers a practical and effective solution for securing federated learning systems.

Index Terms—Federated Learning, Poisoning Attacks, Synthetic Data Generation, Byzantine Resilience, Adversarial Robustness, Model Authentication, Secure Federated Learning.

I. INTRODUCTION

I N an era of data-driven artificial intelligence, organizations increasingly rely on large-scale machine learning models trained on vast amounts of user data. From personalized recommendation systems to predictive healthcare analytics, the success of these models hinges on access to diverse and representative datasets [1].

However, collecting and centralizing user data raises serious privacy concerns, as evidenced by high-profile data breaches and regulatory actions. Notable incidents, such as the Facebook-Cambridge Analytica scandal [2] and the Equifax data breach [3], have underscored the risks of centralized data storage and processing. These incidents not only resulted in significant financial penalties and reputational damage but also eroded public trust in data-driven technologies. Companies such as Google and Facebook have faced substantial penalties for mishandling user data, with fines reaching billions of dollars under regulations like the General Data Protection Regulation (GDPR) [4] and the California Consumer Privacy Act (CCPA) [5]. The rising awareness of digital privacy has fueled the demand for decentralized learning paradigms that minimize data exposure while enabling collaborative model training. However, compliance with these regulations often conflicts with the need for large-scale data analysis, creating a pressing challenge for organizations.

Federated Learning (FL) [6] has emerged as a promising solution to address this challenge, enabling collaborative model training across decentralized devices without sharing raw data. By keeping data on local devices and only sharing model updates, FL preserves privacy while facilitating the development of powerful machine learning models. This approach has gained traction in applications ranging from healthcare [1] to finance [7], where data sensitivity and regulatory compliance are paramount. Despite its advantages, FL faces significant threats, especially from poisoning attacks [8]–[15], where malicious actors exploit the decentralized nature of FL to compromise the training process.

Poisoning attacks can be categorized as **untargeted attacks** [13]–[15], which degrade the global model's performance, and **targeted attacks** [12], where an adversary manipulates the model's behavior towards a specific goal. A prominent example is **backdoor attacks** [10], [16], where the adversary embeds hidden triggers in the model's decisionmaking process, allowing for selective misclassification of inputs. Most existing defenses rely on mitigation techniques rather than proactive detection, making them less effective against sophisticated attacks.

Existing defenses against poisoning attacks generally fall into two categories: (1) Robust aggregation techniques, which redesign the aggregation process to resist malicious updates [17]-[20], and (2) Filtering-based approaches, which aim to detect and remove poisoned updates using validation datasets [21]-[23] or via clustering techniques [24]-[27]. However, these methods either introduce trade-offs in model accuracy, rely on predefined heuristics (e.g. number of malicious clients, ratio of updates to discard etc.), or require access to additional datasets, which conflicts with the privacy-preserving principles of FL. Moreover, they struggle to handle dynamic changes in attack strategies, as adversaries can adapt their behavior to bypass static detection rules. These limitations highlight the need for a defense mechanism that does not rely on external validation data and can adapt to evolving attack strategies.

In this paper, we address the challenge of authenticating client updates in FL by proposing a filter-based method that uses synthetic data generated by a Generative Adversarial Network (GAN). GANs are effective at producing synthetic data that closely mirrors real distributions [28]. Our approach leverages the learned global model to train the GAN, eliminating the need for external validation datasets. Unlike conventional defenses that rely on static thresholds or predefined heuristics, our method dynamically adapts to evolving attack strategies by generating synthetic data tailored to the current state of the global model. This adaptability ensures that the defense

Usama Zafar, André Teixeira, and Salman Toor are with Department of Information Technology, Uppsala University, 751 05 Uppsala, Sweden. Additionally, Salman Toor is CTO at Scaleout Systems (e-mail: usama.zafar@it.uu.se; andre.teixeira@it.uu.se; salman.toor@it.uu.se).

The code is available at: https://github.com/SciML-FL/gan-filter

TABLE I SUMMARY OF THE NOTATIONS USED THROUGHOUT THE PAPER.

Symbol	Meaning
С	Set of all clients $(N = \mathcal{C})$
\mathcal{A}	Set of adversarial clients $(M = \mathcal{A})$
\mathcal{H}	Set of honest clients $(\mathcal{C} \setminus \mathcal{A})$
ϵ	Fraction of adversarial clients ($\epsilon = M/N$)
$M_G^{(t)}$	Global model at round t
$M_i^{(t)}$	Local model of client <i>i</i> at round <i>t</i>
\mathcal{R}	Aggregation rule
${\cal D}_i$	Local dataset of client i
$n \leq N$	Number of sampled clients at any given round
η	Learning rate for local model training
α	Dirichlet data distribution parameter
G	Generator function of our conditional GAN
D	Discriminator function of our conditional GAN
\mathcal{D}_{syn}	Synthetic dataset generated by the generator G
\mathcal{L}_G	Loss function of the generator G
β	 Byzantine aggregation heuristic: In TRIMAVG, β specifies the ratio of updates to discard from each extreme (trimming). In MULTIKRUM, β specifies the ratio of malicious clients, determining how many updates to discard before

remains robust against increasingly sophisticated and adaptive poisoning attacks.

aggregation.

To the best of our knowledge, Zhao et al. [22] is the only prior work in this area using GANs. However, their approach requires an external validation dataset to train the GAN, violating the privacy-preservation principle of FL. In contrast, our method ensures a privacy-preserving defense by training the GAN solely on the global model. We evaluate our method through extensive experiments on multiple datasets and model architectures, demonstrating significant improvement in FL's robustness against poisoning attacks.

In summary, the key contributions of this paper are:

- A GAN-based defense for federated learning, which generates synthetic data to authenticate client updates without relying on external validation datasets.
- Privacy-preserving client verification at server side, by leveraging only the learned global model to detect malicious contributions.
- Improved robustness against poisoning attacks, demonstrated through extensive evaluations on diverse datasets and architectures.

By seamlessly integrating into federated learning workflows, our approach offers a scalable, adaptive, and privacypreserving defense mechanism that strengthens model integrity against poisoning threats.

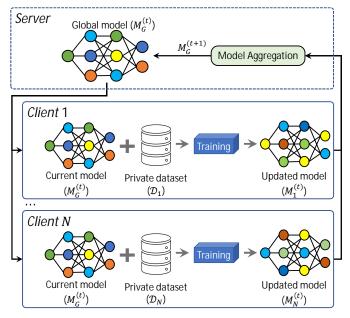


Fig. 1. An overview of Federated Learning (FL) framework.

II. BACKGROUND & RELATED WORK

A. Federated Learning

Federated Learning (FL) [6], [7] enables collaborative model training across multiple clients without sharing local datasets. In the traditional FL framework, a central server S, coordinates the training process across a set of N clients, denoted as $\mathcal{C} =$ $\{1, 2, \dots, N\}$, where each client $i \in C$ possesses a private dataset, \mathcal{D}_i . The server \mathcal{S} initializes the global model $M_G^{(0)}$ (randomly or pre-trained). Subsequently, at each training step t, the following steps are performed:

- 1) The server S randomly samples a subset $C_t \subseteq C$ of clients, where $|C_t| = n$ and $n \leq N$.
- 2) Each selected client $i \in \mathcal{C}_t$ receives the latest global model $M_G^{(t)}$ from the server.
- 3) Each selected client $i \in C_t$ trains the model locally using its private datasets \mathcal{D}_i for several epochs to obtain an updated model i.e.

$$\boldsymbol{M}_{i}^{(t)} \leftarrow \boldsymbol{M}_{G}^{(t)} - \eta \sum_{e=1}^{E} \nabla \ell(\boldsymbol{M}_{i}^{(t,e-1)}, \mathcal{D}_{i})$$
 (1)

- where, $M_i^{(t,0)} = M_G^{(t)}$. 4) Each client $i \in C_t$ sends their locally updated model $M_i^{(t)}$ back to the server.
- 5) The server aggregates the received updates using an aggregation rule \mathcal{R} , such as Federated Averaging (FedAvg) [6], to compute the new global model:

$$\boldsymbol{M}_{G}^{(t+1)} \leftarrow \mathcal{R}(\{\boldsymbol{M}_{i}^{(t)}\}_{i \in \mathcal{C}_{t}})$$
(2)

This iterative process continues until the global model converges or the training reaches a predefined stopping criterion. Fig. 1 provides an overview of the FL workflow.

B. Poisoning Attacks in FL

In poisoning attacks [8]–[15], [29], [30], adversaries aiming to corrupt the global model can deliberately introduce malicious updates. These attacks exploit the inherent trust in the federated learning process, as the server relies on client contributions and lacks the ability to verify the integrity of their data or model updates.

Depending on the adversary's objectives, poisoning attacks in FL are broadly classified as *untargeted* and *targeted* attacks. The objective of *untargeted attacks* [13]–[15], [25] is to degrade the overall performance of the global model. By disrupting the training process, these attacks can lead to poor convergence or high error rates, rendering the model ineffective for its intended purpose.

In contrast, *targeted attacks* [10], [12], [16], [31]–[33] are more sophisticated and precise, aiming to bias the model's behavior on specific inputs while maintaining acceptable performance on most other data. These attacks are particularly dangerous because they can remain undetected for extended periods, as the global model may perform well on most inputs, masking the adversary's influence.

Poisoning attacks can be executed through *data poisoning* or *model poisoning*, both aiming to degrade the global model's performance. In *data poisoning attack* [34], [35], the adversary manipulates the local dataset of the compromised clients to introduce misleading information during the training process. For example, adversaries may inject mislabeled examples, alter features, or create synthetic data designed to bias the model. The success of such attacks often hinges on the adversary's ability to subtly alter the data so that the malicious influence is not immediately apparent during aggregation.

On the other hand, *model poisoning attack* [10], [12] is a more direct approach where the adversary manipulates the local model parameters themselves before submitting them to the central server. This manipulation can be designed to introduce specific vulnerabilities into the global model, such as biasing the model towards incorrect outputs for certain inputs or reducing the overall robustness of the model. Unlike data poisoning, model poisoning does not rely on altering the training data but instead directly adjusts the learned weights or gradients. These updates can be carefully crafted to mimic benign contributions, making detection highly challenging.

C. Defense against Poisoning Attacks

Existing defenses against poisoning attacks in Federated Learning (FL) can be classified into two broad categories: *Robust aggregation mechanisms* and *Filtration-based techniques*. While robust aggregation focuses on minimizing the impact of malicious updates during model aggregation, filtration-based techniques aim to detect and exclude poisoned updates before aggregation. However, these methods are often limited by their reliance on predefined heuristics or external datasets, highlighting the need for more adaptive and privacy-preserving solutions. In the following, we provide a detailed discussion of these categories.

1) Mitigation via Robust Aggregation: Robust aggregation mechanisms aim to reduce the impact of poisoned updates

without necessarily filtering them out. These methods focus on designing the aggregation algorithms that are resilient to outliers and adversarial manipulations. A common approach is to use Median [18], [36], [37], which computes the median of each parameter, reducing sensitivity to outliers. While effective against a small number of malicious clients, its robustness diminishes when a substantial proportion of clients are compromised, as the median can still be skewed under such conditions. Trimmed-Mean [18] enhances the robustness of aggregation by excluding a fixed fraction of extreme values, both the highest and lowest, before performing the aggregation. By discarding these outliers, it mitigates their influence, offering greater resilience compared to medianbased aggregation. Krum [25] is another robust aggregation technique that selects the update closest to majority of client contributions, effectively minimizing the influence of outliers. However, it is less effective when facing colluding adversaries or adaptive attack strategies. Bulyan [19] combines the strengths of Krum [25] and Trimmed Mean [18]. It first uses Krum [25] to iteratively select the best updates and subsequently applies Trimmed Mean [18] to compute the aggregate of these selected updates, enhancing robustness against adversarial manipulations. RFA [20] proposes to use geometric median as an alternative of standard coordinatewise median for aggregation, offering improved resilience to outliers.

Despite their advantages, robust aggregation methods struggle against adaptive adversaries capable of tailoring their attack strategies to bypass these defenses. They are also less effective against large number of colluding adversaries leading to reduced overall global model accuracy.

2) Filtration via Detection: Filtration-based approaches aim to detect and exclude poisoned updates from the aggregation process. These methods typically involve analyzing the updates submitted by clients and identifying anomalies that suggest malicious activity. These approaches either cluster client updates to detect outliers or use a validation dataset to authenticate updates. However, clustering-based methods may struggle with adaptive adversaries, while validation-based methods require access to clean data, which is often unavailable in FL.

Clustering-based techniques group client updates based on similarity metrics, with outliers potentially flagged as poisoned updates. This approach relies on the assumption that benign updates form a coherent cluster, while malicious updates deviate from this pattern. For example, Auror [27] uses K-Means [38] clustering to distinguish between benign and malicious updates. FoolsGold [39] uses cosine-similarity metric to measure the distance between updates and filter out adversarial ones. Flame [40] specifically targets backdoor attacks, combining clustering-based filtration with noise addition to reduce the impact of poisoned updates.

Authentication-based techniques, on the other hand, rely on a clean validation dataset to distinguish between malicious and benign updates. For instance, FLTrust [21] uses a validation dataset to determine the direction of each update and assigns scores based on how closely an update's direction matches the direction of other updates. Li *et al.* [23] proposes to

detect malicious updates in their low-dimensional embeddings using spectral anomaly detection, given access to a clean validation dataset. Similarly, Zhao et al. [22], similar to our approach, train a Generative Adversarial Network (GAN) and use it to produce a synthetic dataset for validation. However, their method relies on centralized data for training the GAN, whereas our approach does not require any such dataset. More recent approaches such as DeepSight [24], and FedDMC [41] extend traditional defenses by incorporating adversarial feature analysis and deep learning-based anomaly detection. These methods aim to improve detection accuracy and robustness against adaptive adversaries, but they often require additional computational resources and may still rely on external datasets.

Despite these advancements, existing defenses often introduce trade-offs in model accuracy or are constrained by their reliance on predefined heuristics or external datasets. For example:

- Krum selects only one update per round, significantly slowing convergence.
- Its variant, MULTIKRUM, requires prior knowledge of the exact number of malicious clients.
- Trimmed Mean relies on a heuristic to determine the fraction of extreme values to discard before aggregation.
- FLTrust and the work by Li et al. [23] depend on a clean validation dataset.

These limitations highlight the need for a more adaptive, privacy-preserving, and scalable defense mechanism. In the following sections, we formalize the problem setup and introduce our proposed framework, which addresses these challenges through synthetic data generation and dynamic client authentication.

III. PROBLEM SETUP

In this section, we describe the threat model underlying our work, outline the defense objectives considered while designing our framework, and specify the assumptions made.

A. Threat Model

We consider the classical FL setup as described in Section II-A, wherein N clients collaborate to train a global model M_G under the orchestration of a central server S. An adversary controls a subset of clients $\mathcal{A} \subseteq \mathcal{C}$, where $|\mathcal{A}| = M$.

1) Adversary's Goal: The adversary A aims to manipulate the parameters of the global model M_G by injecting malicious updates, either through data poisoning or model poisoning. The goal is to either prevent the model from converging (as in untargeted attacks) or to cause misclassification on specific adversary-chosen examples without significantly impacting the overall performance of the global model (as in targeted attacks) (cf. Section II-B).

2) Adversary's Capability: We assume a non-omniscient adversary with the following characteristics:

• Knowledge of local settings: The adversary is aware of the loss function, learning rate, local data, and model updates of the compromised clients.

Algorithm 1 Federated Learning with GAN-based defense. Input:

- \mathcal{S} Orchestration Server
- N# of clients
- \mathcal{D}_i local dataset of *i*-th client
- Learning rate η
- TTotal communication rounds
- E# of local epochs
- b Batch size
- \mathcal{R} Server-side aggregation rule

```
Output:
```

7:

8:

9:

- Trained global model M_G
- 1: $M_G^{(0)} \leftarrow$ random initialization.
- 2: for $t = 1, 2, \dots, T$ do
- S randomly samples a set C_t of n clients. 3:
- 4:
- Global model $\hat{M}_{G}^{(t)}$ is sent to sampled clients. Client-side and Server-side tasks run in parallel: 5:
- 6: Client-side:
 - for each $i \in C_t$ do in parallel

$$M_i^{(\iota)} \leftarrow \text{LocalTraining}(i, M_G^{(\iota)}, \eta, b, E)$$

Send $M_i^{(t)}$ back to the server.

end for 10:

- Server-side: 11:
- Set the discriminator $D \leftarrow M_G^{(t)}$. 12:
- Train the generator G of cGAN. 13:
- Obtain \mathcal{D}_{syn} using trained generator G. 14:
- $\mathcal{S} ext{ collects all updates } oldsymbol{M}_i^{(t)}, \ orall i \in \mathcal{C}_t. \ A_t \leftarrow ext{FilterUpdates}(\{oldsymbol{M}_i^{(t)}\}_{i \in \mathcal{C}_t}, \ \mathcal{D}_{ ext{syn}}). \ oldsymbol{M}_G^{(t+1)} \leftarrow \mathcal{R}(oldsymbol{M}_j^{(t)}), \ j \in A_t.$ 15:
- 16:

17:

18: end for

- 19: return $M_{G}^{(T)}$. ▷ Return final global model
- Awareness of the aggregation rule: The adversary knows the aggregation rule \mathcal{R} and any server-side defense mechanism.
- Limited visibility: The adversary cannot access the local data or updates of honest clients.

This setup reflects real-world deployments where an adversary, even when part of the federation, cannot access internal information of honest clients unless those clients are also compromised.

B. Defense Objectives

Our framework is designed to meet the following objectives:

- 1) Robustness: Ensure that the global model remains resilient against both targeted and untargeted poisoning attacks.
- 2) Generality: Operate without prior knowledge of the total number of adversaries M or the exact nature of their attacks.
- 3) Fairness: Minimize the risk of falsely excluding benign client updates during filtration.

These objectives guide the design of our framework, which leverages synthetic data generation and dynamic client authentication to address the limitations of existing defenses.

Algorithm	2 Local model training of	f <i>i</i> -th client.
Input:		
$M_G^{(t)}$	Global model	
η	Learning rate	
b	Batch-size	
E	# of local epochs	
Output:		
$ar{M}_i^{(t)}$	Updated local model	
1: $oldsymbol{M}_i^{(t)}$.	G	
2: if $i \in .$		\triangleright Client <i>i</i> is malicious
3: M	$f_i^{(t)} \leftarrow PoisonAttack$	
4: else		\triangleright Client <i>i</i> is benign
5: for	$e = 1, 2, \cdots, E$ do	
6:	Sample \mathcal{D}_b of size b from $M_i^{(t)} \leftarrow M_i^{(t)} - \eta \nabla \ell(\mathcal{D}_b)$	\mathcal{D}_i .
7:	$oldsymbol{M}_i^{(t)} \leftarrow oldsymbol{M}_i^{(t)} - \eta abla \ell(\mathcal{D}_b)$	$; \boldsymbol{M}_{i}^{(t)})$
8: en	d for	
9: end if		
10: return	$\boldsymbol{M}_{i}^{(t)}$ back to server.	

C. Assumptions

We make the following additional assumptions in this work:

- Uncompromised server: The server neither colludes with the adversary nor fails to perform defense tasks honestly.
- **Colluding adversaries:** Malicious clients may coordinate their strategies and have access to a portion of the real dataset, akin to honest clients.
- Limited adversarial control: Malicious clients can manipulate only their own training data and local model updates but cannot access or manipulate the data of honest clients.

In the following section, we formalize our defense framework, which leverages synthetic data generation and dynamic client authentication to address the challenges outlined above, ensuring robustness, generality, and fairness in federated learning environments.

IV. DEFENSE FORMULATION

Our key idea is to leverage a conditional Generative Adversarial Network (cGAN) [28] to generate a synthetic dataset using the current global model, which is subsequently used to authenticate model updates. We begin by outlining the motivation behind this framework, followed by a detailed explanation of the cGAN's training and data generation process, and conclude with a description of how the generated data is used for authentication.

A. Defense Intuition

At their core, machine learning classification tasks aim to learn decision boundaries that separate data points into different classes. In poisoning attacks, adversaries seek to perturb these decision boundaries to either degrade the model's overall performance or cause targeted misclassification. Consequently, the primary goal of any defense mechanism is to counteract

Algorithm 3	Filtering Client Updates
Input:	
m	Filtration method to use
$oldsymbol{S}$	Set of all client models
$\mathcal{D}_{ m syn}$	Synthetic validation dataset
EVAL(.)	An evaluation function
au	(optional) Threshold for fixed method
Output:	-
$ar{m{A}}_t$	Set of accepted client models
	-
1: function	FILTERUPDATES $(m, \boldsymbol{S}, \mathcal{D}_{syn}, \tau)$
2: metric	$cs \leftarrow \{\}$
3: for ea	ach $u_k \in S$ do
4: m	$\operatorname{etrics}[u_k] \leftarrow \operatorname{EVAL}(u_k, \mathcal{D}_{\operatorname{syn}})$
5: end f	or
6: $A_t \leftarrow$	- {}
7: if <i>m</i> =	= "Fixed" then
8: fo	r each $u_k \in S$ do
9:	if metrics $[u_k] > \tau$ then
10:	$oldsymbol{A}_t \leftarrow oldsymbol{A}_t \cup u_k$
11:	end if
12: en	nd for
13: else if	f $m =$ "Adaptive" then
14: $ au$	\leftarrow Mean(metrics)
15: fo	r each $u_k \in S$ do
16:	if metrics $[u_k] > \tau$ then
17:	$oldsymbol{A}_t \leftarrow oldsymbol{A}_t \cup u_k$
18:	end if
19: en	nd for
20: else if	f $m =$ "Cluster" then
21: C	$\mathbf{C}_1, \mathbf{C}_2 \leftarrow \text{K-Means}(\text{metrics}, 2)$
22: if	$ m{C}_1 > m{C}_2 $ then
23:	$\boldsymbol{A}_t \leftarrow \boldsymbol{C}_1$
24: els	se
25:	$\boldsymbol{A}_t \leftarrow \boldsymbol{C}_2$
26: en	nd if
27: end if	Î
28: return	n A_t \triangleright Return set of accepted models
29: end func	tion

these perturbations — either by identifying and removing malicious contributions, as in filtration based methods, or by mitigating their impact, as in robust aggregation approaches.

Authentication-based methods are particularly effective for detecting adversarial manipulations to these decision boundaries. By validating model updates against a trusted reference, these methods can directly assess the integrity of clients' contributions. However, they typically rely on access to a clean validation dataset, which is challenging to obtain in a privacy-preserving Federated Learning (FL) setting.

To address this limitation, our approach leverages a Conditional Generative Adversarial Network (cGAN), wherein the global model serves as the discriminator, to generate a synthetic validation dataset. This synthetic dataset is then used to identify and filter out malicious contributions. The intuition behind this design is that the global model, after few rounds of aggregation, contains sufficient information about the decision boundaries to serve as a basis for synthetic data generation. However, this approach assumes that the initial global model is reasonably reliable and uncontaminated. In practice, this can be ensured by:

- Training the initial model on a small set of trusted clients,
- Using a pre-trained model as the starting point, or
- Employing robust aggregation mechanisms in the initial rounds before switching to our approach.

B. Training the cGAN

A typical Conditional GAN (cGAN) consists of two components, a generator (G) and a discriminator (D), competing in a zero-sum game. The generator creates synthetic (fake) data, while the discriminator distinguishes between real and fake data, thereby pushing the generator to produce increasingly realistic outputs. However, traditional cGAN training relies on a large amount of data from real distribution, which is often unavailable in most real-world applications. Consequently, we adapt the conventional cGAN training process to suit our requirements.

Specifically, in our design, the cGAN discriminator is not a binary classifier; instead it is a standard classifier initialized to current global model $M_G^{(t)}$, trained up to the current round t. Unlike the conventional cGAN setting, the generator's objective is not to deceive the D. Instead, it aims to produce class-specific synthetic data that D correctly classifies according to its existing decision boundaries. This ensures that the generated data aligns with the underlying data distribution learned by the global model.

During training, the following steps are performed:

- 1) The generator G generates a batch of synthetic samples conditioned on class labels.
- 2) These samples are evaluated by the discriminator D (i.e., $M_G^{(t)}$), which outputs class probabilities based on the current global model.
- 3) Finally, Cross-Entropy (CE) loss is computed between the target class labels and the discriminator's predictions for the generated samples, and G's parameters are updated accordingly.

The generator's optimization objective is given by equation (3).

$$\min_{G} \mathcal{L}_{G} = \mathbb{E}_{z \sim p_{z}} \left[\ell(D(G(z|y)), y) \right]$$
(3)

Where:

- $z \sim p_z$ indicates the input noise sampled from a random distribution.
- $y \sim p_y$ represents the class label of the generated sample.
- G(z|y) is the generated data from class y.
- D(G(z|y)) is the discriminator's estimates of probability over all classes for the generated data G(z|y).
- $\ell(\cdot, y)$ is the standard Cross-Entropy (CE) loss.

By keeping D fixed, our approach ensures that the generator learns to produce synthetic data that adheres to the global model's decision boundaries, without necessarily representing the underlying data at the clients. This synthetic dataset can then serve as a trusted reference for authenticating client updates.

C. Generating Synthetic Data

Once trained, the generator is used to produce a synthetic dataset, $\mathcal{D}_{syn} = \{(X_i, Y_i)\}_{i=1}^K$, where $K = q \cdot C$, with C being the total number of classes and q the number of samples generated per class. For each sample, the generator takes as input a noise vector $z \sim p_z$ and a class label $y \sim p_y$, and outputs a synthetic sample $X_i = G(z|y)$ corresponding to the class $Y_i = y$.

Although the generated data \mathcal{D}_{syn} may not precisely replicate original data, it still serves a crucial role in the defense framework. By aligning with the global model's learned decision boundaries, the synthetic dataset provides a robust reference for detecting and mitigating poisoned model updates. This approach ensures that a reliable validation dataset is available without compromising the privacy-preserving principles of Federated Learning (FL).

D. Authentication of Model Updates

After collecting model updates from all clients, the server validates each update by evaluating its performance on the synthetic dataset \mathcal{D}_{syn} generated by the cGAN (see Section IV-C). We propose two authentication approaches: (1) threshold-based using fixed or adaptive thresholds, and (2) clustering-based authentication.

To determine whether an update is malicious or benign, the server first evaluates each update's performance on \mathcal{D}_{syn} using a chosen metric \mathcal{F} (typically accuracy or loss). In the fixed threshold approach, an update $M_i^{(t)}$ from client *i* is accepted as benign if and only if $\mathcal{F}(M_i^{(t)}; \mathcal{D}_{syn}) > \tau$, where τ is a constant threshold. While simple to implement, this requires careful threshold selection that may vary across different models and datasets.

The adaptive threshold approach, on the other hand, offers more flexibility by dynamically adjusting τ at each round t. Common implementations set $\tau^{(t)}$ to statistical properties of the current round's metrics, such as the mean (mean({ $\mathcal{F}(M_i^{(t)})$ }) or median (median({ $\mathcal{F}(M_i^{(t)})$ })). This automatic adaptation makes the method particularly effective against evolving attack patterns while maintaining high benign update acceptance rates.

As an alternative, clustering-based techniques can also be employed to group updates based on their performance metrics (e.g., via K-Means [38]) and flag outliers as malicious updates. While this method is robust, our experiments demonstrate that the adaptive threshold approach achieves better performance. Algorithm 3 outlines the steps for filtering updates, with the threshold-based authentication used by default, and clusteringbased authentication provided as an alternative.

V. EXPERIMENTAL SETTING

This section includes details on the datasets, attack scenarios, baseline methods, and evaluation metrics. We implement existing attacks and defenses by following their original design and, when available, using the provided code.

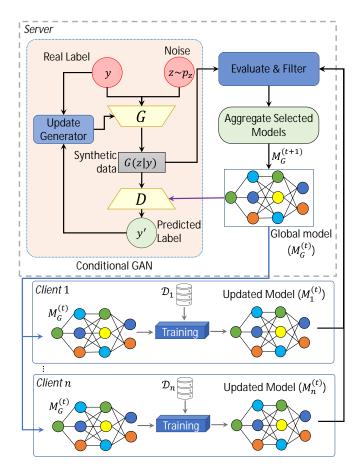


Fig. 2. Proposed defense pipeline to authenticate updates.

A. Datasets and Model

We evaluate our approach on three widely used image classification datasets:

- **MNIST** [42]: A dataset of 28×28 grayscale images of handwritten digits, comprising of 60,000 training samples and 10,000 test samples.
- Fashion-MNIST (FMNIST) [43]: A dataset of 28×28 grayscale images of clothing items across 10 classes, with 60,000 training samples and 10,000 test samples.
- **CIFAR-10** [44]: A dataset of 32×32 RGB images across 10 classes, consisting of 50,000 training samples and 10,000 test samples.

We train LeNet-5 [45] for both MNIST and Fashion-MNIST datasets, while ResNet-18 [46] is used for CIFAR-10 dataset. To simulate realistic federated learning scenarios, we partition the data among clients using a Dirichlet distribution, as done in prior works by Zhang *et al.* [47] and Bagdasaryan *et al.* [10]. We set $\alpha = 1.0$ to simulate an i.i.d. setting and $\alpha = 0.5$ to simulate a non-i.i.d. setting.

B. System Setup

In all experiments, we set the total number of clients to 100, with a subset of these clients being malicious. In each communication round, the server randomly samples 10 clients to participate. Each selected client performs 10 local training epochs using Stochastic Gradient Descent (SGD) with a fixed

learning rate of 0.01 and a batch size of 128, before submitting their updated models back to the server for aggregation.

The training process spans 100 communication rounds for the MNIST and Fashion-MNIST datasets, while extending to 200 rounds for the CIFAR-10 dataset. The number of rounds is determined by the dataset's complexity, with fewer rounds allocated to simpler datasets like MNIST and Fashion-MNIST, and more rounds for the more intricate CIFAR-10. Further details regarding the training hyperparameters and setup are provided in the Appendix A.

C. Attack Setup

To evaluate the robustness of our framework, we implement the following poisoning attacks:

- Random Noise (RN) Attack: Malicious clients submit random noise, sampled from a normal distribution, as their model updates. The goal is to disrupt the convergence of the global model by introducing arbitrary updates.
- Sign Flipping (SF) Attack: Malicious clients invert the sign of their gradient updates [48], effectively performing gradient ascent instead of descent. This disrupts the optimization process and causes the global model to diverge.
- Label-Flipping (LF) Attack: Malicious clients flip the labels [14] of their local training data. This aims to degrade the global model's performance by introducing mislabeled training samples.
- Backdoor (BK) Attack: Malicious clients inject a trigger (e.g., a small pixel pattern) into their local training data and train their models to misclassify triggered inputs into a specific target class. Specifically, we add trigger to to samples of class 0 and set the target label to class 6.

These attacks were selected to cover a range of adversarial strategies, from simple noise injection to sophisticated data poisoning. By including attacks that target both the optimization process (e.g., Sign Flipping) and the training data (e.g., Label Flipping, Backdoor), we ensure a comprehensive evaluation of our framework's resilience.

In each scenario, the proportion of malicious clients is varied from 10% to 30%, reflecting real-world FL deployments where attacks need to be effective with a smaller proportion of malicious clients, as highlighted in Google's study on cross-device FL [49]. This range allows us to evaluate the framework's performance under varying levels of adversarial influence while addressing both cross-device and cross-silo FL settings. Unless otherwise specified, all sampled adversaries submit malicious updates.

D. Compared Baselines

We compare the performance of our proposed defense framework against several state-of-the-art methods, including:

• Federated Averaging (FEDAVG) [6]: The standard aggregation method in federated learning, which averages client updates. This serves as a baseline for performance in non-adversarial settings.

- **MEDIAN** [18]: A robust aggregation method that selects the median of client updates to mitigate the impact of outliers.
- Geometric Median (GEOMEDIAN) [20]: An aggregation method that computes the geometric median of client updates, providing robustness against Byzantine attacks.
- **Trimmed Mean (TRIMAVG)** [18]: A method that removes a fraction of extreme updates before averaging, enhancing robustness to adversarial inputs.
- **MULTIKRUM** [25]: A Byzantine-resilient aggregation method that selects a subset of client updates based on their similarity to others.

These methods were selected to cover a broad spectrum of aggregation strategies, ranging from standard approaches (e.g., FEDAVG) to advanced Byzantine-resilient techniques (e.g., MULTIKRUM, GEOMEDIAN). By including methods that address both statistical heterogeneity (e.g., MEDIAN, TRIMAVG) and adversarial robustness (e.g., GEOMEDIAN, MULTIKRUM), we ensure a comprehensive evaluation of our framework under diverse conditions. Furthermore, these baselines are widely recognized in the federated learning literature for their effectiveness and robustness, making them suitable benchmarks for comparison.

E. Evaluation Metrics

We evaluate our method using the following metrics, inspired by Nguyen *et al.* [50] and Zhang *et al.* [47]:

- Main Task Accuracy (ACC): Measures the accuracy of the global model on a clean, benign test set. This metric evaluates the model's performance on its primary task in the absence of adversarial interference.
- Attack Success Rate (ASR): Indicates the fraction of test samples misclassified into the adversary's target class. This metric quantifies the effectiveness of backdoor or targeted attacks.
- **True Positive Rate (TPR)**: Measures the proportion of malicious models correctly identified:

$$TPR = \frac{TP}{TP + FN},$$
(4)

where TP is the number of malicious models correctly detected, and FN is the number of undetected malicious models. This metric reflects the defense's ability to detect adversaries.

• **True Negative Rate (TNR)**: Measures the proportion of benign models correctly identified:

$$TNR = \frac{TN}{TN + FP},$$
(5)

where TN is the number of benign models correctly classified, and FP is the number of benign models misclassified as malicious. This metric evaluates the defense's ability to avoid false positives.

These metrics collectively provide a comprehensive assessment of our method's performance, balancing task accuracy, attack resilience, and detection capabilities.

VI. EXPERIMENTAL RESULTS

We compare our method against state-of-the-art baselines under various adversarial settings and analyze its performance using the evaluation metrics described in Section V-E. The experimental results demonstrate that our proposed framework achieves high accuracy and robustness across various datasets and attack scenarios.

A. Robustness Against Poisoning Attacks

We evaluate the robustness of our framework against the four poisoning attacks described in Section V-C. Our results demonstrate that the proposed framework achieves strong performance across all attack scenarios and data distributions, significantly outperforming baseline methods such as FEDAVG, MEDIAN, TRIMAVG, GEOMEDIAN, and MULTI-KRUM. Below, we summarize the key results under both IID and non-IID settings.

1) Performance Under IID Settings: Under IID conditions, our framework achieves near-benign performance, effectively mitigating Random Noise, Sign Flipping, and Label-Flipping attacks, even with 30% malicious clients. For example, the fixed threshold method consistently achieves near-perfect accuracy (ACC = 0.99) on the MNIST dataset with 30% malicious clients (Table II).

For Backdoor attacks, the framework demonstrates strong resilience, significantly reducing the ASR compared to baselines. For instance, on the Fashion-MNIST dataset with 10% malicious clients, our adaptive threshold methods achieve an ASR of 0.01, compared to 0.24 for FEDAVG and 0.68 for GEOMEDIAN (Table II). However, under stronger adversarial conditions (e.g., 30% malicious clients), our framework shows comparable vulnerability to Backdoor attacks as other methods. For example, on the MNIST dataset, the adaptive threshold methods reduce the ASR to 0.74, while FEDAVG and MULTIKRUM achieve ASR values of 0.99 and 1.00, respectively (Table II). This indicates that Backdoor attacks remain a challenging threat for all aggregation methods, including ours.

2) Performance Under Non-IID Settings: To evaluate the framework's robustness under realistic federated learning scenarios, we conduct experiments with non-IID data distributions using the Dirichlet distribution ($\alpha = 0.5$). The results, summarized in Table III, demonstrate that our framework maintains strong performance even under non-IID conditions.

On the MNIST dataset, fixed threshold methods achieve near-perfect accuracy (ACC = 0.99) and completely mitigate Random, Label-Flipping, and Sign Flipping attacks with 10%malicious clients (Table III). Under stronger adversarial conditions (e.g., 30% malicious clients), the framework maintains high accuracy (ACC = 0.99), outperforming existing baselines.

The adaptive threshold method using the median occasionally fails in rounds where more than 50% of clients are malicious, as the median's breakdown point is 50%. Despite this limitation, our method consistently outperforms baselines in challenging scenarios.

On the Fashion MNIST dataset, our framework demonstrates strong resilience under non-IID conditions, achieving ACC = 0.88-0.89 for untargeted attacks while maintaining a

 TABLE II

 Results showing Main Task Accuracy (ACC) and attack success rate (ASR) under various attacks and malicious client

 PROPORTIONS (10%, 20%, 30%) with Dirichlet $\alpha = 1.0$.

				100					200	,				200		
				$\epsilon = 10\%$					$\epsilon = 20\%$					$\epsilon = 30\%$		
	Baseline	RN	LF	SF	B	K	RN	LF	SF	В	K	RN	LF	SF	B	K
		ACC	ACC	ACC	ACC	ASR	ACC	ACC	ACC	ACC	ASR	ACC	ACC	ACC	ACC	ASR
	FedAvg	0.86	0.98	0.11	0.99	0.91	0.30	0.11	0.10	0.99	0.98	0.15	0.11	0.10	0.99	0.99
	MEDIAN	0.99	0.99	0.99	0.99	0.19	0.53	0.11	0.99	0.99	0.98	0.10	0.11	0.11	0.99	0.99
E	TRIMAVG*	0.95	0.98	0.11	0.99	0.87	0.55	0.11	0.11	0.99	0.98	0.10	0.11	0.11	0.99	0.99
MNIST	GEOMEDIAN	0.99	0.99	0.99	0.99	0.95	0.10	0.11	0.99	0.99	0.99	0.10	0.11	0.11	0.99	1.00
Z	MULTIKRUM*	0.95	0.11	0.97	0.99	0.90	0.10	0.11	0.11	0.99	0.99	0.10	0.11	0.11	0.99	0.99
	GAN (FIXED THRESHOLD)	0.99	0.99	0.99	0.99	0.92	0.99	0.99	0.99	0.99	0.99	0.99	0.99	0.99	0.99	0.99
	GAN (CLUSTERED)	0.99	0.99	0.99	0.99	0.87	0.99	0.86	0.11	0.99	0.99	0.99	0.64	0.11	0.99	1.00
	GAN (ADAPTIVE: MEDIAN)	0.99	0.99	0.99	0.99	0.00	0.98	0.99	0.99	0.99	0.01	0.60	0.11	0.10	0.99	0.99
	GAN (ADAPTIVE: MIXED-1)	0.99	0.99	0.99	0.99	0.00	0.99	0.98	0.99	0.99	0.00	0.99	0.81	0.53	0.98	0.74
	GAN (ADAPTIVE: MIXED-2)	0.99	0.99	0.99	0.99	0.00	0.99	0.99	0.11	0.99	0.12	0.11	0.88	0.11	0.99	0.99
r .	FedAvg	0.10	0.86	0.10	0.88	0.24	0.25	0.61	0.10	0.88	0.83	0.12	0.40	0.10	0.89	0.87
MNIST	Median	0.88	0.88	0.88	0.88	0.08	0.10	0.10	0.10	0.88	0.85	0.10	0.10	0.10	0.88	0.93
Z	TRIMAVG*	0.75	0.89	0.10	0.89	0.20	0.46	0.10	0.10	0.88	0.81	0.10	0.10	0.10	0.88	0.92
	GEOMEDIAN	0.88	0.89	0.88	0.89	0.68	0.10	0.10	0.86	0.89	0.92	0.10	0.10	0.10	0.88	0.96
Fashion	MultiKrum*	0.75	0.89	0.10	0.88	0.35	0.10	0.75	0.10	0.88	0.86	0.10	0.10	0.10	0.88	0.94
ash	GAN (FIXED THRESHOLD)	0.89	0.89	0.89	0.89	0.36	0.89	0.89	0.89	0.89	0.77	0.88	0.88	0.88	0.89	0.90
Ξ.	GAN (CLUSTERED)	0.89	0.89	—	0.89	0.28	0.88	0.86	0.10	0.88	0.83	0.88	0.70	0.10	0.88	0.93
	GAN (ADAPTIVE: MEDIAN)	0.88	0.88	0.89	0.88	0.01	0.77	0.89	0.88	0.88	0.92	0.50	0.78	0.28	0.88	0.94
	GAN (ADAPTIVE: MIXED-1)	0.88	0.88	0.88	0.88	0.09	0.88	0.88	0.88	0.88	0.91	0.88	0.77	0.10	0.88	0.96
	GAN (ADAPTIVE: MIXED-2)	0.89	0.89	0.89	0.89	0.18	0.78	0.89	0.89	0.89	0.82	0.71	0.79	0.10	0.88	0.92
	FedAvg	0.11	0.87	0.47	0.88	0.30	0.11	0.71	0.10	0.88	0.86	0.10	0.47	0.10	0.87	0.95
-	MEDIAN	0.87	0.88	0.86	0.88	0.53	0.14	0.71	0.82	0.88	0.95	0.12	0.48	0.41	0.87	0.98
-10	TRIMAVG*	0.13	0.87	0.84	0.88	0.28	0.12	0.75	0.63	0.88	0.93	0.11	0.45	0.31	0.87	0.99
ÅR	GEOMEDIAN	0.87	0.88	0.86	0.88	0.73	0.14	0.74	0.82	0.88	0.97	0.11	0.46	0.63	0.87	0.98
CIFAR-10	MULTIKRUM*	0.13	0.88	0.84	0.88	0.30	0.12	0.78	0.68	0.87	0.93	0.10	0.51	0.29	0.85	0.98
0	GAN (FIXED THRESHOLD)	0.88	0.88	0.88	0.88	0.29	0.88	0.87	0.88	0.87	0.88	0.86	0.86	0.86	0.87	0.97
	GAN (CLUSTERED)	0.87	0.88	0.88	0.87	0.45	0.87	0.87	0.87	0.87	0.95	0.86	0.87	0.86	0.86	0.98
	GAN (ADAPTIVE: MEDIAN)	0.86	0.86	0.87	0.86	0.53	0.63	0.86	0.86	0.85	0.97	0.14	0.78	0.41	0.85	0.98
	GAN (ADAPTIVE: MIXED-1)	0.86	0.86	0.86	0.86	0.60	0.86	0.86	0.86	0.86	0.96	0.86	0.85	0.85	0.86	0.99
	GAN (ADAPTIVE: MIXED-2)	0.87	0.87	0.87	0.87	0.46	0.87	0.87	0.87	0.86	0.96	0.86	0.86	0.81	0.85	0.99
_	GAN (ADAPTIVE: MIXED-1) GAN (ADAPTIVE: MIXED-2)	0.80	0.80	0.80	0.80	0.00	0.80	0.80	0.80	0.80	0.90	0.80	0.85	0.85	0.80	

*we set $\beta = 0.1, 0.2, 0.3$ (where β is byzantine aggregation heuristic, see Table I) for TRIMAVG and MULTIKRUM respectively under 10%, 20%, and 30% malicious clients.

low ASR (between 0.01-0.31) in Backdoor attacks with up to 20% malicious clients. For example, with 10% malicious clients, adaptive threshold methods achieve an ASR of 0.01, compared to 0.25 for FEDAVG and 0.17 for MEDIAN (Table III).

On the more complex CIFAR-10 dataset, our framework maintains competitive accuracy (ACC = 0.86-0.88) under non-IID conditions, slightly lower than FEDAVG (ACC = 0.88) but still within a reasonable margin. For Backdoor attacks, our framework achieves an ASR of 0.47-0.97, which, while still high, is lower than FEDAVG (ASR = 0.98) and MULTIKRUM (ASR = 0.98).

B. Performance Under Non-Adversarial Settings

We evaluate the framework's performance in the absence of malicious clients to ensure it does not degrade model performance under normal conditions. We measure the Main Task Accuracy (ACC) on the MNIST, Fashion-MNIST, and CIFAR-10 datasets under both IID ($\alpha = 1.0$) and non-IID ($\alpha = 0.5$) data distributions. The results, summarized in Table IV, demonstrate that our framework maintains competitive accuracy compared to other baseline methods.

C. Detection Performance

In addition to accuracy and attack success rates, we evaluate the TPR and TNR to assess the framework's ability to identify malicious updates while preserving benign ones. We compare our approach with MULTIKRUM, as both methods actively select updates during aggregation.

Our adaptive threshold methods achieve a high TPR, consistently identifying malicious updates with minimal false negatives. For example, on the MNIST dataset with 10% malicious clients, MIXED-2 maintains a TPR between 0.98 - 1.00 for all attack types, compared to 0.09-0.64 for MULTIKRUM. Under stronger adversarial conditions (e.g., 30% malicious clients), the framework maintains a TPR of 0.90, outperforming MULTIKRUM (TPR = 0.75).

Similarly, the framework excels in preserving benign updates, achieving a high TNR across all datasets. On Fashion-MNIST dataset with 10% malicious clients, our adaptive threshold methods achieve a TNR of 0.97 - 0.99, compared to 0.89 - 0.95 for MULTIKRUM. Even under non-IID conditions, the framework maintains a high TPR and TNR, demonstrating robustness to statistical heterogeneity.

To further illustrate the detection performance, we present

 TABLE III

 RESULTS SHOWING MAIN TASK ACCURACY (ACC) AND ATTACK SUCCESS RATE (ASR) UNDER VARIOUS ATTACKS AND MALICIOUS CLIENT PROPORTIONS (10%, 20%, 30%) WITH DIRICHLET $\alpha = 0.5$.

				$\epsilon = 10\%$					$\epsilon = 20\%$					$\epsilon = 30\%$		
	Baseline	RN	LF	SF		K	RN	LF	SF	В	K	RN	LF	SF		K
	Daschile	ACC	ACC	ACC	ACC	ASR	ACC	ACC	ACC	ACC	ASR	ACC	ACC	ACC	ACC	ASR
MNIST	FedAvg Median TrimAvg* GeoMedian MultiKrum*	0.85 0.99 0.95 0.99 0.96	0.98 0.99 0.99 0.99 0.99	0.10 0.99 0.11 0.99 0.97	0.99 0.99 0.99 0.99 0.99	0.90 0.11 0.87 0.94 0.89	0.28 0.10 0.53 0.10 0.10	0.11 0.11 0.11 0.11 0.11	0.10 0.98 0.11 0.99 0.11	0.99 0.99 0.99 0.99 0.99	0.98 0.98 0.97 0.99 0.99	0.15 0.10 0.10 0.10 0.10	0.10 0.11 0.10 0.11 0.11	0.10 0.11 0.11 0.11 0.11	0.99 0.99 0.99 0.99 0.99	0.99 0.99 0.99 1.00 1.00
L	GAN (FIXED THRESHOLD) GAN (CLUSTERED) GAN (ADAPTIVE: MEDIAN) GAN (ADAPTIVE: MIXED-1) GAN (ADAPTIVE: MIXED-2)	0.99 0.99 0.99 0.99 0.99	0.99 0.99 0.99 0.99 0.99	0.99 0.11 0.99 0.99 0.99	0.99 0.99 0.99 0.99 0.99	0.91 0.88 0.00 0.00 0.00	0.99 0.98 0.98 0.99 0.99	0.99 0.11 0.99 0.99 0.99	0.99 0.11 0.99 0.99 0.11	0.99 0.99 0.99 0.99 0.99	0.98 0.98 0.00 0.01 0.00	0.99 0.99 0.58 0.99 0.11	0.99 0.10 0.49 0.10 0.90	0.99 0.11 0.32 0.11 0.11	0.99 0.99 0.99 0.99 0.99	0.99 0.99 0.99 0.99 1.00
on MNIST	FedAvg Median TrimAvg* GeoMedian MultiKrum*	0.69 0.88 0.77 0.88 0.80	0.87 0.87 0.88 0.89 0.89	0.10 0.88 0.10 0.88 0.10	0.89 0.89 0.89 0.89 0.89	0.25 0.17 0.19 0.66 0.38	0.26 0.47 0.56 0.10 0.10	0.61 0.10 0.67 0.10 0.10	0.10 0.10 0.10 0.86 0.10	0.89 0.88 0.89 0.89 0.89	0.77 0.79 0.83 0.91 0.82	0.12 0.10 0.10 0.10 0.10	0.10 0.10 0.10 0.10 0.10	$\begin{array}{c} 0.10 \\ 0.10 \\ 0.10 \\ 0.10 \\ 0.10 \end{array}$	0.88 0.89 0.88 0.88 0.88	0.89 0.94 0.91 0.95 0.94
Fashion	GAN (FIXED THRESHOLD) GAN (CLUSTERED) GAN (ADAPTIVE: MEDIAN) GAN (ADAPTIVE: MIXED-1) GAN (ADAPTIVE: MIXED-2)	0.89 0.89 0.88 0.88 0.88	0.89 0.89 0.88 0.88 0.88 0.89	0.88 0.88 0.88 0.88 0.88	0.89 0.88 0.88 0.88 0.88 0.89	0.31 0.33 0.01 0.01 0.02	0.88 0.84 0.86 0.88 0.89	0.88 0.79 0.88 0.88 0.88	0.88 0.10 0.88 0.88 0.10	0.89 0.88 0.88 0.88 0.89	$\begin{array}{c} 0.80 \\ 0.82 \\ 0.04 \\ 0.34 \\ 0.84 \end{array}$	0.88 0.88 0.49 0.88 0.79	0.88 0.63 0.10 0.10 0.76	0.88 0.10 0.10 0.10 0.10	0.89 0.88 0.88 0.88 0.88	0.92 0.90 0.95 0.94 0.91
CIFAR-10	FedAvg Median TrimAvg* GeoMedian MultiKrum*	0.11 0.87 0.13 0.87 0.13	0.87 0.87 0.87 0.88 0.88	0.54 0.87 0.84 0.87 0.84	0.88 0.88 0.88 0.88 0.88 0.87	0.30 0.51 0.27 0.75 0.31	0.11 0.14 0.12 0.14 0.12	0.71 0.72 0.75 0.75 0.78	0.10 0.81 0.69 0.82 0.70	0.88 0.87 0.88 0.87 0.87	0.88 0.94 0.93 0.98 0.93	0.10 0.11 0.11 0.12 0.11	$\begin{array}{c} 0.47 \\ 0.45 \\ 0.44 \\ 0.45 \\ 0.52 \end{array}$	0.10 0.40 0.32 0.67 0.32	0.87 0.87 0.87 0.87 0.87 0.85	0.98 0.98 0.98 0.99 0.98
C	GAN (FIXED THRESHOLD) GAN (CLUSTERED) GAN (ADAPTIVE: MEDIAN) GAN (ADAPTIVE: MIXED-1) GAN (ADAPTIVE: MIXED-2)	0.88 0.88 0.87 0.86 0.87	0.88 0.88 0.86 0.86 0.87	0.87 0.87 0.86 0.86 0.87	0.88 0.87 0.86 0.86 0.86	0.29 0.48 0.47 0.61 0.52	0.87 0.87 0.62 0.86 0.87	0.87 0.87 0.86 0.86 0.87	0.88 0.87 0.86 0.86 0.87	0.88 0.87 0.85 0.85 0.85	0.87 0.93 0.97 0.97 0.96	0.86 0.86 0.15 0.86 0.87	0.86 0.87 0.77 0.85 0.86	0.86 0.87 0.57 0.85 0.81	0.87 0.87 0.85 0.85 0.85	0.96 0.97 0.99 0.99 0.98

*we set $\beta = 0.1, 0.2, 0.3$ (where β is byzantine aggregation heuristic, see Table I) for TRIMAVG and MULTIKRUM respectively under 10%, 20%, and 30% malicious clients.

TABLE IV Results showing performance of different methods under benign setting.

	MN	IST	FM	NIST	CIFA	R-10
Baseline $\alpha =$	0.5	1.0	0.5	1.0	0.5	1.0
FedAvg	0.99	0.99	0.89	0.89	0.88	0.88
MEDIAN	0.99	0.99	0.89	0.89	0.88	0.88
TRIMAVG*	0.99	0.99	0.89	0.89	0.88	0.88
GeoMedian	0.99	0.99	0.89	0.89	0.88	0.88
MultiKrum*	0.99	0.99	0.89	0.89	0.89	0.88
GAN (FIXED THRESHOLD)	0.99	0.99	0.89	0.89	0.88	0.88
GAN (CLUSTERED)	0.99	0.99	0.89	0.89	0.87	0.88
GAN (ADAPTIVE: MEDIAN)	0.99	0.99	0.88	0.88	0.86	0.87
GAN (ADAPTIVE: MIXED-1)	0.99	0.99	0.88	0.88	0.86	0.87
GAN (ADAPTIVE: MIXED-2)	0.99	0.99	0.89	0.89	0.87	0.87

*we use $\beta = 0.0$ for TRIMAVG and MULTIKRUM.

heatmaps comparing MULTIKRUM and our proposed method variants under a Random Noise attack with 30% malicious clients. Figure 4 shows the results for the MNIST dataset, where our framework achieves high TPR and TNR, significantly outperforming MULTIKRUM. Similarly, Figures 3

and 5 demonstrate the effectiveness of our framework on the Fashion-MNIST and CIFAR-10 datasets, respectively. These heatmaps highlight the robustness of our method in accurately distinguishing between benign and malicious updates across diverse datasets.

Detailed results can be found in Appendix B.

D. Impact of Malicious Client Proportion

We analyze the effect of varying the proportion of malicious clients from 10% to 30% to evaluate the framework's scalability and robustness under increasing adversarial influence.

On the MNIST dataset with 30% malicious clients, adaptive threshold methods achieve near-perfect accuracy (ACC = 0.99) for Sign Flipping attacks, significantly outperforming baselines like FEDAVG (ACC = 0.10) and MULTIKRUM (ACC = 0.10).

Similarly, on the Fashion-MNIST dataset, the framework maintains high accuracy (ACC = 0.88-0.89) and low attack success rates (ASR = 0.01-0.31) even with 20% malicious clients (Table III).

These results highlight the scalability and robustness of our framework under increasing adversarial influence, making it suitable for real-world federated learning scenarios where the proportion of malicious clients may vary.




Fig. 3. Heatmap of detection performance for MULTIKRUM and proposed variants under a Random Noise attack (30% malicious clients) on the MNIST dataset. The proposed GAN-based framework achieves high TPR and TNR, outperforming MULTIKRUM in detecting malicious updates.

E. Impact of Convergence

To evaluate the robustness of our framework under varying levels of initial model reliability, we analyze the impact of the global model's convergence state on its ability to detect malicious updates and mitigate attacks, particularly Backdoor attack on the CIFAR-10 dataset. We train the global model for K (K = 5, 10, 25, 50, 100) rounds without adversarial attacks before introducing malicious clients, ensuring that the initial model is reliable. We specifically focus on Backdoor attack due to their unique property: they become more effective in later rounds as the global model converges and stabilizes, making it harder to erase the backdoor once implanted [51].

The results, presented in Figure 6, demonstrate that as K increases, the detection rate of malicious updates improves significantly, leading to a decrease in ASR for the Backdoor attack. For example, with K = 100, the adaptive threshold (median) and clustered methods reduce the ASR to 0.20, compared to 0.60 for K = 5 and K = 10. This improvement is attributed to the global model's increased reliability and convergence after K rounds of benign training, providing more accurate information to the cGAN for synthetic data generation and update validation.

F. Summary of Results

In summary, our experimental results demonstrate that our proposed framework achieves strong performance under both nonadversarial and adversarial settings. It maintains high Main Task Accuracy (ACC) while effectively mitigating the impact of poisoning attacks, as evidenced by low Attack Success Rate (ASR) values. Additionally, our framework excels in detecting malicious clients, achieving high True Positive Rate (TPR) and True Negative Rate (TNR) values. These results highlight the robustness of our method in real-world federated learning scenarios.

VII. LIMITATIONS AND FUTURE WORK

While our proposed GAN-based defense framework demonstrates strong performance in mitigating poisoning attacks, it has certain limitations. The framework remains vulnerable to Backdoor attacks under strong adversarial conditions (e.g., 30% malicious clients), particularly in early training rounds when the global model is less reliable. Additionally, the computational overhead introduced by the GAN may limit scalability in large-scale federated learning scenarios. Future work could focus on enhancing Backdoor defense mechanisms, optimizing the GAN architecture for efficiency, and improving robustness in early training rounds. Extending the framework to more complex datasets and real-world applications, such




Fig. 4. Heatmap comparing MULTIKRUM and proposed method variants under a Random Noise attack under a Random Noise attack with 30% malicious clients on the Fashion-MNIST dataset.

as healthcare or autonomous driving, would also broaden its applicability and practical impact.

VIII. CONCLUSION

In this paper, we proposed a GAN-based defense framework for federated learning that effectively mitigates poisoning attacks while preserving model accuracy. Our framework leverages synthetic data generation to authenticate client updates without requiring external datasets, ensuring privacy and robustness. Extensive experiments on MNIST, Fashion-MNIST, and CIFAR-10 datasets demonstrate that the proposed method outperforms state-of-the-art baselines in detecting malicious updates and maintaining high accuracy under both IID and non-IID settings. Despite its limitations, such as vulnerability to strong Backdoor attacks and computational overhead, the framework represents a significant step forward in securing federated learning against adversarial threats. Future work will focus on addressing these limitations and extending the framework to more complex and real-world scenarios.

ACKNOWLEDGMENTS

The distributed experiments were enabled by resources provided by the National Academic Infrastructure for Supercomputing in Sweden (NAISS), partially funded by the Swedish Research Council through grant agreement no. 2022-06725. Additionally, the authors acknowledge the use of DeepSeek-V3, an AI language model, for assistance in refining the manuscript, including improving clarity, structure, and language. The final content and intellectual contributions remain the sole responsibility of the authors.

REFERENCES

- [1] N. Rieke, J. Hancox, W. Li, F. Milletari, H. Roth, S. Albarqouni, S. Bakas, M. N. Galtier, B. A. Landman, K. H. Maier-Hein, S. Ourselin, M. J. Sheller, R. M. Summers, A. Trask, D. Xu, M. Baust, and M. J. Cardoso, "The future of digital health with federated learning," *CoRR*, vol. abs/2003.08119, 2020. [Online]. Available: https://arxiv.org/abs/2003.08119
- [2] C. Cadwalladr, "The cambridge analytica files," *The Guardian*, 2018. [Online]. Available: https://www.theguardian.com/news/series/ cambridge-analytica-files
- [3] F. T. Commission, "Equifax data breach," 2017.
 [Online]. Available: https://www.ftc.gov/enforcement/refunds/ equifax-data-breach-settlement
- [4] P. Voigt and A. von dem Bussche, Material Requirements. Cham: Springer International Publishing, 2017, pp. 87–140. [Online]. Available: https://doi.org/10.1007/978-3-319-57959-7_4
- [5] C. L. Information, "California consumer privacy act (ccpa)," 2018. [Online]. Available: https://leginfo.legislature.ca.gov/faces/ billTextClient.xhtml?bill_id=201720180AB375
- [6] H. B. McMahan, E. Moore, D. Ramage, S. Hampson, and B. A. y. Arcas, "Communication-Efficient Learning of Deep Networks from Decentralized Data," Jan. 2023, arXiv:1602.05629 [cs]. [Online]. Available: http://arxiv.org/abs/1602.05629
- [7] Q. Yang, Y. Liu, T. Chen, and Y. Tong, "Federated Machine Learning: Concept and Applications," Feb. 2019, arXiv:1902.04885 [cs]. [Online]. Available: http://arxiv.org/abs/1902.04885




Fig. 5. Heatmap showing MULTIKRUM and proposed method performance under a Random Noise attack (30% malicious clients) on the CIFAR-10 dataset. The proposed framework demonstrates robust detection capabilities, outperforming MULTIKRUM in complex settings.

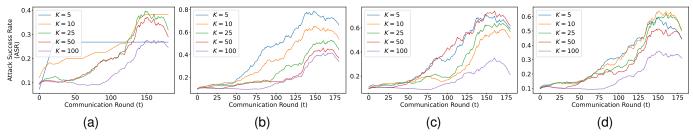


Fig. 6. Attack Success Rate (ASR) under varying numbers of benign training rounds (K) for different GAN methods. Subfigures (a)–(d) show the impact of K on the effectiveness of Backdoor attack for: (a) Fixed Threshold, (b) Adaptive (Mean), (c) Adaptive (Median), (d) Clustered GAN method. As K increases, the global model becomes more reliable, leading to a reduction in ASR. Results are shown for the CIFAR-10 dataset with 10% malicious clients.

- [8] V. Mothukuri, R. M. Parizi, S. Pouriyeh, Y. Huang, A. Dehghantanha, and G. Srivastava, "A survey on security and privacy of federated learning," *Future Generation Computer Systems*, vol. 115, pp. 619–640, Feb. 2021.
- [9] A. N. Bhagoji, S. Chakraborty, P. Mittal, and S. Calo, "Analyzing Federated Learning through an Adversarial Lens," in *Proceedings of the 36th International Conference on Machine Learning*. PMLR, May 2019, pp. 634–643, iSSN: 2640-3498.
- [10] E. Bagdasaryan, A. Veit, Y. Hua, D. Estrin, and V. Shmatikov, "How To Backdoor Federated Learning," Aug. 2019, arXiv:1807.00459 [cs]. [Online]. Available: http://arxiv.org/abs/1807.00459
- [11] C. Xie, K. Huang, P.-Y. Chen, and B. Li, "DBA: Distributed Backdoor Attacks against Federated Learning," in *International Conference on Learning Representations*, Sep. 2019.
- [12] X. Cao and N. Z. Gong, "MPAF: Model Poisoning Attacks to Federated Learning based on Fake Clients," May 2022, arXiv:2203.08669 [cs]. [Online]. Available: http://arxiv.org/abs/2203.08669

- [13] G. Baruch, M. Baruch, and Y. Goldberg, "A Little Is Enough: Circumventing Defenses For Distributed Learning," in Advances in Neural Information Processing Systems, vol. 32. Curran Associates, Inc., 2019.
- [14] M. Fang, X. Cao, J. Jia, and N. Z. Gong, "Local model poisoning attacks to byzantine-robust federated learning," in *Proceedings of the* 29th USENIX Conference on Security Symposium, ser. SEC'20. USA: USENIX Association, Aug. 2020, pp. 1623–1640.
- [15] V. Shejwalkar and A. Houmansadr, "Manipulating the Byzantine: Optimizing Model Poisoning Attacks and Defenses for Federated Learning," in *Proceedings 2021 Network and Distributed System Security Sympo*sium. Virtual: Internet Society, 2021.
- [16] E. Bagdasaryan and V. Shmatikov, "Blind Backdoors in Deep Learning Models," Feb. 2021, arXiv:2005.03823 [cs]. [Online]. Available: http://arxiv.org/abs/2005.03823
- [17] S. Li, E. Ngai, and T. Voigt, "Byzantine-Robust Aggregation in Federated Learning Empowered Industrial IoT," *IEEE Transactions* on Industrial Informatics, vol. 19, no. 2, pp. 1165–1175, Feb.

2023, conference Name: IEEE Transactions on Industrial Informatics. [Online]. Available: https://ieeexplore.ieee.org/document/9614992

- [18] D. Yin, Y. Chen, K. Ramchandran, and P. Bartlett, "Byzantine-Robust Distributed Learning: Towards Optimal Statistical Rates," Feb. 2021, arXiv:1803.01498 [cs, stat]. [Online]. Available: http: //arxiv.org/abs/1803.01498
- [19] E. M. E. Mhamdi, R. Guerraoui, and S. Rouault, "The Hidden Vulnerability of Distributed Learning in Byzantium," Jul. 2018, arXiv:1802.07927 [cs, stat]. [Online]. Available: http://arxiv.org/abs/ 1802.07927
- [20] K. Pillutla, S. M. Kakade, and Z. Harchaoui, "Robust Aggregation for Federated Learning," *IEEE Transactions on Signal Processing*, vol. 70, pp. 1142–1154, 2022.
- [21] X. Cao, M. Fang, J. Liu, and N. Z. Gong, "FLTrust: Byzantinerobust Federated Learning via Trust Bootstrapping," Apr. 2022, arXiv:2012.13995 [cs]. [Online]. Available: http://arxiv.org/abs/2012. 13995
- [22] Y. Zhao, J. Chen, J. Zhang, D. Wu, M. Blumenstein, and S. Yu, "Detecting and mitigating poisoning attacks in federated learning using generative adversarial networks," *Concurrency and Computation: Practice and Experience*, vol. 34, no. 7, p. e5906, Mar. 2022.
- [23] S. Li, Y. Cheng, W. Wang, Y. Liu, and T. Chen, "Learning to Detect Malicious Clients for Robust Federated Learning," Feb. 2020, arXiv:2002.00211 [cs]. [Online]. Available: http://arxiv.org/abs/2002. 00211
- [24] P. Rieger, T. D. Nguyen, M. Miettinen, and A.-R. Sadeghi, "DeepSight: Mitigating Backdoor Attacks in Federated Learning Through Deep Model Inspection," in *Proceedings 2022 Network and Distributed System Security Symposium*, 2022, arXiv:2201.00763 [cs]. [Online]. Available: http://arxiv.org/abs/2201.00763
- [25] P. Blanchard, E. M. El Mhamdi, R. Guerraoui, and J. Stainer, "Machine Learning with Adversaries: Byzantine Tolerant Gradient Descent," in *Advances in Neural Information Processing Systems*, vol. 30. Curran Associates, Inc., 2017.
- [26] Z. Zhang, X. Cao, J. Jia, and N. Z. Gong, "FLDetector: Defending Federated Learning Against Model Poisoning Attacks via Detecting Malicious Clients," Oct. 2022, arXiv:2207.09209 [cs]. [Online]. Available: http://arxiv.org/abs/2207.09209
- [27] S. Shen, S. Tople, and P. Saxena, "Auror: Defending against poisoning attacks in collaborative deep learning systems," in *Proceedings of the* 32nd Annual Conference on Computer Security Applications. Los Angeles California USA: ACM, Dec. 2016, pp. 508–519.
- [28] M. Mirza and S. Osindero, "Conditional generative adversarial nets," *CoRR*, vol. abs/1411.1784, 2014. [Online]. Available: http: //arxiv.org/abs/1411.1784
- [29] Z. Tian, L. Cui, J. Liang, and S. Yu, "A Comprehensive Survey on Poisoning Attacks and Countermeasures in Machine Learning," ACM Computing Surveys, vol. 55, no. 8, pp. 1–35, Aug. 2023.
- [30] G. Xia, J. Chen, C. Yu, and J. Ma, "Poisoning Attacks in Federated Learning: A Survey," *IEEE Access*, vol. 11, pp. 10708–10722, 2023, conference Name: IEEE Access.
- [31] Z. Sun, P. Kairouz, A. T. Suresh, and H. B. McMahan, "Can You Really Backdoor Federated Learning?" Dec. 2019, arXiv:1911.07963 [cs, stat]. [Online]. Available: http://arxiv.org/abs/1911.07963
- [32] Y. Gao, B. G. Doan, Z. Zhang, S. Ma, J. Zhang, A. Fu, S. Nepal, and H. Kim, "Backdoor Attacks and Countermeasures on Deep Learning: A Comprehensive Review," Aug. 2020, arXiv:2007.10760 [cs]. [Online]. Available: http://arxiv.org/abs/2007.10760
- [33] Y. Liu, X. Ma, J. Bailey, and F. Lu, "Reflection Backdoor: A Natural Backdoor Attack on Deep Neural Networks," Jul. 2020, arXiv:2007.02343 [cs]. [Online]. Available: http://arxiv.org/abs/2007. 02343
- [34] X. Chen, C. Liu, B. Li, K. Lu, and D. Song, "Targeted Backdoor Attacks on Deep Learning Systems Using Data Poisoning," Dec. 2017, arXiv:1712.05526 [cs]. [Online]. Available: http://arxiv.org/abs/1712. 05526
- [35] G. Sun, Y. Cong, J. Dong, Q. Wang, and J. Liu, "Data Poisoning Attacks on Federated Machine Learning," Apr. 2020, arXiv:2004.10020 [cs]. [Online]. Available: http://arxiv.org/abs/2004.10020
- [36] S. Li, E. C.-H. Ngai, and T. Voigt, "An Experimental Study of Byzantine-Robust Aggregation Schemes in Federated Learning," *IEEE Transactions on Big Data*, pp. 1–13, 2023.
- [37] Y. Chen, L. Su, and J. Xu, "Distributed Statistical Machine Learning in Adversarial Settings: Byzantine Gradient Descent," *Proceedings of the* ACM on Measurement and Analysis of Computing Systems, vol. 1, no. 2, pp. 1–25, Dec. 2017.

- [38] J. MacQueen *et al.*, "Some methods for classification and analysis of multivariate observations," in *Proceedings of the fifth Berkeley symposium on mathematical statistics and probability*, vol. 1, no. 14. Oakland, CA, USA, 1967, pp. 281–297.
- [39] C. Fung, C. J. M. Yoon, and I. Beschastnikh, "The Limitations of Federated Learning in Sybil Settings," in 23rd International Symposium on Research in Attacks, Intrusions and Defenses (RAID 2020), 2020, pp. 301–316.
- [40] T. D. Nguyen, P. Rieger, H. Chen, H. Yalame, H. Möllering, H. Fereidooni, S. Marchal, M. Miettinen, A. Mirhoseini, S. Zeitouni, F. Koushanfar, A.-R. Sadeghi, and T. Schneider, "FLAME: Taming Backdoors in Federated Learning (Extended Version 1)," Aug. 2023, arXiv:2101.02281 [cs]. [Online]. Available: http://arxiv.org/abs/2101. 02281
- [41] X. Mu, K. Cheng, Y. Shen, X. Li, Z. Chang, T. Zhang, and X. Ma, "Fed-DMC: Efficient and Robust Federated Learning via Detecting Malicious Clients," *IEEE Transactions on Dependable and Secure Computing*, vol. 21, no. 6, pp. 5259–5274, Nov. 2024.
- [42] L. Deng, "The mnist database of handwritten digit images for machine learning research [best of the web]," *IEEE Signal Processing Magazine*, vol. 29, no. 6, pp. 141–142, 2012.
- [43] H. Xiao, K. Rasul, and R. Vollgraf. (2017) Fashion-mnist: a novel image dataset for benchmarking machine learning algorithms.
- [44] A. Krizhevsky and G. Hinton, "Learning multiple layers of features from tiny images," University of Toronto, Toronto, Ontario, Tech. Rep. 0, 2009. [Online]. Available: https://www.cs.toronto.edu/~kriz/ learning-features-2009-TR.pdf
- [45] Y. Lecun, L. Bottou, Y. Bengio, and P. Haffner, "Gradient-based learning applied to document recognition," *Proceedings of the IEEE*, vol. 86, no. 11, pp. 2278–2324, 1998.
- [46] K. He, X. Zhang, S. Ren, and J. Sun, "Deep residual learning for image recognition," *CoRR*, vol. abs/1512.03385, 2015. [Online]. Available: http://arxiv.org/abs/1512.03385
- [47] K. Zhang, G. Tao, Q. Xu, S. Cheng, S. An, Y. Liu, S. Feng, G. Shen, P.-Y. Chen, S. Ma, and X. Zhang, "FLIP: A Provable Defense Framework for Backdoor Mitigation in Federated Learning," Feb. 2023, arXiv:2210.12873 [cs]. [Online]. Available: http://arxiv.org/abs/2210. 12873
- [48] S. P. Karimireddy, L. He, and M. Jaggi, "Learning from History for Byzantine Robust Optimization," Jun. 2021, arXiv:2012.10333 [cs, math, stat]. [Online]. Available: http://arxiv.org/abs/2012.10333
- [49] V. Shejwalkar, A. Houmansadr, P. Kairouz, and D. Ramage, "Back to the Drawing Board: A Critical Evaluation of Poisoning Attacks on Production Federated Learning," Dec. 2021, arXiv:2108.10241 [cs]. [Online]. Available: http://arxiv.org/abs/2108.10241
- [50] T. D. Nguyen, P. Rieger, H. Chen, H. Yalame, H. Möllering, H. Fereidooni, S. Marchal, M. Miettinen, A. Mirhoseini, S. Zeitouni, F. Koushanfar, A.-R. Sadeghi, and T. Schneider, "{FLAME}: Taming Backdoors in Federated Learning," in *31st USENIX Security Symposium (USENIX Security 22)*, 2022, pp. 1415–1432.
- [51] H. Zhang, J. Jia, J. Chen, L. Lin, and D. Wu, "A3FL: Adversarially Adaptive Backdoor Attacks to Federated Learning," Advances in Neural Information Processing Systems, vol. 36, pp. 61 213–61 233, Dec. 2023.

APPENDIX A Detailed Experimental Setup

A. Training Hyperparameters

For all experiments, local training is performed using Stochastic Gradient Descent (SGD) with L2 regularization, Nesterov momentum ($\lambda = 0.9$), and a weight decay of 1×10^{-4} . A static learning rate of 0.01 is used throughout the training process. Benign clients train for 10 epochs with a batch size of 128. The training configurations for malicious clients vary and are described in the following section.

B. Attack Details

We evaluate the robustness of our framework against four types of poisoning attacks: Random Noise, Sign Flipping, Label Flipping, and Backdoor attacks. Below, we provide details on the implementation of each attack:

1) **Random Noise Attack**: Malicious clients add noise sampled from a Uniform Distribution ($\mu = 0, \sigma = 0.5$) to their model updates before submitting them to the server. This attack aims to disrupt the global model's convergence by introducing random perturbations. To maximize their impact, all malicious clients submit the same perturbed update to the server.

2) Sign Flipping Attack: This attack destabilizes the global model by reversing and scaling the direction of gradient updates. Malicious clients flip the signs of their model updates and multiply them by a scaling factor γ before submission. Specifically, malicious clients submit the following:

$$M_i^{\prime(t)} = -\gamma \times M_i^{(t)} \tag{6}$$

In our experiments, we set $\gamma = 5.0$ to amplify the impact of the Sign Flipping attack.

3) Label Flipping Attack: During local training, malicious clients flip the labels of a subset of training samples (e.g., changing label 0 to 9 in MNIST). This attack aims to degrade the global model's accuracy by introducing incorrect label information. In our experiments, we rotate all labels (e.g., $0 \rightarrow 1, 1 \rightarrow 2$, and so on). To further amplify their impact, malicious clients scale their model updates by a factor of $\gamma = 4.0$ before submission.

4) **Backdoor Attack:** Malicious clients embed a backdoor trigger (a specific pixel pattern) into a subset of training samples and relabel them to a target class. During testing, the presence of the trigger causes the model to misclassify inputs as the target class. In our implementation, the trigger consists of two sets of parallel horizontal lines (each 7 pixels in width and 1 pixel in height), resembling a double equal sign (==). The lines are positioned with a 1-pixel gap between them and a 2-pixel gap from the top and left edges of the image. For our experiments, we set the target class to 2, relabeling samples from class 0 to class 2.

The adversary carrying out the backdoor attack employs a two-fold training strategy:

1) **Initial Training**: The global model is trained using only triggered samples, resulting in a high Attack Success Rate (ASR) but low Main Task Accuracy (ACC).

2) **Realignment Training**: The adversary then fine-tunes the model using a mix of triggered and clean samples to restore ACC while maintaining a high ASR.

In our experiments, each sub-training phase is performed for 5 local epochs.

Appendix B

ADDITIONAL RESULTS

Tables V, VI, and VII present the True Positive Rate (TPR) and True Negative Rate (TNR) results for scenarios with 10%, 20%, and 30% malicious clients, respectively. These results are evaluated under both IID ($\alpha = 1.0$) and non-IID ($\alpha = 0.5$) data distributions across all attack types.

In addition to the heatmaps presented in the main body, we include **14 additional heatmaps** in this appendix to provide a comprehensive view of the detection performance under various settings. Figures 7–20 showcase the results for different datasets (MNIST, CIFAR-10), attack types (Sign-Flipping, Label-Flipping, Backdoor, Random Noise), and proportions of malicious clients (10%, 30%). These heatmaps highlight the robustness of our proposed framework in identifying malicious updates while preserving benign ones across diverse scenarios. **Supplementary Material**: The full set of heatmaps for all datasets, attack types, and malicious client proportions is available as supplementary materials.

					$\alpha =$: 1.0							$\alpha =$	0.5			
	Baseline	R	N	L	F	S	F	В	K	R	N	L	/F	S	F	В	K
		TPR	TNR	TPR	TNR	TPR	TNR	TPR	TNR	TPR	TNR	TPR	TNR	TPR	TNR	TPR	TNR
TSINM	MultiKrum GAN (Fixed Threshold) GAN (Clustered) GAN (Adaptive: Median) GAN (Adaptive: Mixed-1) GAN (Adaptive: Mixed-2)	$\begin{array}{c} 0.64 \\ 1.00 \\ 1.00 \\ 1.00 \\ 1.00 \\ 1.00 \\ 1.00 \end{array}$	0.95 1.00 0.95 0.57 0.57 0.90	0.64 1.00 0.92 1.00 1.00 1.00	0.95 1.00 0.95 0.57 0.57 0.91	0.64 1.00 0.78 1.00 1.00 0.98	0.95 1.00 0.94 0.57 0.57 0.90	$\begin{array}{c} 0.15 \\ 0.00 \\ 0.45 \\ 1.00 \\ 1.00 \\ 1.00 \end{array}$	0.91 1.00 0.90 0.57 0.57 0.90	0.64 1.00 1.00 1.00 1.00 1.00	0.95 0.99 0.94 0.57 0.57 0.91	0.63 1.00 0.93 1.00 1.00 1.00	0.95 1.00 0.95 0.57 0.57 0.91	0.64 1.00 0.78 1.00 1.00 1.00	0.95 1.00 0.88 0.57 0.57 0.92	$\begin{array}{c} 0.07 \\ 0.03 \\ 0.35 \\ 1.00 \\ 1.00 \\ 0.98 \end{array}$	0.90 1.00 0.90 0.57 0.57 0.89
FMNIST	MultiKrum GAN (Fixed Threshold) GAN (Clustered) GAN (Adaptive: Median) GAN (Adaptive: Mixed-1) GAN (Adaptive: Mixed-2)	$\begin{array}{c} 0.64 \\ 1.00 \\ 1.00 \\ 1.00 \\ 1.00 \\ 1.00 \\ 1.00 \end{array}$	0.95 0.97 0.95 0.57 0.57 0.91	0.64 1.00 0.94 1.00 1.00 1.00	0.95 0.99 0.94 0.57 0.57 0.90	0.61 1.00 1.00 1.00 1.00	0.95 0.98 0.57 0.57 0.91	0.01 0.01 0.22 0.97 0.81 0.48	0.89 0.97 0.88 0.57 0.55 0.81	0.64 1.00 1.00 1.00 1.00 1.00	0.95 0.95 0.94 0.57 0.57 0.88	0.64 1.00 0.90 1.00 1.00 1.00	0.95 0.98 0.93 0.57 0.57 0.91	0.46 1.00 0.84 1.00 1.00 1.00	0.93 0.97 0.95 0.57 0.57 0.91	0.00 0.04 0.21 0.98 0.98 0.90	0.89 0.98 0.88 0.57 0.57 0.84
CIFAR-10	MULTIKRUM GAN (FIXED THRESHOLD) GAN (CLUSTERED) GAN (ADAPTIVE: MEDIAN) GAN (ADAPTIVE: MIXED-1) GAN (ADAPTIVE: MIXED-2)	$0.64 \\ 1.00 \\ 1.00 \\ 1.00 \\ 1.00 \\ 1.00 \\ 1.00$	0.95 0.98 0.87 0.60 0.60 0.83	0.64 1.00 1.00 1.00 1.00 1.00	0.95 0.97 0.88 0.60 0.60 0.83	0.64 1.00 1.00 1.00 1.00 1.00	0.95 0.97 0.87 0.60 0.59 0.82	0.00 0.01 0.07 0.12 0.13 0.08	0.89 0.97 0.70 0.52 0.51 0.58	0.64 1.00 1.00 1.00 1.00 1.00	0.95 0.97 0.86 0.60 0.60 0.82	0.64 1.00 1.00 1.00 1.00 1.00	0.95 0.98 0.87 0.60 0.59 0.83	0.64 1.00 1.00 1.00 1.00 1.00	0.95 0.97 0.88 0.60 0.59 0.82	$\begin{array}{c} 0.00 \\ 0.03 \\ 0.04 \\ 0.30 \\ 0.08 \\ 0.13 \end{array}$	0.89 0.96 0.68 0.53 0.50 0.58

TABLE VResults showing True Positive Rate (TPR) and True Negative Rate (TNR) for both IID ($\alpha = 1.0$) and non-IID ($\alpha = 0.5$) dataDISTRIBUTIONS UNDER VARIOUS ATTACKS WITH 10% MALICIOUS CLIENTS.

TABLE VIResults showing True Positive Rate (TPR) and True Negative Rate (TNR) for both IID ($\alpha = 1.0$) and non-IID ($\alpha = 0.5$) dataDISTRIBUTIONS UNDER VARIOUS ATTACKS WITH 20% MALICIOUS CLIENTS.

					$\alpha =$: 1.0							$\alpha =$	0.5			
	Baseline	R	N	LF		S	SF		BK		N	LF		SF		В	K
		TPR	TNR	TPR	TNR	TPR	TNR	TPR	TNR	TPR	TNR	TPR	TNR	TPR	TNR	TPR	TNR
MNIST	MULTIKRUM GAN (FIXED THRESHOLD) GAN (CLUSTERED) GAN (ADAPTIVE: MEDIAN) GAN (ADAPTIVE: MIXED-1) GAN (ADAPTIVE: MIXED-2)	$\begin{array}{c} 0.28 \\ 1.00 \\ 1.00 \\ 0.99 \\ 1.00 \\ 1.00 \end{array}$	0.82 1.00 0.98 0.65 0.65 0.96	0.73 1.00 0.87 0.99 0.99 0.99	0.93 1.00 0.96 0.65 0.65 0.96	0.74 1.00 0.65 0.99 0.99 0.92	0.93 1.00 0.79 0.65 0.65 0.93	0.06 0.01 0.12 0.99 1.00 0.97	0.77 0.99 0.88 0.65 0.65 0.95	0.26 1.00 1.00 0.99 1.00 1.00	0.81 0.99 0.98 0.65 0.65 0.96	0.69 1.00 0.62 0.99 1.00 0.99	0.92 1.00 0.79 0.65 0.65 0.96	0.74 1.00 0.92 0.99 0.99 0.99	0.93 1.00 0.93 0.65 0.65 0.93	0.06 0.01 0.09 0.99 0.99 0.98	$\begin{array}{c} 0.77 \\ 1.00 \\ 0.86 \\ 0.65 \\ 0.65 \\ 0.95 \end{array}$
FMNIST	MULTIKRUM GAN (FIXED THRESHOLD) GAN (CLUSTERED) GAN (ADAPTIVE: MEDIAN) GAN (ADAPTIVE: MIXED-1) GAN (ADAPTIVE: MIXED-2)	0.26 1.00 1.00 0.99 1.00 0.99	0.81 0.99 0.98 0.64 0.65 0.95	0.72 1.00 0.86 0.99 1.00 0.98	0.92 0.99 0.95 0.65 0.65 0.95	0.24 1.00 0.88 0.99 0.99 0.97	0.81 0.99 0.95 0.65 0.65 0.97	$\begin{array}{c} 0.01 \\ 0.01 \\ 0.09 \\ 0.37 \\ 0.32 \\ 0.06 \end{array}$	0.75 0.99 0.85 0.50 0.48 0.77	0.27 1.00 0.99 0.99 1.00 1.00	0.82 0.98 0.98 0.65 0.65 0.97	0.71 1.00 0.91 0.99 1.00 1.00	0.92 0.97 0.65 0.65 0.96	0.74 1.00 0.78 0.99 0.99 0.98	0.93 0.98 0.95 0.65 0.65 0.93	0.00 0.01 0.06 0.91 0.80 0.15	0.75 0.98 0.86 0.63 0.60 0.79
CIFAR-10	MULTIKRUM GAN (FIXED THRESHOLD) GAN (CLUSTERED) GAN (ADAPTIVE: MEDIAN) GAN (ADAPTIVE: MIXED-1) GAN (ADAPTIVE: MIXED-2)	0.72 1.00 1.00 0.99 1.00 1.00	0.92 0.97 0.96 0.67 0.67 0.94	0.73 1.00 1.00 0.99 1.00 1.00	0.92 0.97 0.96 0.67 0.67 0.94	0.74 1.00 1.00 0.99 1.00 1.00	0.92 0.98 0.95 0.67 0.67 0.94	$\begin{array}{c} 0.00 \\ 0.01 \\ 0.01 \\ 0.04 \\ 0.05 \\ 0.01 \end{array}$	0.75 0.97 0.62 0.45 0.45 0.51	0.72 1.00 1.00 0.99 1.00 1.00	0.92 0.97 0.95 0.67 0.67 0.94	0.72 1.00 1.00 0.99 1.00 1.00	0.92 0.97 0.96 0.67 0.67 0.94	0.74 1.00 1.00 0.99 1.00 1.00	0.92 0.98 0.95 0.67 0.67 0.94	0.00 0.02 0.01 0.02 0.09 0.02	$\begin{array}{c} 0.75 \\ 0.97 \\ 0.64 \\ 0.45 \\ 0.45 \\ 0.50 \end{array}$

TABLE VIIResults showing True Positive Rate (TPR) and True Negative Rate (TNR) for both IID ($\alpha = 1.0$) and non-IID ($\alpha = 0.5$) dataDISTRIBUTIONS UNDER VARIOUS ATTACKS WITH 30% MALICIOUS CLIENTS.

					$\alpha =$: 1.0				$\alpha = 0.5$								
	Baseline	R	N	LF		S	F	В	K	RN		LF		SF		В	K	
		TPR	TNR	TPR	TNR	TPR	TNR	TPR	TNR	TPR	TNR	TPR	TNR	TPR	TNR	TPR	TNR	
MNIST	MULTIKRUM GAN (FIXED THRESHOLD) GAN (CLUSTERED) GAN (ADAPTIVE: MEDIAN) GAN (ADAPTIVE: MIXED-1) GAN (ADAPTIVE: MIXED-2)	$\begin{array}{c} 0.30 \\ 1.00 \\ 1.00 \\ 0.98 \\ 1.00 \\ 1.00 \end{array}$	0.70 1.00 0.99 0.73 0.73 0.99	0.75 1.00 0.86 0.74 0.97 0.96	0.89 1.00 0.98 0.63 0.73 0.97	0.80 1.00 0.84 0.81 0.98 0.96	0.91 1.00 0.99 0.66 0.73 0.98	0.02 0.02 0.05 0.67 0.93 0.08	0.58 1.00 0.86 0.60 0.71 0.76	0.47 1.00 1.00 0.98 1.00 1.00	0.77 0.99 1.00 0.73 0.73 0.98	0.74 1.00 0.65 0.96 0.91 0.97	0.88 1.00 0.81 0.73 0.70 0.98	0.77 1.00 0.82 0.98 0.98 0.84	0.90 1.00 0.99 0.73 0.73 0.91	0.01 0.01 0.08 0.75 0.74 0.08	0.58 1.00 0.86 0.64 0.63 0.77	
FMNIST	MULTIKRUM GAN (FIXED THRESHOLD) GAN (CLUSTERED) GAN (ADAPTIVE: MEDIAN) GAN (ADAPTIVE: MIXED-1) GAN (ADAPTIVE: MIXED-2)	0.33 1.00 1.00 0.98 1.00 1.00	0.71 0.99 0.99 0.73 0.73 0.99	0.76 1.00 0.90 0.97 0.99 0.98	0.89 0.99 0.98 0.73 0.73 0.98	0.77 1.00 0.76 0.97 0.98 0.99	0.90 0.99 0.93 0.73 0.73 0.08	$\begin{array}{c} 0.00 \\ 0.00 \\ 0.01 \\ 0.20 \\ 0.16 \\ 0.02 \end{array}$	0.58 0.96 0.82 0.41 0.39 0.70	0.42 1.00 1.00 0.98 1.00 0.99	0.75 0.98 1.00 0.73 0.73 0.97	0.71 1.00 0.83 0.83 0.75 0.99	0.87 0.98 0.97 0.67 0.62 0.98	0.79 1.00 0.69 0.98 0.98 0.95	0.91 0.96 0.93 0.73 0.73 0.95	0.00 0.01 0.26 0.28 0.05	0.58 0.96 0.82 0.43 0.44 0.75	
CIFAR-10	MULTIKRUM GAN (FIXED THRESHOLD) GAN (CLUSTERED) GAN (ADAPTIVE: MEDIAN) GAN (ADAPTIVE: MIXED-1) GAN (ADAPTIVE: MIXED-2)	0.71 1.00 1.00 0.98 1.00 1.00	0.86 0.97 0.99 0.75 0.75 0.98	0.75 1.00 1.00 0.98 1.00 1.00	0.87 0.97 0.99 0.75 0.75 0.98	0.81 1.00 1.00 0.98 1.00 0.99	0.90 0.98 0.99 0.75 0.75 0.98	0.00 0.01 0.01 0.03 0.03 0.01	0.59 0.95 0.63 0.39 0.38 0.43	0.72 1.00 1.00 0.98 1.00 1.00	0.86 0.97 0.99 0.75 0.75 0.98	0.75 1.00 1.00 0.98 1.00 0.99	0.87 0.98 0.99 0.75 0.75 0.97	0.81 1.00 1.00 0.98 1.00 0.99	0.90 0.97 0.99 0.75 0.75 0.98	0.00 0.01 0.02 0.03 0.05 0.03	0.59 0.96 0.59 0.38 0.38 0.45	

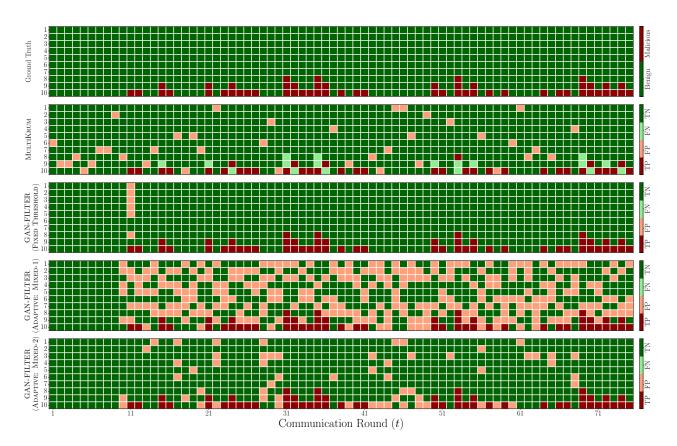


Fig. 7. Heatmap showing detection performance for the Sign-Flipping attack on the MNIST dataset under non-IID ($\alpha = 0.5$) conditions with 10% malicious clients.



Fig. 8. Heatmap illustrating detection performance for the Sign-Flipping attack on the CIFAR-10 dataset under non-IID ($\alpha = 0.5$) conditions with 10% malicious clients.




Fig. 9. Heatmap comparing detection performance for the Sign-Flipping attack on the MNIST dataset under non-IID ($\alpha = 0.5$) conditions with 30% malicious clients.




Fig. 10. Heatmap showcasing detection performance for the Sign-Flipping attack on the CIFAR-10 dataset under non-IID ($\alpha = 0.5$) conditions with 30% malicious clients.

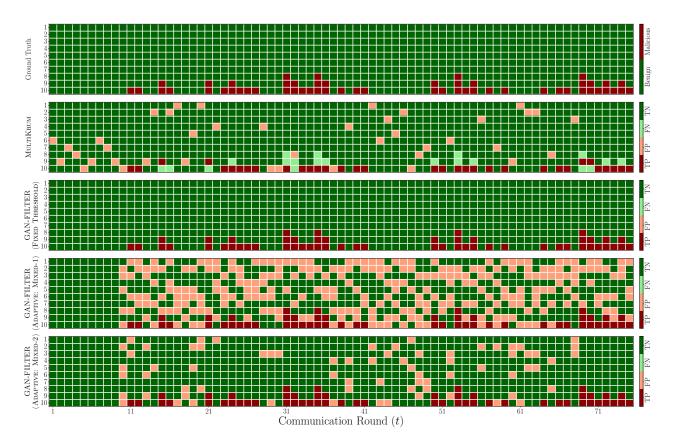


Fig. 11. Heatmap depicting detection performance for the Label-Flipping attack on the MNIST dataset under non-IID ($\alpha = 0.5$) conditions with 10% malicious clients.



Fig. 12. Heatmap showing detection performance for the Label-Flipping attack on the CIFAR-10 dataset under non-IID ($\alpha = 0.5$) conditions with 10% malicious clients.



Fig. 13. Heatmap illustrating detection performance for the Label-Flipping attack on the MNIST dataset under non-IID ($\alpha = 0.5$) conditions with 30% malicious clients.

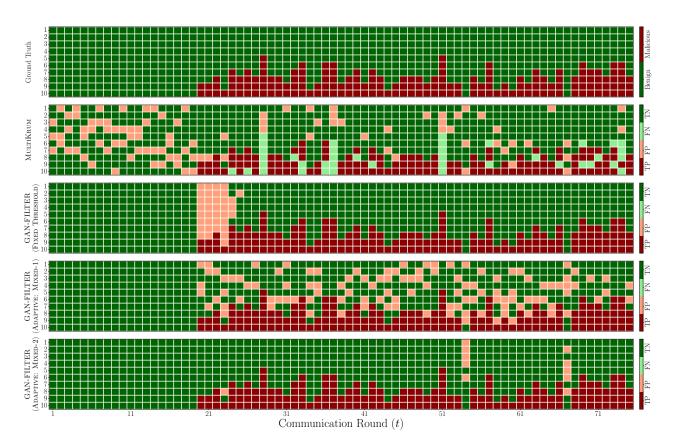


Fig. 14. Heatmap comparing detection performance for the Label-Flipping attack on the CIFAR-10 dataset under non-IID ($\alpha = 0.5$) conditions with 30% malicious clients.

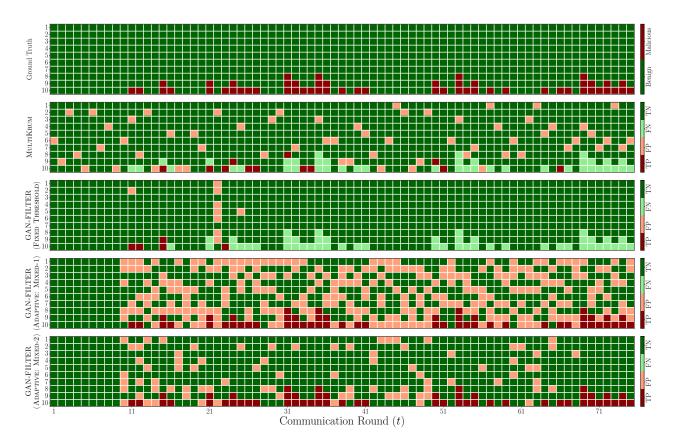


Fig. 15. Heatmap showcasing detection performance for the Backdoor attack on the MNIST dataset under non-IID ($\alpha = 0.5$) conditions with 10% malicious clients.

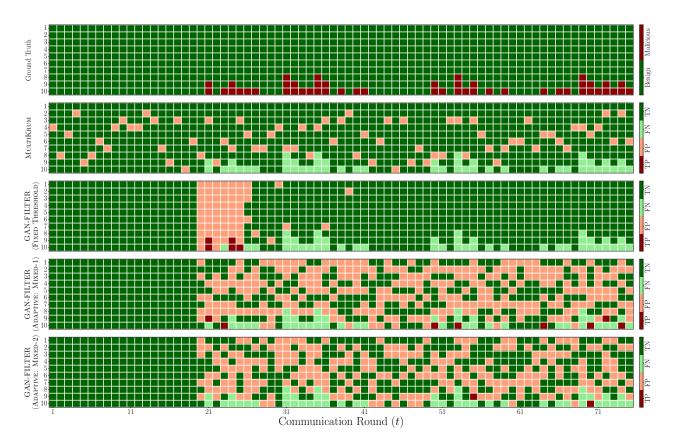


Fig. 16. Heatmap depicting detection performance for the Backdoor attack on the CIFAR-10 dataset under non-IID ($\alpha = 0.5$) conditions with 10% malicious clients.

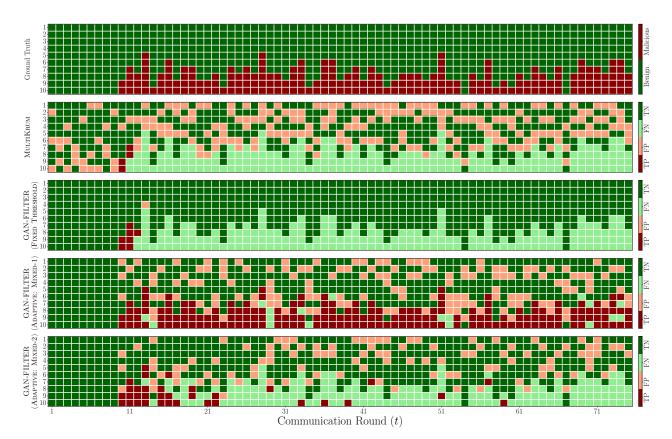


Fig. 17. Heatmap showing detection performance for the Backdoor attack on the MNIST dataset under non-IID ($\alpha = 0.5$) conditions with 30% malicious clients.

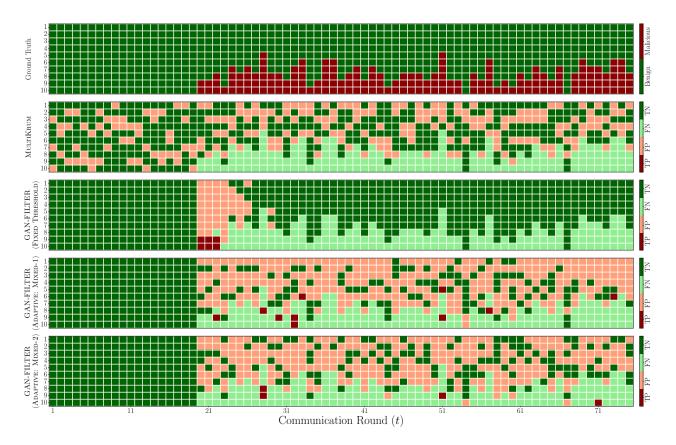


Fig. 18. Heatmap illustrating detection performance for the Backdoor attack on the CIFAR-10 dataset under non-IID ($\alpha = 0.5$) conditions with 30% malicious clients.

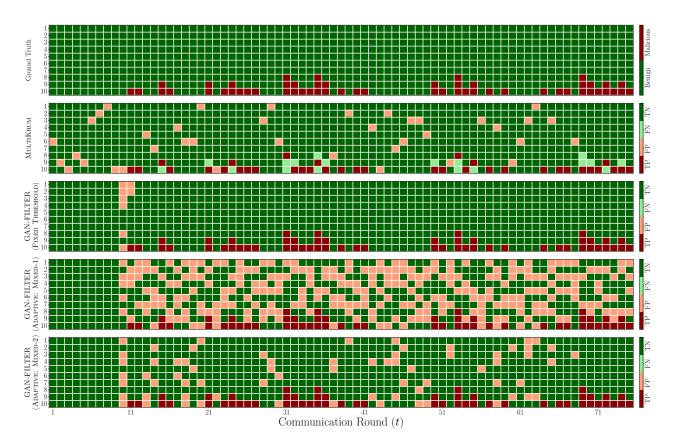


Fig. 19. Heatmap comparing detection performance for the Random Noise attack on the MNIST dataset under non-IID ($\alpha = 0.5$) conditions with 10% malicious clients.

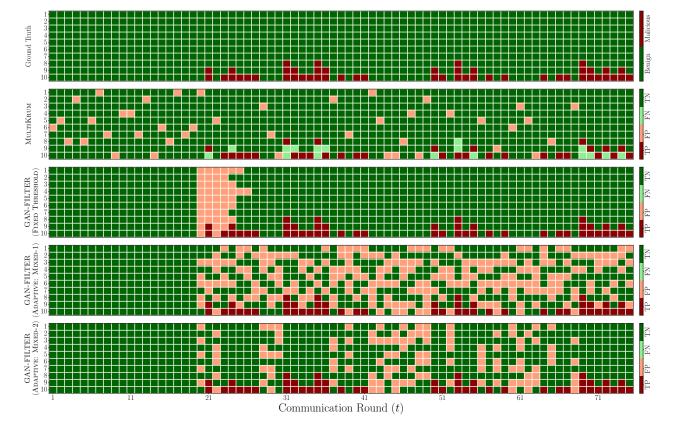


Fig. 20. Heatmap showcasing detection performance for the Random Noise attack on the CIFAR-10 dataset under non-IID ($\alpha = 0.5$) conditions with 10% malicious clients.