Insights into the Long-term behavior of the optical

polarization from the blazar 1ES 1959+650

K. K. Singh^{1,2*}, A. Singh², A. Tolamatti^{1,2}, P. J. Meintjes³, K. K. Yadav^{1,2}

^{1*}Astrophysical Sciences Division, Bhabha Atomic Research Centre, Mumbai, 400085, India.

²Homi Bhabha National Institute, Mumbai, 400094, India. ³Department of Physics, University of the Free State, Bloemfontein,

9300, South Africa.

*Corresponding author(s). E-mail(s): kksastro@barc.gov.in;

Abstract

A high degree of linear polarization measured in the optical emission is an important observational feature of blazars. It provides strong evidence of the presence of relativistic particles and magnetic field ordering in the non-thermal emission regions of blazars owing to the synchrotron nature of low energy radiation. Thus, the polarization studies of blazars are emerging as a promising approach to probe the particle acceleration and the physical processes involved in their broadband emission. In this work, we investigate the behavior of the optical polarization of the blazar 1ES 1959+650 measured over a decade using the spectropolarimetry (SPOL) at the Steward Observatory. We use measurements of the degree of linear polarization and angle of polarization in the wavelength range 500 - 700 nm available during the period October 1, 2008 and June 30, 2018 (MJD 54739 - 58299) from the SPOL observations. Near simultaneous photometry data in the R and V bands are also used to study the optical emission from the source. The maximum degree of linear polarization, measured as $\sim 8.5\%$, is significantly larger than the long term average value of $\sim 4.6\%$. Analysis of the light curves indicates that the optical emission from the blazar 1ES 1959+650 is highly variable and variability in the degree of linear polarization can be quantified by a fractional variability amplitude of $\sim 39\%$ over the period of about ten years. Long term optical emission in the R and V bands is very weakly anti-correlated with the degree of linear polarization. Modelling of the polarization due to the

synchrotron emission suggests that the observed degree of linear polarization can be broadly reproduced by a power law distribution of relativistic electrons gyrating in a spherical emission region permeated with chaotic and ordered magnetic fields. Variation in the measured degree of polarization may be attributed to the interplay between the two magnetic field components in the emission region. The effect of stellar emission from the host galaxy of the blazar 1ES 1959+650 on the degree of synchrotron polarization originating from the jet is also discussed.

Keywords: Blazars, Optical, Radiation Mechanism, Polarization

1 Introduction

The phenomenon of blazars in the extragalactic universe is generally described by the accretion of matter onto a supermassive black hole and occurrence of a pair of oppositely directed sub-parsec to megaparsec scale jets with one of them pointing along the line of sight of the observer (Urry and Padovani, 1995; Padovani et al, 2017; Saikia, 2022). These jets are characterized as the relativistic plasma outflows either in the continuous manner or in the form of discrete blobs originating from the vicinity of the black hole located at the center of the host galaxy. The azimuthal component of an initially poloidal magnetic field, caused by the accretion process, plays an important role in the formation of the relativistic jets (Blandford and Znajek, 1977; Tchekhovskoy and Bromberg, 2016; Chen et al, 2023b,a). This suggests that a helical magnetic field, ordered at parsec-scale distances, should be present in the jet. As a result, the blazar jets are observed to be the most powerful and persistent emitters of the non-thermal radiation in the universe (Blandford et al, 2019). The radiation, originating from the blazar jets, is relativistically beamed towards the observer at Earth and spans over the entire electromagnetic spectrum ranging from low-frequency radio to very high energy (VHE, above 100 GeV) γ -rays (Urry and Padovani, 1995; Blandford and Rees, 1978; Aharonian et al, 2008). The broadband emission of the blazars exhibits some extreme observational properties such as the sudden flaring episodes with rapid and high amplitude flux variability at the diverse timescales ranging from minutes to years,

strong and variable polarization, sharp variations in the polarization angle on different timescales, and superluminal motion (Moore and Stockman, 1981; Romero et al, 2000; Zhang and Fan, 2008; Abdo et al, 2010; Singh et al, 2015, 2018, 2019a; Hovatta and Lindfors, 2019; Raiteri et al, 2019; Singh et al, 2020; Raiteri and Villata, 2021; Yang et al, 2022).

The origin of strong linear polarization up to $\sim 30\%$ (theoretically expected maximum value $\sim 70\%$), measured in the radio and optical wavebands from a number of blazars is attributed to the synchrotron emission of relativistic electrons in a partially ordered jet magnetic field (Westfold, 1959; Mead et al, 1990; Zhang et al, 2014; Fraija et al, 2017; Agudo et al, 2018; Singh et al, 2019c; Blinov et al, 2021). The acceleration of electrons or other massive charge particles to the relativistic energies in the blazar jets is not fully understood and still remains an open problem. However, it is assumed that the particle acceleration is related to the jet magnetic field and can be probed through the polarization studies. The shock propagation through a turbulent medium having random magnetic field, change in blazar jet speed in a helical magnetic field, and relative orientation of the jets are among the popular hypotheses generally invoked to explain the observed features in the polarization light curves of blazars (Marscher, 2014; Lyutikov and Kravchenko, 2017). The broadband non-thermal emission is calculated by taking into account the escape, radiative cooling and injection of the relativistic electrons in emission region, which is generally assumed to be compact single or multizone blobs (with different geometry like spherical, cylindrical, conical etc.) close to the base of the jet and moving relativistically along the jet. Single zone models, based on the relativistic electrons, have been greatly successful in reproducing the broadband spectral energy distributions (SEDs) of the blazars, however, existence of more than one emission region in the jet is also invoked in a few blazars with the peculiar observational properties. 1ES 1959+650 is among a few blazars with such peculiar characteristics. This source has been a potential object for the case study

to explain the broadband SED measured at several occasions using one as well as two-zone models in recent times (MAGIC Collaboration et al, 2020; Sahu et al, 2021; Ghosal et al, 2022).

1ES 1959+650 is a well studied nearby blazar located at a redshift of z = 0.048(de Vaucouleurs et al, 1991; Perlman et al, 1996). It was first detected in the radio at 4.85 GHz and in the X-ray band in early 1990s (Gregory and Condon, 1991; Elvis et al, 1992). With its first detection of the VHE γ -rays in 1998, it belongs to the early group of the TeV emitting blazars (Nishiyama, 1999; Holder et al, 2003). This source has undergone numerous flaring activities at TeV (Aharonian et al, 2003; Krawczynski et al, 2004; Aliu et al, 2014) and X-ray energies with a significant variation in the Xray spectrum during the enhanced emission state (Albert et al. 2006; Tagliaferri et al. 2008; Aliu et al, 2013; Kapanadze et al, 2016; Kaur et al, 2017; Patel et al, 2018; Chandra et al, 2021). The correlation between the X-ray integral flux and spectral index suggested a harder-when-brighter behaviour which is an observed feature of most of the blazars (Hayashida et al, 2015; Singh et al, 2019a). The features derived from long-term multi-wavelength observations (Acero et al, 2015; Ajello et al, 2017; Patel et al, 2018) place 1ES 1959+650 among the extremely high synchrotron-peaked blazar candidates with hard γ -ray spectra (Costamante et al, 2018; Singh et al, 2019b). Apart from the unusual emission properties of the electromagnetic radiation, 1ES 1959+650 is also considered as a potential blazar candidate source of the astrophysical neutrinos (Halzen and Hooper, 2005; Aartsen et al, 2019). In the present work, we focus on its long-term optical polarization behaviour using the archival data. The structure of paper is as follows. In Section 2, description of the data set used in this work is given. Results are presented and discussed in detail in Section 3 followed by conclusion in Section 4.

2 Data Set

In this work, we have used the archival data available from the optical and radio observations of the blazar 1ES 1959+650 during the period from October 1, 2008 to June 30, 2018 (MJD 54739-58299). These data have been publicly provided under the *Multi-wavelength Observing - Support Programs*¹ to help the *Fermi* science objectives. Data on the measurements of the optical linear polarization of the source in the wavelength range of $\lambda = 500$ -700 nm are obtained from the Spectro-Polarimeter (SPOL) at the Steward Observatory of the University of Arizona². The SPOL monitoring program has intent to provide photometry and polarimetry measurements of the optical emission from the high energy γ -ray bright blazars (Smith et al, 2009). The polarimeter in the SPOL has a dual beam design incorporating a full aperture Wollaston prism and rotating achromatic waveplates (Schmidt et al, 1992). A $\lambda/2$ waveplate is employed to measure the broadband linear polarization at a wavelength resolution of ~ 2 nm. Primary data products of the spectropolarimetry are the normalized Stokes parameters q and u with their errors following a normal distribution. The degree of optical linear polarization (φ) are given by

$$P(\%) = 100 \times \sqrt{q^2 + u^2}$$
(1)

and

$$\phi = \frac{1}{2} \arctan\left(\frac{\mathbf{u}}{\mathbf{q}}\right) \tag{2}$$

where the P-values are corrected for the inherent statistical bias in the measurements (Wardle and Kronberg, 1974). The measured polarization is rotated to the standard astronomical reference frame by monitoring the known interstellar polarization standard stars. A minimum of the two standard stars are observed for consistency check during each observation campaign. The polarization angle value increases going East

 $^{^{1}} https://fermi.gsfc.nasa.gov/ssc/observations/multi/programs.html \\$

²http://james.as.arizona.edu/~psmith/Fermi/DATA/individual.html

⁵

of North. Error in the polarization angle is statistical only. In addition to the spectropolarimteric data, we also use the contemporary photometric data from the SPOL measured in the R and V-bands. The calibration is performed using the differential flux measurements on the stars in the field of view the source blazar. The measured optical fluxes have been corrected for the airmass of the target blazar using the standard extinction curve available within the IRAF reduction package (Smith et al, 2009; Stone and Baldwin, 1983). The optical data in the present study are complemented by the near simultaneous radio measurements at 15 GHz from the Owens Valley Radio Observatory (OVRO)³. More details of the fast-cadence radio monitoring program of the blazars at 15 GHz using the 40m telescope can be found in (Richards et al, 2011).

3 Results and Discussion

3.1 Light curves

The decade long emission history of the blazar 1ES 1959+650, in the radio and the optical bands for the period October 1, 2008 and June 30, 2018 (MJD 54739-58299), as a function of time is shown in Figure 1(a-e). The data points in the radio light curve (Figure 1a) indicate an average flux level of $(3.86\pm0.02)\times10^{-14} \ erg \ cm^{-2} \ s^{-1}$ from the source at 15 GHz frequency. A visual inspection of the optical light curves (Figure 1b,c) suggests that the source emission in the R and V-bands exhibits much shorter duration low and high activity states during the whole period considered in this study. A constant fit to the daily flux points results in an average flux levels of $(2.19\pm0.05)\times10^{-11} \ erg \ cm^{-2} \ s^{-1}$ and $(2.01\pm0.05)\times10^{-11} \ erg \ cm^{-2} \ s^{-1}$ in the R and V-bands respectively. The degree of linear polarization (P) in the wavelength range of 500-700 nm seems to vary in an erratic manner from the visual inspection of the light curve depicted in Figure 1d. In order to quantify the randomness present in this data, we estimate the well known Shannon entropy (Shannon, 1948). The derived value of

 $^{^{3}} http://www.astro.caltech.edu/ovroblazars.$

2.86 for the Shannon entropy indicates a moderate level of randomness present in the temporal behaviour of the degree of linear polarization of the blazar 1ES 1959+650. A constant fit to the polarization measurements yields an average degree of linear polarization as $\langle P \rangle = 4.60 \pm 0.15\%$ with a maximum and minimum measured values of $8.53\pm0.05\%$ and $0.60\pm0.06\%$ respectively. This implies that the ratios of the minimum and maximum degrees of linear polarization to the average value are 0.13 and 1.85 respectively. Thus, the optical linear polarization of the blazar 1ES 1959+650 has varied significantly in a moderately random way during the period of one decade. The polarization angle, reported in Figure 1e, is also observed to change with a mean value of $\langle \phi \rangle = 144^{\circ} \pm 0.71^{\circ}$ and standard deviation of 11.68. This indicates that the polarization vector is mostly oriented in the East-South (West-North) direction in the sky plane.

Table 1Summary of the fractional variabilityamplitude (F_{var}) estimated for the blazar 1ES1959+650 during the period October 1, 2008 - June 30,2018 (MJD 54739-58299).

Observable	Waveband	$F_{var} \pm \Delta F_{var}$
Radio Flux Optical Flux Optical Flux Degree of Polarization Angle of Polarization	15GHz R-band V-band 500-700nm 500-700nm	$\begin{array}{c} 13.12{\pm}0.60 \ \%\\ 30.17{\pm}1.78 \ \%\\ 31.87{\pm}1.88 \ \%\\ 38.97{\pm}2.29 \ \%\\ 7.93{\pm}0.46 \ \%\end{array}$

3.2 Variability and Correlations

As discussed in Section 3.1, the optical emissions measured from the blazar 1ES 1959+650 in the R and V-bands are highly variable with the ratio of maximum to minimum flux being ~ 5 , whereas the ratio of maximum to minimum flux is ~ 2 for the radio emission at 15 GHz. In order to quantify the exact level of intrinsic variability

present in the various observables of the source, we estimate the so called fractional variability (F_{var}) parameter. It is defined as (Vaughan et al, 2003; Singh and Meintjes, 2020)

$$F_{\rm var} = \sqrt{\frac{S^2 - E^2}{F^2}} \tag{3}$$

and the error in F_{var} is given by

$$\Delta F_{\rm var} = \sqrt{\left(\sqrt{\frac{1}{2N}} \frac{E^2}{F^2 F_{\rm var}}\right)^2 + \left(\sqrt{\frac{E^2}{N}} \frac{1}{F}\right)^2} \tag{4}$$

where S^2 , E^2 , and F are the variance, the mean square error, and the mean value of the data set, respectively. N is the number of data points in the sample. The value of F_{var} accounts for the measurement uncertainties and therefore gives the intrinsic level of variability in a data set. If $S^2 < E^2$, real value of F_{var} cannot be estimated, indicating that no variability is present in the data in addition to the expected noise. And if $S^2 > E^2$, $F_{var} > 3 \Delta F_{var}$ suggests a significant variability as per the convention (Otsuki and Hirashita, 2024). The estimated values of ${\rm F_{var}}~\pm~\Delta {\rm F}_{var}$ for all the data sets reported in Figure 1 are shown in Table 1. It is evident that the intrinsic flux variability in the optical R and V-bands can be quantified by higher F_{var} values than that of the radio emission at 15 GHz. This indicates that the optical emission is more variable than the radio emission in the blazar 1ES 1959+650 observed over a decade. The degree of linear polarization exhibits highest value of F_{var}, indicating a significantly variable polarized emission from the source in the optical band. As the flux points in the R and V-bands are found to be significantly variable, we look for a possible correlation with the degree of linear polarization. For this, we estimate the Pearson's correlation coefficient (r) and corresponding p-values for the scatter plots between the near simultaneous measurements of the polarization degree and the R and V-band fluxes reported in Figure 2(a-b). The estimated values of the Pearson's coefficient $(r~\sim~-0.12)$ with a p-value of ~0.1 indicate that there is no significant correlation for

the degree of linear polarization with the optical emissions in the R and V-bands. This can be attributed to the multi-zone emission scenario (Marscher et al, 2008) in the jet of the blazar 1ES 1959+650. The polarized emission may originate from a local shocked region wherein the tangled magnetic field lines get partially ordered due to the shock propagation inside the jet filled with the turbulent plasma. The compression of plasma due to the shock propagation results in the acceleration of electrons to the relativistic energies (Marscher, 2014). The maximum energy of the accelerated electrons depends on the orientation of the magnetic field with respect to the shock front. This leads to an overall increase in the optical emission by the synchrotron radiation of electrons, whereas the net degree of linear polarization may decrease due to the partial cancellations produced by the multiple emission zones having the similar magnetic field strengths and random orientations. Therefore, the optical flux and the degree of linear polarization vary due to continuous perturbations caused by the presence of turbulence in the relativistic jets. However, the angle of polarization may not change gradually due to the compression of plasma by a perpendicular shock moving along the matter dominated jet. Alternatively, the blazar jets with an ordered helical magnetic field and varying speed also cause random changes in the degree of polarization and associated physical properties (Lyutikov and Kravchenko, 2017). The regularly changing jet orientation and possibly a changing Doppler boosting can produce the variable degree of polarization and swings in the angle of polarization through a highly deterministic process.

Theoretically, the intrinsic degree of linear polarization produced by the synchrotron emission of the relativistic electrons with a power law energy spectrum is given by (Le Roux, 1961; Rybicki and Lightman, 1986):

$$P = \frac{s+1}{s+7/3}.$$
 (5)

where s is the power law spectral index of the electron energy distribution. Assuming a typical value of s = 2-3 for the blazars, the maximum intrinsic degree of linear polarization (P_{max}) is expected to be $P_{max} = 69-75\%$. If the pattern of the turbulence is approximated by the cells of uniform magnetic field with random orientations in the jet, the mean value of the degree of linear polarization is expressed as (Marscher, 2014)

$$\langle \mathbf{P} \rangle = \frac{\mathbf{P}_{\max}}{\sqrt{\mathbf{N}_0}} \tag{6}$$

where N₀ is the number of magnetic cells representing the turbulence in the jet. For $\langle P \rangle = 0.046$ as discussed in Section 3.1 and assuming P_{max} = 0.7, the number of magnetic cells is estimated as N₀ = 231. This means that 230 cells with uniform magnetic fields of random orientations are required to produce the mean value ($\langle P \rangle = 0.046$) of the observed degree of linear polarization from the blazar 1ES 1959+650. It is worth mentioning that the mean value $\langle P \rangle = 0.046$ does not represent the true mean value of the intrinsic degree of polarization due to several depolarization effects which will be discussed later in detail in Section 3.3.

3.3 Polarization Modelling

It is widely accepted that the synchrotron emission of the relativistic electron-positron population, moving in a large scale and ordered magnetic field (e.g. blazar jets), produces a strongly polarized electromagnetic radiation in the radio and optical bands. The electrons are generally accelerated to the relativistic energies by the putative physical processes such as the *Fermi* first and second order acceleration via diffusive shocks and stochastic turbulences respectively (Zheng et al, 2018) and the magnetic reconnection (Sironi et al, 2015b). The *Fermi* acceleration mechanism (both first and second order) usually produces an electron energy distribution described by a simple power law (Qin et al, 2018). For an isotropic distribution of the relativistic electrons following a power law energy spectrum, the emitted synchrotron radiation is also described by a power law of the form (Rybicki and Lightman, 1986)

$$F_{\nu} \propto \nu^{-\alpha} \tag{7}$$

where ν is the frequency of radiation and $\alpha = (s - 1)/2$ is the synchrotron spectral index. If the optical emission in the R and V-bands is attributed to the synchrotron process, then from Equation 7, we have

$$\alpha = \frac{\log\left(\frac{F_{\nu}^{R}}{F_{\nu}^{V}}\right)}{\log\left(\frac{\nu_{V}}{\nu_{R}}\right)} \tag{8}$$

where F_{ν}^{R} and F_{ν}^{V} are the flux densities at the central frequencies $\nu_{\rm R}$ and $\nu_{\rm V}$ in the R and V-bands respectively. For $\nu_{\rm R} = 4.68 \times 10^{14}$ Hz and $\nu_{\rm V} = 5.47 \times 10^{14}$ Hz, Equation 8 can be written as

$$\alpha = 14.76 \log \left(\frac{F_{\nu}^{R}}{F_{\nu}^{V}}\right) \tag{9}$$

Thus, from the measured values of $\nu_{\rm R} F_{\nu}^{\rm R}$ and $\nu_{\rm V} F_{\nu}^{\rm V}$ (νF_{ν} representation in the SED), the synchrotron spectral index can be estimated using optical observations in the R and V-bands (Figure 1). We pair the derived values of α with the corresponding observed P-values (as shown in Figure 3) and find that the synchrotron spectral index ranges between $0.8 < \alpha < 1.6$. This implies that the energy distribution of particles or electrons, producing synchrotron radiation in the jet of blazar 1ES 1959+650, can be described by a power law with spectral index s = 2.6-4.2, which is broadly consistent with the turbulent diffusive shock acceleration scenario (Sironi et al, 2015a). Thus, the turbulent shock along with the other putative acceleration mechanisms can be

responsible for the acceleration of electrons to the relativistic energies in the jet of the blazar $1ES \ 1959+650$.

In the frame-work of a two zone emission model, the superposition of a constant polarization originating from one zone and a variable polarization from second zone is invoked to understand the observed polarization from blazars during their different activity states (Fraija et al, 2017). Variation in the degree of polarization is attributed to the evolution of magnetic field lines configuration in the emission region (Korchakov and Syrovatskii, 1962; Bjornsson, 1985). For an optically thin synchrotron emission region, the degree of linear polarization depends primarily on the uniform magnetic field structure (configuration of the prevalent magnetic field lines) and partially on the electron energy distribution emitting the synchrotron radiation. In a simple scenario, we assume that the resultant magnetic field (B) in the emission region is produced by an ordered (B_o) and a chaotic (B_c) magnetic field. For such a magnetic field structure, the intrinsic degree of linear polarization is given by (Fraija et al, 2017; Singh et al, 2019c)

$$P_{\rm int} = \frac{(\alpha+1)(\alpha+2)(\alpha+3)}{8(\alpha+5/3)} b^2$$
(10)

where $b = B_o/B_c$. The variation of P_{int} as a function of α for the different configurations of B_o and B_c in the synchrotron emission region is presented in Figure 3. It is evident that the degree of polarization increases drastically at a given α if the ordered magnetic field starts dominating over the chaotic magnetic field. In the asymptotic case of a perfectly ordered uniform magnetic field configuration, Equation 10 approaches to Equation 5 and gives the maximum degree of polarization of ~ 70% for $0.5 < \alpha < 1$. On the other hand, a completely isotropic chaotic magnetic field produces negligible polarization. The minimum and maximum degrees of polarization measured from the blazar 1ES 1959+650 correspond to an ordered magnetic field of ~ 10% and ~ 25% of the chaotic magnetic field respectively in the emission region. This plausibly suggests that compression of the chaotic magnetic field by a moving

shock produces a partially ordered magnetic field which leads to the polarized emission from the jet. Thus, the random behaviour of the observed degree of polarization from the source over a decade can be attributed to the change in electron energy distribution and relative ordering of the magnetic field caused by a shock compression in the emission region. It has also been shown that change in the bulk speed of the emission region (or bulk Lorentz factor) and the viewing angle can lead to random changes in the properties of the synchrotron polarization under a highly ordered helical magnetic field in the emission region (Lyutikov and Kravchenko, 2017).

The values of the observed degree of polarization (data points in Figure 3) can be lower than the corresponding intrinsic values due to the several depolarization effects including contamination of the stellar thermal emission from the host galaxy and inhomogeneties in the magnetic field (Netzer, 2013). Effect of the non-polarized stellar emission becomes significant when the host galaxy is brighter than the jet emission and a large photometric aperture is used for polarization measurements (Andruchow et al, 2008). The host galaxy of the blazar 1ES 1959+650 is well resolved and has a large angular diameter (Urry et al, 2000). Therefore, the depolarization effect of the host galaxy on the intrinsic polarization can be investigated for this source. In order to correct for the depolarization effects introduced by the host galaxy of the source, we use the following relation between the intrinsic or jet polarization (P_{jet}) and the measured polarization (P_{obs}) given in (Carnerero et al, 2017):

$$P_{jet} = \frac{P_{obs}}{1 - \frac{F_{host}}{F_{obs}}}$$
(11)

where F_{host} is the flux of the host galaxy and $F_{obs}(=F_{jet}+F_{host})$ is the total observed flux involving the contributions from the blazar jet (F_{jet}) as well as the host galaxy. For the blazar 1ES 1959+650, the host is a bright elliptical galaxy with $F_{host} \sim 8.09 \times 10^{-12} \text{ erg cm}^{-2} \text{ s}^{-1}$ in the R-band (Scarpa et al, 2000). Assuming the value of F_{jet} to be

an average value of the R-band flux as $F_{\rm jet}~\sim~2.20\times10^{-11}~{\rm erg~cm^{-2}~s^{-1}}$ from Section 3.1, we find that $P_{jet} = 1.36 \times P_{obs}$. This indicates that the minimum and maximum values of the intrinsic or jet polarization for the blazar 1ES 1959+650 will at least be $\sim 0.82\%$ and 12% in the wavelength range of 500-700 nm. These values may further increase after accounting for the depolarization due to inhomogeneous jet magnetic field, which is beyond the scope of this work. Therefore, 1ES 1959+650 can be classified as a high-polarization blazar of BL Lacertae type according to the opto-polarimetric division of the quasi-stellar objects (Stockman et al, 1984). In a recent study, a higher degree of linear polarization (up to $\sim 8\%$) at the X-ray energies in the range 2-8 keV has been measured from this source by the Imaging X-ray Polarimetry Explorer (Errando et al. 2024). Also, an upper limit of 5.1% on the X-ray polarization is found to be comparable to the optical polarization at a different epoch. Authors have attributed the X-ray polarization of the source to the turbulence in the jet plasma flow. The highest degree of the X-ray polarization measured from 1ES 1959+650 in the energy range of 2-8 keV is $\sim 13\%$ (Hu et al, 2024). The X-ray polarization measurements from the source at different epochs are attributed to the shock acceleration of electrons to the relativistic energies in the jet. The log-normal distribution of the X-ray fluxes in the long-term light curve of 1ES 1959+650 also supports the hypothesis of the relativistic shocks propagating down the jet (Wani et al, 2023). The formation of these shocks can be related to the inhomogeneties or turbulences occurring in the accretion disk. Inward propagating fluctuations in the accretion disk from different radii cumulate in a multiplicative way (Arévalo and Uttley, 2006). The log-normal distribution, attributed to the underlying multiplicative physical processes originating in the accretion disk, might be an indication of the variability imprint of the accretion disk onto the jet (Uttley et al, 2005). The above argument assumes that the fluctuations in the accretion disk are efficiently transmitted to the jet, requiring a standard accretion disk and its

connection with the jet. The flux variability at the short time scales is triggered by the interaction of the shock front with the jet inhomogenities.

4 Conclusion

The degree of linear polarization in the wavelength range of 500-700 nm from the blazar 1ES 1959+650 ranges between $\sim 0.6\%$ to $\sim 8.5\%$ during a period of about ten years considered in this study. Long-term behaviour of the polarization is found to be very complex and more variable than the optical emission in the R and V-bands. The angle of polarization tends to be relatively stable with a preferable orientation along the East-South (West-North) direction in the sky plane. A weak anti-correlation between degree of linear polarization and optical fluxes in the R and V-bands hints at the multi-component emission in the shock-in-jet scenario for the blazar 1ES 1959+650. A turbulent shock moving down the jet may create a maximum of ~ 230 synchrotron emitting shells within a single zone to produce the observed variable nature of the polarization. The synchrotron spectral index is observed to vary between 0.8 to 1.6. The synchrotron emission region in the jet is embedded with a complex configuration of magnetic field having ordered and chaotic components. Dominance of the one component over the other due to the shock compression can lead to variability in the polarized emission. The maximum degree of linear polarization corresponds to an ordered magnetic field strength of about 25% of the chaotic magnetic field in the emission region. A comparison of the average values of the degree of linear polarization before and after accounting for the depolarization effects induced by the host galaxy suggests that the jet polarization should be significantly higher than the measured values at least by a factor ~ 1.36 . Therefore, the contamination of the stellar thermal emission from the host galaxy of 1ES 1959+650 strongly affects the synchrotron polarization in the jet. Simultaneous measurements of the polarization over a wide

waveband from the optical to the X-rays and the high γ -rays using future instruments are essential to probe the exact physical processes involved in the non-thermal emission from the blazar jets.

Data Availability

Data used in this work can be downloaded from http://james.as.arizona.edu/~psmith/Fermi/DATA/individual.html.

Declaration of competing interest

The authors declare that they have no known competing financial interests or personal relationships that could have appeared to influence the work reported in this paper.

Acknowledgements. We thank the anonymous reviewer for his/her important and constructive suggestions which have greatly helped in improving the contents of the manuscript scientifically. Data from the Steward Observatory spectropolarimetric monitoring project were used. This program is supported by Fermi Guest Investigator grants NNX08AW56G, NNX09AU10G, NNX12AO93G, and NNX15AU81G. This research has made use of data from the OVRO 40-m monitoring program (Richards, J. L. et al. 2011, ApJS, 194, 29) which is supported in part by NASA grants NNX08AW31G, NNX11A043G, and NNX14AQ89G and NSF grants AST-0808050 and AST-1109911.

References

Aartsen MG, Ackermann M, Adams J, et al (2019) Search for steady point-like sources in the astrophysical muon neutrino flux with 8 years of IceCube data. European Physical Journal C 79(3):234. https://doi.org/10.1140/epjc/s10052-019-6680-0, arXiv:1811.07979 [hep-ph]

- Abdo AA, Ackermann M, Ajello M, et al (2010) A change in the optical polarization associated with a γ-ray flare in the blazar 3C279. Nature463(7283):919–923. https:// doi.org/10.1038/nature08841, arXiv:1004.3828 [astro-ph.CO]
- Acero F, Ackermann M, Ajello M, et al (2015) Fermi Large Area Telescope Third Source Catalog. The Astrophysical Journal Supplement Series218(2):23. https:// doi.org/10.1088/0067-0049/218/2/23, arXiv:1501.02003 [astro-ph.HE]
- Agudo I, Thum C, Molina SN, et al (2018) POLAMI: Polarimetric Monitoring of AGN at Millimetre Wavelengths - I. The programme, calibration and calibrator data products. Monthly Notices of the Royal Astronomical Society474(2):1427–1435. https://doi.org/10.1093/mnras/stx2435, arXiv:1709.08742 [astro-ph.GA]
- Aharonian F, Akhperjanian A, Beilicke M, et al (2003) Detection of TeV gamma-rays from the BL Lac 1ES 1959+650 in its low states and during a major outburst in 2002. Astronomy and Astrophysics406:L9–L13. https://doi.org/10.1051/0004-6361: 20030838
- Aharonian F, Buckley J, Kifune T, et al (2008) High energy astrophysics with groundbased gamma ray detectors. Reports on Progress in Physics 71(9):096901. https:// doi.org/10.1088/0034-4885/71/9/096901
- Ajello M, Atwood WB, Baldini L, et al (2017) 3FHL: The Third Catalog of Hard Fermi-LAT Sources. The Astrophysical Journal Supplement Series232(2):18. https://doi.org/10.3847/1538-4365/aa8221, arXiv:1702.00664 [astro-ph.HE]
- Albert J, Aliu E, Anderhub H, et al (2006) Observation of Very High Energy Gamma-Ray Emission from the Active Galactic Nucleus 1ES 1959+650 Using the MAGIC Telescope. The Astrophysical Journal639(2):761–765. https://doi.org/10. 1086/499421, arXiv:astro-ph/0508543 [astro-ph]

- Aliu E, Archambault S, Arlen T, et al (2013) Multiwavelength Observations and Modeling of 1ES 1959+650 in a Low Flux State. The Astrophysical Journal775(1):3. https://doi.org/10.1088/0004-637X/775/1/3, arXiv:1307.6772 [astro-ph.HE]
- Aliu E, Archambault S, Arlen T, et al (2014) Investigating Broadband Variability of the TeV Blazar 1ES 1959+650. The Astrophysical Journal797(2):89. https://doi. org/10.1088/0004-637X/797/2/89, arXiv:1412.1031 [astro-ph.HE]
- Andruchow I, Cellone SA, Romero GE (2008) Incidence of the host galaxy on the measured optical linear polarization of blazars. Monthly Notices of the Royal Astronomical Society388(4):1766–1774. https://doi.org/10.1111/j.1365-2966.2008.13502. x, arXiv:0805.4421 [astro-ph]
- Arévalo P, Uttley P (2006) Investigating a fluctuating-accretion model for the spectral-timing properties of accreting black hole systems. Monthly Notices of the Royal Astronomical Society367(2):801–814. https://doi.org/10.1111/j.1365-2966. 2006.09989.x, arXiv:astro-ph/0512394 [astro-ph]
- Bjornsson CI (1985) Frequency-dependent polarization in blazars. Monthly Notices of the Royal Astronomical Society216:241–253. https://doi.org/10.1093/mnras/216.2. 241
- Blandford R, Meier D, Readhead A (2019) Relativistic Jets from Active Galactic Nuclei. Annual Review of Astronomy and Astrophysics57:467–509. https://doi.org/ 10.1146/annurev-astro-081817-051948, arXiv:1812.06025 [astro-ph.HE]
- Blandford RD, Rees MJ (1978) Extended and compact extragalactic radio sources: interpretation and theory. Physica Scripta17:265–274. https://doi.org/10.1088/ 0031-8949/17/3/020

Blandford RD, Znajek RL (1977) Electromagnetic extraction of energy from Kerr black

holes. Monthly Notices of the Royal Astronomical Society179:433–456. https://doi. org/10.1093/mnras/179.3.433

- Blinov D, Kiehlmann S, Pavlidou V, et al (2021) RoboPol: AGN polarimetric monitoring data. Monthly Notices of the Royal Astronomical Society501(3):3715–3726. https://doi.org/10.1093/mnras/staa3777, arXiv:2012.00008 [astro-ph.HE]
- Carnerero MI, Raiteri CM, Villata M, et al (2017) Dissecting the long-term emission behaviour of the BL Lac object Mrk 421. Monthly Notices of the Royal Astronomical Society472(4):3789–3804. https://doi.org/10.1093/mnras/ stx2185, arXiv:1709.02237 [astro-ph.HE]
- Chandra S, Boettcher M, Goswami P, et al (2021) X-Ray Observations of 1ES 1959+650 in Its High-activity State in 2016-2017 with AstroSat and Swift. The Astrophysical Journal918(2):67. https://doi.org/10.3847/1538-4357/ac01d1, arXiv:2105.08119 [astro-ph.HE]
- Chen Y, Gu Q, Fan J, et al (2023a) Jet power extracted from ADAFs and the application to Fermi BL Lacertae objects. Monthly Notices of the Royal Astronomical Society526(3):4079–4092. https://doi.org/10.1093/mnras/stad2623, arXiv:2308.15707 [astro-ph.HE]
- Chen Y, Gu Q, Fan J, et al (2023b) Jet power, intrinsic γ-ray luminosity, and accretion in jetted AGNs. Monthly Notices of the Royal Astronomical Society519(4):6199– 6209. https://doi.org/10.1093/mnras/stad065, arXiv:2302.05026 [astro-ph.HE]
- Costamante L, Bonnoli G, Tavecchio F, et al (2018) The NuSTAR view on hard-TeV BL Lacs. Monthly Notices of the Royal Astronomical Society477(3):4257–4268. https://doi.org/10.1093/mnras/sty857, arXiv:1711.06282 [astro-ph.HE]

de Vaucouleurs G, de Vaucouleurs A, Corwin JH. G., et al (1991) Book-Review - Third

Reference Catalogue of Bright Galaxies. Sky and Telescope82:621

- Elvis M, Plummer D, Schachter J, et al (1992) The Einstein Slew Survey. The Astrophysical Journal Supplement Series80:257. https://doi.org/10.1086/191665
- Errando M, Liodakis I, Marscher AP, et al (2024) Detection of X-Ray Polarization from the Blazar 1ES 1959+650 with the Imaging X-Ray Polarimetry Explorer. The Astrophysical Journal963(1):5. https://doi.org/10.3847/1538-4357/ adlce4, arXiv:2401.04420 [astro-ph.HE]
- Fraija N, Benítez E, Hiriart D, et al (2017) Long-term Optical Polarization Variability and Multiwavelength Analysis of Blazar Mrk 421. The Astrophysical Journal Supplement Series232(1):7. https://doi.org/10.3847/1538-4365/aa82cc, arXiv:1707.05624 [astro-ph.HE]
- Ghosal B, Tolamatti A, Bhattacharyya S, et al (2022) Gamma-ray spectral variability of HBL 1ES 1959+650 during MJD 57400-58000 and its consequence on leptonic blazar emission model. Monthly Notices of the Royal Astronomical Society517(4):5473-5482. https://doi.org/10.1093/mnras/stac2950
- Gregory PC, Condon JJ (1991) The 87GB Catalog of Radio Sources Covering 0 degrees i delta i +75 degrees at 4.85 GHz. The Astrophysical Journal Supplement Series75:1011. https://doi.org/10.1086/191559
- Halzen F, Hooper D (2005) High energy neutrinos from the TeV Blazar 1ES 1959 +
 650. Astroparticle Physics 23(6):537–542. https://doi.org/10.1016/j.astropartphys.
 2005.03.007, arXiv:astro-ph/0502449 [astro-ph]
- Hayashida M, Nalewajko K, Madejski GM, et al (2015) Rapid Variability of Blazar 3C 279 during Flaring States in 2013-2014 with Joint Fermi-LAT, NuSTAR, Swift, and Ground-Based Multiwavelength Observations. The Astrophysical Journal807(1):79.

https://doi.org/10.1088/0004-637X/807/1/79, arXiv:1502.04699 [astro-ph.HE]

- Holder J, Bond IH, Boyle PJ, et al (2003) Detection of TeV Gamma Rays from the BL Lacertae Object 1ES 1959+650 with the Whipple 10 Meter Telescope. The Astrophysical Journal Letters583(1):L9–L12. https://doi.org/10.1086/367816, arXiv:astro-ph/0212170 [astro-ph]
- Hovatta T, Lindfors E (2019) Relativistic Jets of Blazars. New Astronomy Reviews87:101541. https://doi.org/10.1016/j.newar.2020.101541, arXiv:2003.06322 [astro-ph.HE]
- Hu XK, Yu YW, Zhang J, et al (2024) X-Ray Polarization Variability of High Spectral Peak BL Lacertaes: Cases of 1ES 1959+650 and PKS 2155-304. The Astrophysical Journal Letters963(2):L41. https://doi.org/10.3847/2041-8213/ ad2a4f, arXiv:2312.01755 [astro-ph.HE]
- Kapanadze B, Dorner D, Vercellone S, et al (2016) A recent strong X-ray flaring activity of 1ES 1959+650 with possibly less efficient stochastic acceleration. Monthly Notices of the Royal Astronomical Society461(1):L26–L31. https://doi.org/10.1093/ mnrasl/slw054
- Kaur N, Chandra S, Baliyan KS, et al (2017) A Multiwavelength Study of Flaring Activity in the High-energy Peaked BL Lac Object 1ES 1959+650 During 2015-2016. The Astrophysical Journal846(2):158. https://doi.org/10.3847/1538-4357/aa86b0, arXiv:1706.04411 [astro-ph.GA]
- Korchakov AA, Syrovatskii SI (1962) Polarization of Radiation and the Structure of Magnetic Fields in Cosmic Sources of Radiation. Soviet Astronomy5:678
- Krawczynski H, Hughes SB, Horan D, et al (2004) Multiwavelength Observations of Strong Flares from the TeV Blazar 1ES 1959+650. The Astrophysical

Journal601(1):151–164. https://doi.org/10.1086/380393, arXiv:astro-ph/0310158 [astro-ph]

- Le Roux E (1961) Étude théorique du rayonnement synchrotron des radiosources. Annales d'Astrophysique 24:71
- Lyutikov M, Kravchenko EV (2017) Polarization swings in blazars. Monthly Notices of the Royal Astronomical Society467(4):3876–3886. https://doi.org/10.1093/mnras/ stx359, arXiv:1702.02354 [astro-ph.HE]
- MAGIC Collaboration, Acciari VA, Ansoldi S, et al (2020) Testing two-component models on very high-energy gamma-ray-emitting BL Lac objects. Astronomy and Astrophysics640:A132. https://doi.org/10.1051/0004-6361/202037811, arXiv:2006.04493 [astro-ph.HE]
- Marscher AP (2014) Turbulent, Extreme Multi-zone Model for Simulating Flux and Polarization Variability in Blazars. The Astrophysical Journal780(1):87. https:// doi.org/10.1088/0004-637X/780/1/87, arXiv:1311.7665 [astro-ph.HE]
- Marscher AP, Jorstad SG, D'Arcangelo FD, et al (2008) The inner jet of an active galactic nucleus as revealed by a radio-to-γ-ray outburst. Nature452(7190):966–969. https://doi.org/10.1038/nature06895
- Mead ARG, Ballard KR, Brand PWJL, et al (1990) Optical and infrared polarimetry and photometry of blazars. Astronomy and Astrophysics Supplement Series83:183– 204
- Moore RL, Stockman HS (1981) The class of highly polarized quasars : observations and description. The Astrophysical Journal243:60–75. https://doi.org/10. 1086/158567

Netzer H (2013) The Physics and Evolution of Active Galactic Nuclei

- Nishiyama T (1999) Detection of a new TeV gamma-ray source of BL Lac object 1ES 1959+650. In: 26th International Cosmic Ray Conference (ICRC26), Volume 3, p 370
- Otsuki M, Hirashita H (2024) Dust enrichment in the circum-galactic medium. Monthly Notices of the Royal Astronomical Society528(3):5008–5018. https://doi. org/10.1093/mnras/stae342, arXiv:2402.00633 [astro-ph.HE]
- Padovani P, Alexander DM, Assef RJ, et al (2017) Active galactic nuclei: what's in a name? The Astronomy and Astrophysics Review25(1):2. https://doi.org/10.1007/ s00159-017-0102-9, arXiv:1707.07134 [astro-ph.GA]
- Patel SR, Shukla A, Chitnis VR, et al (2018) Broadband study of blazar 1ES 1959+650 during flaring state in 2016. Astronomy and Astrophysics611:A44. https://doi.org/ 10.1051/0004-6361/201731987, arXiv:1711.08583 [astro-ph.HE]
- Perlman ES, Stocke JT, Schachter JF, et al (1996) The Einstein Slew Survey Sample of BL Lacertae Objects. The Astrophysical Journal Supplement Series104:251. https:// doi.org/10.1086/192300
- Qin G, Kong FJ, Zhang LH (2018) Effects of Shock and Turbulence Properties on Electron Acceleration. The Astrophysical Journal860(1):3. https://doi.org/10.3847/ 1538-4357/aac26f, arXiv:1802.08367 [astro-ph.HE]
- Raiteri CM, Villata M (2021) Polarimetric properties of blazars caught by the webt. Galaxies 9(2). https://doi.org/10.3390/galaxies9020042, URL https://www.mdpi. com/2075-4434/9/2/42

- Raiteri CM, Villata M, Carnerero MI, et al (2019) The beamed jet and quasar core of the distant blazar 4C 71.07. Monthly Notices of the Royal Astronomical Society489(2):1837–1849. https://doi.org/10.1093/mnras/stz2264, arXiv:1908.06644 [astro-ph.HE]
- Richards JL, Max-Moerbeck W, Pavlidou V, et al (2011) Blazars in the Fermi Era: The OVRO 40 m Telescope Monitoring Program. The Astrophysical Journal Supplement Series194(2):29. https://doi.org/10.1088/0067-0049/194/2/29, arXiv:1011.3111 [astro-ph.CO]
- Romero GE, Cellone SA, Combi JA (2000) Extreme intranight variability in the BL Lacertae object AO 0235+164. Astronomy and Astrophysics360:L47–L50. https:// doi.org/10.48550/arXiv.astro-ph/0007407, arXiv:astro-ph/0007407 [astro-ph]
- Rybicki GB, Lightman AP (1986) Radiative Processes in Astrophysics
- Sahu S, López Fortín CE, Castañeda Hernández LH, et al (2021) A Two-zone Photohadronic Interpretation of the EHBL-like Behavior of the 2016 Multi-TeV Flares of 1ES 1959+650. The Astrophysical Journal906(2):91. https://doi.org/10.3847/1538-4357/abc9c6, arXiv:2011.00082 [astro-ph.HE]
- Saikia DJ (2022) Jets in radio galaxies and quasars: an observational perspective. Journal of Astrophysics and Astronomy 43(2):97. https://doi.org/10.1007/s12036-022-09863-2, arXiv:2206.05803 [astro-ph.GA]
- Scarpa R, Urry CM, Padovani P, et al (2000) The Hubble Space Telescope Survey of BL Lacertae Objects. IV. Infrared Imaging of Host Galaxies. The Astrophysical Journal544(1):258–268. https://doi.org/10.1086/317199, arXiv:astro-ph/0006306 [astro-ph]

- Schmidt GD, Stockman HS, Smith PS (1992) Discovery of a Sub-Megagauss Magnetic White Dwarf through Spectropolarimetry. The Astrophysical Journal Letters398:L57. https://doi.org/10.1086/186576
- Shannon CE (1948) A mathematical theory of communication. The Bell System Technical Journal 27:379. https://doi.org/10.1002/j.1538-7305.1948.tb01338.x
- Singh KK, Meintjes PJ (2020) Characterization of variability in blazar light curves. Astronomische Nachrichten 341(713):713–725. https://doi.org/10.1002/ asna.202013731, arXiv:2006.05166 [astro-ph.HE]
- Singh KK, Yadav KK, Chandra P, et al (2015) Multi-wavelength study of Mrk 421 TeV flare observed with TACTIC telescope in February 2010. Astroparticle Physics 61:32–40. https://doi.org/10.1016/j.astropartphys.2014.06. 003, arXiv:1407.2359 [astro-ph.HE]
- Singh KK, Yadav KK, Chanchalani K, et al (2018) Study of short term enhanced TeV γ- ray emission from Mrk 421 observed with TACTIC on December 28, 2014. Astroparticle Physics 103:122–130. https://doi.org/10.1016/j.astropartphys. 2018.08.003, arXiv:1808.02670 [astro-ph.HE]
- Singh KK, Bhatt H, Bhattacharyya S, et al (2019a) Multi-wavelength study of the short term TeV flaring activity from the blazar Mrk 501 observed in June 2014. Advances in Space Research 63(1):766–778. https://doi.org/10.1016/j.asr.2018.08. 013, arXiv:1808.04174 [astro-ph.HE]
- Singh KK, Meintjes PJ, Ramamonjisoa FA, et al (2019b) Extremely High energy peaked BL Lac nature of the TeV blazar Mrk 501. New Astronomy73:101278. https://doi.org/10.1016/j.newast.2019.101278, arXiv:1906.04486 [astro-ph.GA]

- Singh KK, Meintjes PJ, van Soelen B, et al (2019c) Optical polarization properties of February 2010 outburst of the blazar Mrk 421. Astrophysics and Space Science364(5):88. https://doi.org/10.1007/s10509-019-3579-z, arXiv:1905.04944 [astro-ph.HE]
- Singh KK, Meintjes PJ, Bisschoff B, et al (2020) Gamma-ray and optical properties of the flat spectrum radio quasar 3C 279 flare in June 2015. Journal of High Energy Astrophysics 26:65–76. https://doi.org/10.1016/j.jheap.2020.02.007, arXiv:2003.01999 [astro-ph.HE]
- Sironi L, Keshet U, Lemoine M (2015a) Relativistic Shocks: Particle Acceleration and Magnetization. Space Science Reviews191(1-4):519–544. https://doi.org/10.1007/ s11214-015-0181-8, arXiv:1506.02034 [astro-ph.HE]
- Sironi L, Petropoulou M, Giannios D (2015b) Relativistic jets shine through shocks or magnetic reconnection? Monthly Notices of the Royal Astronomical Society450(1):183–191. https://doi.org/10.1093/mnras/stv641, arXiv:1502.01021 [astro-ph.HE]
- Smith PS, Montiel E, Rightley S, et al (2009) Coordinated Fermi/Optical Monitoring of Blazars and the Great 2009 September Gamma-ray Flare of 3C 454.3. arXiv eprints arXiv:0912.3621. https://doi.org/10.48550/arXiv.0912.3621, arXiv:0912.3621 [astro-ph.HE]
- Stockman HS, Moore RL, Angel JRP (1984) The optical polarization properties of "normal" quasars. The Astrophysical Journal279:485–498. https://doi.org/10.1086/ 161912
- Stone RPS, Baldwin JA (1983) Southern spectrophotometric standards for large telescopes. Monthly Notices of the Royal Astronomical Society204:347–353. https://

doi.org/10.1093/mnras/204.2.347

- Tagliaferri G, Foschini L, Ghisellini G, et al (2008) Simultaneous Multiwavelength Observations of the Blazar 1ES 1959+650 at a Low TeV Flux. The Astrophysical Journal679(2):1029–1039. https://doi.org/10.1086/586731, arXiv:0801.4029 [astroph]
- Tchekhovskoy A, Bromberg O (2016) Three-dimensional relativistic MHD simulations of active galactic nuclei jets: magnetic kink instability and Fanaroff-Riley dichotomy. Monthly Notices of the Royal Astronomical Society461(1):L46–L50. https://doi. org/10.1093/mnrasl/slw064, arXiv:1512.04526 [astro-ph.HE]
- Urry CM, Padovani P (1995) Unified Schemes for Radio-Loud Active Galactic Nuclei. Publications of the Astronomical Society of the Pacific107:803. https://doi.org/10. 1086/133630, arXiv:astro-ph/9506063 [astro-ph]
- Urry CM, Scarpa R, O'Dowd M, et al (2000) The Hubble Space Telescope Survey of BL Lacertae Objects. II. Host Galaxies. The Astrophysical Journal532(2):816–829. https://doi.org/10.1086/308616, arXiv:astro-ph/9911109 [astro-ph]
- Uttley P, McHardy IM, Vaughan S (2005) Non-linear X-ray variability in X-ray binaries and active galaxies. Monthly Notices of the Royal Astronomical Society359(1):345–362. https://doi.org/10.1111/j.1365-2966.2005.08886.x, arXiv:astro-ph/0502112 [astro-ph]
- Vaughan S, Edelson R, Warwick RS, et al (2003) On characterizing the variability properties of X-ray light curves from active galaxies. Monthly Notices of the Royal Astronomical Society345(4):1271–1284. https://doi.org/10.1046/j.1365-2966. 2003.07042.x, arXiv:astro-ph/0307420 [astro-ph]

- Wani K, Gaur H, Patil MK (2023) X-Ray Studies of Blazar 1ES 1959+650 Using Swift and XMM-Newton Satellite. The Astrophysical Journal951(2):94. https://doi.org/ 10.3847/1538-4357/acd186, arXiv:2305.03246 [astro-ph.HE]
- Wardle JFC, Kronberg PP (1974) The linear polarization of quasi-stellar radio sources at 3.71 and 11.1 centimeters. The Astrophysical Journal194:249. https://doi.org/ 10.1086/153240
- Westfold KC (1959) The Polarization of Synchrotron Radiation. The Astrophysical Journal130:241. https://doi.org/10.1086/146713
- Yang WX, Wang HG, Liu Y, et al (2022) Beaming Effect in Fermi Blazars. The Astrophysical Journal925(2):120. https://doi.org/10.3847/1538-4357/ac3a09
- Zhang H, Chen X, Böttcher M (2014) Synchrotron Polarization in Blazars. The Astrophysical Journal789(1):66. https://doi.org/10.1088/0004-637X/789/1/66, arXiv:1401.7138 [astro-ph.HE]
- Zhang YW, Fan JH (2008) Statistics of Superluminal Motion in Active Galactic Nuclei. Chinese Journal of Astronomy and Astrophysics8(4):385–394. https://doi.org/10. 1088/1009-9271/8/4/02
- Zheng YG, Long GB, Yang CY, et al (2018) Formation of the Electronic Spectrum in Relativistic Jets of Gamma-Ray Blazars. Publications of the Astronomical Society of the Pacific130(990):083001. https://doi.org/10.1088/1538-3873/aac7c0, arXiv:1806.02938 [astro-ph.HE]

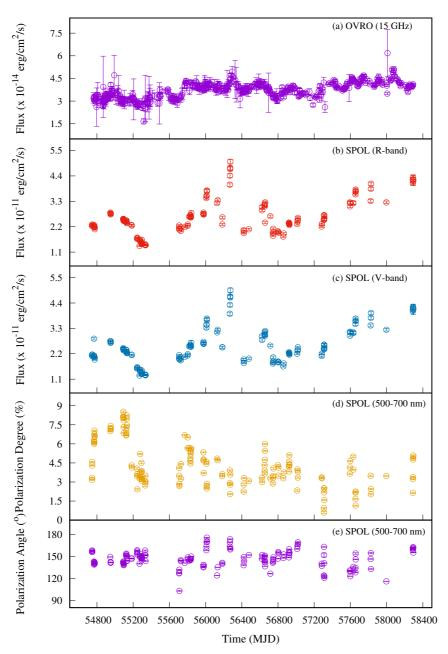


Fig. 1 Light curve of the blazar 1ES 1959+650 during the period from October 1, 2008 to June 30, 2018 in the radio and optical wavebands measured by the OVRO and the SPOL.

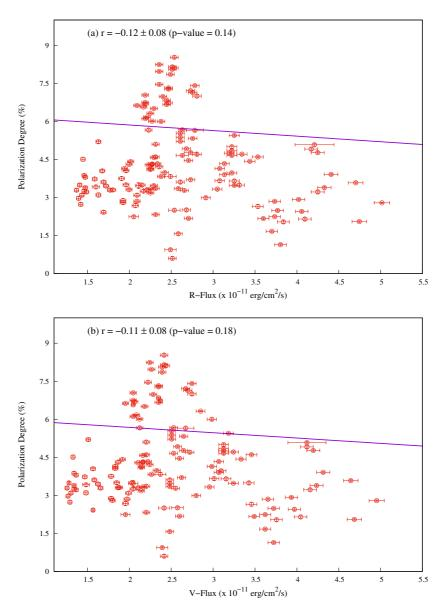


Fig. 2 Scatter plots for the degree of linear polarization vs R and V-band flux measurements of the blazar 1ES 1959+650.

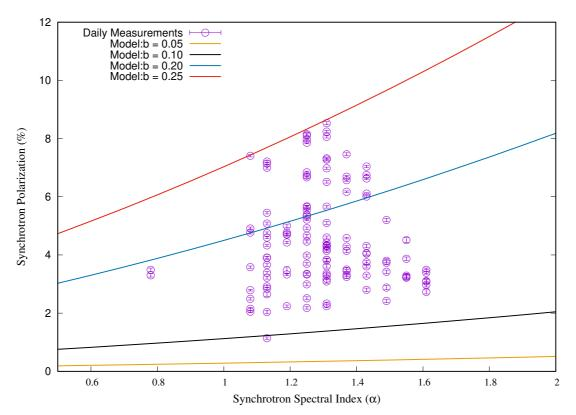


Fig. 3 The degree of linear polarization as a function of the energy spectral index (α) of photons produced by the synchrotron emission. Curves represent the intrinsic degree of polarization for different configurations of the magnetic field. Data points are the measured degree of polarization averaged over one-day during the period from October 1, 2008 to June 30, 2018 (MJD 54739-58299) in the wavelength range of 500-700 nm from the blazar 1ES 1959+650.

