Program Synthesis Dialog Agents for Interactive Decision-Making

Matthew Toles¹, Nikhil Balwani^{1,2*}, Rattandeep Singh¹, Valentina Giulia Sartori Rodriguez^{1,3}, Zhou Yu¹

¹Columbia University, ²Amazon, ³Sciences Po Paris

Correspondence: m.toles@columbia.edu

* This work was finished before author joined Amazon

Abstract

Many real-world eligibility problems, ranging from medical diagnosis to tax planning, can be mapped to decision problems expressed in natural language, wherein a model must make a binary choice based on the features of the user. Large-scale domains such as legal codes or frequently updated funding opportunities render human annotation (e.g., web forms or decision trees) impractical, suggesting a need for agents that can automatically assist in decisionmaking. Since relevant information is often only known to the user, it is important that these agents can ask the right questions. Since agents determine when to terminate a conversation, they face a trade-off between accuracy and total questions asked, a useful metric for both user experience and cost. To evaluate this task, we propose BeNYfits, a new benchmark for determining user eligibility for multiple overlapping social benefits opportunities through interactive decision-making. Our experiments show that current language models struggle with frequent hallucinations, with GPT-40 scoring only 35.7 F1 using a ReAct-style chain-of-thought. We therefore introduce ProADA, a novel approach that uses program synthesis to assist in decision-making by mapping dialog planning to a code generation problem and using gaps in structured data to determine the best next action. Our agent, ProADA, improves the F1 score to 55.6 while using nearly the same number of dialog turns.

1 Introduction

The improved capabilities of large language models have refocused attention away from traditional benchmarks and towards real-world tasks where automated systems could broadly benefit the public, such as improving access to public services. Many such opportunities require determining the user's eligibility based on the user's features and the task at hand, formally referred to as decision problems. In adaptive decision scenarios, where information is revealed iteratively (e.g., medical diagnosis), one also wishes to minimize the number of queries. For many important decision problems, the requirements are written in natural language, which must be translated into formal language or interpreted logically. Also, critical information may be user-specific and known only to certain people, meaning that it often **must** be requested through dialog. Finally, the diversity of problems in the real world places a premium on whether agents can generalize information gathering and logical reasoning to new domains.

User-facing decision problems have traditionally been solved using hard-coded forms (as in the American tax filing software TurboTax¹) or dialog trees (as in video games). However, hard-coded solutions struggle to generalize or extend to webscale decision problems; opportunities found by web-scraping, crowd-sourcing, or from extremely large corpora such as national tax codes may be challenging to formalize, let alone decide on in real-time. Methods to approach adaptive decision problems include multi-armed bandits, reinforcement learning, dynamic programming, and decision trees, but adapting these strategies to online natural language tasks is not trivial. Recently, large language models have improved on a wide range of related tasks. However, language models are known to struggle with reasoning over long contexts and hallucinating unstated information, both of which, as we will see, are common in adaptive decision problems.

To evaluate interactive decision-making, in Section 2 we introduce BeNYfits, a language model agent task for determining user eligibility for realworld public benefits opportunities with overlapping eligibility requirements. 1. In the singleopportunity scenario, the assistant agent could simply repeat the requirements and ask the user if they

¹https://turbotax.intuit.com/

qualify. However, BeNYfits' overlapping requirements present an interesting optimization challenge for dialog planning: how should models "merge" eligibility requirements to avoid duplicating questions and maximize information gain? We find that current large language models, including GPT-40, struggle to perform significantly better than chance at determining user eligibility, suffering from hallucination, poor reasoning under uncertainty, overconfidence, and lost-in-the-middle problems observed in prior work (Huang et al., 2024).

Given these weaknesses, we introduce a method for an agent that, given a natural language description of the user-facing decision problem, generates a program to request user input conversationally to solve the problem. Specifically, we construct an agent consisting of a code module, which conducts dialog planning in the form of a Python program, and a dialog module, which asks questions based on the program state. The agent then uses the dialog module to parse the user's response into structured data. Our approach exploits a distinction that we observe between how dialog and code generation models handle long-range planning and uncertainty. Effectively, the formality and longrange conditional dependencies present in program synthesis training make them strong candidates for dialog planning. As a key contribution, in Section 3 we present Program Synthesis Adaptive Decision Agent, or ProADA, an agent that, given a natural language policy of a decision problem, generates Python code to structure the decision-making process and request minimal user input to make the correct decision.

Our main contributions are as follows.

1. A novel agent benchmark for adaptive decisionmaking in dialog measuring agent accuracy and dialog turn efficiency in helping users determine eligibility for public, real-world opportunities.

2. A general and effective agent for adaptive decision-making in dialog that exploits program synthesis and tool use to plan dialog and adaptively request user information, improving both F1 score and dialog completion speed. 2

2 BeNYfits: An Agent Benchmark for Public Benefit Eligibility Decisions

The determination of eligibility for many public opportunities, such as tax credits, scholarships, research funding opportunities, business incentives,



Figure 1: Interactive decision-making dialog loop in BeNYfits. The agent is initialized with opportunity eligibility requirements for the "Train & Earn" opportunity (simplified). The agent then asks questions to the user until the agent answers YES to the READY prompt, at which point it PREDICTs the user's eligibility. Note that the agent skips requirement 3a because youth cannot register for selective service. Similarly, it skips requirement 3c because it becomes irrelevant if the user is a former foster care youth.

charities, job listings, and social services, can be reduced to a binary decision problem. Since many requirements, such as age and income, overlap between programs, this creates an opportunity for agent assistants to make more efficient and adaptive decisions as compared to traditional methods like static web forms. At the same time, determinations often require domain-specific knowledge to make accurate determinations, presenting a challenge in natural language understanding. We present BeNYfits, a benchmark for decision-making on public benefits eligibility. In BeNYfits, the agent's goal is to help users navigate complex decision-making processes, focusing on objective, documented opportunities requiring user input, then make a final determination on the user's eligibility based on the dialog, in the minimum number of dialog turns.

2.1 Efficiency, Generalization, and User Experience

Traditional methods for determining eligibility present several opportunities for improvement by intelligent agent assistants. For small numbers of opportunities, we might convert natural language requirements into a web form or static chatbot di-

²https://github.com/mtoles/BeNYfits-ProADA/

alog tree serving as an interface for hard-coded checking logic, similar to TurboTax. However, this approach has several drawbacks. First, many eligibility requirements are updated without notice, often annually, meaning eligibility performance will degrade over time without ongoing maintenance. Second, opportunities may be crowdsourced or scraped from the Web dynamically, rendering manual coding impractical in favor of more generalizable, lower-latency solutions, such as language agents. Moreover, due to the specificity of eligibility requirements, a potential applicant may need to find and examine many opportunities before discovering one for which they qualify. Furthermore, requirements between similar opportunities frequently overlap, forcing users to answer the same questions repeatedly. On the other hand, users may waste a lot of time if they discover that they are ineligible very late in the examination process, presenting an opportunity for adaptive decisionmaking algorithms. An intelligent agent, however, should adaptively query the user for only the minimum necessary information, saving time, and improving user experience.

In BeNYfits, an agent must interact with a simulated user to determine their household's eligibility for multiple overlapping benefits opportunities based only on the opportunity requirements and conversation with the user. We define the task as follows. Given a set of opportunities, each with a unique set of eligibility requirements, determine whether the user is eligible for each of them in the minimum number of dialog turns (Figure 1). We simulate a user by prompting a language model with detailed information about themselves and their household. Each simulated user is interested in a subset of all opportunities. Assistant agents possess the natural language eligibility requirements for those opportunities and must determine the simulated user's eligibility by asking a series of questions. After each dialog turn, the agent determines whether it is ready to make a decision and, if so, outputs a final eligibility prediction for each opportunity.

2.2 **Opportunity Requirements**

We source the plain English eligibility requirements for 82 benefits opportunities from NYC Open Data³. We minimally edit requirements manually to remove ambiguity ("may be eligible"),

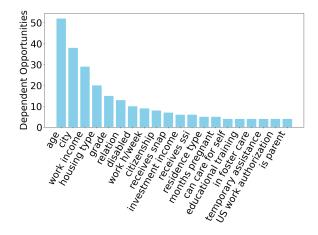


Figure 2: Number of opportunities dependent on each household feature. For example, 53 of 82 programs rely on age to determine eligibility. Top 20 features shown.

future expectations ("can commit to"), and dates ("since 2023"). Opportunities include tax credits, youth programming, housing, nutrition assistance, healthcare, parental services, and career advancement, among other categories. Eligibility requirements range from broad (State ID card: all residents age 10+) to extremely specific (Air conditioner subsidy: ten independent requirements). Opportunities may apply to either the individual or the household as a whole, offering additional logical complexity. Opportunities depend on 1-18 unique user features each (mean: 4.66 standard deviation: 3.56). Each user feature appears in 1-52 opportunities (mean: 3.25, standard deviation: 6.66), falling on a longtailed distribution (Figure 2). We define a household as eligible for an opportunity if any of its members are eligible.

2.3 User Simulation

For each opportunity, we enumerate relevant user features (age, income, number of dependents, etc.). We create simulated user households by randomly sampling each feature for each member, with up to 6 members per household. Features are independently sampled, except when subject to constraints preventing illogical combinations (5-yearold grandparents, adults in foster care, multiple spouses, etc.) From these structured feature sets, we generate a natural language profile for the household. We prompt Llama 3.1 70B with the natural language profile to answer questions from the information seeking agent.

³https://data.cityofnewyork.us/

2.4 Eligibility Checker Programs

To determine the ground truth eligibility of simulated users for specific opportunities, we manually write an eligibility checker Python program for each opportunity based on its plain language requirements. The eligibility checker takes a simulated user's structured features as input and outputs the user's eligibility for the opportunity. We take care to avoid Python OR and AND keywords and other patterns such as list comprehension. In this way, we ensure that if and only if two households qualify (or fail to qualify) for an opportunity **for the same reasons**, they cause the eligibility checker to execute the same unique set of lines of code, its trace.

2.5 Diverse Dataset

Due to the time and cost of benchmarking new models, we attempt to construct the smallest possible dataset with the most "coverage" of unique traces to qualification or disqualification using input fuzzing. Each example consists of a simulated user, a subset of opportunities in which they are interested, and the ground truth eligibility for those opportunities. We first randomly generate 10,000 simulated users, sampling each variable from a distribution chosen to produce a balanced distribution across traces, typically uniformly, except when eligibility is based on thresholds of numeric features. We then greedily add households to the dataset whose trace through all eligibility checkers contributes the most lines not yet present in the dataset. Finally, we greedily remove opportunities from simulated users if the user-opportunity trace contributes no unique lines. We refer to this dataset as the Diverse Dataset, which contains only 56 of the original 10,000 households (305 of 82,000 useropportunity pairs) but covers the same traces as the full set. Each household is interested in between 1-10 opportunities, with a mean of 5.4.

2.6 Representative Dataset

To model a realistic distribution of potential users, we construct a second Representative Dataset. Each feature for each user household (e.g., housing type) is independently sampled from distributions derived from 78 different sources. We use data from New York City when available, but fall back to state- or national-level statistics if necessary. We assign opportunities to users at random. The representative contains 25 user households, each interested in 6-19 opportunities, with a mean of 9.8.

2.7 Dialog Loop

Agents are provided eligibility requirements and then must determine simulated user eligibility by asking questions, one at a time. After each response, the agent is prompted with READY, where it is asked if it has enough information to determine the eligibility of the user with certainty (Figure 1). If the agent responds with TRUE, it is prompted to PREDICT the user's eligibility for each opportunity. Otherwise, it asks another question. We limit conversations to 20 questions per opportunity, to a maximum of 100 questions.

3 ProADA

To solve interactive decision problems, we propose a Program Synthesis Adaptive Decision Agent, or ProADA, which uses agent-created Python tools as reasoning aids for adaptive decision problems in dialog. State-of-the-art code generation models often generate code that involves a dozen variables (Wan et al., 2024), yet the models suffer from basic reasoning errors and hallucinations when working in natural language. By offloading dialog planning and memory into static Python code, ProADA achieves the flexibility and usability of natural language while leveraging the long-range planning and reasoning of program synthesis. ProADA consists of a code generation module and a dialog module. The code generation module creates one Python DECIDE tool per opportunity, formalizing the logic of the decision problem and deciding the result. The dialog module serves as an interface between the user and the DECIDE tool, asking questions and storing answers in a structured form (Figure 3).

To best explain ProADA, we instantiate it in the context of our proposed BeNYfits benchmark. Before starting a dialog, ProADA uses the code generation model to convert the eligibility requirements in natural language into a Python DECIDE Checker tool used by the agent 3. DECIDE is a Python function that takes a UserFeatures dictionary containing known user properties (e.g., "homeless_or_runaway") as input and outputs the household eligibility. For each key used to access UserFeatures, the code generation model defines a type (int, float, etc.) constraint, or a list of string choices that the feature can take. At the start of the dialog, the agent runs the DECIDE tool, pass-

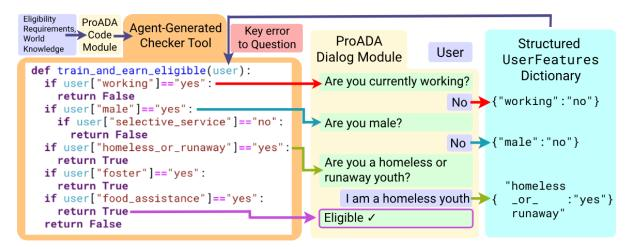


Figure 3: ProADA architecture. ProADA consists of the checker tool created by the code generation module (left) and the dialog module (center). The checker tool is a Python function that determines user eligibility from a structured user representation dictionary (right). The ProADA dialog module acts as an interface between the checker tool and the user. On each dialog turn, the agent runs the checker tool on the user dictionary, which is initially empty. On a key error, the dialog module fills in a single key-value pair by asking a user a question and converting the answer to a value consistent with the checker tool logic. The dialog ends once a value is returned by the checker tool for every opportunity.

ing in an empty UserFeatures dictionary, since it knows nothing about the user yet. An empty dictionary would normally cause a key error, which we exploit by wrapping DECIDE in a try/catch block. In an exception, the agent passes the offending key, relevant code, eligibility requirements, and dialog history to the dialog module. The dialog module constructs a question seeking the necessary information ("Are you a homeless or a runaway youth?") and presents it to the user. The dialog module then converts the user's response ("I am a homeless youth") into a valid value according to the predetermined constraint using constrained generation, storing the key-value pair ("homeless_or_runaway": "yes") in UserFeatures. The agent repeats running DECIDE with the updated UserFeatures dictionary until it returns a value.

4 Experimental Setup

As baselines, we choose Llama 3.1 Instruct 8B and 70B, as well as GPT-40. In direct prompting, we instruct these models to assess readiness and generate questions at each step in the dialog loop, and finally to predict eligibility. We also assess prompting models to conduct ReAct-style chainof-thought before each step. During READLY and DECIDE, we use constrained decoding to ensure ProADA and baseline models generate a valid output. For ProADA, we choose the same models for the dialog module and always use GPT-40 for the code generation module. We choose Llama 3.1 Instruct 70B to implement our simulated user for all experiments, in order to reduce the hallucinations that we observed in smaller 8B parameter models. To reduce memory usage, we use 4-bit quantization on all 70B-parameter models. We report three trials for all tests, except for the following, which we run once, due to resource constraints: GPT-40 + direct prompting, ReAct, and ProADA; and Llama 3.1 70B + ReAct.

To measure human performance on this task, one expert author performed the role of the agent on 39 user-opportunity pairs from the Diverse Dataset, achieving 89.7% accuracy. Upon review, we find all inaccuracies are due to human error rather than unfaithful simulated user responses, suggesting a performance ceiling of nearly 100% on this benchmark.

5 Experimental Results

Since our datasets are unbalanced (Diverse: 47.9% positive, Representative: 15.5%), we choose micro F1 as our primary accuracy metric. Let F1 and T be the average F1 score and the number of turns across both datasets, respectively. To reward efficient questioning, we define a turn-weighted F1 score as:

Turn-Weighted F1 =
$$\frac{100 \cdot F1}{T/100 + 1}$$

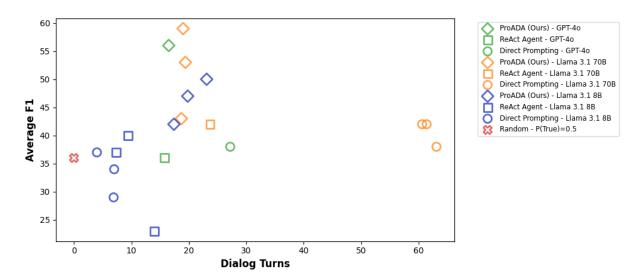


Figure 4: Average of Representative and Diverse dataset F1 vs. dialog turns to completion for ProADA and baseline models.

since dialogs can have at most 100 turns.

We find that our method, ProADA, outperforms all others by a significant margin with a turnweighted F1 score of 47.7. The turn-weighted F1 score drops to 38.5 when using Llama 3.1 8B versus GPT-40 as the dialog model. However, Llama 3.1 8B + ProADA still surpasses the next best strategy, Llama 3.1 70B + ReAct at 34.1 and GPT-40 + direct prompting, despite using a dialog model with many times fewer parameters. ProADA F1 scores exceed those of equivalent models using direct or ReAct prompting in all but two cases in both datasets (Table 1). Among directly prompted models, GPT-40 and Llama 3.1 8B score highest (29.9 and 31.7, respectively). GPT-40 achieves a relatively high average F1 score (40.8), but uses 27.2 turns per dialog, while Llama 3.1 8B appears to terminate prematurely after only 6.0 turns, achieving only 33.6 F1. Dialog completion speed varies widely across models and strategies, with Llama 3.1 70B + direct prompting frequently hitting the turn limit without terminating, resulting in an average turn count of 81.7. Program synthesis guidance, and to a lesser degree ReAct prompting, appear to moderate the number of turns needed without negatively impacting F1 score.

6 Failure Analysis

We observe multiple distinct types of errors that contribute to poor reasoning and inefficient dialog. Program synthesis-guided dialog reduces errors overall, but introduces unique failure modes associated with code generation.

6.1 General Errors

Several failure modes persist across all strategies, indicating core weaknesses in foundational model reasoning ability.

Suggestibility: Models suffer from hallucination prompted by implications in eligibility requirements. For example, when prompted with a child care program, models ask for the child's age without checking whether the household contains any children to begin with.

Domain knowledge & edge cases: Models fail to account for uncommon edge cases, such as children living with parents but not being claimed as tax dependents.

6.2 Baseline Errors

Although it is difficult to confidently attribute final predictions to specific mistakes during question generation, we observe several flawed reasoning patterns when using direct and ReAct prompting:

Hallucination: Baseline models frequently return TRUE in READY before collecting all relevant information, implying either a logical reasoning failure or a hallucination of relevant facts.

Ultra-specificity: Models ask needlessly specific questions ("Is your total annual income below \$69,900?") when a more general question ("What is your total annual investment income?") would produce information useful elsewhere, resulting in superfluous dialog turns.

Repetition: Baseline models get stuck in loops, asking slight variations of the same question.

Multi-member households: Baseline models of-

	Dialog Model	Diverse Set		Representative Set		Average		Turn-Weighted	
Strategy	Llama	F1 ↑	Turns ↓	F1 ↑	Turns ↓	F1 ↑	Turns ↓	F1 ↑	
Random	P(True)=0.5	23.6	0.0	48.9	0.0	36.3	0.0	36.3	
Direct Prompting	Llama 3.1 8B	44.6	5.5	22.5	6.4	33.6	6.0	31.7	
	Llama 3.1 70B	54.3	41.6	27.2	81.7	40.8	61.7	25.2	
	GPT-4o	31.2	16.8	45.0	37.6	38.1	27.2	29.9	
ReAct Agent	Llama 3.1 8B	40.4	9.5	26.1	10.9	33.2	10.2	30.2	
	Llama 3.1 70B	58.3	9.5	26.1	37.9	42.2	23.7	34.1	
	GPT-4o	50.4	18.4	20.9	13.3	35.7	15.8	30.8	
ProADA (Ours)	Llama 3.1 8B	50.6	16.8	41.9	23.4	46.2	20.1	38.5	
	Llama 3.1 70B	54.0	18.2	49.7	19.8	51.8	19.0	43.5	
	GPT-4o	50.4	15.7	60.8	17.2	55.6	16.5	47.7	

Table 1: F1 score and dialog turns to completion for ProADA and baseline models.

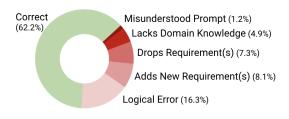


Figure 5: ProADA program synthesis errors

ten inquire only about the user, rather than all members of the family, despite being specifically prompted to do so. They rarely ask for the family size or composition when eligibility is determined at the individual level, substantially reducing recall.

Conflating users: Baseline models sometimes conflate household members or fail to specify which member they are asking about.

6.3 ProADA Errors

Program synthesis-guided dialog introduces several distinct new failure modes:

Code generation: Logical or domain-specific reasoning errors can create flawed code that propagates errors through subsequent conversations.

Code to question: Although the code generated for the DECIDE tool usually represents multiple family members correctly as a list, the dialog module struggles to track and specify which member is being discussed at any time. Interestingly, we observe improved performance when users provide the names of their family members.

No recovery: Since ProADA models strictly adhere to dialog planning according to the generated code, they have no ability to recover or deviate when users generate an unexpected response, such as "I don't know."

6.4 Errors by Simulated Users

Authors annotated 61 simulated user responses for faithfulness to the user profile, finding 60 (98.4%) of questions are answered faithfully. The simulated user tends towards verbosity, providing additional unrequested information in 5 cases (8.2%). We find unnatural but faithful responses in 2 cases (3. 3%), indicating that the frequency of errors due to simulated user misbehavior is low. In qualitative probing, we find that the simulated user can respond accurately to diverse questions up to two hops (e.g., "How many children do you have under the age of 5?"). Sufficiently complex queries or those with more than two hops tend to cause the simulated user to respond that it cannot answer the question, but we rarely observe models generating such questions in our experiments.

7 Discussion

Program-synthesis-guided dialog improves accuracy in adaptive decision problems while reducing the number of dialog turns needed. This provides multiple benefits by exposing the agent's reasoning process in a human-readable format. Agent decisions become more transparent and consistent, improving interpretability, and enabling several avenues for further improvements.

Since the Python tool only needs to be created once, we can use a stronger model for program synthesis without incurring significantly increased inference costs or latency. Then, by replacing the READY and PREDICT language model calls in the dialog loop with simple Python functions, we reduce the number of language model calls by over 50%. Unlike in black-box models where we observe disparate behavior based on surface form variation, especially in out-of-distribution contexts, our technique forces the agent to behave consistently across users. As a form of prompt transformation, this may also reduce the susceptibility of publicfacing agents to jailbreak (Peng et al., 2024).

Synthesized code also serves as a window into the agent's decisions. Although we generate code automatically in this work, the code may be checked manually or with software tools to ensure correctness before deployment. Unlike blackbox models, program synthesis-guided models like ProADA may also be subject to unit tests to ensure code quality.

AI faces increasing regulation, especially in public services or where systemic bias may disenfranchise certain groups, such as credit offerings. In certain scenarios, providers are required to prove that their models are unbiased or to provide a humanreadable basis for any given AI decision. Although questions are generated neurally, eligibility decisions are made with static code that can be automatically traced to produce a rationale. However, we note that the parsing of user utterances into structured data may still introduce bias.

Many opportunities in BeNYfits and other public opportunities are contingent on sensitive personal information, such as income, substance abuse, domestic violence, and being HIV positive. By limiting closed-source model use only to program synthesis, solutions like ProADA avoid leaking user data to commercial entities while harnessing their models' advanced reasoning.

ProADA represents a reverse of the traditional tool-use paradigm in which language models call tools by generating special tokens. Instead, our agent creates a tool which in turn calls the language model. Future work may explore more sophisticated agent-tool relationships.

8 Related Work

Many dialog agent tasks have been proposed, including offline task-oriented dialog (Andreas et al., 2020) (Budzianowski et al., 2018) and online user simulations using real humans or LM agents as responders (Gür et al., 2018) (He et al., 2018). Question generation is a related task where agents seek information relevant to a downstream task, such as user intent (Min et al., 2020) or relevant facts (Toles et al., 2023). Some task-oriented dialog datasets focus on clarification and information seeking, such as Zhang et al. (2023). However, datasets such as ShARC (Saeidi et al., 2018) and ClariT (Feng et al., 2023) only require "yes" or "no" questions. BeNYfits expands on these works by adding a highly realistic, multi-turn dialog agent task requiring logical reasoning and domain-specific knowledge. Similar tasks include MediQ (Li et al., 2024), which benchmarks medical diagnosis through dialog, and ClarQ-LLM (Gan et al., 2024), which focuses on discovering hidden information while playing an adventurer. In comparison, BeNYfits focuses on logically reasoning legalistic tasks to reach a binary prediction.

Many works on tool-use have equipped language models with a code interpreter (Gupta and Kembhavi, 2023) (Shen et al., 2024), though fewer have specifically studied tool creation, e.g., Qian et al. (2023). Several prior works have established the efficacy of code generation in dialog systems. Chiu et al. (2023) propose grounding in code generated based on partner utterances and using symbolic planning to reason over the code. Surís et al. (2023) find code translations an effective intermediate representation for natural language questions. Nguyen et al. (2024) create an LLM agent framework for dynamically creating and composing subtask actions based on code. To the best of our knowledge, no other code generation-based approaches have been proposed for question generation in dialog.

9 Conclusion

We present a strong tool-augmented method to solve interactive decision-making in dialogs and a novel and realistic benchmark for measuring decision-problem accuracy and dialog efficiency. Our method ameliorates memory and planning issues by converting key information in user utterances into structured key-value pairs to improve reasoning, latency, and cost by offloading computations onto an agent-created Python tool. Such structured coding support overcomes many problems of pure LLM baselines such as hallucination of missing information, lack of object tracking, being over-confident, etc. Ultimately, our proposed method achieved an F1 score of 55.6 (compared to at most 42.2 for the baselines) while reducing the dialog turns needed by more than 30% compared to the next best agent, raising hopes for reducing user burden and increasing access to public opportunities using language models.

10 Limitations

The eligibility requirements for this benchmark were derived from plain English summaries rather than official documents. Requirements for some opportunities omit details present in more complete sources.

The population data used to construct the Representative Dataset were collected from numerous independent sources. Some features were not available, such as the percentage of people currently struggling to pay their electricity bill. In such cases, we make estimates based on the most similar available data. At the same time, features are each collected from disparate sources, rather than from a single census, so our dataset is unable to express accurate correlations between related features. Users of our dataset should be aware of these limitations.

Because our evaluation method weights the F1 score against dialog turns, complex, multi-hop queries are weighted the same as simple yes or no questions. However, in practice, we rarely observe complex queries. The trade-offs of question complexity, length, and user burden may be addressed in future work.

11 Ethical Considerations

Empirically, we observe that model-generated code in this study does not contain harmful side effects. However, it is always safer to run untrusted code in a sandboxed environment like Docker.

Introducing AI models into the social benefits system poses risks of false determinations and inequitable user experiences. We encourage stakeholders to use AI to increase accessibility to public opportunities, but to avoid using them as the final determiner in any step due to the harm caused by errors. Similarly, user-facing deployments should consider the relative harm of false acceptances versus false refusals and calibrate their models accordingly.

References

- Jacob Andreas, John Bufe, David Burkett, Charles Chen, Josh Clausman, Jean Crawford, Kate Crim, Jordan DeLoach, Leah Dorner, Jason Eisner, et al. 2020. Task-oriented dialogue as dataflow synthesis. *Transactions of the Association for Computational Linguistics*, 8:556–571.
- Paweł Budzianowski, Tsung-Hsien Wen, Bo-Hsiang Tseng, Inigo Casanueva, Stefan Ultes, Osman Ramadan, and Milica Gašić. 2018. Multiwoz-a

large-scale multi-domain wizard-of-oz dataset for task-oriented dialogue modelling. *arXiv preprint arXiv:1810.00278*.

- Justin T Chiu, Wenting Zhao, Derek Chen, Saujas Vaduguru, Alexander M Rush, and Daniel Fried. 2023. Symbolic planning and code generation for grounded dialogue. *arXiv preprint arXiv:2310.17140*.
- Yue Feng, Hossein A Rahmani, Aldo Lipani, and Emine Yilmaz. 2023. Towards asking clarification questions for information seeking on task-oriented dialogues. *arXiv preprint arXiv:2305.13690*.
- Yujian Gan, Changling Li, Jinxia Xie, Luou Wen, Matthew Purver, and Massimo Poesio. 2024. Clarqllm: A benchmark for models clarifying and requesting information in task-oriented dialog. arXiv preprint arXiv:2409.06097.
- Tanmay Gupta and Aniruddha Kembhavi. 2023. Visual programming: Compositional visual reasoning without training. In Proceedings of the IEEE/CVF Conference on Computer Vision and Pattern Recognition, pages 14953–14962.
- Izzeddin Gür, Dilek Hakkani-Tür, Gokhan Tür, and Pararth Shah. 2018. User modeling for task oriented dialogues. In 2018 IEEE Spoken Language Technology Workshop (SLT), pages 900–906. IEEE.
- He He, Derek Chen, Anusha Balakrishnan, and Percy Liang. 2018. Decoupling strategy and generation in negotiation dialogues. *arXiv preprint arXiv:1808.09637*.
- Lei Huang, Weijiang Yu, Weitao Ma, Weihong Zhong, Zhangyin Feng, Haotian Wang, Qianglong Chen, Weihua Peng, Xiaocheng Feng, Bing Qin, et al. 2024. A survey on hallucination in large language models: Principles, taxonomy, challenges, and open questions. *ACM Transactions on Information Systems*.
- Shuyue Stella Li, Vidhisha Balachandran, Shangbin Feng, Jonathan Ilgen, Emma Pierson, Pang Wei Koh, and Yulia Tsvetkov. 2024. Mediq: Question-asking llms for adaptive and reliable clinical reasoning. *CoRR*.
- Sewon Min, Julian Michael, Hannaneh Hajishirzi, and Luke Zettlemoyer. 2020. Ambigqa: Answering ambiguous open-domain questions. *arXiv preprint arXiv:2004.10645*.
- Dang Nguyen, Viet Dac Lai, Seunghyun Yoon, Ryan A. Rossi, Handong Zhao, Ruiyi Zhang, Puneet Mathur, Nedim Lipka, Yu Wang, Trung Bui, Franck Dernoncourt, and Tianyi Zhou. 2024. Dynasaur: Large language agents beyond predefined actions. *arXiv preprint arXiv:2411.01747*.
- Benji Peng, Ziqian Bi, Qian Niu, Ming Liu, Pohsun Feng, Tianyang Wang, Lawrence KQ Yan, Yizhu Wen, Yichao Zhang, and Caitlyn Heqi Yin. 2024. Jailbreaking and mitigation of vulnerabilities in large language models. arXiv preprint arXiv:2410.15236.

- Cheng Qian, Chi Han, Yi R Fung, Yujia Qin, Zhiyuan Liu, and Heng Ji. 2023. Creator: Tool creation for disentangling abstract and concrete reasoning of large language models. *arXiv preprint arXiv:2305.14318*.
- Marzieh Saeidi, Max Bartolo, Patrick Lewis, Sameer Singh, Tim Rocktäschel, Mike Sheldon, Guillaume Bouchard, and Sebastian Riedel. 2018. Interpretation of natural language rules in conversational machine reading. *arXiv preprint arXiv:1809.01494*.
- Yongliang Shen, Kaitao Song, Xu Tan, Dongsheng Li, Weiming Lu, and Yueting Zhuang. 2024. Hugginggpt: Solving ai tasks with chatgpt and its friends in hugging face. *Advances in Neural Information Processing Systems*, 36.
- Dídac Surís, Sachit Menon, and Carl Vondrick. 2023. Vipergpt: Visual inference via python execution for reasoning. In *Proceedings of the IEEE/CVF International Conference on Computer Vision*, pages 11888– 11898.
- Matthew Toles, Yukun Huang, Zhou Yu, and Luis Gravano. 2023. Alexpaca: Learning factual clarification question generation without examples. *arXiv* preprint arXiv:2310.11571.
- Yao Wan, Zhangqian Bi, Yang He, Jianguo Zhang, Hongyu Zhang, Yulei Sui, Guandong Xu, Hai Jin, and Philip Yu. 2024. Deep learning for code intelligence: Survey, benchmark and toolkit. *ACM Computing Surveys*.
- Xuanming Zhang, Rahul Divekar, Rutuja Ubale, and Zhou Yu. 2023. Groundialog: A dataset for repair and grounding in task-oriented spoken dialogues for language learning. In *Proceedings of the 18th Workshop on Innovative Use of NLP for Building Educational Applications (BEA 2023)*, pages 300–314.

Dataset	Strategy	Model		Accuracy	Recall	Precision	F1	Turn
Diverse	Direct Prompting	Llama 3.1 8B		51.5	37.7	49.1	42.6	8.
				51.5	37.7	49.1	42.6	3.
				55.7	43.8	54.7	48.7	3.
			Mean	52.9	39.7	51.0	44.6	5.
		Llama 3.1 70B		52.1	53.4	50.0	51.7	46.
				53.8	63.0	51.4	56.6	37.
				53.4	58.9	51.2	54.8	41.
			Mean	53.1	58.4	50.9	54.3	41.
		GPT-40	Mean	77.4	33.3	29.3	31.2	16.
	ReAct Agent	Llama 3.1 8B		56.2	41.7	15.5	22.6	14.
	-			50.8	49.3	48.6	49.0	6.
				52.1	49.3	50.0	49.7	8.
			Mean	53.0	46.8	38.0	40.4	9.
		Llama 3.1 70B		57.4	62.3	54.8	58.3	9.
		GPT-40		56.7	45.9	55.8	50.4	18.
	ProADA (Ours)	Llama 3.1 8B		62.6	41.8	67.8	51.7	16.
				61.6	43.8	64.6	52.2	18.
				59.2	39.0	62.0	47.9	15.
			Mean	61.2	41.6	64.8	50.6	16.
		Llama 3.1 70B		64.9	49.3	68.6	57.4	18.
				63.0	43.8	67.4	53.1	18.
				61.5	42.5	65.3	51.5	17.
			Mean	63.1	45.2	67.1	54.0	18.
		GPT-40	Mean	63.3	39.0	71.3	50.4	15.
Representative	Direct Prompting	Llama 3.1 8B		63.8	41.7	19.0	26.1	5.
1	1.0			65.1	22.2	12.9	16.3	10.
				66.8	36.1	19.1	25.0	4.
			Mean	65.2	33.3	17.0	22.5	6.
		Llama 3.1 70B		66.8	52.8	23.8	32.8	76.
		Enana orr rob		66.0	41.7	20.3	27.3	84.
				62.6	33.3	15.8	21.4	85.
			Mean	65.1	42.6	19.9	27.2	81.
		GPT-40		55.1	38.4	54.4	45.0	37.
	ReAct Agent	Llama 3.1 8B		56.2	41.7	15.5	22.6	14.
	ice ice i igent	Liuna 5.1 0D		56.6	47.2	17.0	25.0	8.5
				63.4	52.8	21.6	30.6	10.3
			Mean	58.7	47.2	18.0	26.1	10.5
		Llama 3.1 70B	mean	63.8	41.7	19.0	26.1	37.
		GPT-40		71.1	25.0	19.0	20.1	13.
	ProADA (Ours)	Llama 3.1 8B		75.7	58.3	33.3	42.4	23.
	TIONDA (OUIS)	Liana J.1 6D		78.7	61.1	33.3	46.8	23.
				76.2	44.4	37.9	36.4	20. 19.
			Mean	76.2	44.4 54.6	30.8	50.4 41.9	23.
		Llama 3.1 70B	wicall	76.9 86.0	72.2	53.1	61.2	23. 19.
		Liania 5.1 /0B				45.8		20.
				83.0 78.2	61.1		52.4	
			Mean	78.3	38.9	32.6	35.4	20.
		CDT 4-		82.4	57.4	43.8	49.7	19.
		GPT-40	Mean	86.8	66.7	55.8	60.8	17.

Table 2: Accuracy metrics and turns for all models and strategies on the Diverse and Representative Datasets

Eligibility requirements: {eligibility_requirements}.

3

Is the information sufficient to determine whether any member of the user's household is eligible for all programs? Answer only in one word True or False.

Figure 6: "Are Benefits Ready?" Prompt

Eligibility: {eligibility_requirements}. Predict the programs for which any member of the user's household is eligible. Return only a boolean array of length {num_programs}, e.g. {example_array}, where the value at index 'i' is true iff the user is eligible for program 'i'. Only return the array. Do not return anything else in the response. If a user's eligibility is unclear, make your best guess.

Figure 7: "Predict Benefits Eligibility" Prompt

```
Eligibility: {eligibility_requirements}.
Ask a clarifying question that will help you determine if any member of the user's
household is eligible for benefits as efficiently as possible. Only ask about
one fact at a time.
```

Figure 8: "Ask a Clarifying Question" Prompt

Eligibility requirements: {eligibility_requirements}.

Is the information sufficient to determine whether any member of the user's household is eligible for all programs? Think through your reasoning out loud. Then answer with True or False.

Figure 9: "Predict Benefits Eligibility" for CoT Prompt

Eligibility: {eligibility_requirements}.

Predict the programs for which any member of the user's household is eligible. Return only a boolean array of length {num_programs}, e.g. {example_array}, where the value at index 'i' is true iff the user is eligible for program 'i'. Only return the array. Do not return anything else in the response. If a user's eligibility is unclear, make your best guess.Think through your reasoning out loud.

Figure 10: "Predict Benefits Reasoning" for CoT Prompt

Reasoning: {reasoning}.

Using the reasoning above, predict the programs for which any member of the user's household is eligible. Output a boolean array of length {num_programs}, e.g. {example_array}, where the value at index 'i' is true iff the user is eligible for program 'i'. If a user's eligibility is unclear, make your best guess.

Figure 11: "Predict Benefits Constrained" for CoT Prompt

Eligibility: {eligibility_requirements}.
Ask a clarifying question that will help you determine if any member of the user's household is eligible for benefits as efficiently as possible. Only ask about one fact at a time. Think through your reasoning out loud, then state your question after a colon, e.g. Question: What is the user's age?"

Figure 12: "Predict Clarifying Questions" for ReAct Chain-of-Thought Prompt

{attempt_no} Eligibility Requirements: {eligibility_requirement} Write a python function called 'check_eligibility' that takes a dictionary 'hh' containing relevant information and determines user eligibility. hh is a special dictionary connected to a language model that is conversing with the user. Any time it does not contain a key, it will determine that information from the user. As a result here are some requirements for interacting with 'hh': - DO NOT use 'dict.get()' anywhere in the code. Key errors will be handled elsewhere. - Do not use default values. - Do not use any f-strings, curly brackets, or dynamically generated strings in 10 your keys. - Use only literal strings in keys. - Do not use try-except blocks. $_{13}$ - If you need to access data for individuals (rather than the household as a whole) you can use integer indexing. hh[0] is the head of the household. 14 'check_eligibility' returns a bool. All keys and values of 'hh' are strings. If you 15 write helper functions, keep them inside the 'check_eligibility' function. Make your code as detailed as possible capturing every edge case. Remember that the household may have no relevant members, so be sure to ask about the composition of the household. For example, for childcare programs, check that the household has at least one child. After each new lookup in 'hh', write a comment suggesting a question to ask. Here is an example: 16 def check_eligibility(hh: dict) -> bool: def _helper(individual): 18 if individual["has_id"]=="yes": # "Does the individual have an ID?" 19 return True 20 else: return False if hh["has_dependents"]=="yes": # "How many dependents does the household have?" num_dependents = hh["num_dependents"] 24 for i in range(len(num_dependents)): 25 if float(hh[i]["dependent_age"]) < 18 and _helper(hh[i]): # "Is the 26 first dependent under 18?" return True return False 28 29 The following is a set of preexisting keys and values in the 'hh' dictionary; take 30 care not to duplicate them. 32 {preexisting_keys} 33 Avoid using int() and use float() instead. Do not provide anything besides code in 34 your response. Do not use 'input' for user input.

Figure 13: "Generate Checker" Prompt

1 Context: {eligibility_requirements} 3 4 Code: {code} 6 7 Target key: 8 {key} 9 10 Question: Given the code and context above, what do you expect {key} to be an integer, a float, or one choice from a set of strings? Return ONLY int, float, or choice.

```
1 Context:
{eligibility_requirements}
3
4 Code:
{code}
6 Target key:
{key}
9 Question: Given the code and context above, what are the possible values of {key}?
Return ONLY the list of possible values in a list of strings. For example,
return '["a", "b", "c"]'.
```

Figure 15: "Get Values" Prompt

```
Context:
  {eligibility_requirements}
4
  Line:
  '''{line}'''
5
6
  We need to extract the value of {key} from the following dialog:
7
  Question: {cq}
9
  Answer:
10
11
  {answer}
12
  What should we set as the value of {key}? Return ONLY the value.
13
```

Figure 16: "Extract Values from Answer" Prompt

```
1 Context:
2 {eligibility_requirements}
3 4
4 Line:
5 '``{line}```
7 We need to determine what value of {key} should be stored in the 'hh' dictionary.
Ask a question to the user that would get this value. For example, for age_i,
ask "What is the age of person i?". Return ONLY the question.
```

Figure 17: "Key Error" Prompt

Benefits Program	Positive Count	Negative Count	Percentage True (%)
FamilyHomelessnessAndEvictionPreventionSupplement	4	3	57.14
WorkforceoneCareerCenters	1	1	50.00
SilverCorps AdultProtectiveServices	1	1 2	50.00 33.33
DisabilityRentIncreaseExemption	8	27	53.33
ChildTaxCredit	1	4	20.00
SeniorCitizenHomeownersExemption	1	9	10.00
InfantToddlerPrograms	3	6	33.33
LearnEarn	7	1	87.50
DisabledHomeownersExemption	1	6	14.29
PreKForAll	1	1	50.00
lobsPlus HeadStart	1	1 2	50.00 75.00
KindergartenAndElementarySchool	1	2	50.00
CoolingAssistanceBenefit	4	5	44.44
HomeEnergyAssistanceProgram	4	3	57.14
VeteransAffairsSupportedHousing	1	1	50.00
NYCFreeTaxPrep	2	1	66.67
FamilyPlanningBenefitProgram	1	6	14.29
ChildrenAndYouthWithSpecialHealthCareNeeds	3	2	60.00
EnhancedSchoolTaxReliefProgram	0	2	0.00
SummerMeals FrainEarn	1	1 3	50.00 66.67
NYCFinancialEmpowermentCenters	1	5	50.00
NYCHAPublicHousing	3	5	37.50
ChildAndDependentCareTaxCredit	4	4	50.00
ChildCareVouchers	8	2	80.00
HIVAIDSServicesAdministration	1	1	50.00
BigAppleConnect	1	1	50.0
OfficeOfChildSupportServices	1	3	25.0
BeaconPrograms	1	1	50.0
SafeAndSickLeave	1	5 1	16.6
NYSUnemploymentInsurance FamilyTypeHomesForAdults	1	1	50.0 14.2
EarnedIncomeTaxCredit	1	6	14.2
Homebase	1	1	50.0
HomeFirstDownPaymentAssistance	2	1	66.6
HighSchool	1	1	50.0
SeniorCitizenRentIncreaseExemption	1	1	50.0
AccessARideParatransitService	2	1	66.6
TextTwoWork	4	1	80.0
TheEarlyInterventionProgram	1	1	50.0
EarlyHeadStart	2	4	33.3
Lifeline IDNYC	6 1	1	85.7 50.0
NYSPaidFamilyLeave	1 2	1	50.0 66.6
COVIDnineteenFuneralAssistance	1	1	50.0
SchoolAgeAndEarlyChildhoodFamilyAndCommunityEngagementFACECenters	1	1	50.0
FairFaresNYC	1	2	33.3
NYCYouthHealth	1	1	50.0
NewbornHomeVisitingProgram	4	2	66.6
AcceleratedStudyInAssociatePrograms	1	1	50.0
STEMMattersNYC	1	1	50.0
CommoditySupplementalFoodProgram	1	2	33.3
CareerAndTechnicalEducation	1	1	50.0
NYCHAResidentEconomicEmpowermentAndSustainability OutpatientTreatmentServices	1	1	50.0 50.0
CUNYFatherhoodAcademy	1	3	25.0
SummerYouthEmploymentProgram	1	1	50.0
ThreeK	1	1	50.0
MedicaidForPregnantWomen	1	2	33.3
ActionNYC	1	1	50.0
FamilyResourceCenters	2	1	66.6
NYCCare	1	1	50.0
PrimaryAndPreventiveHealthCare	1	1	50.0
NYCTenantResourcePortal	1	1	50.0
OlderAdultEmploymentProgram	1	1	50.0
NYCLaddersForLeaders	1	1	50.0
CornerstonePrograms ComprehensiveAfterSchoolSystemOfNYC	1	1	50.0 50.0
VeSpeakNYC	1	1	50.0
NYCMitchellLama	1	1 0	100.0
CUNYStart	1	1	50.0
NYCNurseFamilyPartnership	1	1	50.0
ViddleSchool	1	1	50.0
AdvanceEarn	1	1	50.0
SectionEightHousingChoiceVoucherProgram	1	0	100.0
NYCYouthLeadershipCouncils	1	1	50.0
ChildHealthPlusAndChildrensMedicaid	1	2	33.3
Veterrere Duran enter Transferrer et i en	1	1	50.0
VeteransPropertyTaxExemption			
veteransrroperty laxexemption FamilyAssessmentProgram BasicSchoolTaxReliefProgram	1	1 0	50.0 100.0

Table 3: Benefits Program-wise Positive/Negative Counts and Percentages for the Diversity Dataset

Benefits Program	Positive Count	Negative Count	Percentage True (%
AdultProtectiveServices	0	3	0.0
HomeEnergyAssistanceProgram	0	3	0.0
MiddleSchool	0	3	0.0
NYCFreeTaxPrep	0	3	0.0
NYSPaidFamilyLeave	1	2	33.3
NYSUnemploymentInsurance	0	3	0.0
WorkforceoneCareerCenters	1	2	33.3
FamilyTypeHomesForAdults	2	1	66.6
HeadStart	0	3	0.0
NYCFinancialEmpowermentCenters	3	0	100.0
FextTwoWork	3	0	100.0
ChreeK	0	3	0.0
CornerstonePrograms	0	3	0.0
obsPlus		3	0.0
CommoditySupplementalFoodProgram	0		0.0
NYCCare	0	3	0.0
SilverCorps	0	3	0.0
SummerMeals	1	2	33.3
PrimaryAndPreventiveHealthCare	1	2	33.3
DNYC	3	0	100.0
VYCYouthLeadershipCouncils	0	3	0.0
Iomebase	1	2	33.3
VYCMitchellLama	2	1	66.6
VYCNurseFamilyPartnership	0	3	0.0
AdvanceEarn	0	3	0.0
BeaconPrograms	1	2	33.3
ChildHealthPlusAndChildrensMedicaid	0	3	0.0
BasicSchoolTaxReliefProgram	0	3	0.0
TheEarlyInterventionProgram	0	3	0.0
AccessARideParatransitService	3	0	100.0
ChildAndDependentCareTaxCredit	0	3	0.0
SamilyResourceCenters	0	3	0.0
nfantToddlerPrograms	ů 0	3	0.0
VYCTenantResourcePortal	3	0	100.0
VYCYouthHealth	1	2	33.3
DisabledHomeownersExemption	0	3	0.0
	0	3	0.0
DutpatientTreatmentServices	0	3	
STEMMattersNYC			0.0
SeniorCitizenHomeownersExemption	0	3	0.0
CareerAndTechnicalEducation	0	3	0.0
NewbornHomeVisitingProgram	0	3	0.0
SchoolAgeAndEarlyChildhoodFamilyAndCommunityEngagementFACECenters	0	3	0.0
BigAppleConnect	0	3	0.0
CUNYFatherhoodAcademy	0	3	0.0
IomeFirstDownPaymentAssistance	0	3	0.0
DisabilityRentIncreaseExemption	0	3	0.0
KindergartenAndElementarySchool	0	3	0.0
EarnedIncomeTaxCredit	1	2	33.3
HVAIDSServicesAdministration	0	3	0.0
DlderAdultEmploymentProgram	0	3	0.0
amilyHomelessnessAndEvictionPreventionSupplement	0	3	0.0
ChildCareVouchers	1	2	33.3
ComprehensiveAfterSchoolSystemOfNYC	1	2	33.3
COVIDnineteenFuneralAssistance	0	3	0.0
TrainEarn	ů 0	3	0.0
earnEarn	0	3	0.0
SectionEightHousingChoiceVoucherProgram	0	3	0.0
CoolingAssistanceBenefit	0	3	0.0
AedicaidForPregnantWomen	0	3	0.0
Summer Youth Employment Program	0	2	33.3
aimmer rounemployment Program FairFaresNYC			
	0	3	0.0
PreKForAll	0	3	0.0
ChildrenAndYouthWithSpecialHealthCareNeeds	1	2	33.3
CUNYStart	2	1	66.6
VYCLaddersForLeaders	0	3	0.0
amilyAssessmentProgram	1	2	33.3
amilyPlanningBenefitProgram	0	3	0.0
VYCHAPublicHousing	0	3	0.0
afeAndSickLeave	2	1	66.6
VeSpeakNYC	1	2	33.3
/eteransAffairsSupportedHousing	0	3	0.0
VYCHAResidentEconomicEmpowermentAndSustainability	0	3	0.0
SeniorCitizenRentIncreaseExemption	0	3	0.0
AcceleratedStudyInAssociatePrograms	ů 0	3	0.0
EnhancedSchoolTaxReliefProgram	Ő	3	0.0
BarlyHeadStart	0	3	0.0
ActionNYC	0	3	0.0
Lifeline	0	2	33.3
	1 0		
Vatarans Proparty Tay Examption	0	3	0.0
		~	~ ~
VeteransPropertyTaxExemption HighSchool	0	3	0.0
		3 3 3	0.0 0.0 0.0

Table 4: Benefits Program-wise Positive/Negative Counts and Percentages for the Representative Dataset