ACE++:INSTRUCTION-BASED IMAGE CREATION AND EDITING VIA CONTEXT-AWARE CONTENT FILLING

Chaojie Mao Jingfeng Zhang Yulin Pan Zeyinzi Jiang Zhen Han Yu Liu Jingren Zhou

Tongyi Lab

ABSTRACT

We report ACE++, an instruction-based diffusion framework that tackles various image generation and editing tasks. Inspired by the input format for the inpainting task proposed by FLUX.1-Fill-dev, we improve the Long-context Condition Unit (LCU) introduced in ACE and extend this input paradigm to any editing and generation tasks. To take full advantage of image generative priors, we develop a two-stage training scheme to minimize the efforts of finetuning powerful textto-image diffusion models like FLUX.1-dev. In the first stage, we pre-train the model using task data with the 0-ref tasks from the text-to-image model. There are many models in the community based on the post-training of text-to-image foundational models that meet this training paradigm of the first stage. For example, FLUX.1-Fill-dev deals primarily with painting tasks and can be used as an initialization to accelerate the training process. In the second stage, we finetune the above model to support the general instructions using all tasks defined in ACE. To promote the widespread application of ACE++ in different scenarios, we provide a comprehensive set of models that cover both full finetuning and lightweight finetuning, while considering general applicability and applicability in vertical scenarios. The qualitative analysis showcases the superiority of ACE++ in terms of generating image quality and prompt following ability.

Code and models will be available on the project page: https://ali-vilab.github.io/ACE_plus_page/.

1 INTRODUCTION

Recently, the field of visual generation has made significant progress due to breakthroughs in diffusion models. The open-source of foundational text-to-image models such as FLUX.1-dev FLUX (2024) and Stable Diffusion XL has facilitated the development of many image editing methods tailored for specific applications. However, the development of universal image editing models is lagging behind. While some literature focuses on training versatile image creators who excel at generating images based on user instructions, the aesthetics of the generated images are far from satisfactory. To fully leverage the capabilities of image generative priors, it is customary to finetune text-to-image foundational models rather than train them from scratch. However, due to the inputoutput format discrepancies between text-to-image generation tasks and other image editing tasks, the tuning process often converges slowly.

In the community, many editing or reference generation methods are based on post-training of textto-image foundational models. Leveraging the powerful generative capabilities of these models, task adaptation can be achieved with relatively small data scales and lower training costs. For instance, FLUX.1-Fill-dev FLUX (2024) achieves inpainting task training by channel-wise concatenating the image to be edited, the area mask, and the noisy latent on the basis of the text-to-image model. Inspired by this, we modified the input paradigm Long-context Condition Unit (LCU) introduced in ACE Han et al. (2024a) to reduce the substantial model adaptation costs brought by the introduction of multimodal inputs. Specifically, for the 0-ref tasks where the inputs do not include a reference image such as controllable generation, inpainting, and single-image editing, ACE Han et al. (2024a)'s LCU concatenates inputs in the token sequence dimension for the model. Compared to text-to-image generation, this approach introduces an additional conditional sequence into the attention input of the diffusion transformer, resulting in increased computational load during the attention phase and thereby increasing the training costs for model adaptation. By changing the conditional input for these tasks from sequence concatenation to channel dimension concatenation, we can effectively reduce the model adaptation costs. Furthermore, we propose an improved LCU input paradigm called LCU++ by extending this paradigm to arbitrary editing and reference generation tasks.

Based on the input definition of LCU++, we divide the entire training process into two stages. The first stage involves pre-training the model using task data with 0-ref tasks from the text-to-image model. There are many models in the community based on the post-training of text-to-image foundational models that align with the training paradigm of the first stage. For instance, FLUX.1-Fill-dev FLUX (2024) mainly focuses on inpainting tasks and can be used as the model initialization to accelerate the training process. In the second stage, we fine-tune the above model to support the general instructions using all data collected in ACE Han et al. (2024a). During the training phase, we simultaneously focus on the model's ability to reconstruct the input reference images and generate the target images to guide the model in learning context-aware information. In the inference phase, the model fills in the content according to the mask area to be generated, enabling it to be compatible with both local editing and global regeneration tasks simultaneously.

The eight categories of generation tasks inducted by ACE Han et al. (2024a) have a wide range of application scenarios. In addition to continuing the all-round editing and generation model trained by the ACE Han et al. (2024a) dataset, ACE++ provides a range of lightweight models for several of the most widely used scenarios in the community, such as portrait consistency, subject consistency, local editing, and repainting in vertical scenarios. This aims to facilitate the open-source community in exploring more innovative scenarios. We give a qualitative analysis to showcase the performance of ACE++.

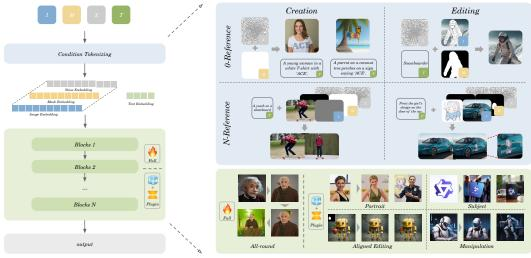
2 RELATED WORKS

Multimodal-guided Image Generation and Editing. Large-scale text-to-image models Nichol et al. (2022); Saharia et al. (2022); OpenAI (2022); Rombach et al. (2022); StabilityAI (2022); OpenAI (2023); Midjourney (2023); Cloud (2023); Zhang et al. (2021); Chen et al. (2023); Esser et al. (2024); KOLORS (2024); Li et al. (2024); FLUX (2024) achieve remarkable image fidelity; however, they are less suitable for image editing tasks. Furthermore, the integration of multimodal inputs is essential for expanding their range of applications. To add spatial controls to original text-to-image models, controllable generation methods Zhang et al. (2023b); Jiang et al. (2024) incorporate extra low-level visual features as input. Based on an input source image, instruction-based editing methods Brooks et al. (2023); Zhang et al. (2023a); Sheynin et al. (2024); Han et al. (2024b) are trained to follow textual or multimodal editing instructions. Region-based editing methods only make changes in the area specified by input mask, guided by input prompt Ju et al. (2025); Zhuang et al. (2025) or another subject image Chen et al. (2024a); Pan et al. (2024). Guided by an exemplar image, reference-based generation methods aims to generate a new image with high fidelity of stylistic Sohn et al. (2023) or facial Wang et al. (2024) features.

Unified Image Generation and Editing Framework. Inspired by the multi-task processing capability of VL-LLMs with multimodal understanding, recent works have explored unified frameworks for multi-task visual generation. OmniGen Xiao et al. (2024) uses a language model as an initialization and jointly models text and images within a single model to achieve unified representations across different modalities. ACE Han et al. (2024a) constructs a unified input paradigm, LCU, for multimodal tasks within the Diffusion Transformer framework, allowing for training multimodal generative models compatible with multi-task data. UniReal Chen et al. (2024b) treats image-level tasks as discontinuous video generation, concatenating multiple input conditions along the sequence dimension to train a basic full-attention model. These methods face the significant training cost associated with training models from scratch. OminiControl Tan et al. (2024) employs a parameter reuse mechanism to inject input conditions by reusing the model's basic parameters. However, this approach limits support for multitasking.

3 Method

We present LCU++, an innovative universal input paradigm designed to be compatible with a wide range of tasks, facilitating the complementary integration of knowledge across different tasks. In addition, we design a two-stage training scheme to minimize the efforts of fitting the LCU++ paradigm, enabling highly efficient fine-tuning of the pretrained text-to-image models. We will describe them in detail below.



(a) Overall Architecture of ACE ++.

(b) Detailed Illustration of Main Blocks.

Figure 1: **The illustration of ACE++ framework.** The input paradigm of LCU++ is tokenized according to the respective methods of the editor and the creator, achieving different functional suites through full or partial fine-tuning.

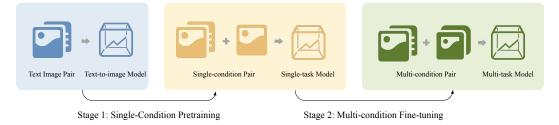


Figure 2: The illustration of two-stage training scheme.

3.1 PRELIMINARY

We first review the Long-context Condition Unit (LCU), a universal multimodal input paradigm introduced in ACE Han et al. (2024a). The LCU is constructed by flattening and combining several Conditional Units (CUs) to support any number of input condition units (CU). CU consists of a textual instruction T that describes the generation requirements, along with visual information V. Here, V includes a set of images representation I, which can be defined as $I = \emptyset$ (if there are no source images) or $I = I^1, I^2, ..., I^N$ (if there are source images), and corresponding masks $M = M^1, M^2, ..., M^N$. Unless otherwise specified, I and T refer to the feature representations of images and instructions, respectively. In addition, a noise unit is utilized to drive the generation process, which is constructed with the noisy latent X_t at timestep t and mask M^N . The overall formulation of the CU and the LCU is as follows:

$$CU = \{T, V\}, \quad V = \{[I^1; M^1], [I^2; M^2], \dots, [I^N; M^N], [X_t; M^N]\},$$
(1)

$$LCU = \{\{T_1, T_2, \dots, T_m\}, \{V_1, V_2, \dots, V_m\}\}$$
(2)

Considering the generation tasks without reference image (denoted as 0-Ref tasks), the corresponding input format LCU_{0-ref} can be expressed as follows:

$$LCU_{0-ref} = \{\{T\}, \{V\}\}, \quad V_{0-ref} = \{[I^{in}; M^{in}], [X_t; M^{in}]\}$$
(3)

where I^{in} and M^{in} is optional and represent the input image and mask.

3.2 IMPROVED LONG-CONTEXT CONDITION UNIT

In the situation of existing input image and mask, usually for spatial aligned editing tasks, ACE Han et al. (2024a) appends the conditional sequence $[I^{in}; M^{in}]$ to the noise sequence $[X_t; M^{in}]$, which disrupts the established context perception framework honed during text-to-image generation training. This inefficiency necessitates prolonged training periods, which is suboptimal for performance. Rather than sequence concatenation, We concatenate the conditional context and noise context in channel dimension, thereby mitigating the context perception disruption. The new format can be represented as:

$$LCU_{0-ref}^{++} = \{\{T\}, \{V^{++}\}\}, \quad V_{0-ref}^{++} = \{[I^{in}; M^{in}; X_t]\}$$
(4)

This input format of 0-ref tasks can then be extended to N-ref tasks by sequentially concatenating multiple reference context V^{++} 's along with the target context. Thus, the overall LCU++ paradigm can be formulated as:

$$LCU^{++} = \{\{T_1, T_2, \dots, T_m\}, \{V_1^{++}, V_2^{++}, \dots, V_m^{++}\}\}\$$

$$V^{++} = \{I^1; M^1; X_t^1], [I^2; M^2; X_t^2], \dots, [I^N; M^N; X_t^N]\}$$
(5)

where $X_t^i, i \in \{1, ..., N\}$ represents the *i*th noisy latent at timestep t.

3.3 MODEL ARCHITECTURE

We illustrate the overall model architecture in Fig. 1, which integrates the aforementioned LCU++ paradigm into the full attention framework of FLUX.1-dev FLUX (2024). In each condition unit, the input image, mask, and noise are concatenated along the channel dimension to form the CU feature map. These CU feature maps are mapped to sequential tokens through the x-embed layer. Next, all CU tokens are concatenated to serve as the inputs of the transformer layer.

We design a novel and effective objective to optimize the training process. Given the input images $I^i, i \in \{1, 2, ..., N\}$ and the target output image I^o , the noisy latent space $\mathbf{x}_t = \{X_t^i\}, i \in \{1, ..., N\}$ can be constructed using a linear interpolation method from $\{I^1, I^2, ..., I^{N-1}, I^o\}$. Here, I^N represents the sample that needs to be modified by the model. For editing tasks, this sample is the one to be edited. For reference generation tasks, this sample is an all-zero sample. The model is trained to predict the velocity $\mathbf{u}_t = d\mathbf{x}_t/d_t$, guiding the sample \mathbf{x}_t towards the sample \mathbf{x}_1 . The training objective is to minimize the mean squared error between the predicted velocity \mathbf{v}_t and the ground truth velocity \mathbf{u}_t , expressed as the loss function:

$$\mathcal{L} = \mathbb{E}_{t,\mathbf{x}_{0},\mathbf{x}_{1}} \|\mathbf{v}_{t} - \mathbf{u}_{t}\|^{2}.$$

$$= \sum_{N-1}^{i=0} \mathbb{E}_{t,\mathbf{x}_{0},\mathbf{x}_{1}} \|\mathbf{v}_{t}^{i} - \mathbf{u}_{t}^{i}\|^{2} + \mathbb{E}_{t,\mathbf{x}_{0},\mathbf{x}_{1}} \|\mathbf{v}_{t}^{N} - \mathbf{u}_{t}^{N}\|^{2}$$

$$= \mathcal{L}_{\text{ref}} + \mathcal{L}_{\text{tar}}$$
(6)

where \mathcal{L}_{ref} represents the reconstruct loss of the first N-1 reference samples and is equal to 0 in 0-ref tasks. \mathcal{L}_{tar} represents the loss of the target sample being predicted. In this way, the model possesses context-aware generation capabilities.

3.4 TWO-STAGE TRAINING SCHEME

We propose a two-stage training scheme as shown in Fig. 2. In the first stage, we train the model with 0-ref tasks, builded on a text-to-image model. This approach leverages the foundational generation capabilities of the text-to-image model without introducing additional sequences, allowing the model to quickly develop support for conditional inputs. In the second stage, we finetune the model with all 0-ref and N-ref tasks, to enable support for general instructions.

3.5 A SUITE OF TOOLKITS

As previously mentioned, ACE++ enhances the input paradigm of LCU to leverage the generative capabilities of the underlying model effectively. Using the FLUX.1-dev FLUX (2024), we fully fine-tune a composite model with ACE's data to support various editing and reference generation tasks through an instructive approach. Additionally, for widely used areas such as portrait preservation, subject-driven generation, localized editing, and image variation, we train lightweight and domain-stable fine-tuned models using lightweight fine-tuning strategies like LoRA. Consequently, ACE++ provides a comprehensive toolkit for image editing and generation to support various applications.

4 EXPERIMENTS

4.1 IMPLEMENTATION DETAILS

We train our models based on various task data collected from ACE Han et al. (2024a). According to a two-stage training process, we use FLUX.1-dev FLUX (2024) as the base model, which is widely used by the community due to its superior generative capabilities. During the training phase, we first pre-train this text-to-image model on 0-ref tasks data. Then, we continue with a full finetuning process on the full dataset using this pre-trained model. For task-specific models in four vertical domains, we consider that the FLUX.1-Fill-dev FLUX (2024) model, which is an inpainting model trained on FLUX.1-dev FLUX (2024), aligns with the 0-ref tasks training method of the first stage. Therefore, these models can be directly lightweight finetuned on the basis of FLUX.1-Fill-dev FLUX (2024).

We use AdamW (Loshchilov & Hutter, 2018) optimizer to train the model with the weight decay as 1e-2 and the learning rate as 1e-3. We employ gradient clipping with a threshold of 1.0 using the L2 norm to stabilize the training process. Since the FLUX.1-dev FLUX (2024) model is trained using guidance distillation for different guidance values in classifier-free guidance, it is important to consider that the training process involves a mix of training conditional and unconditional models. Therefore, an essential training technique is to set the guidance scale ω to 1.0 and the unconditional probability to 0.1 considering the following analysis:

$$\mathbf{v}_{t} = \mathbf{v}_{t}(\emptyset) + \omega(\mathbf{v}_{t}(\mathbf{c}) - \mathbf{v}_{t}(\emptyset))$$

so
$$\mathbf{v}_{t} = \mathbf{v}_{t}(\mathbf{c}) \quad (\omega = 1.0)$$
 (7)

where \mathbf{v}_t is the model's prediction with classifier-free guidance. $\mathbf{v}_t(\emptyset)$ and $\mathbf{v}_t(\mathbf{c})$ are the unconditional model prediction and conditional model prediction, respectively.

4.2 QUALITATIVE RESULTS

In this section, we present the visualization results of ACE++, particularly focusing on three common types of editing and generation as following:

Reference Generation is used to generate images with consistent identity for specific objects in the given reference image. As shown in Fig. 3, ACE++ is used in the subject-driven image generation task to maintain the consistency of a specific subject in different scenes. We can observe that, by maintaining the subject's consistency, it can be applied to various interesting application scenarios. The result in portrait-consistency generation scenarios is shown in Fig. 4. Portrait-consistent generation is an important generative task that can be applied in film special effects, advertising

production, and e-commerce design. It can be seen that ACE++ possesses a high-quality portrait image generation capability.

Local Editing and General Editing is a crucial tool for secondary image refinement, which is demonstrated in Fig. 5. Traditional inpainting methods struggle to redraw images while maintaining the original structural information of the edited area. ACE Han et al. (2024a) has constructed a large amount of data for the detailed editing tasks, allowing the diverse and refined editing capabilities based on these data. ACE++ can also handle many open-ended editing and generation capabilities, such as perspective changes, color changes, and scene changes, as depicted in Fig. 6. By using flexible commands or descriptions, we encourage developers to explore more interesting application scenarios with ACE++.

Local Reference Editing involves reference-guided generation for specific regions of an image, offering a wide range of applications such as try-on and product image generation. Leveraging ACE++, these tasks can be supported in a zero-shot manner without training these tasks in the training phase. Fig. 7 illustrates the effectiveness of the application in relevant scenarios.

5 CONCLUSION

We propose ACE++, which is an improvement upon ACE, featuring enhanced input paradigms and a two-stage training approach. This allows us to effectively leverage the pre-training capabilities of foundational text-to-image models, significantly reducing the cost and cycle of fine-tuning largescale multimodal generative models. Additionally, we provide an all-in-one editing and generation model, similar to ACE, as well as vertical models tailored for specific application scenarios, to support downstream innovative applications within the community.



The duck is walking on the road with many shops on both sides, anime style.
 The duck sit on beach chairs drinking drinks, with coconut trees and the sea behind, anime style.
 Present the icon as a grafifti mural on a brick wall in a vibrant, bustling marketplace, with people of all ages shopping and interacting around it.
 The duck sits on the sofa in the living room with many indoor decorations



1. Incorporate the logo into a stylish name badge hanging from a lanyard, worn by participants at a professional conference with a bright and engaging background. 2. Display the logo in a minimalist style printed in white on a matte black ceramic coffee mug, alongside a steaming cup of coffee on a cozy cofe table. 3. Feature the logo on a large mural in an artsy neighborhood, surrounded by local artists pointing and storet performers entertaining a crowd during a sunny day. 4. Show the logo printed elegantly on the front of a premium product box, nestled among natural elements like leaves and wood to reflect an eco-friendly brand.



1. The furry duck toy wears a blue sweater, is placed on a bookshelf nearby a television. 2. Plush ducks are placed on Spider Man's head and shuttle through the city with him. 3. The duck is soaring through a neon-lit cyberpunk cityscape, wearing a chrome aviator jacket and goggles, its wings catching the reflections of holographic billboards. 4. The duck is riding a mechanical unicorn through a field of rainbow flowers, dressed in a jester's outfit with bells and a mischievous grin.



1. Attach this icon to the top right corner of a pair of jeans, product image. 2. Place this icon in the center of a sleek black leather wallet on a wooden table. 3. Attach this symbol to the front of a classic hardcover book, placed on a rustic wooden table, still life image. 4. Feature this graphic on a trendy water bottle, sitting on a gym bench after a workout, fitness imagery.



1. The casing of a desktop computer from ASUS features a design of this cartoon girl. The main unit is placed on the desk, with a close-up showcasing the design details of the case. The girl's pattern blends seamlessly with the exterior of the unit. The transparent case design allows the internal hardware to be clearly visible, with blinking LED lights highlighting the details of the graphics card, motherboard, and other components. 2. The girl's style acrylic standing plaque is placed in front of the computer on the desk. 3. The figure is meditating cross-legged on a floating island amidst a nebula, adorned in flowing robes patterned with constellations. 4. Mount this badge on the door of a vintage car, parked in a sunlit driveway, automative photo.



1. There is a fox on the pedestrian street of the city, surrounded by people coming and going. 2. The fox is standing with Snow White in front of a cartoon castle gate. 3. The fox is standing on the water that flows across a traditional Chinese garden pond at night, with fireflies illuminating the scene. 4. The fox is standing at the edge of a wormhole, peering into a swirling vortex of colors, wearing a protective suit with advanced technology.

Figure 3: The visualization of subject-driven generation.



1. Dress the character in the image with elf ears and a wizard's robe, transforming them into a mage character from a fantasy world. 2. Maintain the facial features, A girl is wearing a neat police uniform and sporting a badge. She is smiling with a friendly and confident demeanor. The background is blurred, featuring a cartoon logo. 3. A person dressed in a medieval or fantasy-skyle costume. He is wearing a textured cap with pointed ears, reminiscent of an elven or fantasy character. The outfit includes a cloak with fur trim and chain details, suggesting a character from a fantasy story or cosplay event. 4. Make the character in the image embody the goddess Artemis, adorned in ancient Greek-style clothing, shoucesing elegance and strength.



In they the Characters in the partie untransfea unit assure in a source of the dockground to character character as in the partie untransfea units and in a source of the dockground, there is a social person with long, straight brown hair. The person is usering a black sleeveless dress over a gray, long-sleevel blouse with a white, round the background, there is a social view of green fields, hills, and a small structure. The style of the image resembles an oil painting. 4. The person is standing amids a field of vibrant, alien flowers, holding a crystal-like knight piece that refracts light, surrounded by floating luminescent orbs, wearing ethereal, flowing garments that shimmer and change color, his pose suggesting a mystical guide to an otherworldly set.



Replace the character's outfit with an Indian sari and place her in a colorful market.
 Replace the character's clothing with classic Western cowboy attire, holding a guitar by the campfire.
 The person is posed dramatically before a gigantic chess piece, holding a small, glowing knight, dressed in regal, dark-toned velvet with intricate gold embroidery, standing within a palatial throne room with touering columns.
 The person is leaving intently over a holographic chessboard projected onto a dark, metallic surface, clutching a data-chip shaped like a knight, wearing a sleek, black, tactical suit with glowing blac exents.



1. Dress the character in old-fashioned pirate attire, standing inside a ship's cabin. 2. Dress the character in the image in Harry Potter's wizarding robes, holding a wand as if casting a spell. 3. The person is standing on a neon-lit cyberpunk street, holding a chrome, weaponized knight piece with energy trails, surrounded by towering holographic advertisements, wearing a black leather jacket with embedded circuits and glowing LED lights, his stance suggesting a rogue hacker ready to make his move. 4. Dress the character in the image with eff ears and a wizard's robe, transforming them into a mage character from a fantasy world.



1. Dress the character in medieval knight armor, standing in front of a castle. 2. Make the character in the image resemble Peter Pan, dressed in a green outfit and evoking a sense of flying. 3. The person is adorned in an elaborate fur cloak with ite-blue details, his hair styled in frosted tips. Bottles with suirling frozen elixirs are nearby. 4. Transform the character in the image into Superman, wearing a blue jumpsuit, are d cape, and featuring the Superman logo on the chest.



1. Dress the character in the image in the combat gear of Desert Fox, displaying a brave and adventurous demeanor. 2. The person is standing on a neon-lit cyberpunk street, surrounded by towering holographic advertisements, wearing a black leather jacket with embedded circuits and glowing LED lights, his stance suggesting a rogue hacker ready to make his move. 3. A person sitting outdoors with a desert-like background. He is wearing a tactical est over a green 7-shirt. The vest features multiple pockets and a patch with text on the front. The person is positioned in a relaxed manner, suggesting a casual or outdoor activity setting. 4. A person is wearing a white, textured high and coordinating winter attire, set against a snowy outdoor background. The attire oppears warm and suitable for cold weather, with a soft and cozy-looking material. The background features a snowy landscape, likely indicating a winter setting.

Figure 4: The visualization of portrait-consistency generation.

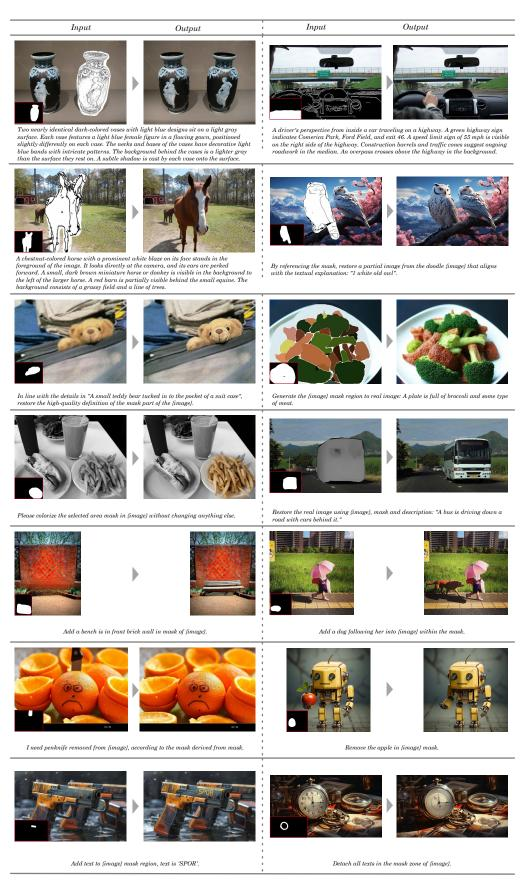


Figure 5: The visualization of local editing.



A man in a blue jacket is standing on a street, facing the camera.

Move the location to a desert.





A couple getting their picture taken in front of the skyscraper.

1 H A photo of a small boat moored on calm water, with a black cormorant standing on the stern, spreading its wings. The boat is white, with a Yamaha outboard motor on the stern. The port side of the boat reads 'ME 14XSR'. A mag sitting on the boat . man sitting on the boat.





Please let her sitting on a wooden boat.









Let the robot dance.



Let this car in {image} drive on Mars, dust kicked up.

A stuffed bunny is holding an apple and standing on the table.

Figure 6: The visualization of the flexible instruction or descriptions

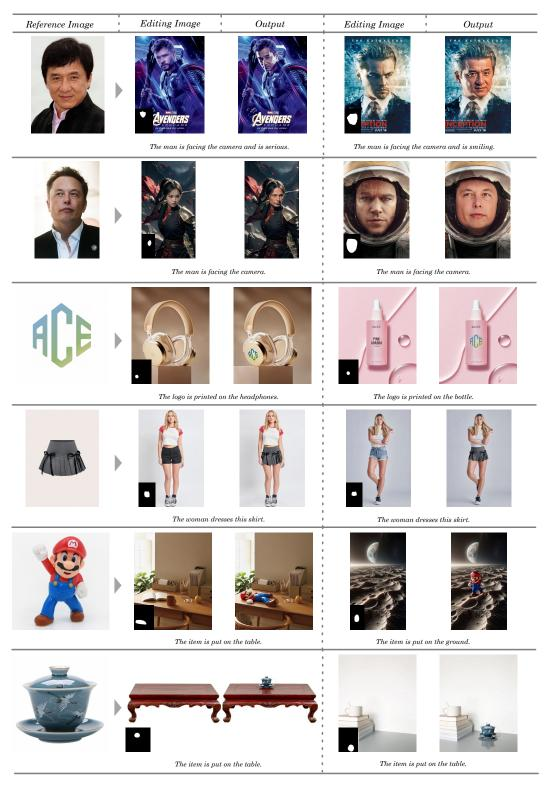


Figure 7: The visualization of local reference editing.

REFERENCES

- Tim Brooks, Aleksander Holynski, and Alexei A. Efros. InstructPix2Pix: Learning to Follow Image Editing Instructions. In *IEEE Conf. Comput. Vis. Pattern Recog.*, pp. 18392–18402, 2023.
- Junsong Chen, Jincheng Yu, Chongjian Ge, Lewei Yao, Enze Xie, Yue Wu, Zhongdao Wang, James Kwok, Ping Luo, Huchuan Lu, and Zhenguo Li. PixArt-α: Fast Training of Diffusion Transformer for Photorealistic Text-to-Image Synthesis. *arXiv preprint arXiv:2310.00426*, 2023.
- Xi Chen, Lianghua Huang, Yu Liu, Yujun Shen, Deli Zhao, and Hengshuang Zhao. AnyDoor: Zero-shot Object-level Image Customization. In *IEEE Conf. Comput. Vis. Pattern Recog.*, pp. 6593–6602, 2024a.
- Xi Chen, Zhifei Zhang, He Zhang, Yuqian Zhou, Soo Ye Kim, Qing Liu, Yijun Li, Jianming Zhang, Nanxuan Zhao, Yilin Wang, Hui Ding, Zhe Lin, and Hengshuang Zhao. UniReal: Universal Image Generation and Editing via Learning Real-world Dynamics. *arXiv preprint arXiv:2412.07774*, 2024b.

Alibaba Cloud. Tongyi Wanxiang, https://tongyi.aliyun.com/wanxiang, 2023.

- Patrick Esser, Sumith Kulal, Andreas Blattmann, Rahim Entezari, Jonas Müller, Harry Saini, Yam Levi, Dominik Lorenz, Axel Sauer, Frederic Boesel, Dustin Podell, Tim Dockhorn, Zion English, Kyle Lacey, Alex Goodwin, Yannik Marek, and Robin Rombach. Scaling Rectified Flow Transformers for High-Resolution Image Synthesis. In *Int. Conf. Mach. Learn.*, 2024.
- FLUX. FLUX, https://blackforestlabs.ai/, 2024.
- Zhen Han, Zeyinzi Jiang, Yulin Pan, Jingfeng Zhang, Chaojie Mao, Chenwei Xie, Yu Liu, and Jingren Zhou. ACE: All-round Creator and Editor Following Instructions via Diffusion Transformer. *arXiv preprint arXiv:2410.00086*, 2024a.
- Zhen Han, Chaojie Mao, Zeyinzi Jiang, Yulin Pan, and Jingfeng Zhang. StyleBooth: Image Style Editing with Multimodal Instruction. *arXiv preprint arXiv:2404.12154*, 2024b.
- Zeyinzi Jiang, Chaojie Mao, Yulin Pan, Zhen Han, and Jingfeng Zhang. SCEdit: Efficient and Controllable Image Diffusion Generation via Skip Connection Editing. In *IEEE Conf. Comput. Vis. Pattern Recog.*, pp. 8995–9004, 2024.
- Xuan Ju, Xian Liu, Xintao Wang, Yuxuan Bian, Ying Shan, and Qiang Xu. BrushNet: A Plug-and-Play Image Inpainting Model with Decomposed Dual-Branch Diffusion. In *Eur. Conf. Comput. Vis.*, pp. 150–168, 2025.
- KOLORS. KOLORS, https://github.com/Kwai-Kolors/Kolors, 2024.
- Zhimin Li, Jianwei Zhang, Qin Lin, Jiangfeng Xiong, Yanxin Long, Xinchi Deng, Yingfang Zhang, Xingchao Liu, Minbin Huang, Zedong Xiao, et al. Hunyuan-DiT: A Powerful Multi-Resolution Diffusion Transformer with Fine-Grained Chinese Understanding. *arXiv preprint arXiv:2405.08748*, 2024.
- Ilya Loshchilov and Frank Hutter. Decoupled Weight Decay Regularization. In Int. Conf. Learn. Represent., 2018.

Midjourney. Midjourney, https://www.midjourney.com, 2023.

Alex Nichol, Prafulla Dhariwal, Aditya Ramesh, Pranav Shyam, Pamela Mishkin, Bob McGrew, Ilya Sutskever, and Mark Chen. GLIDE: Towards Photorealistic Image Generation and Editing with Text-Guided Diffusion Models. *arXiv preprint arXiv:2112.10741*, 2022.

OpenAI. DALL·E 2, https://openai.com/dall-e-2, 2022.

OpenAI. DALL·E 3, https://openai.com/dall-e-3, 2023.

Yulin Pan, Chaojie Mao, Zeyinzi Jiang, Zhen Han, and Jingfeng Zhang. Locate, Assign, Refine: Taming Customized Image Inpainting with Text-Subject Guidance. *arXiv preprint arXiv:2403.19534*, 2024.

- Robin Rombach, Andreas Blattmann, Dominik Lorenz, Patrick Esser, and Björn Ommer. Highresolution image synthesis with latent diffusion models. In *IEEE Conf. Comput. Vis. Pattern Recog.*, pp. 10684–10695, 2022.
- Chitwan Saharia, William Chan, Saurabh Saxena, Lala Li, Jay Whang, Emily Denton, Seyed Kamyar Seyed Ghasemipour, Burcu Karagol Ayan, S. Sara Mahdavi, Rapha Gontijo Lopes, Tim Salimans, Jonathan Ho, David J. Fleet, and Mohammad Norouzi. Photorealistic Text-to-Image Diffusion Models with Deep Language Understanding. In Adv. Neural Inform. Process. Syst., 2022.
- Shelly Sheynin, Adam Polyak, Uriel Singer, Yuval Kirstain, Amit Zohar, Oron Ashual, Devi Parikh, and Yaniv Taigman. Emu Edit: Precise Image Editing via Recognition and Generation Tasks. In IEEE Conf. Comput. Vis. Pattern Recog., pp. 8871–8879, 2024.
- Kihyuk Sohn, Nataniel Ruiz, Kimin Lee, Daniel Castro Chin, Irina Blok, Huiwen Chang, Jarred Barber, Lu Jiang, Glenn Entis, Yuanzhen Li, Yuan Hao, Irfan Essa, Michael Rubinstein, and Dilip Krishnan. StyleDrop: Text-to-Image Generation in Any Style. In *Adv. Neural Inform. Process. Syst.*, 2023.
- StabilityAI. Stable Diffusion XL Model Card, https://huggingface.co/stabilityai/ stable-diffusion-xl-base-1.0, 2022.
- Zhenxiong Tan, Songhua Liu, Xingyi Yang, Qiaochu Xue, and Xinchao Wang. OminiControl: Minimal and Universal Control for Diffusion Transformer. *arXiv preprint arXiv:2411.15098*, 2024.
- Qixun Wang, Xu Bai, Haofan Wang, Zekui Qin, and Anthony Chen. InstantID: Zero-shot Identity-Preserving Generation in Seconds. *arXiv preprint arXiv:2401.07519*, 2024.
- Shitao Xiao, Yueze Wang, Junjie Zhou, Huaying Yuan, Xingrun Xing, Ruiran Yan, Shuting Wang, Tiejun Huang, and Zheng Liu. OmniGen: Unified Image Generation. *arXiv preprint* arXiv:2409.11340, 2024.
- Han Zhang, Weichong Yin, Yewei Fang, Lanxin Li, Boqiang Duan, Zhihua Wu, Yu Sun, Hao Tian, Hua Wu, and Haifeng Wang. ERNIE-ViLG: Unified Generative Pre-training for Bidirectional Vision-Language Generation. *arXiv preprint arXiv:2112.15283*, 2021.
- Kai Zhang, Lingbo Mo, Wenhu Chen, Huan Sun, and Yu Su. MagicBrush: A Manually Annotated Dataset for Instruction-Guided Image Editing. In *Adv. Neural Inform. Process. Syst.*, 2023a.
- Lvmin Zhang, Anyi Rao, and Maneesh Agrawala. Adding Conditional Control to Text-to-Image Diffusion Models. In *Int. Conf. Comput. Vis.*, pp. 3836–3847, 2023b.
- Junhao Zhuang, Yanhong Zeng, Wenran Liu, Chun Yuan, and Kai Chen. A Task Is Worth One Word: Learning with Task Prompts for High-Quality Versatile Image Inpainting. In *Eur. Conf. Comput. Vis.*, pp. 195–211, 2025.