# PersonalVideo: High ID-Fidelity Video Customization without Dynamic and Semantic Degradation




Figure 1. **Results of the proposed PersonalVideo.** Given a few or just one reference image of a specific identity, PersonalVideo can generate high ID-fidelity videos aligned with the prompt and seamlessly integrate pre-trained component in the AIGC community. Project page is available at https://personalvideo.github.io/

## Abstract

The current text-to-video (T2V) generation has made significant progress in synthesizing realistic general videos, but it is still under-explored in identity-specific human video generation with customized ID images. The key challenge lies in maintaining high ID fidelity consistently while preserving the original motion dynamic and semantic following after the identity injection. Current video identity customization methods mainly rely on reconstructing given identity images on text-to-image models, which have a divergent distribution with the T2V model. This process introduces a tuning-inference gap, leading to dynamic and semantic degradation. To tackle this problem, we propose a novel framework, dubbed **PersonalVideo**, that applies direct supervision on videos synthesized by the T2V model to bridge the gap. Specifically, we introduce a learnable

<sup>\*</sup> Project Leader. Support by Alibaba Research Intern Program.

Isolated Identity Adapter to customize the specific identity non-intrusively, which does not comprise the original T2V model's abilities (e.g., motion dynamic and semantic following). With the non-reconstructive identity loss, we further employ simulated prompt augmentation to reduce overfitting by supervising generated results in more semantic scenarios, gaining good robustness even with only a single reference image available. Extensive experiments demonstrate our method's superiority in delivering high identity faithfulness while preserving the inherent video generation qualities of the original T2V model, outshining prior approaches. Notably, our PersonalVideo seamlessly integrates with pre-trained SD components, such as ControlNet and style LoRA, requiring no extra tuning overhead.

# 1. Introduction

Recently, there has been considerable scholarly interest in text-to-video (T2V) generation [7, 10, 14, 40], which allows for the production of videos from user-defined textual descriptions. However, the identity-specific customization of high-fidelity human videos has not been fully explored. It aims to customize a wide variety of engaging videos using a few users' photos, allowing for personalized content creation that features them in different actions, scenes, or styles while maintaining high ID fidelity. Without the need for complex scene construction and tedious post-production special effects, this convenient way of video creation also has great potential in the film and television industry.

Identity customization has achieved significant advancements in the field of text-to-image (T2I) [12, 15, 27, 34, 41, 49]. Typically, these methods use a reconstructive approach on provided reference images to inject the identity into the pre-trained T2I model during the customization. However, directly employing this strategy in video customization [30, 45] will lead to unsatisfied results due to two notable challenges:

(1) **Preserving inherent motion dynamics and semantic following.** Existing video customization methods [30, 45] naively use image reconstruction supervision during tuning to model a customized T2I prior, which is then injected into the T2V model to generate identity-specific videos during inference. However, the distribution of the pre-trained T2V model often deviates from that of the pretrained T2I model, which brings a tuning-inference gap as shown in Fig. 2. Since tuning on limited static images will significantly shift the video prior of the pre-trained T2V model, it leads to a dynamic and semantic degradation, making the generated videos tend to appear static and fail to follow the given prompts.

(2) **Inserting consistent identity with high fidelity.** For reconstruction-based video customization, the tuninginference gap also brings challenges for ID-fidelity. As humans are sensitive to facial features, higher fidelity, and consistent identity are required in customized videos. To achieve identity consistency while preserving the model's dynamics and semantics, traditional reconstructive video customization methods [9, 19, 45] often require more images, even additional video input, to inject identity without overfitting, which brings great inconvenient for users.

To address these challenges, we propose a novel framework, dubbed **PersonalVideo**, for ID-specific video generation that can achieve high ID fidelity and maintain original motion dynamics and semantic following with only a few images of an identity given. Based on a pre-trained video generation model, our PersonalVideo injects the identity from given images into some learnable modules through an optimization process.

Different from previous supervising this tuning process via reconstructing images on T2I models, our core insight is *applying the supervision directly to videos generated by the T2V model* thus bridging the tuning-inference gap as shown in Fig. 2. Specifically, inspired by the successful experience of the identity loss [33, 42] in encoder-based T2I customization [13, 15], we introduce the identity loss to the generated videos, which could reward the T2V model generating videos with high ID fidelity. During the tuning time, we first generate videos from random noises and then align face embeddings extracted from generated videos and reference images via the identity encoder [11]. Building on recent advancements in fast sampling methods [39, 43] for T2V models, this process only requires four denoising timesteps with manageable tuning costs and negligible quality loss.

With the non-reconstructive supervision, we further employ simulated prompt augmentation, which is independent of provided reference images and supervises generated results in more semantic scenarios. Unlike the reconstructive training method, they do not correspond to the references nor are they limited by the number of them, effectively mitigating overfitting and demonstrating strong robustness, even when only a single reference image is available.

To achieve the identity injection with preserved motion dynamics and semantic following, it is also essential to design the learnable modules. Through the experiments on T2V diffusion models, we can observe that: (1) In the early stages of the denoising process, the focus is on restoring layout and motion, while the later stages concentrate on recovering detailed object appearance [8, 31]. (2) The spatial self-attention layers in the pre-trained diffusion model play a crucial role in preserving the geometric and shape details for the identity [28, 38], while the spatial cross-attention layers are primarily responsible for preserving semantic information. Based on the observations, we propose an Isolated Identity Adapter which is injected into the spatial selfattention layer in the only last denoising step of the fast sampling diffusion model.

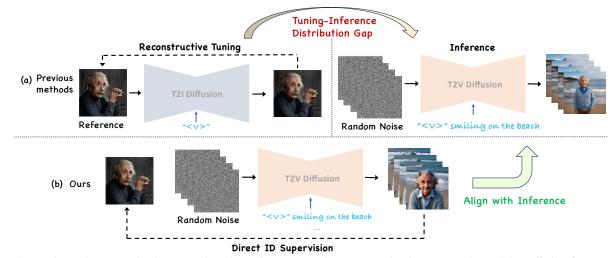


Figure 2. Previous T2V customization supervises the tuning process via reconstructing images on T2I models, suffering from a **tuning-inference gap**. Differently, we aim to directly apply the supervision on generated videos, which aligns with inference and bridges the gap.

Qualitative and quantitative experiments demonstrate that our **PersonalVideo** achieves high ID fidelity and effectively preserves the original T2V model's capabilities. Benefiting from the scalability of T2V models, it also supports any style-specific fine-tuned model and other conditional inputs, such as poses, which offer valuable flexibility for abundant creation in the AIGC community. Our contributions are summarized as follows:

- We introduce a novel framework, dubbed **PersonalVideo**, for video personalization with limited images. To bridge the tuning-inference gap, we propose to directly apply the supervision on the generated videos, achieving high IDfidelity without dynamic and semantic degradation.
- With the non-reconstructive supervision, we employ simulated prompt augmentation which is independent of the reference images and robustly improves ID-fidelity, even for just a single image.
- We introduce an Isolated Identity Adapter to inject the identity and effectively mitigate dynamic and semantic degradation. It can also seamlessly combine with pre-trained SD components, without extra tuning effort.

## 2. Related Work

**Text-to-Video Generation.** The topic of T2V generation has attracted considerable interest among researchers for a long time. Recently, the utilization of diffusion models has become predominant in the realm of T2V tasks. VDM [21] stands as the pioneer that first leverages a diffusion model for T2V generation. Subsequently, Make-A-Video [36] and Imagen Video [20] were proposed to generate high-resolution videos in pixel space. To save computational resources, various frameworks have been developed to perform a latent denoising process [6, 18, 40, 44, 50]. Although these methods can produce high-quality generic videos by

pre-training on large-scale text-video pair datasets, it remains challenging to synthesize id-specific videos.

**Text-to-Image Customization.** In the field of T2I, a lot of approaches [12, 13, 25–27, 29, 32, 37, 48] have emerged for ID customization. As a seminal work, Textual Inversion [12] represents the user-provided identity with a specific token embedding of a frozen T2I model. For better ID fidelity, DreamBooth [34] optimizes the original model, where efficient fine-tuning techniques such as LoRA [22] can also be applied. On the other hand, encoder-based methods aims to directly inject ID into the generation process. IP-Adapter [49] and InstantID [41] focus on adapting encoders that extract ID-relevant information. PuLID [15] suggests optimizing an ID loss between the generated and reference images in a more accurate setting.

Text-to-Video Customization. The T2V customization presents further challenges compared to the T2I customization due to the temporal motion dynamics involved in videos. Currently, only a limited number of works [17, 30, 46, 47] have undertaken early investigations into this area. MagicMe [30] adopts an ID module based on extended Textual Inversion. However, training under T2I reconstruction supervisiondeviates from the T2V inference, leading to inferior ID fidelity and model degradation. DreamVideo [45] customizes the identity given a few images, but the inconvenience lies in the fact that it necessitates additional videos to provide motion patterns. ID-Animator [17] proposes to encode ID-relevant information with a face adapter, which requires thousands of high-quality human videos for finetuning, thereby incurring significant costs associated with dataset construction and model training.

# 3. Preliminaries

**Text-to-Video Diffusion Models.** Text-to-video diffusion models (T2V) [6, 14, 39, 40] are tailored for generating

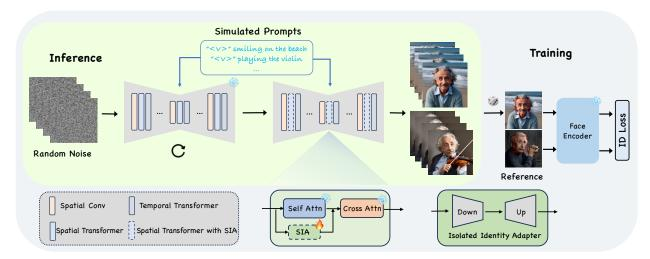


Figure 3. **Overview of PersonalVideo framework.** To bridge the tuning-inference gap, we directly apply ID supervision on generated videos starting from pure noises. During the optimization, we adopt simulated prompt augmentation to supervise generated results in more semantic scenarios. To preserve original motion dynamics and semantic following, we introduce an Isolated Identity Adapter(SIA) to inject the identity into the spatial self-attention layer *only for the last denoising steps*.

videos by adapting image diffusion models to handle video data. Specifically, the diffusion model  $\epsilon_{\theta}$  aims to predict the added noise  $\epsilon$  at each timestep t based on text condition c, where  $t \in \mathcal{U}(0, 1)$  is normalized. The training objective can be simplified as a noise-prediction loss:

$$\mathcal{L}_{\text{diff}} = \mathbb{E}_{z,c,\epsilon \sim \mathcal{N}(0,\mathrm{I}),t} \left[ \left\| \epsilon - \epsilon_{\theta} \left( z_t, \tau_{\theta}(c), t \right) \right\|_2^2 \right], \quad (1)$$

where  $z \in \mathbb{R}^{B \times F \times H \times W \times C}$  is the latent code of video data with B, F, H, W, C being batch size, frame, height, width, and channel, respectively.  $\tau_{\theta}$  presents a pre-trained text encoder. A noise-corrupted latent code  $z_t$  from the groundtruth  $z_0$  is formulated as  $z_t = \alpha_t z_0 + \sigma_t \epsilon$ , where  $\alpha_t$  and  $\sigma_t$ are hyperparameters to control the diffusion process.

**ID Customization.** ID customization for text-to-image models (T2I) enables pre-trained models to generate images that reflect specific identities while adhering to the provided text descriptions. Typically, they optimize a new word embedding for the user-provided ID or fine-tune the generator to enhance ID fidelity. Similarly to the training objective of pre-trained diffusion models, they adopt the reconstruction supervision with L2 noise-prediction loss to bind the user-provided references with the special token to inject the identity to the pre-trained T2I models.

## 4. Methodology

Given few images for a specific identity, our goal is to generate high ID-fidelity videos and preserve original motion dynamics and semantic following. To the end, we propose a novel framework, dubbed **PersonalVideo**, for high ID fidelity video customization as shown in Fig. 3.

#### 4.1. Non-Reconstructive T2V Customization

Current T2V customization typically adopts a reconstruction approach to train a customized T2I prior on provided images and inject it into the pre-trained T2V models to generate identity-specific videos. However, it leads to a tuninginference gap due to the misaligned distribution between reference images during tuning and generated videos in inference time, which brings inferior ID fidelity and degradation of inherent motion dynamics and semantic following.

To bridge the gap, as shown in Fig. 2, we propose a nonreconstructive framework to directly apply supervision on the generated videos for high ID fidelity without dynamic and semantic degradation. Inspired by the successful experience of the identity loss [33, 42] in encoder-based T2I customization [13, 15], we directly apply the identity loss to the generated videos, which could reward the T2V model generating videos with high ID fidelity. Therefore, during the tuning time, we start from pure noise instead of noised references in the previous reconstructive methods. Then we directly supervise the sampled videos to mimic the identity in the generated videos with that in references using ID loss, which closely aligns with human perception and the distribution of the real world.

Specifically, we use pre-trained ID encoder [11]  $\phi$  to precisely extract the ID embeddings of the references and the random *i*-th frame of the sample video. Then we minimize the cosine similarity of them to align the identity effectively and directly. Here we crop the faces and adopt image augmentation techniques like color jitter to make it more robust for limited references. Formally, our training objective is:

$$\mathcal{L}_{id} = \mathbb{E}_{c,i} \left[ CosSim \left( \phi(I_{id}), \phi(F-T2V(z_T, c, i)) \right) \right], \quad (2)$$

where  $I_{id}$  are the reference images and c are the text




Figure 4. **Visualization of the video denoising steps.** The motion of the person, *e.g.*, his hand, is formed in early stages of the denoising process. the later steps focus on the recovering of the detailed appearance.

prompts with the specific keyword.

#### 4.2. Isolated Identity Adapter

To achieve the identity injection with preserved original motion dynamics and semantic following, we introduce an Isolated Identity Adapter as shown in Fig. 3, which effectively addresses the dynamic and semantic degradation.

For motion preservation, we conduct exploratory experiments on video diffusion models to investigate the varying focus on motion at different denoising steps. As shown in Fig. 4, we can observe that the motion of the person is formed in the early denoising step. During these steps, the model tends to restore the layout [8] and motion. In contrast, the later steps focus on recovering of the detailed appearance of the objects [31]. Based on the observation, we propose to inject the identity only in the later denoising steps during training and inference time as shown in Fig. 3, to reduce the influence on the motion generation and mitigate the distribution shift caused by static reference images.

On the other hand, we aim to inject identity while preserving the original semantic following capabilities. Regarding this issue, previous study [28] has observed that, the self-attention layers play a crucial role in preserving the geometric and shape details for the identity while the crossattention layers are primarily responsible for preserving semantic information. Influenced by CustomDiffusion [24], current T2V methods for subject customization choose to finetune the cross-attention layers. However, it tends to undermine the original semantic space, especially when only a single reference image is available, thereby compromising the editability and flexibility of original T2V models. To the end, we propose an Isolated Identity Adapter to inject the identity only into the self-attention layers to preserve the original semantic space. It adopts the residual path of two low-rank matrices including a down block  $A^{\text{down}} \in \mathbb{R}^{d \times r}$ and up block  $A^{up} \in \mathbb{R}^{r \times k}$ . For the plug-and-play manner,

we freeze the pre-trained diffusion model and only insert the adapter into the spatial self-attention layers. Formally, the updated parameter matrices are

$$\tilde{W} = W + \Delta W = W + A^{\text{down}} A^{\text{up}}, \qquad (3)$$

for all W in the layers of query, key, and value.

#### 4.3. Simulated Prompt Augmentation

To further enhance the robustness of the customization, we introduce simulated prompt augmentation. During the customization process, traditional reconstruction frameworks can only utilize prompts that describe the reference image, which limits the model's generalization capabilities. Benefiting from the non-reconstructive framework, we can incorporate numerous reference-irrelevant prompts during the optimization, *e.g.*, 'V' playing the violin and 'V' smiling on the beach. Specifically, we leverage the Large Language Model to create 50 prompts as our simulated prompts with various motion, appearance, and backgrounds and randomly select the prompts during the customization. They align well with actual test scenarios to mitigate overfitting with strong robustness, even when only a single reference image is available.

#### 4.4. Training and Inference

Following previous T2V subject customization methods [45], we adopt a two-step training strategy. In the first step, we freeze the video diffusion model and optimize a textual embedding 'V' in few steps using Textual Inversion [12] to achieve a *coarse* identity personalization and serve as an initialization. Typically, this process does not lead to the dynamic and semantic degradation. Then we train the Isolated Identity Adapter with ID loss directly on the generated videos to enhance further identity details, which achieves high ID fidelity and preserves original motion dynamics and semantic following. Building on recent advancements in fast sampling methods for T2V models like AnimateLCM [39], we could generate a high-quality video in only four steps. To preserve the motion dynamic, we inject the Isolated Identity Adapter in the last step during the training. Besides, inspired by previous work [35], we also use a weight-space loss to mitigate the overfitting and enhance the diversity. Overall, our training loss is:

$$\mathcal{L}_{\text{total}} = \mathcal{L}_{\text{id}} + \lambda \|\hat{\theta} - \theta\|_2^2, \tag{4}$$

where  $\lambda$  is the coefficient,  $\theta$  and  $\hat{\theta}$  are the initial and optimized weights.

During the inference time, we generate videos with customized textual embedding and our Isolated Identity Adapter. We only introduce our adapter in the final quarter of the denoising steps, which is consistent with the training process. More details are included in Appendix.



v> woman smílíng on t<mark>he bea</mark>ch

g head with a cap

Figure 5. Qualitative Comparison with Previous Methods. As observed, both LoRA and MagicMe suffer from inferior ID fidelity. Besides, MagicMe has a degradation of semantic following, e.g., tuning head. In contrast, our PersonalVideo maintains high ID fidelity and preserve the original motion dynamics and semantic following, which significantly surpasses other methods.



Figure 6. Qualitative Results for Single Reference. While LoRA and MagicMe suffer from the inferior ID fidelity and severe degradation of motion dynamics and semantic following, e.g.lift the dumbell, our PersonalVideo achieves robust customization with high ID fidelity and preserved motion dynamics and semantic following.



Figure 7. Qualitative Comparison with Encoder-based Methods. As observed, both PuLID and ID-Animator suffer from inferior ID consistency. Besides, PuLID has a significant dynamic degradation. In contrast, our PersonalVideo maintains high ID fidelity and preserve the original motion dynamics.

#### 5. Experiments

#### 5.1. Experimental Settings

We utilize AnimateDiff as our text-to-video generation model. Unless stated otherwise, we use Stable Diffusion 1.5 with Realistic Vision [3] during the inference. We use ResNet-100 [16] backbone pre-trained on Glint360K [5]

dataset as the face encoder. To demonstrate the superiority of our PersonalVideo, we compare it with Magic-Me [30], a recent identity-specific T2V customization method, as well as LoRA [22], where we initialize the keyword with Textual Inversion [12] in the first stage. Additionally, we compare the results with encoder-based methods like PuLID [15] and ID-Animator [17]. We present the details of baselines and training process in Appendix.

#### **5.2.** Qualitative Results

We provide a qualitative comparison between PersonalVideo and baselines. As shown in Fig. 5, both LoRA and MagicMe suffer from inferior ID fidelity, due to the tuning-inference gap. Besides, MagicMe has a severe misalignment of the prompt, e.g., tuning head. In contrast, our PersonalVideo achieves high ID fidelity and preserves the original motion dynamics and semantic following. To demonstrate the robustness of our method, we also compare for only a single image reference as shown in Fig. 6. The results further underscore the superiority of PersonalVideo, with promising robustness to achieve high ID fidelity and preserve motion dynamics and semantic following.

Additionally, we compare the results with recent

Method	Face Sim. $(\uparrow)$	Dyna. Deg. $(\uparrow)$	$FVD\left( \downarrow \right)$	T. Cons. $(\uparrow)$	$\textbf{CLIP-T}~(\uparrow)$	$\textbf{CLIP-I}~(\uparrow)$
LoRA	42.62	13.86	1325.89	0.9919	26.26	44.27
MagicMe	50.51	11.88	1336.73	0.9928	25.48	73.03
PersonalVideo	62.35	17.80	1272.32	0.9935	26.30	76.48

Table 1. Quantitative comparison. The metrics cover the ability to achieve high ID fidelity (*i.e.*, Face Similarity and CLIP-I), dynamic degree, text alignment (*i.e.*, CLIP-T), distribution distance (*i.e.*, FVD), and temporal consistency.



Figure 8. Compatibility with customized style LoRAs, i.e., RCNZ Cartoon 3D [2], GuoFengRealMix [1] and GuoFeng [4].



 $A < \lor >$  man dancing on the beac

Figure 9. **Controllable generation with ControlNet.** PersonalVideo can be seamlessly integrated with conditional inputs such as poses to generate controllable identity-specific videos.

encoder-based methods for a single reference in Fig. 7. As observed, the direct integration of PuLID on the T2V model suffers from inferior ID consistency and a significant dynamic degradation due to the distribution gap between the image and video training data. Benefiting from a large amount of additional video training data, ID-Animator maintains motion dynamics but still remains poor identity consistency. In contrast, our PersonalVideo maintains high ID fidelity and preserves the original motion dynamics.

#### 5.3. Quantitative Results

We present the quantitative results in Tab. 1 and evaluate 1000 generated videos for 20 identities with 50 prompts from these perspectives: (1) Face Similarity: the ID cosine similarity to evaluate ID fidelity, with ID embeddings extracted using Antelopev2 [11], which is different from the face recognition models in our framework. (2) Dynamic



Figure 10. Ablation study for the non-reconstructive training and simulated prompt augmentation. As observed, tuning on the T2I model suffers from inferior ID fidelity and blurred background. Besides, tuning without prompt augmentation degrades the semantic following, *i.e.*, *the wine rack*.

Degree: we use VBench [23], an effective benchmark to compute video dynamics. Besides, we use well-known metrics for video evaluation. As observed, LoRA suffers from inferior face similarity due to the tuning-inference gap. MagicMe gets better face similarity yet degraded dynamics and text alignment. In contrast, our PersonalVideo significantly surpasses previous methods, especially for face similarity and dynamic degree. It achieves high ID fidelity and effectively preserves the ability of the original T2V model, which is consistent with the qualitative results. Additionally, we present the comprehensive user study in Appendix.

#### 5.4. Compatibility with LoRAs and ControlNet

We showcase that our framework enables controllable generation and demonstrates excellent compatibility with existing fine-grained condition modules, such as style LoRAs and ControlNet. As shown in Fig. 8, We use the Civitai

	Face $(\uparrow)$ CLIP-T $(\uparrow)$ Dynamic $(\uparrow)$			Face $(\uparrow)$ Dynamic $(\uparrow)$ CLIP-T $(\uparrow)$			Face ( $\uparrow$ ) CLIP-T ( $\uparrow$ ) Dynamic ( $\uparrow$ )				
T2I w Aug	45.79	28.42	16.13	All steps	62.37	13.93	26.95	Cross	42.68	26.20	17.70
T2V w/o Aug	56.40	24.10	16.3	1/2 steps	60.36	16.22	25.63	Self + Cross	62.99	23.35	17.33
T2V w/ Aug	61.05	28.59	17.85	1/4 steps	63.90	18.00	27.47	Self	62.61	27.87	17.80

(a) The non-reconstructive training.

(b) Different steps to inject the identity.Table 2. Quantitative ablation studies of our method.



Figure 11. **Ablation for different steps to inject the identity.** As the denoising steps for injecting identity become more later, the motion dynamics of the generated videos improve accordingly.



Figure 12. Ablation for different layers to inject the identity. As observed, injecting it on the cross-attention layer disrupts the ability of semantic following, *e.g.*, the losing of *exquisite armor*.

community models to show that it operates effectively with these weights, even though it was not specifically trained on them. As shown in Fig. 8, the first row displays the results from the RCNZ Cartoon 3D model, while the second row and the third row highlight the outcomes from the GuoFeng RealMix and GuoFeng model. Our approach consistently delivers reliable facial preservation and effective motion generation, which has great compatibility with these customized style LoRAs. Besides, as shown in Fig. 9, we effectively utilize ControlNet with reference motion to render identities in the desired poses accurately. It highlights the robust generalization capabilities of our method, which can be seamlessly integrated with existing models.

#### 5.5. Ablation Study

**Non-Reconstructive Training.** To validate the impact of proposed non-reconstructive training, we conduct a detailed ablation study in Fig. 10 and Tab. 2a. They show the comparison between our PersonalVideo trained on the T2I model or T2V model, including with and without Prompt

Augmentation. As observed, tuning on the T2I Model gets inferior ID fidelity due to the tuning-inference gap, which also exacerbates the distribution shift which leads to the blurred background. In contrast, tuning on the T2V model bridges the gap to achieve better ID fidelity with the preserved ability of semantic following. On the other hand, tuning without simulated prompt augmentation overfits the reference images and disrupts the original capability of the semantic following, which manifests as an inability to precisely modify the background with reduced CLIP score. With the introduction of simulated prompt augmentation, this overfitting can be significantly reduced.

(c) Different layers to inject the identity.

**Different Steps to Inject the Identity.** We also conduct the ablation studies in Fig. 11 and Tab. 2b, which illustrate the improvement in motion dynamics of our Isolated Identity Adapter to inject the identity only in the last quarter of denoising steps. As the denoising steps for injecting identity become more concentrated in the later stages, the motion dynamics of the generated videos improve accordingly. This aligns with our observations and validates the effectiveness of our design.

**Different Layers to Inject the Identity.** Fig. 12 and Tab. 2c verify the improvement in semantic following of our SIA to inject the identity only on the spatial self-attention layer. As observed, injecting only on the cross-attention layer gets inferior ID fidelity with the reference images and disrupts the original capability of semantic following, such as the losing of *exquisite armor*. Although injecting on both self-attention and cross-attention slightly achieves better ID fidelity, it still damages to the semantic following.

#### 6. Conclusion & Limitation

In conclusion, we present **PersonalVideo**, a novel framework designed for identity-specific video generation, achieving high identity fidelity while preserving the motion dynamics and semantic following of the original T2V model. By applying direct supervision on generated videos with a learnable module, we successfully bridge the tuninginference gap, mitigating the degradation. Furthermore, the simulated prompts augmentation enhances robustness, allowing for high-quality results even with minimal reference. Our method demonstrates superior performance over prior approaches, offering a flexible, efficient, and scalable solution for video personalization within the AIGC community.

However, our approach still has some limitations. While it enables a plug-and-play injection into the pre-trained T2V model, the results are inherently constrained by the capabilities of the T2V model itself. For example, it fails to generate customized videos that contain multiple identities. One possible solution is to further decouple the attention map of each subject, which will be explored in our future work.

#### References

- [1] Guofeng v3. https://civitai.com/models/ 10415/3-guofeng3, 2023. 7
- [2] Rcnz cartoon 3d v1.0. https://civitai.com/ models/66347?modelVersionId=71009, 2023. 7
- [3] Realistic vision v5.1. https://civitai.com/ models/4201/realistic-vision-v51, 2023. 6
- [4] Guofeng realmix. https://civitai.com/models/ 77650/guofengrealmix, 2023. 7
- [5] Xiang An, Xuhan Zhu, Yuan Gao, Yang Xiao, Yongle Zhao, Ziyong Feng, Lan Wu, Bin Qin, Ming Zhang, Debing Zhang, et al. Partial fc: Training 10 million identities on a single machine. In *Proceedings of the IEEE/CVF International Conference on Computer Vision*, pages 1445–1449, 2021. 6
- [6] Andreas Blattmann, Robin Rombach, Huan Ling, Tim Dockhorn, Seung Wook Kim, Sanja Fidler, and Karsten Kreis. Align your latents: High-resolution video synthesis with latent diffusion models. In *Proc. CVPR*, 2023. 3
- [7] Tim Brooks, Bill Peebles, Connor Holmes, Will DePue, Yufei Guo, Li Jing, David Schnurr, Joe Taylor, Troy Luhman, Eric Luhman, Clarence Ng, Ricky Wang, and Aditya Ramesh. Video generation models as world simulators. 2024. 2
- [8] Mingdeng Cao, Xintao Wang, Zhongang Qi, Ying Shan, Xiaohu Qie, and Yinqiang Zheng. Masactrl: Tuning-free mutual self-attention control for consistent image synthesis and editing. In *Proc. CVPR*, pages 22560–22570, 2023. 2, 5
- [9] Hila Chefer, Shiran Zada, Roni Paiss, Ariel Ephrat, Omer Tov, Michael Rubinstein, Lior Wolf, Tali Dekel, Tomer Michaeli, and Inbar Mosseri. Still-moving: Customized video generation without customized video data. arXiv preprint arXiv:2407.08674, 2024. 2
- [10] Haoxin Chen, Yong Zhang, Xiaodong Cun, Menghan Xia, Xintao Wang, Chao Weng, and Ying Shan. Videocrafter2: Overcoming data limitations for high-quality video diffusion models. In *Proc. CVPR*, pages 7310–7320, 2024. 2
- [11] Jiankang Deng, Jia Guo, Niannan Xue, and Stefanos Zafeiriou. Arcface: Additive angular margin loss for deep face recognition. In *Proceedings of the IEEE/CVF conference on computer vision and pattern recognition*, pages 4690–4699, 2019. 2, 4, 7
- [12] Rinon Gal, Yuval Alaluf, Yuval Atzmon, Or Patashnik, Amit H Bermano, Gal Chechik, and Daniel Cohen-Or. An image is worth one word: Personalizing text-toimage generation using textual inversion. arXiv preprint arXiv:2208.01618, 2022. 2, 3, 5, 6
- [13] Rinon Gal, Or Lichter, Elad Richardson, Or Patashnik, Amit H Bermano, Gal Chechik, and Daniel Cohen-Or. Lcmlookahead for encoder-based text-to-image personalization. arXiv preprint arXiv:2404.03620, 2024. 2, 3, 4

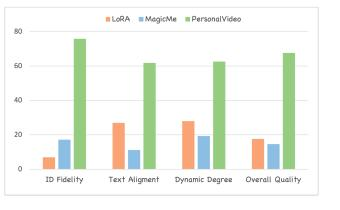
- [14] Yuwei Guo, Ceyuan Yang, Anyi Rao, Yaohui Wang, Yu Qiao, Dahua Lin, and Bo Dai. Animatediff: Animate your personalized text-to-image diffusion models without specific tuning. arXiv preprint arXiv:2307.04725, 2023. 2, 3
- [15] Zinan Guo, Yanze Wu, Zhuowei Chen, Lang Chen, and Qian He. Pulid: Pure and lightning id customization via contrastive alignment. *arXiv preprint arXiv:2404.16022*, 2024. 2, 3, 4, 6
- [16] Kaiming He, Xiangyu Zhang, Shaoqing Ren, and Jian Sun. Deep residual learning for image recognition. In *Proceed-ings of the IEEE conference on computer vision and pattern recognition*, pages 770–778, 2016. 6
- [17] Xuanhua He, Quande Liu, Shengju Qian, Xin Wang, Tao Hu, Ke Cao, Keyu Yan, Man Zhou, and Jie Zhang. Id-animator: Zero-shot identity-preserving human video generation. arXiv preprint arXiv:2404.15275, 2024. 3, 6
- [18] Yingqing He, Tianyu Yang, Yong Zhang, Ying Shan, and Qifeng Chen. Latent video diffusion models for high-fidelity video generation with arbitrary lengths. *arXiv preprint arXiv:2211.13221*, 2022. 3
- [19] Yingqing He, Menghan Xia, Haoxin Chen, Xiaodong Cun, Yuan Gong, Jinbo Xing, Yong Zhang, Xintao Wang, Chao Weng, Ying Shan, et al. Animate-a-story: Storytelling with retrieval-augmented video generation. arXiv preprint arXiv:2307.06940, 2023. 2
- [20] Jonathan Ho, William Chan, Chitwan Saharia, Jay Whang, Ruiqi Gao, Alexey Gritsenko, Diederik P Kingma, Ben Poole, Mohammad Norouzi, David J Fleet, et al. Imagen video: High definition video generation with diffusion models. arXiv preprint arXiv:2210.02303, 2022. 3
- [21] Jonathan Ho, Tim Salimans, Alexey Gritsenko, William Chan, Mohammad Norouzi, and David J Fleet. Video diffusion models. In *Proc. NeurIPS*, 2022. 3
- [22] Edward J Hu, Yelong Shen, Phillip Wallis, Zeyuan Allen-Zhu, Yuanzhi Li, Shean Wang, Lu Wang, and Weizhu Chen. Lora: Low-rank adaptation of large language models. arXiv preprint arXiv:2106.09685, 2021. 3, 6
- [23] Ziqi Huang, Yinan He, Jiashuo Yu, Fan Zhang, Chenyang Si, Yuming Jiang, Yuanhan Zhang, Tianxing Wu, Qingyang Jin, Nattapol Chanpaisit, et al. Vbench: Comprehensive benchmark suite for video generative models. In Proceedings of the IEEE/CVF Conference on Computer Vision and Pattern Recognition, pages 21807–21818, 2024. 7
- [24] Nupur Kumari, Bingliang Zhang, Richard Zhang, Eli Shechtman, and Jun-Yan Zhu. Multi-concept customization of text-to-image diffusion. In *Proc. CVPR*, pages 1931– 1941, 2023. 5
- [25] Hengjia Li, Yang Liu, Linxuan Xia, Yuqi Lin, Wenxiao Wang, Tu Zheng, Zheng Yang, Xiaohui Zhong, Xiaobo Ren, and Xiaofei He. Few-shot hybrid domain adaptation of image generator. In *The Twelfth International Conference on Learning Representations*, 2023. 3
- [26] Hengjia Li, Yang Liu, Yuqi Lin, Zhanwei Zhang, Yibo Zhao, Tu Zheng, Zheng Yang, Yuchun Jiang, Boxi Wu, Deng Cai, et al. Unihda: Towards universal hybrid domain adaptation of image generators. arXiv preprint arXiv:2401.12596, 2024.

- [27] Zhen Li, Mingdeng Cao, Xintao Wang, Zhongang Qi, Ming-Ming Cheng, and Ying Shan. Photomaker: Customizing realistic human photos via stacked id embedding. In Proceedings of the IEEE/CVF Conference on Computer Vision and Pattern Recognition, pages 8640–8650, 2024. 2, 3
- [28] Bingyan Liu, Chengyu Wang, Tingfeng Cao, Kui Jia, and Jun Huang. Towards understanding cross and self-attention in stable diffusion for text-guided image editing. In *Proc. CVPR*, pages 7817–7826, 2024. 2, 5
- [29] Jian Ma, Junhao Liang, Chen Chen, and Haonan Lu. Subjectdiffusion: Open domain personalized text-to-image generation without test-time fine-tuning. In ACM SIGGRAPH 2024 Conference Papers, pages 1–12, 2024. 3
- [30] Ze Ma, Daquan Zhou, Chun-Hsiao Yeh, Xue-She Wang, Xiuyu Li, Huanrui Yang, Zhen Dong, Kurt Keutzer, and Jiashi Feng. Magic-me: Identity-specific video customized diffusion. arXiv preprint arXiv:2402.09368, 2024. 2, 3, 6
- [31] Or Patashnik, Daniel Garibi, Idan Azuri, Hadar Averbuch-Elor, and Daniel Cohen-Or. Localizing object-level shape variations with text-to-image diffusion models. In Proceedings of the IEEE/CVF International Conference on Computer Vision (ICCV), 2023. 2, 5
- [32] Xu Peng, Junwei Zhu, Boyuan Jiang, Ying Tai, Donghao Luo, Jiangning Zhang, Wei Lin, Taisong Jin, Chengjie Wang, and Rongrong Ji. Portraitbooth: A versatile portrait model for fast identity-preserved personalization. In *Proceedings of the IEEE/CVF Conference on Computer Vision and Pattern Recognition*, pages 27080–27090, 2024. 3
- [33] Elad Richardson, Yuval Alaluf, Or Patashnik, Yotam Nitzan, Yaniv Azar, Stav Shapiro, and Daniel Cohen-Or. Encoding in style: a stylegan encoder for image-to-image translation. In Proceedings of the IEEE/CVF conference on computer vision and pattern recognition, pages 2287–2296, 2021. 2, 4
- [34] Nataniel Ruiz, Yuanzhen Li, Varun Jampani, Yael Pritch, Michael Rubinstein, and Kfir Aberman. Dreambooth: Fine tuning text-to-image diffusion models for subject-driven generation. In *Proc. CVPR*, pages 22500–22510, 2023. 2, 3
- [35] Nataniel Ruiz, Yuanzhen Li, Varun Jampani, Wei Wei, Tingbo Hou, Yael Pritch, Neal Wadhwa, Michael Rubinstein, and Kfir Aberman. Hyperdreambooth: Hypernetworks for fast personalization of text-to-image models. In *Proc. CVPR*, pages 6527–6536, 2024. 5
- [36] Uriel Singer, Adam Polyak, Thomas Hayes, Xi Yin, Jie An, Songyang Zhang, Qiyuan Hu, Harry Yang, Oron Ashual, Oran Gafni, et al. Make-a-video: Text-to-video generation without text-video data. In *Proc. ICLR*, 2023. 3
- [37] Dani Valevski, Danny Lumen, Yossi Matias, and Yaniv Leviathan. Face0: Instantaneously conditioning a text-toimage model on a face. In *SIGGRAPH Asia 2023 Conference Papers*, pages 1–10, 2023. 3
- [38] Andrey Voynov, Qinghao Chu, Daniel Cohen-Or, and Kfir Aberman. p+: Extended textual conditioning in text-toimage generation. arXiv preprint arXiv:2303.09522, 2023.
  2
- [39] Fu-Yun Wang, Zhaoyang Huang, Xiaoyu Shi, Weikang Bian, Guanglu Song, Yu Liu, and Hongsheng Li. Animatelcm:

Accelerating the animation of personalized diffusion models and adapters with decoupled consistency learning. *arXiv preprint arXiv:2402.00769*, 2024. 2, 3, 5

- [40] Jiuniu Wang, Hangjie Yuan, Dayou Chen, Yingya Zhang, Xiang Wang, and Shiwei Zhang. Modelscope text-to-video technical report. arXiv preprint arXiv:2308.06571, 2023. 2, 3
- [41] Qixun Wang, Xu Bai, Haofan Wang, Zekui Qin, and Anthony Chen. Instantid: Zero-shot identity-preserving generation in seconds. arXiv preprint arXiv:2401.07519, 2024. 2, 3
- [42] Xintao Wang, Yu Li, Honglun Zhang, and Ying Shan. Towards real-world blind face restoration with generative facial prior. In *Proceedings of the IEEE/CVF conference on computer vision and pattern recognition*, pages 9168–9178, 2021. 2, 4
- [43] Xiang Wang, Shiwei Zhang, Han Zhang, Yu Liu, Yingya Zhang, Changxin Gao, and Nong Sang. Videolcm: Video latent consistency model. arXiv preprint arXiv:2312.09109, 2023. 2
- [44] Yaohui Wang, Xinyuan Chen, Xin Ma, Shangchen Zhou, Ziqi Huang, Yi Wang, Ceyuan Yang, Yinan He, Jiashuo Yu, Peiqing Yang, et al. Lavie: High-quality video generation with cascaded latent diffusion models. arXiv preprint arXiv:2309.15103, 2023. 3
- [45] Yujie Wei, Shiwei Zhang, Zhiwu Qing, Hangjie Yuan, Zhiheng Liu, Yu Liu, Yingya Zhang, Jingren Zhou, and Hongming Shan. Dreamvideo: Composing your dream videos with customized subject and motion. In *Proc. CVPR*, pages 6537–6549, 2024. 2, 3, 5, 12
- [46] Yujie Wei, Shiwei Zhang, Hangjie Yuan, Xiang Wang, Haonan Qiu, Rui Zhao, Yutong Feng, Feng Liu, Zhizhong Huang, Jiaxin Ye, et al. Dreamvideo-2: Zero-shot subjectdriven video customization with precise motion control. arXiv preprint arXiv:2410.13830, 2024. 3
- [47] Tao Wu, Yong Zhang, Xintao Wang, Xianpan Zhou, Guangcong Zheng, Zhongang Qi, Ying Shan, and Xi Li. Customcrafter: Customized video generation with preserving motion and concept composition abilities. arXiv preprint arXiv:2408.13239, 2024. 3
- [48] Guangxuan Xiao, Tianwei Yin, William T Freeman, Frédo Durand, and Song Han. Fastcomposer: Tuning-free multisubject image generation with localized attention. *International Journal of Computer Vision*, pages 1–20, 2024. 3
- [49] Hu Ye, Jun Zhang, Sibo Liu, Xiao Han, and Wei Yang. Ipadapter: Text compatible image prompt adapter for text-toimage diffusion models. *arXiv preprint arXiv:2308.06721*, 2023. 2, 3
- [50] Daquan Zhou, Weimin Wang, Hanshu Yan, Weiwei Lv, Yizhe Zhu, and Jiashi Feng. Magicvideo: Efficient video generation with latent diffusion models. arXiv preprint arXiv:2211.11018, 2022. 3

# PersonalVideo: High ID-Fidelity Video Customization without Dynamic and Semantic Degradation



# Supplementary Material

Figure 13. User Study. Our PersonalVideo achieves the best human preference compared with other baseline methods.



Figure 14. **Comparison with Textual Inversion (TI).** As observed, the results of TI present low ID fidelity for 400 steps. While training for an extra 400 steps, it still suffers from the inferior ID fidelity. In comparison, our method significantly improves ID fidelity while preserving the original dynamics and semantics, which trains with non-reconstructive framework for 400 steps after initializing with a 400-step-trained TI.

#### **6.1. Implementation Details**

**Training Details.** During training, we optimize the textual token with the learning rate for 1e-3 and the batch size fixed at 4. Each identity training consists of approximately 400 optimization steps. Then we learn the Isolated Identity Adapter for 400 iterations with a learning rate of 1e-4 with the batch size 1. We default to using AdamW optimizer with the default betas set to 0.9 and 0.999. The epsilon is set to the default 1e-8 and the weight decay is set to 1e-2. During inference, we use 25 steps of DDIM sampler and classifier-free guidance with a scale of 7.5 for all baselines. We generate 16-frame videos with  $512 \times 512$  spatial reso-



Figure 15. **Comparison with different inference models.** For a fair comparison, we adopt the original AnimateDiff during inference. As observed, it exhibits high ID fidelity without dynamic and semantic degradation similar to AnimateLCM for the same steps, demonstrating that it does not introduce a significant gap.

lution and 8 fps. All experiments are conducted on a single NVIDIA A800 GPU.

Baseline Details. We compare our method with both optimization methods, such as Magic-Me and LoRA, and encoder-based methods such as PuLID and ID-Animator. Specifically, Magic-Me is a recent T2V customization method that trains extended keywords on the Stable Diffusion and injects it into AnimateDiff. Besides, we compare with LoRA which also has a two-stage training. Similarly, it optimizes a keyword with Textual Inversion in the first stage and trains the LoRA layers in the second stage, which uses traditional reconstructive loss during training. For the encoder-based methods, we integrate the pre-trained encoder of PuLID, a state-of-the-art T2I customization method, with Animatediff to generate identityspecific videos. And we also compare with ID-Animator, a recent encoder-based method, which is trained on a large video dataset.

#### 6.2. User Study

To further assess the effectiveness of our approach, we perform a human evaluation comparing our method with existing T2V identity customization techniques. We invite 12 people to review 50 sets of generated video results. For each set, we provide reference images alongside videos created using the same seed and text prompt across different methods. We evaluate the quality of the generated videos on four criteria: Identity Fidelity (the resemblance of the generated object to the reference image), Text Alignment (how well the video corresponds to the text prompt), Dynamic Degree (the dynamic degree of motion in the video), and Overall Quality (the overall satisfaction of users with the video quality). As illustrated in Fig. 13, our PersonalVideo



Figure 16. More results of PersonalVideo with only just one image.

receives significantly higher user preference across all evaluation metrics, demonstrating its effectiveness.

#### 6.3. Discussion about the First Stage

Following the previous T2V subject customization method [45], we adopt a two-stage training strategy and use Textual Inversion to optimize the keyword, which aims to achieve a coarse identity with original motion dynamic and semantic following, as shown in Fig. 14. Then we use our non-reconstructive framework to train the model with typically 400 steps to refine the identity. Compared with Textual Inversion with 800 training steps, our method significantly achieves superior ID fidelity without introducing additional training steps.

### 6.4. Discussion about the Inference Model

To ensure a fair comparison with baseline methods, we use the original AnimateDiff for inference in our experiments. Although this differs from the fast sampling model AnimateLCM used during training, it does not introduce a significant gap. As shown in Fig. 15, the results of both models exhibit similar ID fidelity, with neither showing degradation in dynamics or semantics. Intuitively, this might be because AnimateLCM is a distilled version of AnimateDiff, leading to comparable performance.

# 6.5. More Results

As shown Fig. 16 and Fig. 17, we present more identity customization results of PersonalVideo, including few or just one reference image. They showcase it achieves high ID fidelity and preserves original motion dynamics and semantic following, which provides further evidence of its promising performance and robustness.

# 7. Ethics Statement

Our main objective in this work is to empower novice users to generate visual content creatively and flexibly. However, we acknowledge the potential for misuse in creating fake or harmful content with our technology. Therefore, we believe it's essential to develop and implement tools to detect biases and malicious use cases to promote safe and equitable usage.

# 8. Reproducibility Statement

We make the following efforts to ensure the reproducibility of PersonalVideo: (1) Our training and inference codes together with the trained model weights will be publicly available. (2) We provide training details in the appendix (Sec. 6.1), which is easy to follow. (3) We provide the details of the human evaluation setups in the appendix (Sec. 6.2).
























<v> man reading a book in the classroom A











<v> man playing the violin







Reference

















 $A < \lor >$  woman wearing headphones with red hair, laughing at the camera

Figure 17. More results of PersonalVideo with few images.